National Center for Emerging and Zoonotic Infectious Diseases



Reporting Weekly Influenza Vaccination Data

Division of Healthcare Quality Promotion Immunization Services Division

November 2020

Objectives

- Highlight changes and clarification for data reporting
- Discuss the value of reporting weekly influenza vaccination data
- Describe how facilities can track weekly influenza vaccination of healthcare personnel (HCP)
- Review data reporting in detail

Overview

- Launched weekly influenza vaccination data reporting module in September 2020
 - Allowed for non-long-term care facilities to report weekly data on HCP through NHSN
- Obtained a sample of facilities submitting weekly HCP influenza vaccination data
 - Reviewed data
 - o Some facilities reported HCP influenza vaccination data incorrectly
 - Surveyed facilities
 - o Facilities interpreted HCP denominator definition differently
- Implemented changes to reduce reporting burden and improve data accuracy
 - Revised HCP denominator definition to reduce reporting burden
 - Clarified how to correctly report cumulative HCP influenza vaccination data

Key Revisions and Clarifications

- Revised denominator
 - Number of HCP that were eligible to have worked at this healthcare facility for at least 1 day during the week of data collection
 - o Include individuals regardless of clinical responsibility or patient contact
 - o Include workers on sick leave, maternity leave, and vacation
 - o Include both full-time and part-time persons
- Clarified numerator
 - Facilities should report cumulative data each week
 - Report influenza vaccinations given to date (rather than only new data)
- Updated data collection forms and tables of instructions in November 2020
 - Revised materials and trainings posted on the NHSN website

Reporting Cumulative Data for HCP

	Employees Sept. 14-20	Employees Sept. 21-27	Employees Sept. 28-Oct. 5
1. Number of HCP that were eligible to have worked at this healthcare facility for at least 1 day during the week	100		
of data collection		-	-
2. Cumulative number of HCP in question #1 that received an influenza vaccination at this healthcare facility since influenza vaccine became available this season	50		
3. Cumulative number of HCP in question #1 that provided a written report or documentation of influenza vaccination outside this healthcare facility since influenza vaccine became available this season	10		

Reporting Cumulative Data for HCP (cont.)

	Employees Sept. 14-20	Employees Sept. 21-27	Employees Sept. 28-Oct. 5
1. Number of HCP that were eligible to have worked at this healthcare facility for at least 1 day during the week of data collection	100	100	~~~~
2. Cumulative number of HCP in question #1 that received an influenza vaccination at this healthcare facility since influenza vaccine became available this season	50	60	
3. Cumulative number of HCP in question #1 that provided a written report or documentation of influenza vaccination outside this healthcare facility since influenza vaccine became available this season	10	10	

Reporting Cumulative Data for HCP (cont.)

	Employees Sept. 14-20	Employees Sept. 21-27	Employees Sept. 28-Oct. 5
1. Number of HCP that were eligible to have worked at this healthcare facility for at least 1 day during the week of data collection	100	100	100
2. Cumulative number of HCP in question #1 that received an influenza vaccination at this healthcare facility since influenza vaccine became available this season	50	60	70
3. Cumulative number of HCP in question #1 that provided a written report or documentation of influenza vaccination outside this healthcare facility since influenza vaccine became available this season	10	10	10

How can I use these data?

Why Should You Use NHSN?

- NHSN users can report weekly influenza vaccination data through the HCP Safety Component
 - Weekly reporting is currently optional
- The weekly influenza vaccination feature is designed to ensure that reported influenza vaccination percentages are:
 - Consistent over time within a single healthcare facility
 - Comparable across facilities
- Improvements in tracking and reporting vaccination status allows for enhanced identification and targeting of unvaccinated HCP

Putting Data into Action

- Facilities can use data to obtain a better picture of influenza vaccination at their facility
 - Monitor vaccination trends over time
 - Example: Review how quickly cumulative vaccination coverage rates increase each week for HCP groups
 - Identify HCP groups with lower vaccination rates
 - Example: A facility may find that vaccination rates are lower among nonemployees than among employees
 - Pinpoint barriers to influenza vaccination
 - Example: A facility may discover that non-employees have a lower influenza vaccination rate because they are not covered by facility vaccination policies and programs for employees

Putting Data into Action (cont.)

- Facilities can use the data from the HCP Vaccination Module to inform decision-making
 - Refine facility strategy and outreach to unvaccinated groups
 - o Example: Update vaccination programs to include non-employee HCP
 - Example: Increase the number of days vaccine is offered to HCP onsite
 - Improve vaccination tracking
 - o Example: Implement automated tracking systems

Which types of data should I collect?

Weekly Reporting for HCP: Denominator

Denominator Categories

- Required
 - Employees (staff on facility payroll)
 - Non-Employees
 - Licensed independent practitioners: Physicians, advanced practice nurses, & physician assistants
 - o Adult students/trainees & volunteers
- Optional
 - Other contract personnel

Weekly Reporting for HCP: Denominator (cont.)

Previous denominator

• Number of HCP that worked at this healthcare facility for at least 1 day during the week of data collection

Revised denominator

- Number of HCP that were eligible to have worked at this healthcare facility for at least 1 day during the week of data collection
 - o Include individuals regardless of clinical responsibility or patient contact
 - o Include workers on sick leave, maternity leave, and vacation
 - o Include both full-time and part-time persons

Weekly Reporting for HCP: Numerator (cont.)

Numerator

- HCP receiving an influenza vaccination at this healthcare facility since influenza vaccine became available this season
- HCP providing a written report or documentation of influenza vaccination outside this healthcare facility since influenza vaccine became available this season
- HCP having a medical contraindication to the influenza vaccine
- HCP declining to receive the influenza vaccine this season
- HCP with unknown vaccination status

Weekly Reporting for HCP: Numerator (cont.)

Cumulative Data

- Facilities should report cumulative data each week (rather than only new data)
 - Example:
 - Week 1: 10 licensed independent practitioners received influenza vaccination at the facility
 - Week 2: 5 more licensed independent practitioners received influenza vaccination at the facility
 - Facility should report 15 licensed independent practitioners received influenza vaccination at the facility by the end of week 2

Weekly Reporting for HCP: Additional Notes

- A healthcare worker (HCW) may be eligible to work in two or more facilities for at least 1 day during the week of data collection
 - Each facility should include the HCW in their denominator (question 1 on the data collection form)
- The HCP categories are mutually exclusive. Each HCW should be counted only once in the denominator

Vaccine Availability

- Receipt of influenza vaccine supply for current influenza season
- Experiencing a shortage of influenza vaccine for current influenza season

Tables of Instructions

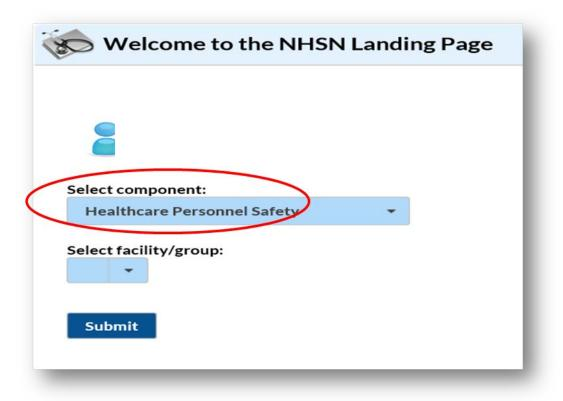
- Tables of instructions provide detailed definitions of the denominator and numerator categories
- Review instructions before collecting and entering data
- Access instructions at: <u>https://www.cdc.gov/nhsn/enrolled-facilities/index.html</u>
 - Click on facility type (e.g., acute care facilities)
 - Click on "Surveillance for Healthcare Personnel Vaccination"

Data Fields	Instructions for Completion
Facility ID #	Required. The NHSN-assigned facility ID will be auto-entered.
Location	<i>Conditionally Required.</i> Facilities with CMS inpatient rehabilitation facility (IRF) units and/or inpatient psychiatric facility (IPF) units must specify if they are reporting data for their facility or their CMS IRF unit(s) and/or CMS IPF unit(s).
Vaccination Type	Required. Influenza is the default and only current choice.
Influenza Subtype	Required. Seasonal is the default and only current choice.
Influenza Season	<i>Required.</i> Select the influenza season years for which data were collected (for example, 2020/2021).
Week of Data Collection	<i>Required.</i> Enter the day, month, and year of the beginning and end dates for the week data are being collected.
Date Last Modified	The Date Last Modified will be auto-entered and indicate the date that these data were last changed by a user.
Employee HCP (staff on facility payroll)	<i>Required.</i> Defined as all persons receiving a direct paycheck from the healthcare facility (i.e., on the facility's payroll), regardless of clinical responsibility or patient contact.

How do I get started in NHSN?

NHSN Landing Page

Select the HCP Safety Component

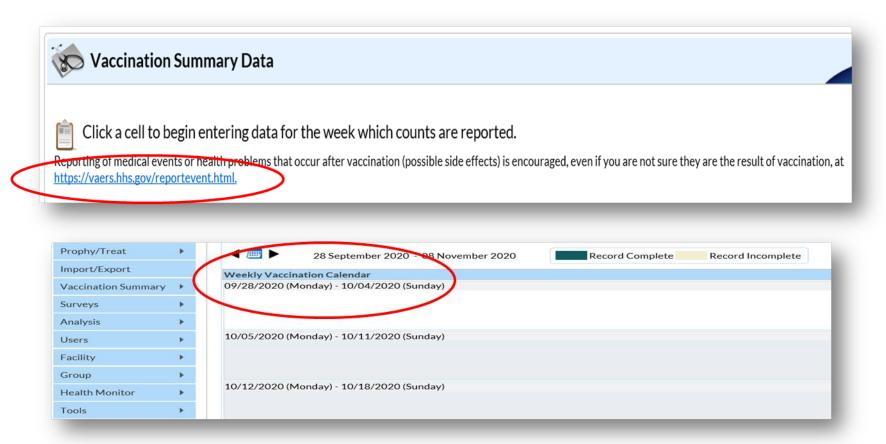


HPS Component Home Page

 Select 'Vaccination Summary' and 'Weekly Vaccination Summary' on the left-hand navigation bar

Exposure	•
Prophy/Treat	•
Import/Export	
Vaccination Summary	•
Surveys	+
Analysis	•
Users	×
Facility	•

Entering Weekly Vaccination Data



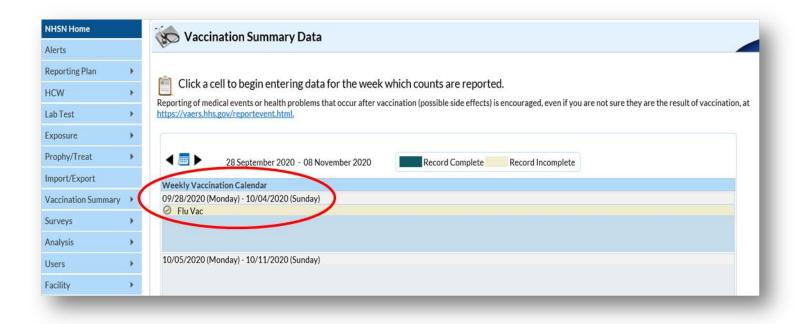
Entering Weekly Vaccination Data (cont.)

Faciliy ID # *: 17630 Location ^:							
Vaccination type *: Influenza Influenza subtype *: fluenza Season *: 2020/2021							
ek of Data Collection: 10/26/2020 - 11/01/2020 Date Last Modified:	Empl	loyee HCP			Non-E	mployee HCP	
FLUHOSP - Hospital FLUIRF - IRF Unit(s) FLUIPF - IPF Unit(s)		*Employees taff on facility payroll)	inc pra Physici pract	Licensed lependent ctitioners: ans, advanced ice nurses, & ian assistants	stude	*Adult hts/trainees & plunteers	Other Contract Personnel
Number of HCP that were eligible to have worked at this healthcare facility for at least 1 day during the week of data collection	80		50]	20		
Number of HCP in row #1 that received an influenza vaccination at this healthcare facility since influenza vaccine became available this ison	60		5]	20		
Number of HCP in row #1 that provided a written report or documentation of influenza vaccination outside this healthcare facility sinc uenza vaccine became available this season	20		30]	0		
Number of HCP in row #1 that have a medical contraindication to the influenza vaccine	0		0]	0		
Number of HCP in row #1 that declined to receive the influenza vaccine this season	0		0]	0]	
Number of HCP in row #1 with unknown vaccination status (or criteria not met for questions 2-5 above)	0		15]	0]	
Vaccine Availability							
Has your facility received its supply of influenza vaccine for the current influenza season?	Y - Y	/es			~		
s your facility currently experiencing a shortage of influenza vaccine for the current influenza season?	N - N	No 🗸					
Custom Fields							
Comments							
							~
							\cap

Entering Weekly Vaccination Data (cont.)

Click a cell to begin entering data for the wee Reporting of medical events or health problems that occur after https://vaers.hhs.gov/reportevent.html.		d. s encouraged, even if you are not sure they are the result of vaccinatio
 28 September 2020 - 08 November 2020 Weekly Vaccination Calendar 09/28/2020 (Monday) - 10/04/2020 (Sunday) Flu Vac 	Record Complete Message Successfully saved record.	Record Incomplete
10/05/2020 (Monday) - 10/11/2020 (Sunday) 10/12/2020 (Monday) - 10/18/2020 (Sunday)		

Editing Weekly Vaccination Data



Editing Weekly Vaccination Data (cont.)

	*Employees (staff on facility payroll)	*Licensed independent practitioners: Physicians, advanced practice nurses, & physician assistants	*Adult students/trainees & volunteers	Other Contract Personnel
. Number of HCP that were eligible to have worked at this healthcare facility for at least 1 day during the week of data collection	80	50	20	
2. Number of HCP in row #1 that received an influenza vaccination at this healthcare facility since influenza vaccine became available this eason	60	10	20	
8. Number of HCP in row #1 that provided a written report or documentation of influenza vaccination outside this healthcare facility since nfluenza vaccine became available this season	20	30	0	
Number of HCP in row #1 that have a medical contraindication to the influenza vaccine	0	0	0	
. Number of HCP in row #1 that declined to receive the influenza vaccine this season	0	0	0	
. Number of HCP in row #1 with unknown vaccination status (or criteria not met for questions 2-5 above)	0	10	0	
Vaccine Availability				
. Has your facility received its supply of influenza vaccine for the current influenza season?	Y - Yes		~]	
Is your facility currently experiencing a shortage of influenza vaccine for the current influenza season?	N-No 🗸			
Custom Fields				
Comments				
				\sim
				Save Ca

Reporting cumulative vaccination data

Reporting Cumulative Data for HCP

	Employees Sept. 14-20	Employees Sept. 21-27	Employees Sept. 28-Oct. 5
1. Number of HCP that were eligible to have worked at			
this healthcare facility for at least 1 day during the week	100	_	_
of data collection			
2. Cumulative number of HCP in question #1 that			
received an influenza vaccination at this healthcare	50		
facility since influenza vaccine became available this			
season			
3. Cumulative number of HCP in question #1 that			
provided a written report or documentation of influenza			
vaccination outside this healthcare facility since	10		
influenza vaccine became available this season			

Reporting Cumulative Data for HCP (cont.)

	Employees Sept. 14-20	Employees Sept. 21-27	Employees Sept. 28-Oct. 5
1. Number of HCP that were eligible to have worked at this healthcare facility for at least 1 day during the week of data collection	100	100	
2. Cumulative number of HCP in question #1 that received an influenza vaccination at this healthcare facility since influenza vaccine became available this season	50	60	
3. Cumulative number of HCP in question #1 that provided a written report or documentation of influenza vaccination outside this healthcare facility since influenza vaccine became available this season	10	10	

Reporting Cumulative Data for HCP (cont.)

	Employees Sept. 14-20	Employees Sept. 21-27	Employees Sept. 28-Oct. 5
1. Number of HCP that were eligible to have worked at this healthcare facility for at least 1 day during the week of data collection	100	100	100
2. Cumulative number of HCP in question #1 that received an influenza vaccination at this healthcare facility since influenza vaccine became available this season	50	60	70
3. Cumulative number of HCP in question #1 that provided a written report or documentation of influenza vaccination outside this healthcare facility since influenza vaccine became available this season	10	10	10

Data Reporting in NHSN: Influenza Vaccination versus COVID-19 Cases

Weekly Influenza vaccination data

- Optional reporting
- Cumulative vaccination data (all vaccinations administered to date)

COVID-19 case data

- Required reporting
- Incidence case data (cases diagnosed each week)

Resources

Resource: The NHSN Website

Surveillance for Healthcare Personnel Vaccination

- Training
- Protocols
- Forms
- Support Materials
- Analysis Resources
- FAQs



Visit: <u>https://www.cdc.gov/nhsn/enrolled-facilities/index.html</u> for training materials

- Click on facility type (e.g., acute care facilities)
- Click on "Surveillance for Healthcare Personnel Vaccination"
- Data collection forms
- Tables of Instructions
- Training slides

Questions or Need Help?

E-mail user support at: nhsn@cdc.gov

Please include 'Weekly Flu Summary' in the subject line of the e-mail

For more information, contact CDC 1-800-CDC-INFO (232-4636) TTY: 1-888-232-6348 www.cdc.gov

The findings and conclusions in this report are those of the authors and do not necessarily represent the official position of the Centers for Disease Control and Prevention.

