

DIALYSIS COMPONENT How to ADD and EDIT

Facility CMS Certification Number (CCN) within NHSN

The CDC's National Healthcare Safety Network (NHSN) tracks data reported by dialysis facilities using the assigned CMS Certification Number (CCN), and thus it is imperative to have the accurate CCN listed for each facility. CCNs may also be used as unique identifiers for the facility if the facility participates in data-reporting projects led by partners, such as CMS or the state health department. Below are instructions to add a new facility CCN and to edit an existing or incorrect CCN within the NHSN application.

- To view the instructions on **ADDING** a CCN to the facility, begin on page 1, below.
- To view instructions on **EDITING THE PRE-EXISTING** CCN, begin on **page 6**.

I. ADD CMS Certification Number (CCN)

The instructions below demonstrate how to **ADD** a CCN. The **ADD** CCN function is used when the CCN was not entered during NHSN enrollment **or** if the CCN <u>and</u> Effective Date have changed for a facility due to a change in ownership or other reasons.

1. The NHSN facility administrator or a user with NHSN administrative rights must first navigate to the **FACILITY -> FACILITY INFO** tab on the left navigation menu.





1



2. Next, on the "Edit Facility Information" page, Click "EDIT CCN"

NHSN Home		Edit Facility Information			
Alerts					
Dashboard		Mardaha Bildanada Ah			
Reporting Plan	×	Mandatory fields marked with * <u>Facility Information Components</u> Contact Inform	ation		
Resident	×				
Event	×	Facility Information			
Summary Data	×	Facility ID: 11101	AHA ID:	N/A	ר 📈
COVID-19					
Import/Export			CMS Certification Number (CCN):	N/A	Edit CCN
Surveys	×		Effective Date of CCN:		
Ansheir			VA Station Code:	N/A	
			Object Identifier:		

- 3. On the "Edit CCN Records" page, Click "ADD ROW"
- To Add a CCN and Effective Date for the first time (*for example, when a CCN was not entered during enrollment*); **OR**
- To Add a new CCN and new Effective Date when the previously entered CCN has been changed due to new ownership or other reasons.

Edit CCN Records			×		
	ng CCN make corrections a assigned CCN, Add Row, en	and SAVE. hter CCN and Effective Date	, and SAVE.		
Delete	CCN	Effective Date	Effective Reporting Quarter		
		No records to view			
Add Row					
NOTE: The CCN Effective Date is used by NHSN to determine which data should be shared with CMS for a given reporting deadline. Your facility's CCN Effective Date should be the date the facility first received the CCN from CMS. Your facility's data will be shared with CMS from the CCN Effective Date moving forward.					
		ote only applies to facilit CMS reporting mandate	Source Class		

National Center for Emerging and Zoonntic Infectious Diseases Division of Healthcare Quality Promotion





Example A: Facility with no pre-existing CCN in NHSN

Edit CCN Records			(×
5	CCN make corrections a signed CCN, Add Row, e	and SAVE. nter CCN and Effective Date	, and SAVE.	
Delete	<u>CCN</u>	Effective Date	Effective Reporting Quarter	
		No records to view		٦.
Add Row				
deadline. Your facility	•	d be the date the facility first re	be shared with CMS for a given reporting ceived the CCN from CMS. Your facility's	
			Save Close	

Example B: Facility that needs to Add a new CCN when a pre-existing CCN has changed

Edit CCN Records					
	ing CCN make corrections a assigned CCN, Add Row, er		, and SAVE.		
Delete	<u>CCN</u>	Effective Date	Effective Reporting Quarter		
	123456	04/23/2020	2020Q2		
Add Row					
NOTE: The CCN Effective Date is used by NHSN to determine which data should be shared with CMS for a given reporting deadline. Your facility's CCN Effective Date should be the date the facility first received the CCN from CMS. Your facility's data will be shared with CMS from the CCN Effective Date moving forward.					
			Save Close		

Important Notes:

- The footnote message may not be applicable to dialysis facilities without CMS reporting requirements.
- Do not delete a row with an existing CCN and Effective date, unless data was entered in error. This is important as data may be associated with the pre-existing *CCN*. Instead, ADD a new row to enter the new *CCN* and the new *Effective Date*.

3

National Center for Emerging and Zoonntic Infectious Diseases Division of Healthcare Quality Promotion





4. After adding the facility CCN and Effective Date, Click "SAVE"

Edit CCN Records					
	ing CCN make corrections a assigned CCN, Add Row, er	and SAVE. hter CCN and Effective Date	, and SAVE.		
Delete	<u>CCN</u>	Effective Date	Effective Reporting Quarter		
	123456	04/23/2020	2020Q2		
Add Row					
NOTE: The CCN Effective Date is used by NHSN to determine which data should be shared with CMS for a given reporting deadline. Your facility's CCN Effective Date should be the date the facility first received the CCN from CMS. Your facility's data will be shared with CMS from the CCN Effective Date moving forward.					
			Save Close		

5. You will receive an Alert pop up box to acknowledge that the entered CCN was saved successfully. Click "OK"

Edit CCN Records		
	ng CCN make correction: assigned CCN, Add Row,	s and SAVE. enter CCN and Effective Date, and SAVE.
Delete	CCN	
	123456	Alert
Add Row		CCN saved successfully.
NOTE: The CCN Effective Date is used by NHS deadline. Your facility's CCN Effective Date sh data will be shared with CMS from the CCN Eff		Cert saved successfully.
		ок
		4
National Cent	ter for Emerging and Zoonoti	ic Infectious Diseases





DIALYSIS COMPONENT How to ADD and EDIT

Facility CMS Certification Number (CCN) within NHSN

6. Click "CLOSE" button, which will return you to "Edit Facility Information" page

Edit CCN Reco	Edit CCN Records					
	isting CCN make corrections a vly assigned CCN, Add Row, e		, and SAVE.			
Delete	CCN	Effective Date	Effective Reporting Quarter			
	123456	04/23/2020	2020Q2			
Add Row						
NOTE: The CCN Effective Date is used by NHSN to determine which data should be shared with CMS for a given reporting deadline. Your facility's CCN Effective Date should be the date the facility first received the CCN from CMS. Your facility 's data will be shared with CMS from the CCN Effective Date moving forward.						
			Save Close			

7. **VERIFY** that the newly added CCN and/or effective date values are correctly listed

Edit Facility Information		
Mandatory fields marked with * Facility Information Components Contact Information		
Facility Information		
Facility ID : 1	CMS Certification Number (CCN): 123456 Effective Date of CCN: 04/23/2020 2020Q2	CCN
	VA Station Code: N/A	
	Object dentitier.	

YOU HAVE SUCCESSFULLY ADDED A CCN TO NHSN



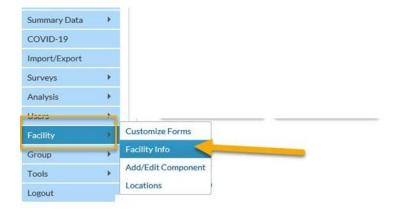
National Center for Emerging and Zonnotic Infectious Diseases Division of Healthcare Quality Promotion



II. EDIT an Existing CMS Certification Number (CCN)

The instructions below include how to **EDIT** an existing facility CCN when the existing CCN and/or "*Effective Date*" is incorrect or incomplete (for example, data entry error).

1. The NHSN facility administrator or a designated user with NHSN administrative rights should navigate to the **FACILITY -> FACILITY INFO** tab on the left navigation menu.







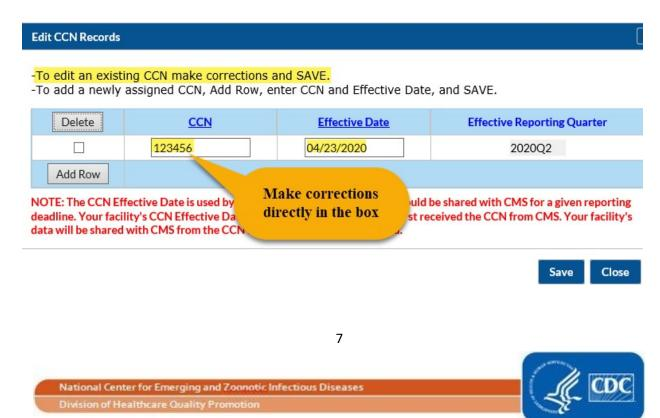
National Center for Emerging and Zonnotic Infectious Diseases Division of Healthcare Quality Promotion



2. Next, on the "Edit Facility Information" page, Click "EDIT CCN"

NHSN Home		Edit Facility Information				
Alerts						
Dashboard						
Reporting Plan	•	Mandatory fields marked with * <u>Facility Information</u> <u>Components</u> <u>Contact Information</u>				_
Resident	•					
Event	•	Facility Information				
Summary Data	•	Facility ID: 11101	F			
COVID-19			AHA ID:	N/A		
Import/Export			CMS Certification Number (CCN): 1	123456		Edit CCN
Surveys	•		Effective Date of CCN: 0)4/23/2020	2020Q2	
Anahole			VA Station Code:	N/A		
			Object Identifier:			
		-				

3. On the "*Edit CCN Records*" page, click on the dialogue box below *CCN* and/or *Effective Date* and **MAKE CORRECTIONS** directly inside the box (CCN and/or Effective Date)

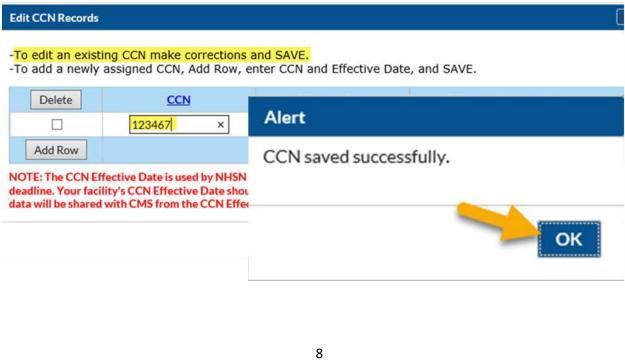




4. After edits are completed, Click "SAVE"

OTE: The CCN Effect adline. Your facility ata will be shared wit	th CMS fro. Th	e note only applies to faci ith CMS reporting manda	
Add Row			
	123467 ×	04/23/2020	2020Q2
Delete	CCN	Effective Date	Effective Reporting Quarter

5. You will receive an Alert pop up box to acknowledge the entered CCN was saved successfully. **Click "OK**"







6. Click "CLOSE" button, which will return you to the "Edit Facility Information" page

Edit CCN Records					
	ing CCN make corrections a assigned CCN, Add Row, er		, and SAVE.		
Delete	<u>CCN</u>	Effective Date	Effective Reporting Quarter		
	123467 ×	04/23/2020	2020Q2		
Add Row					
deadline. Your faci	-	d be the date the facility first re	be shared with CMS for a given reporting ceived the CCN from CMS. Your facility's Save Close		

7. VERIFY that the newly edited CCN and/or Effective Date values are correctly listed

Edit Facility Informatio	n
Mandatory fields marked with * Facility Information Components Conta	<u>ct Information</u>
Facility Information	
Facility ID :	
	CMS Certification Number (CCN): 123467 Edit CCN
	Effective Date of CCN: 04/23/2020 2020Q2
	VA Station Code: N/A
	Object Identifier:

YOU HAVE SUCCESSFULLY EDITED AN

EXISTING CCN IN NHSN



National Center for Emerging and Zoonntic Infectious Diseases Division of Healthcare Quality Promotion