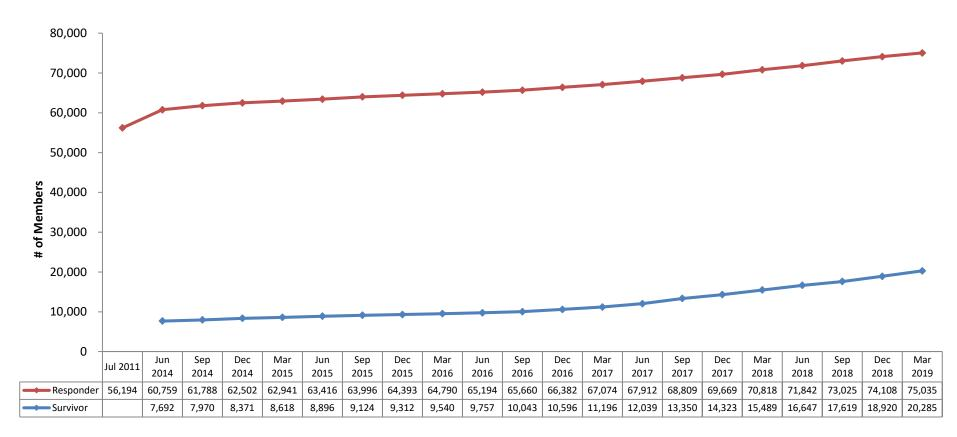
World Trade Center Health Program Program at a Glance

As of March 31st, 2019

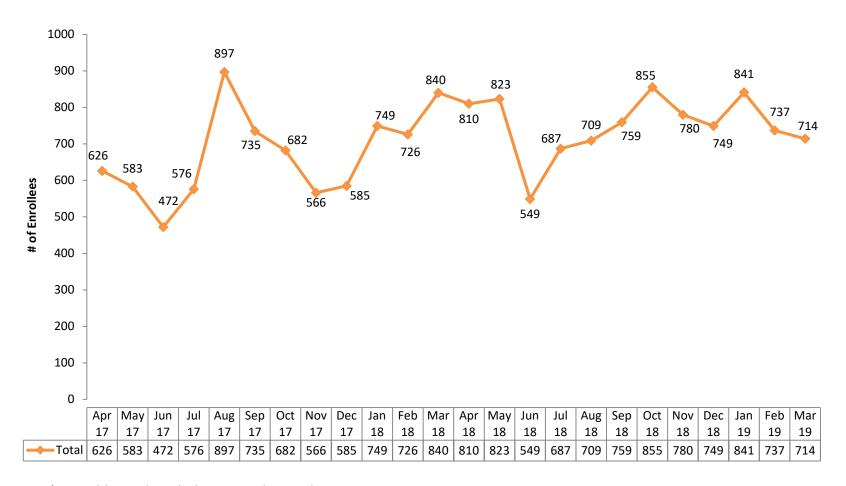
Below you will find general program information related to members enrolled and members certified for treatment of health conditions in the WTC Health Program.

Overall Enrollment: Responder and Survivor



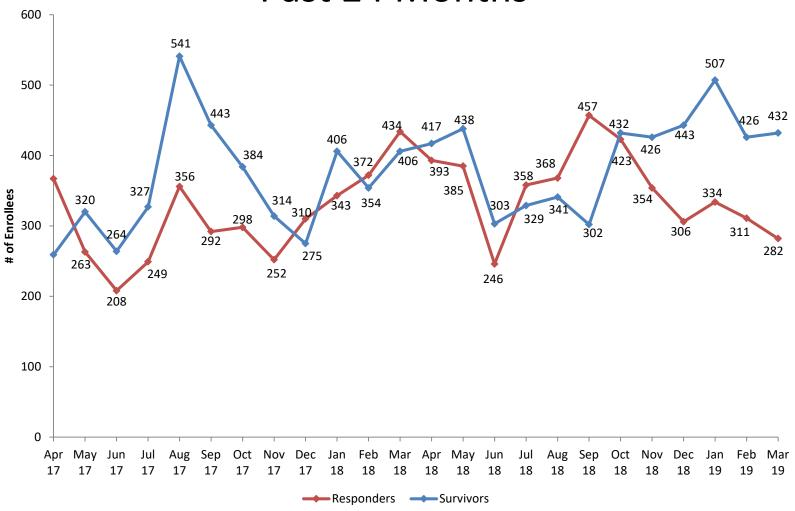
Note: The Program started on July 1, 2011, and at that time, 56,194 Responders were "grandfathered" from previous Federal activities. On September 29, 2011, 4,755 Survivors were likewise "grandfathered". The chart above depicts enrollment from the beginning of the Program, starting with "grandfathered" members and the cumulative addition of new members each quarter. The date labels correspond to the end of the quarter (i.e., September 2018 represents cumulative members through September 30th, 2018).

New Enrollees Past 24 Months

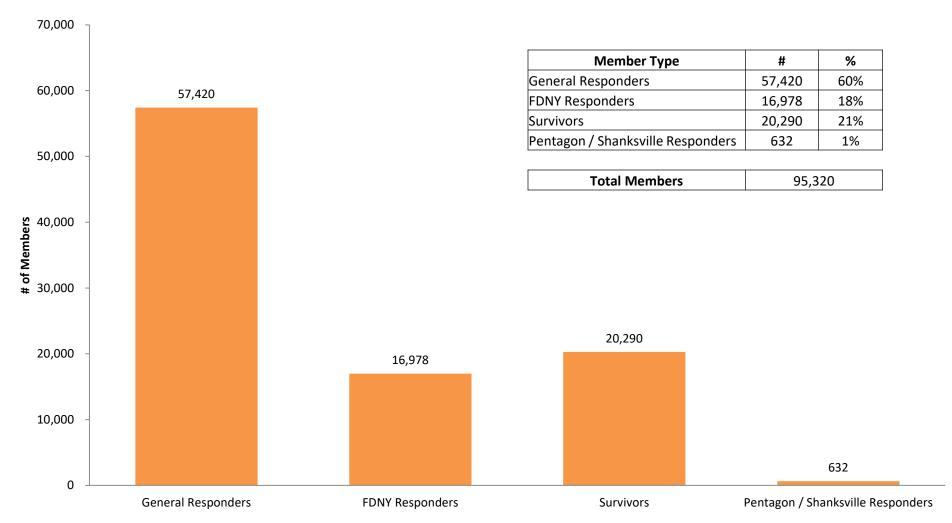


^{*} Monthly totals include Responders and Survivors.

New Enrollees Responders and Survivors Past 24 Months

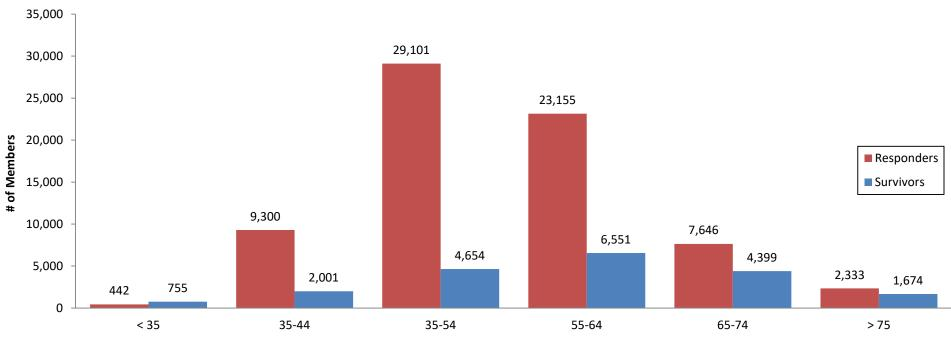


WTC Health Program Enrollment by Member Type



^{*} Of the total members, 2,355 are deceased.

WTC Health Program Member Age Distribution

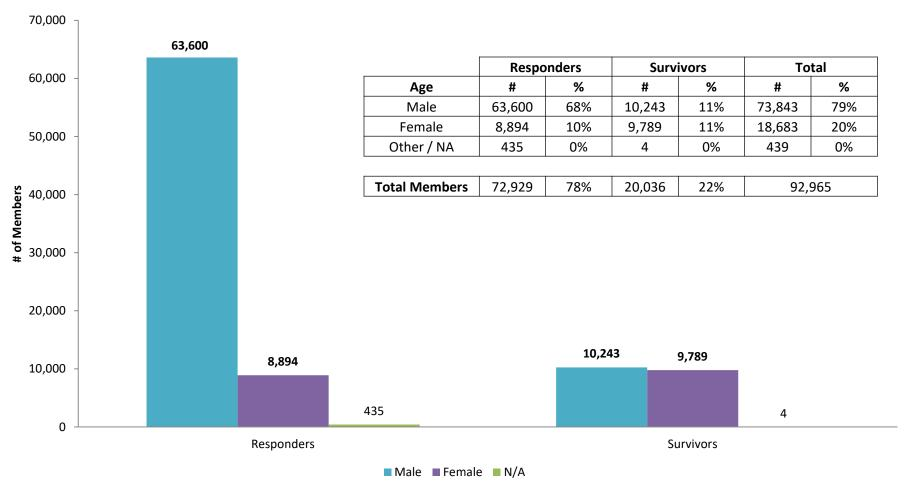


	Responders		Survivors		Total	
Age	#	%	#	%	#	%
< 35	442	0%	755	1%	1,197	1%
35-44	9,300	10%	2,001	2%	11,301	12%
45-54	29,101	31%	4,654	5%	33,755	36%
55-64	23,155	25%	6,551	7%	29,706	32%
65-74	7,646	8%	4,399	5%	12,045	13%
> 75	2,333	3%	1,674	2%	4,007	4%
N/A	952	1%	2	0%	954	1%

Total Members 72,929 78% 20,036 22% 92,965

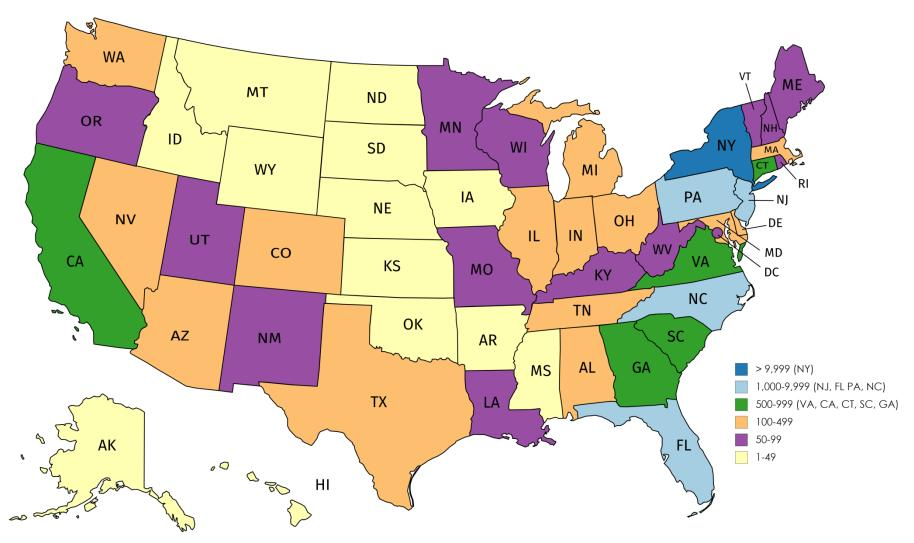
^{*} These Data do not include the 2,100 deceased Responders or 255 deceased Survivors

WTC Health Program Member Type by Gender



^{*} These Data do not include the 2,087 deceased Males or 268 deceased Females

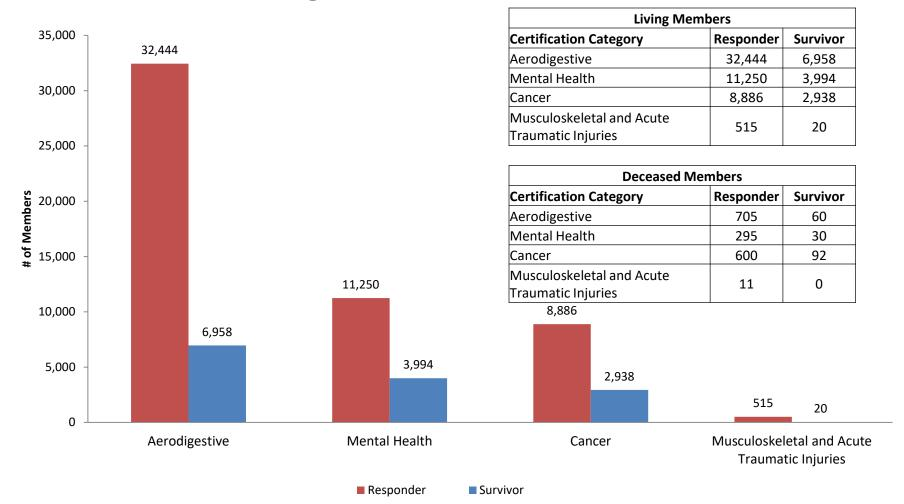
WTC Health Program Enrollment by State



Note: Of the 92,965 members enrolled in the Program, 16,684 members are served through the Nationwide Provider Network.

Data current as of March 31st, 2019. For online access, visit www.cdc.gov/wtc/ataglance.html

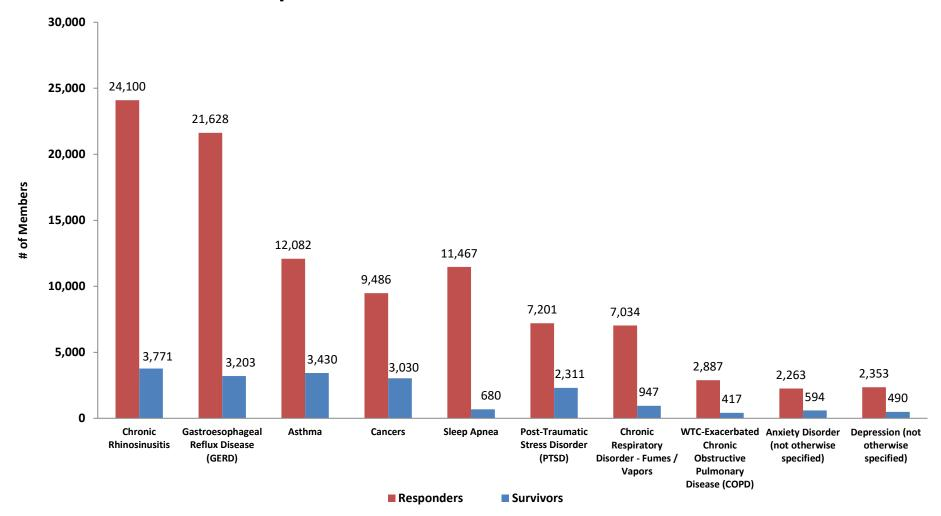
Members with Certifications by Zadroga Act Categories of Conditions



^{*} Individual members may have certifications in more than one category

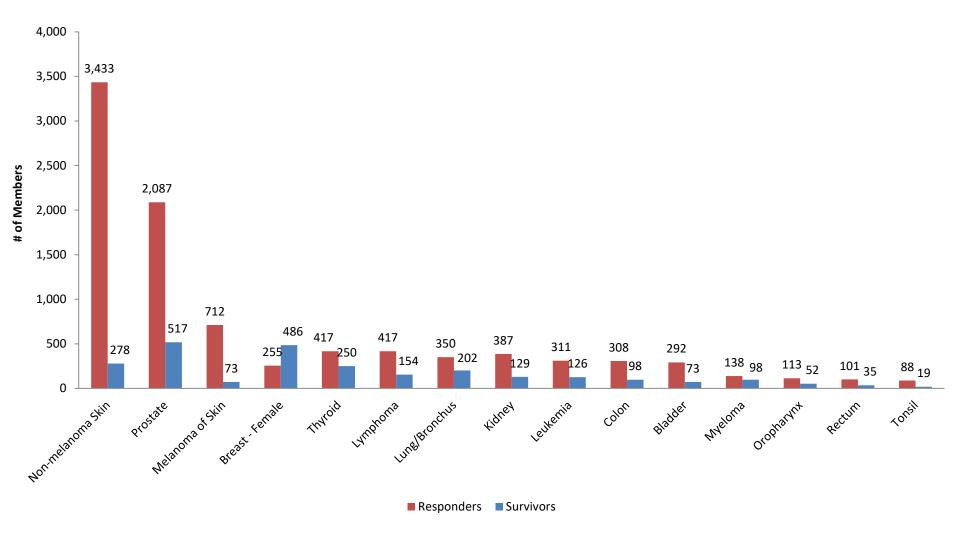
^{*} Data in the bar chart represent living members only

Top 10 Certified Conditions



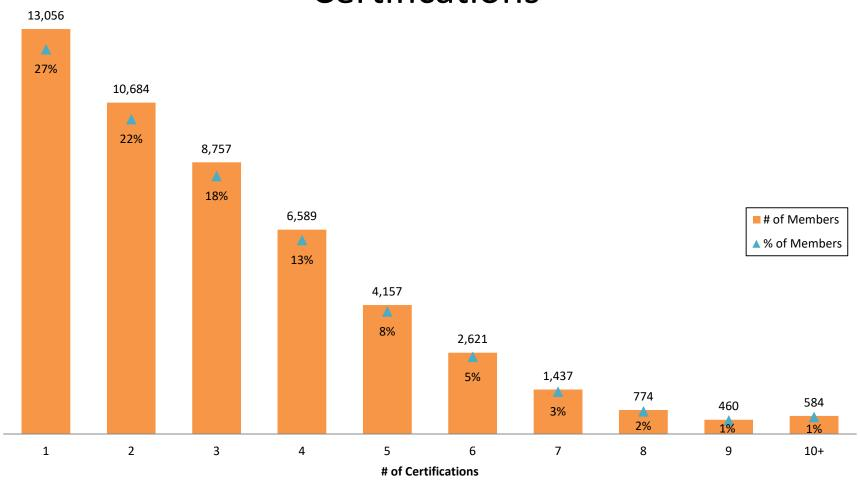
^{*}Individual members may have certifications in more than one category.

Top 15 Certified Cancers



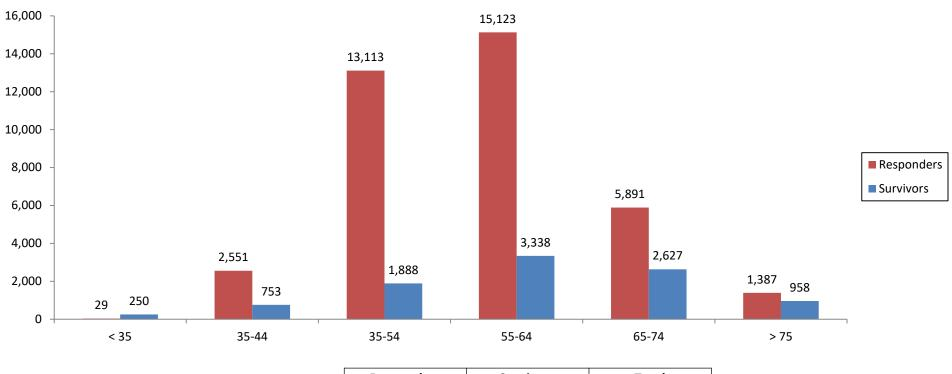
^{*}Individual members may have certifications in more than one category.

Number of Members with Only the Number of Certifications



^{* 49,119} members have one or more certifications, which is the sum of the numbers in the chart above

Members with Certifications Age Distribution*

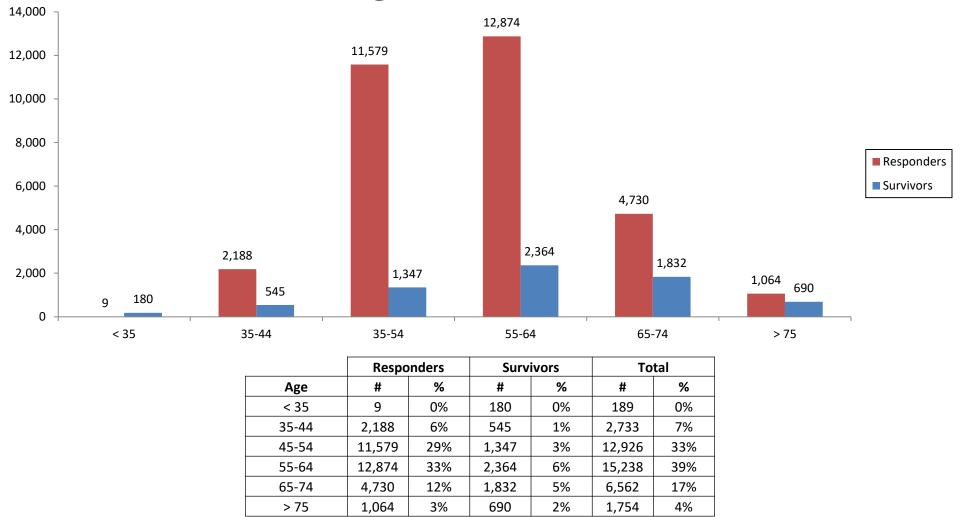


	Responders		Survivors		Total	
Age	#	%	#	%	#	%
< 35	29	0%	250	1%	279	1%
35-44	2,551	5%	753	2%	3,304	7%
45-54	13,113	27%	1,888	4%	15,001	31%
55-64	15,123	32%	3,338	7%	18,461	39%
65-74	5,891	12%	2,627	5%	8,518	18%
> 75	1,387	3%	958	2%	2,345	5%

^{* 47,908} members have at least one certification. These data do not include the 1,211 deceased members who had certifications

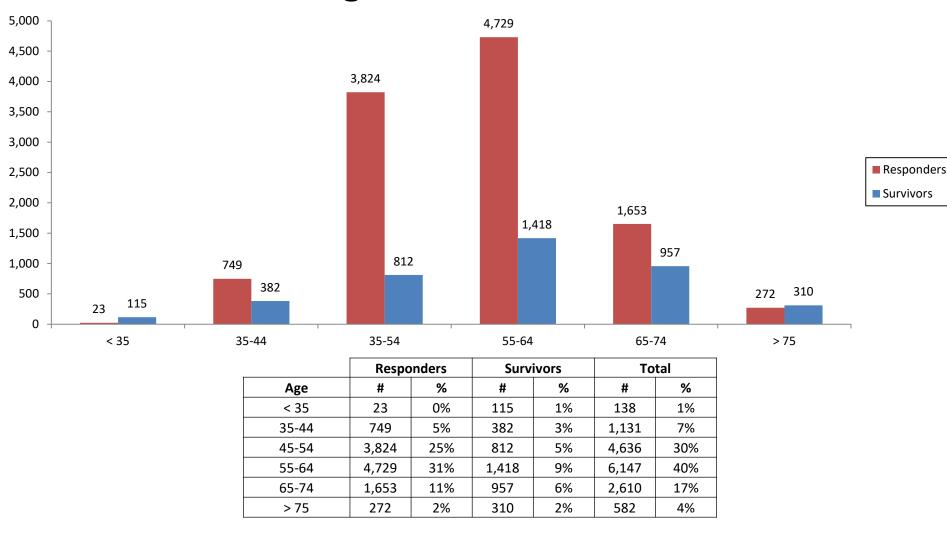
Data current as of March 31st, 2019. For online access, visit www.cdc.gov/wtc/ataglance.html

Members with Aerodigestive Certifications Age Distribution*



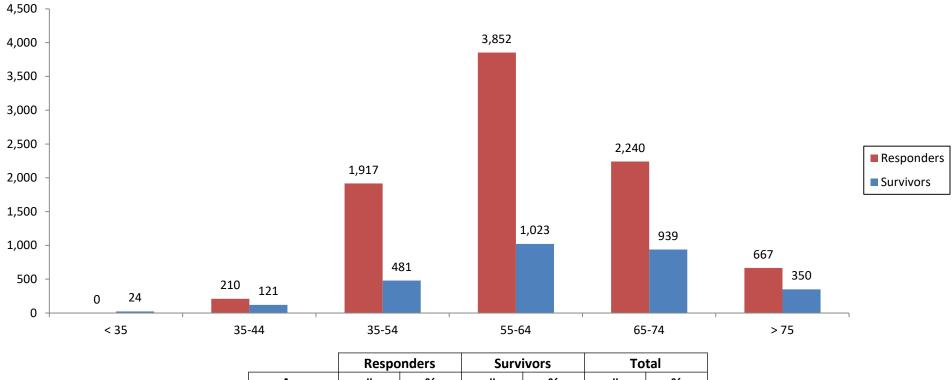
^{* 39,402} members have at least one Aerodigestive certification. These data do not include 765 deceased members who had Aerodigestive certifications.

Members with Mental Health Certifications Age Distribution*



^{* 15,244} members have at least one Mental Health certification. These data do not include 325 deceased members who had Mental Health certifications.

Members with Cancer Certifications Age Distribution*

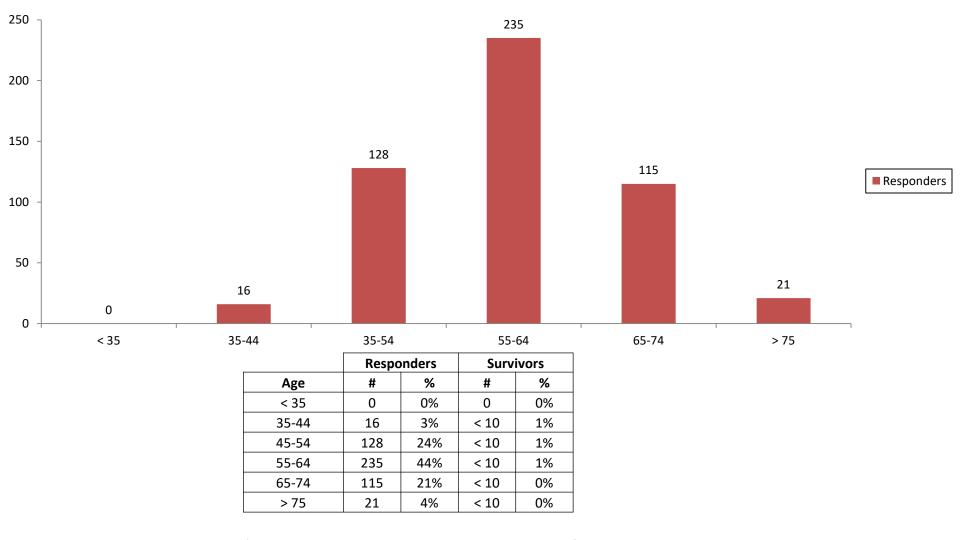


	Responders		Survivors		Total	
Age	#	%	#	%	#	%
< 35	0	0%	24	0%	24	0%
35-44	210	2%	121	1%	331	3%
45-54	1,917	16%	481	4%	2,398	20%
55-64	3,852	33%	1,023	9%	4,875	41%
65-74	2,240	19%	939	8%	3,179	27%
> 75	667	6%	350	3%	1,017	9%

^{* 11,824} members have at least one Cancer certification. These data do not include 692 deceased members who had Cancer certifications.

Data current as of March 31st, 2019. For online access, visit www.cdc.gov/wtc/ataglance.html

Members with Musculoskeletal and Acute Traumatic Injuries Certifications Age Distribution*



^{* 535} members have at least one Musculoskeletal certification. These data do not include 11 deceased members who had Musculoskeletal certifications.