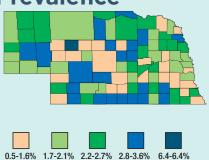
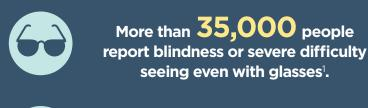
Nebraska The Impact of Vision Impairment

Prevalence

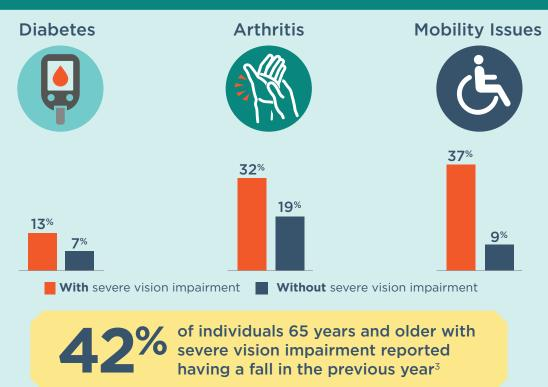






Poor Health 8% vs Good Health 2% Less than High School 5% VS High School and Above 2%2

People with severe vision impairment are more likely to have



For more information, visit www.cdc.gov/visionhealth



U.S. Department of Health and Human Services Centers for Disease Control and Prevention

National Association of Chronic Disease Directors The Ohio State University College of Optometry

- U.S. Census Bureau, 2012-2016 American Community Survey 5-Year Estimates, self-report, crude prevalence, all ages.
- Centers for Disease Control and Prevention, 2015 Behavioral Risk Factor Surveillance System, self-report, age adjusted, 18yo+.
- 3. Crews JE; Chou CF, Stevens JA, Saaddine JB. Falls Among Persons Aged 265 Years With and Without Severe Vision Impairment United States, 2014. MMWR Morb Mortal Wkly Rep. 2016 May 6;65(17):433-7.