Contextual Indicators Comparison

As part of the reporting requirements of the Public Health Emergency Preparedness (PHEP) cooperative agreement, 50 state public health departments submitted a total of 77 examples between August 10, 2008, and August 9, 2009, Budget Period 9 (BP9) of the PHEP cooperative agreement. Information collected for this measure during BP9 provides the baseline information for performance. Descriptive information for the contextual indicators is presented below.

Statistic	N of Staff Required		N of Staff Notified		N of Staff Assembled	
Statistic	≤60 min	≥61 min	≤60 min	≥61 min	≤60 min	≥61 min
Median	8.0	8.0	19.0	15.0	12.0	11.5
Range	2-29	2-38	3-59	2-250	2-36	2-140

Table 1.	Distribution of Number of Staff Required,	, Notified and Assembled -	- BP9 Baseline
	Information		

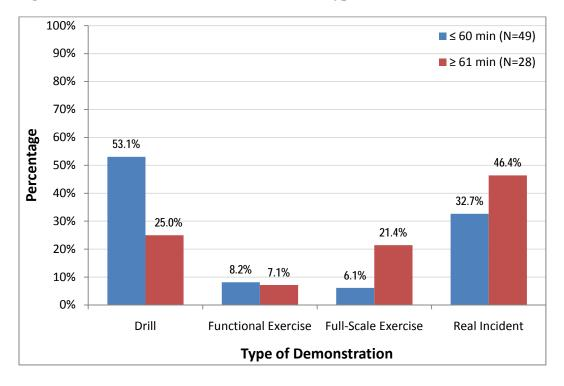


Figure 1. Distribution of the Demonstration Type – BP9 Baseline Information

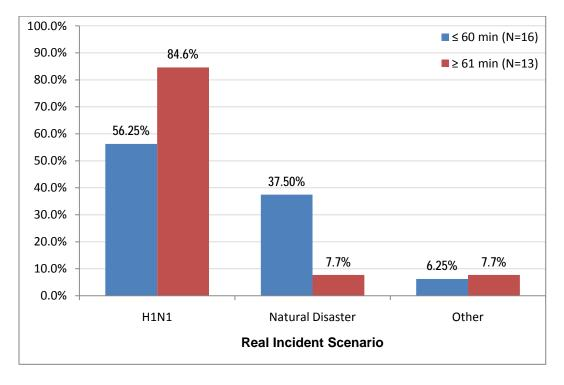
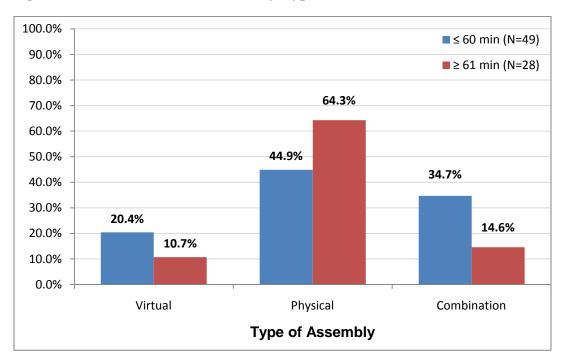


Figure 2. Distribution of the Scenario Description for Real Incidents – BP9 Baseline Information

Figure 3. Distribution of the Assembly Type – BP9 Baseline Information



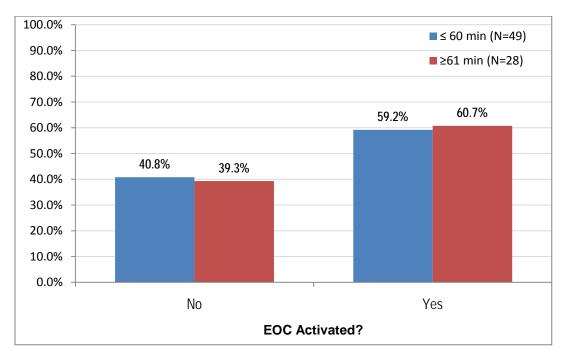


Figure 4. Distribution of the Emergency Operations Center Activation – BP9 Baseline Information