# Evaluation of Chemical Processing Plant (CPP) Dosimetry for SEC00219

Timothy D. Taulbee, PhD, CHP Lara Hughes, PhD, CHP W. Mitch Findley, CHP

National Institute for Occupational Safety and Health Division of Compensation Analysis and Support



## Overview

- Background on Dosimetry
- Review of INL claims in NOCTS
- Review of INL Dosimetry for Data Gaps
- Comparison of Health Physics Monthly Reports vs. Dosimetry Records
- Review of INL Dosimetry Procedures



# **Background on Dosimetry at INL**

- One badge one area methodology
  - If a worker who routinely worked at MTR went to CPP they left their MTR badge at MTR security checkpoint and picked up a Temporary Badge at CPP.
  - Visitors picked up temporary badges upon entrance to CPP
- Dosimetry Records
  - CPP Main Badge Reports (Main codes 5, 53, 55)
  - CPP Temporary Badge Reports
  - CPP Construction (CX) Reports (codes 11, 113, 115)



- Example of CPP Badge Report
- Phillips Petroleum
- AEC
- NRF
- Subcontractors
  - FC Torkelson

CONTRACTOR PHILLIPS PETROLEUN	< CO	PE	-	ID PER	SONN	OPER IEL M	ATIONS	OMMISSION		020	AREA	
NAME	FILM BADGE NO.	CONT CODE	PERI NO.	DAY		AREA	REASON	BETA EXPOSURE	GANMA EXPOSURE	NEUTRON	TOTAL EXPOSURE	IRREG CODE
	661065	089	07	29	65	05	01	0000	*0000	089 = FC T	orkelson	
	661113	001	07	29	65	<b>05</b>	01			001 = AEC		14
4	661125	001	07	29	65	05	01	0000	*0000			Ţ
	661233	002	.07	29	65	05	01	0000	*0000	002 = Philli	ps	
	661277	02	07	29	65	05	01	0000	*0000			
	662001	089	07	29	65	85	01	0000	*0000			
	662002	089	07	29	65	05	01	0000	*0000	089 = FC T	orkelson	
	662011	001	07	29	65	05	01	6000	*0000			
	662034	001	07	29	65	05	01	0000	*0000			
	662136	001	.07	29	65	05	oi					14
	900310	002	07	29	65	05	01	0000	*0000			
	900407	002	07	29	65	05	01	0000	≥0000			
	900683	002	07	29	65	05	01	0000	*0000			
	900850	002	67	29	65	05	01	0000	*0000			
n d	901137	002	07	29	65	05	01	0000	*0000		1	
	061101	005	07	29	65	05	10	0000	*0000	005 = Wes	tinghouse (N	IRF)
	061552	005	97	29	65	05	10	0000	*0000	L		$\square$
	061574	005	07	29	65	05	10	0000	*0000			

SRDB 143068



#### Example of Temporary Badge Report

• News Reporter

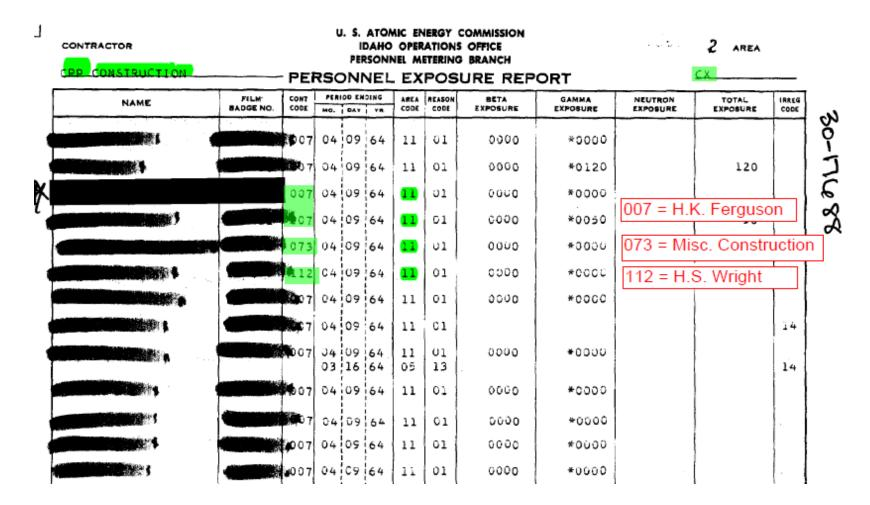
- Phillips
  - other areas
- AEC Personnel
- Construction Trades
  - H.S. Wright
  - Torkelson
- Vendors
  - CocaCola

	PP	TEMPORARY B հկ-լз-( PAGE #	0	076				
TEMP. BADGE NO.	NAME	EMPLOYER (SPELL OUT)	DATES USED	PERMANENT BADGE NO,	BETA	GAMMA	NEUTRON	
356834		Blackfoot News	11-5-65		·0-			
356870		Inland Trgan.	11-5-65		o			
356849		Phillips	11-5-65		0			
355530		Phillips	11-1-5-65		0			
356852		Phillips	11-3-65					
355		H.S.Wright	11-1-5-65		0			
356865		AEC	11-5-65		$\sigma$			
356844		Phillips	11-3-5-65	01-0841	P2	79		
356875		Wiscomb Co.	11-4-65		0			
355527		Phillips	11-1-5-65		0-	-		
356857		Torkelson	11-4-5-65		0			
356860		Torkelson	11-4-5-65		0	<u> </u>		
355515		Phillips	11-1-5-65		0		_	
355538		Phillips	11-1-5-65		0			
355507	, ,	Phillips	10-28/11-5-65		8			
355515		CocaCola	11-1-5-65		0			
356887	(m) (M)	H.S.Wright	11-4-65		6		·,	
355519		H.S. Wright	11-3-5-65		6			
356877		AEC	11-5-65		0			
356863		Pillips	11-5-65		0			

SRDB 143042



• Example of CX Badge Report



NOCTS 9852



## **Background Summary**

- One badge one area
- Person's dosimetry could appear on one of several reports
  - CPP Main Dosimetry Report (05, 053, 055)
  - CPP Temporary Dosimetry Report
  - CPP Construction (CX) Dosimetry Report (11, 113, 115)
- At this time DOE is much better equipped to identify work location for construction trades workers than NIOSH



# **Review of NOCTS Claims**

- 1753 INL claims as of April 2015
- Reviewed to determine whether employment period was within the proposed SEC
  - 872 claims (49.7%) did not work during the SEC period
  - 881 INL Claims with employment during SEC Period
- Reviewed CATI, Dose Reconstruction Report, and DOE file of the 881 INL claims with employment during SEC to identify CPP workers.
  - 320 claims (36.3%) worked at CPP during SEC period AND had an identifiable CPP badge of some kind (regular, temp, visitor, or CX)
  - 529 claims (60.1%) had no indication of work at CPP
  - 32 (3.6%) claims need further follow-up



# **Review of NOCTS Claims**

- Why additional follow-up
  - DOE provided only annual summary information IF:
    - Lifetime External Dose < 500mrem <u>OR</u> > 50 rem
    - Annual summaries do not provide location information
  - Construction Trades (CX Dosimetry Printouts)
    - *CX* = *CPP* Construction
    - DOE did not send NIOSH these reports when we requested the CPP dosimetry records. This was a miscommunication.
    - NIOSH did not identify that this subgroup was missing until week of June 22<sup>nd</sup> during our evaluation.
    - NIOSH has requested these CX reports.



# **Review of CPP Dosimetry for Gaps**

- CPP Dosimetry Reports (1963-1974)
  - 3 months missing
    - January 1970
    - December 1970
    - December 1971
- Temporary Badge Reports (1959-1976)
  - None appear to be missing
  - Note: Number of construction trades appear to be significantly reduced in 1970s
- CX Dosimetry Reports
  - Requested but not yet received by NIOSH



## Comparisons of Monthly Health Physics Reports vs CPP Dosimetry

- Reviewed the monthly Health Physics reports to determine how many dosimeters the site reported were processed versus how many dosimeters we found in the dosimetry printouts.
- Goal is that if the site indicated that they processed 500 dosimeter badges in a month and we have 500 dosimeter results then we can be fairly sure we have all of the results.
- Reviewed 1963 through March 1970

SRDB 125961



## **Comparisons of Monthly Health Physics Reports vs CPP Dosimetry**

- Example: August 1965
- Monthly Reports = 502
- Dosimeter Printouts = 509
  - Difference = +7
- Very good agreement on a month by month basis
- For this month slightly more results on the printouts than monthly reports.
  - Cutoff dates, late returns, and carryovers

Mr. J. W. McCaslin MS-12-65A September 1, 1965 Attachment 1 Page 3

			SURE BADGE SUMMARY			
Period	Badge	es Reco	orded Readings Gre	ater Than	High Read Beta/Gamm	ings (mrem)
101204	PPCo	- Othe	ers Administrati	ve Levels		enetrating
		Mo	onthly Schedule			
CFA 7-28 thru 8-24	20	0	0		0/740	0/740
<u>LAUNDRY</u> 7-28 thru 8-24	5	0	0		0/165	0/165
		Fou	ur Week Schedule			
TRA 7-23 thru 8-19 CPP	946	164	0	, 6	500/375 <b>*</b>	0/605**
7-30 thru 8-26 SPERT	418	84	502 Total 0	12	240/450	270/480***
7-8 thru 8-4 FAN	163	44	0		0/0	0/0
7-29 thru 8-25 LPT	322	129	0		0/470	0/470
7-15 thru 8-11 IET	25	17	0		0/120	0/120
7-15 thru 8-11 CX(CPP construction	134	22	0		0/630****	0/630 <del>****</del>
7-30 thru 8-26 MIX(TRA construct:	0	<mark>63</mark>	0		0/60	0/60
7-22 thru 8-18 AX(TAN construction	2	80	0		0/90	0/90
7-29 thru 8-25	0	9	0		0/40	0/40

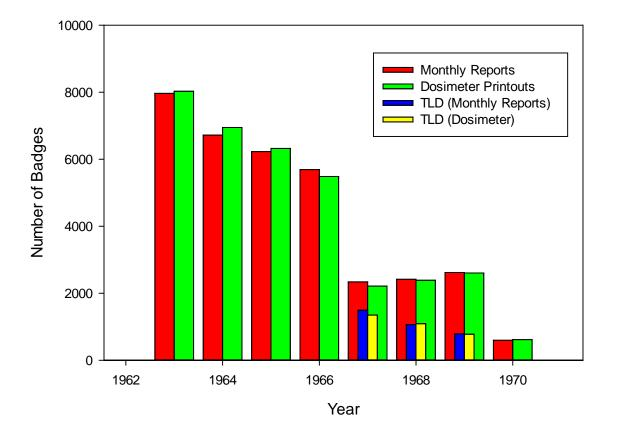
\* includes late pull, 520/330 high skin for four week period

\*\* includes late pull, 0/510 high penetrating for four week period

\*\*\* includes late pull, 1240/450 high penetrating for four week period \*\*\*\* includes late pull, 0/400 high penetrating and high skin for four week period SRDB 125961

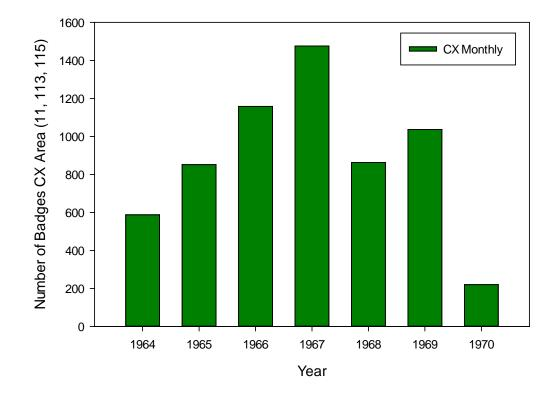


## **CPP Main - Annual Comparison**





# **CPP Construction (CX) - Annual Data**





- One badge one area methodology
  - If a worker who routinely worked at MTR went to CPP they left their MTR badge at MTR security checkpoint and picked up a Temporary Badge at CPP.
- In October 1969, the INL site began to explore methods to reduce the number of temporary badges being assigned.



- In December 1969 INL conducted a thorough evaluation of the number of regular badges and number of temporary badges by area and by occupation (operations, trades, etc...) (SRDB# 143334 p.28)
- Recommendation was to issue a single dosimeter badge that employees could wear in all areas instead of getting a new temporary badge for each area.
- To implement, Dosimetry services had to get concurrence across multiple organizations including security.



- Implemented in March 1970.
- ANC and AEC personnel who worked in TRA, CPP, TSF, and PBF could wear their dosimeter that was issued in another facility into CPP

DOSIMETRY BRANCH CHANGES

3-58	Discontinued the Self Service Badge System. Combined the Security Pass and Film for one Badge.
3–58	NRF Area - Operated by Westinghouse started using the Dosimetry Branch Badge and Record Keeping System. (Parsonnel having active badges in 1959 had their radiation exposure updated and the total fo for the prior years was put in the year 1958)
2-25-59	ANP Area - Operated by General Electric (KAPL) Evendale, Ohio, started using the complete badge and record keeping system.
12-66	Persons expected to receive less than . IR per year were transferred to TL disc.
<mark>(3–70</mark> )	The Area Exchange Badge was discontinued as a Security Device, personnel entering a Security Area had to show both the Security Pass and the Dosimeter Badge.
3-70	ANC and ID Personnel were issued one Security/Dosimeter Badge that could be worn in the ANC Areas. (TEA, CPP, TSF, PBF)
9-1-73	ALLIED - CPF Area - Person on monthly exchange were transferred to TL Disc System.
2-1-74	ALLIED - CPP Area - Persons on monthly exchange were transferred to ATLAS system.
12-1-74	ALLIED - CPP Area - Persons on monthly exchange were transferred to TL Chips.
12-74	The Dosimetry Radge System type returned to one but


SRDB 8436



**Division of Compensation Analysis and Support** 

Dosimetry Badge System was returned to one Badge one Area.

- Change in methodology was verified through review of Dosimetry Correspondence files.
- Ms. Stanger wrote dozens of these memos per month.
  - CFA individual used three temporary dosimeters (2 at CPP and 1 at TRA) instead of permanent dosimeter.



Please remember to carry your permanent dosimetry badge with you when you go from area to area.

Your compliance with this procedure will be appreciated.

MJS:mab

1	- 14	Ŧ	Otomore
	10	۰.	Stanger

cc: File

SRDB 125888



- Memos are consistent with worker interviews (60+) that indicated a dosimeter / film badge was required for entry into radiological areas including CPP.
- Memos are consistent with other procedures that indicated a dosimeter / film badge was required for entry into radiological areas.





- However, procedures indicate that for a nearly 5 year time period in the early 1970s, a dosimeter issued from another area was allowed to be worn at CPP.
- Note that this also corresponds with a general decrease in the radiological control practices that we observed at CPP that lead to the recommendation to add an SEC.
- Recommend a revised SEC Class definition

SRDB 125961



# **Revised SEC Class Definition**

• All employees of the Department of Energy, its predecessor agencies, and their contractors and subcontractors who worked at the Idaho National Laboratory (INL) in Scoville, Idaho, and were monitored for external radiation at the Idaho Chemical Processing Plant (CPP) (e.g., at least one film badge or TLD dosimeter from CPP) between January 1, 1963 and February 28, 1970 or who were monitored for external radiation at INL (e.g., at least one film badge or TLD dosimeter) between March 1, 1970 and December 31, 1974 for a number of work days aggregating at least 250 work days, occurring either solely under this employment, or in combination with work days within the parameters established for one or more other classes of employees in the Special Exposure Cohort.

