Paradata on the NHANES Survey

George Zipf National Center for Health Statistics August 7, 2012



Agenda

- Review of what Paradata is
- Paradata collection on NHANES
- Analysis of NHANES Paradata
- Conclusions and Recommendations



Paradata – Definition

- Paradata are data about the data collection process.
- Examples include:
 - Time and date of data collection
 - Interviewer
 - Wave of data collection, when samples are sequentially released



Paradata – Current Collectors

- U.S. Census Bureau
- Bureau of Labor Statistics
- National Center for Health Statistics

 \rightarrow Paradata has entered the lexicon and is entering field operations



Paradata – Means of Collection

- Data Entry
- Digital Pen
- Teleform Scanning
- Electronic Record of Contact (eROC)



Paradata – Value

- Cost per Response
- Responsive Design
- Correlation between paradata and survey values



NHANES Overview – Picture

 Obtain national medical prevalence estimates, 1999 – present





NHANES Paradata – Teleform

HH ID:	Place label here						FAM# WHAT LANGUAGES ARE SPOKEN IN HOUSEHOLD?								TRANSLATOR I READER NEED	1216-1499 - 1 - 4						
								RES	ULTO	CONT	ACT										COMMENTS	
ATTEMPT	INTER	DAY OF WEEK	DATE (MM/DD)	TIME (HH M SPECKEYAM	AND .	SCR RES	REL	FAM	1				A 5 6			APPOIN	TMENT S	SCHEDULING RESULT		ULT 6		
			1	:												3						
			1	:																		
			1	1																		
			1																			
-		_	-1-	1					-			-				_	·)					
			1																			
			1	- 30								-	í.			-		_				
			1																			
			Z	:																		
			1	5																		
			1																			
			1	- :																		
			1	-																		



NHANES Paradata – Teleform

HH ID:		279-22-0006						м# 1				AGES A					LD?			
								RES	ULT OF	CONT	АСТ		-				2	-	-	
ATTEMPT #	INTER INITIALS	DAY OF WEEK	DATE (MM/DD)	SP	TIME (HH:MM) ECIFYAM OR PM	SCR RES	REL RES	FAM RES	1	2	SP QUE	RESULT	5	6	ME 1	C APPOIN	TMENT S	SCHEDUL 4	ING RES	ULT 6
1	ARS	MON	01/17	5	:1) 🗆 AM	23														
2	ARS	Sun	01/23	1	:34 □ AM	23														
3	ARS	MON	01/24	-	45 □ PM	23	8											a (1)		
4	ARS	Tur	01/25	9	: 15 D AM	2	10	20	26	26					26	26				
5	ARS	WED	01/26	4	: AM : 2/ 20 PM			10	1.0	10					11	11	1			
			1		: 🗆 AM 🗆 PM															
			1		: 🗆 AM 🗆 PM															
			1		: 🗆 AM 🗆 PM															
			1		: 🗆 AM 🗆 PM														2	
			1		: 🗆 AM															
			1		:AM PM															
			1		: 🗆 AM □ PM															
			1		: 🗆 AM															



Completeness:

• Missing data

Validity

- Out-of range
- Vague

Three variables will be discussed here:

- Day of Week
- Time of Day
- Disposition Code



Day of Week:

- Missing data: 12 obs.
- Out-of-Range: 0 obs.
- Vague: 4 obs. (1 "S" and 3 "T")

Given that there were 47,659 contact attempts in 2011, post-QC day of week data quality was extremely high.



Time of Day:

- Missing data: 43 obs. (0.1% of total)
- Out-of-Range: 2 obs. (both "15 PM")
- Missing AM/PM: 397 obs. (0.8% of total)
- Other: a few values recorded a contact attempt at 1:00 AM, 1:25 AM, 3:10 AM, etc.



Disposition Code:

- Missing data: 3 observations
- Out-of-Range: 13 observations
- Vague: 0



NHANES 2011 Paradata Results

Previously available information:

- 13,244 addresses selected for screening in 2011
- 6,555 survey participants (SP) identified
- 2,975 addresses with eligible SPs

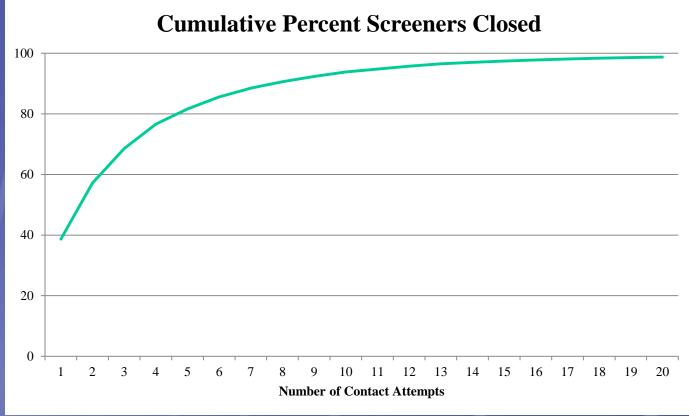
New information provided by paradata:

- 47,659 contact attempts
- 3.6 average number of contacts per address
- 7.3 average number of contacts per SP
- 39% Screeners closed on 1st contact



NHANES Paradata Results – 2011

• How many contacts is enough?

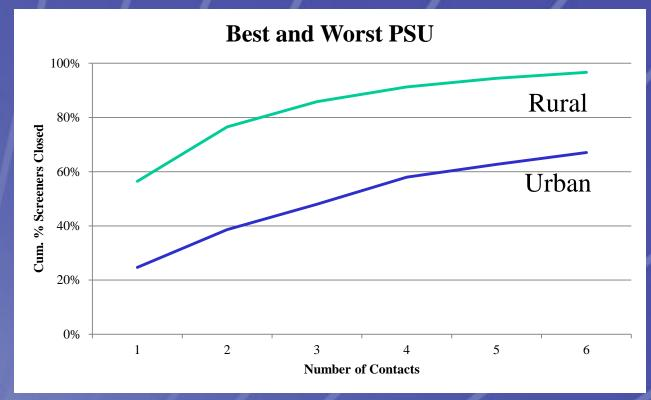




SAFER • HEALTHIER • PEOPLE[™]

NHANES Paradata Results – PSUs

- We love small rural stands
- We do not love large, congested, urban areas

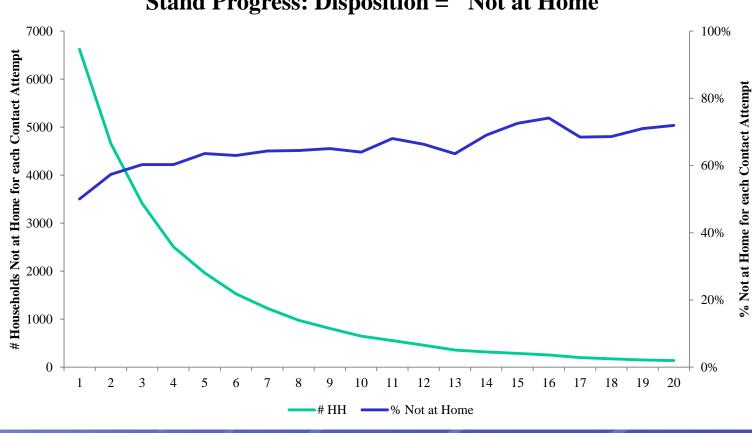




SAFER • HEALTHIER • PEOPLE[™]

NHANES Paradata Results – "Not at Home"

- NHANES contacted 13,244 households in 2011
- "Not at Home" is the key factor in field operations



Stand Progress: Disposition = "Not at Home"



SAFER • HEALTHIER • PEOPLE™

Conclusion

Teleforms:

- Variables acceptable
- Data Quality acceptable
- Cost not cheap when data clean-up and training are included
- Timeliness slow, not actionable in field

Next steps:

- Consider use paradata to set contact attempt limits (e.g. NHANES should probably be at 12)
- Refine analysis on time of day, day of week, and merge with demographic information, census data

