

Center for Forecasting & Outbreak Analytics (CFA)

Better Data, Better Analytics, Better Response

CFA 101 for Industry Event

Thank you for joining us! Our broadcast will begin shortly

April 21, 2022 Washington, DC



U.S. Department of Health and Human Services Centers for Disease Control and Prevention **Centers for Disease Control and Prevention**



Center for Forecasting and Outbreak Analytics (CFA)

Opening Remarks – Alison Kelly, CDC/CFA

April 21, 2022 Washington, DC



Participation



• Please email all questions to CFA@CDC.GOV

In-Person Participation

 Please raise your hand to ask a question during the designated Q&A sessions

Today's Agenda

Thursday April 21 st , 2022	Agenda	
10:00 — 10:15	Welcome Address – Alison Kelly, CDC/CFA	
10:15 – 10:30	Introduction to CFA: Purpose, Mission, Vision – Dylan George, CDC/CFA	
10:30 - 11:00	Keynote Speaker – Nirav Shah, Stanford University	
11:00 - 11:10	Predict Division Overview – Marc Lipsitch, CDC/CFA	
11:10 - 11:20	Inform Division Overview – Caitlin Rivers, CDC/CFA	
11:20 - 11:30	Technology & Innovation Division Overview – Rebecca Kahn, CDC/CFA	
11:30 - 12:00	Q&A	
12:00 - 1:30	Lunch on your own	
1:30 – 1:35	Afternoon Session Overview – Alison Kelly, CDC/CFA	
1:35 – 2:20	Industry Panel: Data, Analytics, and Technology Requirements to Transform Health Emergency Response	
2:20 – 2:55	Lightning Talks by Industry Leaders	
2:55 - 3:00	Closing Remarks – Dylan George, CDC/CFA	



Health and Human Services Centers for Disease Control and Prevention **Centers for Disease Control and Prevention**



Center for Forecasting and Outbreak Analytics (CFA)

Introduction to CFA: Purpose, Mission, Vision – Dylan George, CDC/CFA

April 21, 2022 Washington, DC



CFA Leadership & Key Players

Dylan George Director of Operations



Caitlin Rivers Associate Director



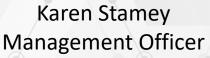
Marc Lipsitch Director of Science



Rebecca Kahn Senior Scientist



Alison Kelly Deputy Director





Data for Action in a Pandemic

- Disease outbreaks are becoming more frequent and more disruptive.
- The nation lacks data, analytical systems to identify and respond quickly, effectively.
- The U.S. must improve these systems and develop capabilities for producing forecasts and analytics that leaders can use to make timely, informed decisions about how to best prepare for and respond to infectious disease threats.
- Models and analytics need to be responsive to concerns of underserved communities, and address issues of health equity directly.

What is Forecasting and Outbreak Analytics and What is the Value?

Example COVID-19 Questions that Modeling Can Inform

- What is the probability of a future surge?
- What degree of immune escape in a variant would cause a surge?
- How many tests would be needed to support widespread diagnostic and screening testing?
- What role will vaccine availability for young children play in changing the epidemic's trajectory?
- How would 50% booster coverage change the epidemic's trajectory?

Proposed CFA Value in the Outbreak of Novel Pathogen



- Assess epidemic potential and severity
- Quantify risk and timing of imported cases
- Assess risk to the homeland

- Develop good-badworst planning scenarios; bound uncertainty
- Assess expected impact of interventions
- Produce short term forecasts

- Resource deman projections
- Inform design and targeting of prevention measures
- Monitor vax, treatment effectiveness over time
- Provide data to update scenarios and forecasts

Support policy and guidance

۲۲

- Inform policy and guidance on:
- Border controls
- Testing, quarantine & isolation
- Countermeasure demand
- Vaccine prioritization
- Surveillance design

CDC Plans for Building the Center for Forecasting and Outbreak Analytics

CFA Organization



PREDICT

- Analytics team Real-Time Monitoring team, Analytics Response Team
- Targeted studies
- Engagement, strategic partnerships





- Federal support
- STLT decision support
- General public risk communication



INNOVATE

- Science / contract management
- Product development applications, enterprise
- Test beds STLT, payer/provider



TECHNOLOGY

- Develop and Refine Technology for the Analytics Platform
- Build Products
- Establish CFA Data Requirements

Principles to Guide Decisions

Mission Impact

CFA will focus on saving lives and protecting people through outbreak data, forecasts and analytics.

Open and

Transparent

CFA will make data, analyses, and scientific methods open to the public in human and machine-readable formats as much as possible.

Equity Focused

CFA will support efforts to achieve health equity by using data to identify and track health disparities in outbreaks and inform policies to address those disparities.

Collaborative

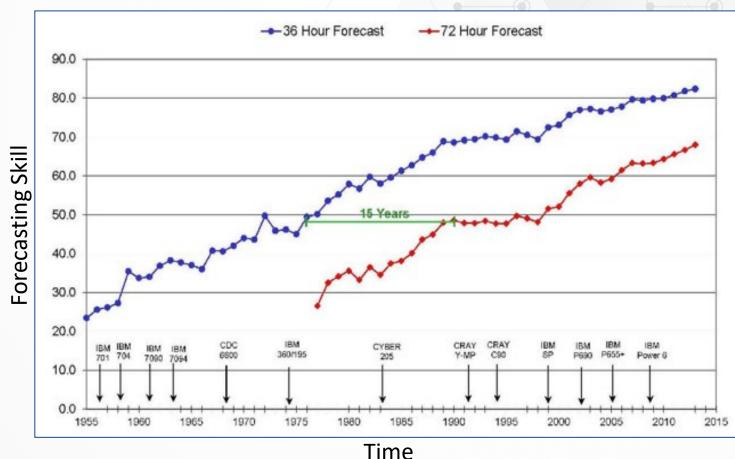
3

CFA will work with partners, including in the public sector, private sector, academia, and civil society to coordinate efforts and maximize impact.

Developing Outbreak Analytics & Forecasting Will Take Time, Resources

Advancing Weather Forecasting: Took Time, Data, Models, and Resources to Develop

Increases in numerical weather forecasting skill through time



- Advancing weather forecasting capabilities took decades
- Needed ingredients:
 - o Data
 - Models
 - o People
 - Computational Power
 - Specific Use Cases
 - Sustained Funding
- Diseases forecasting, analytics still in early stages

Centers for Disease Control and Prevention



Center for Forecasting and Outbreak Analytics

Keynote Speaker: Nirav Shah, Stanford University

April 21, 2022 Washington, DC



Accelerators of Actionable Data

Center for Forecasting and Outbreak Analytics Industry Day – April 21, 2022 Great Hall, Washington, DC



Nirav R. Shah, MD, MPH Senior Scholar, Stanford University Chief Medical Officer, olea.health

Disclosures

- Senior Scholar at Stanford University
- Chief Medical Officer of olea.health
- Board Member at STERIS plc, CovidActNow.org, Kinsa
- Advisor to GSR Ventures
- Advisory Committee to the Director of the CDC
- Commissioner, Commonwealth Fund Commission on a National Public Health System
- Senior Fellow of the Institute for Healthcare Improvement (IHI)
- Trustee of the John A. Hartford Foundation
- Prior Board Chair, Linux Foundation Public Health
- Prior service as Commissioner, NY State Department of Health, and Chief Operating Officer, Kaiser Permanente in Southern California

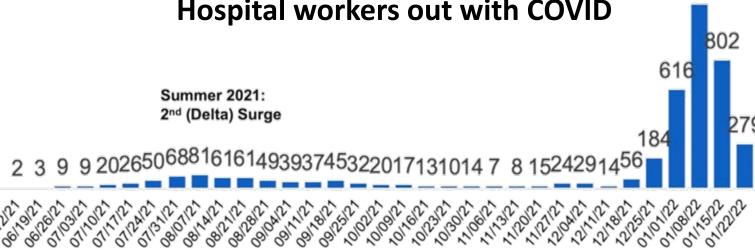
All views expressed are my own

What metrics to follow?

Winter 2021/2022: 3rd (Omicron) Surge 1157

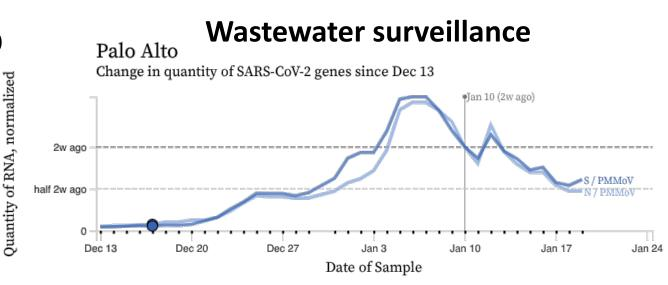
Hospital workers out with COVID

- New infections
- ER visits (A/D/T feeds)
- Hospitalizations
- Beds available in ICUs
- Mortality



AND

- Hospital workers out with COVID
- Wastewater surveillance
- Daily average fever counts
- New data sources



Daily average share of population with a fever

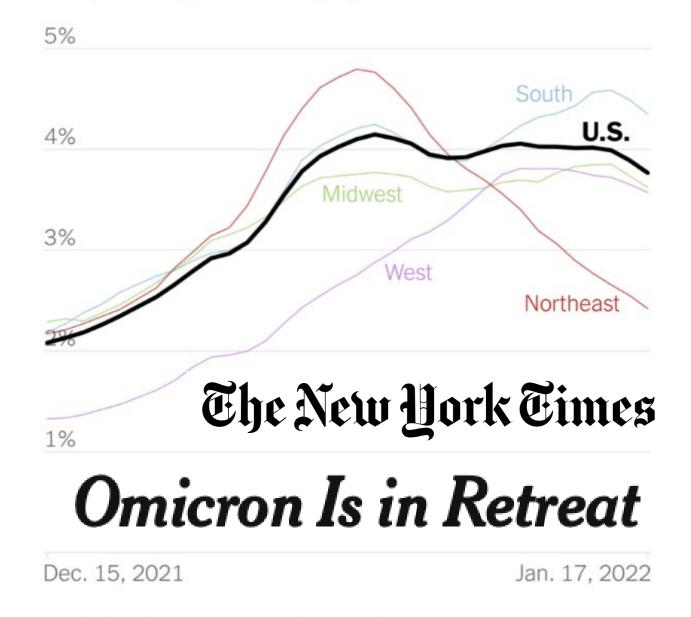
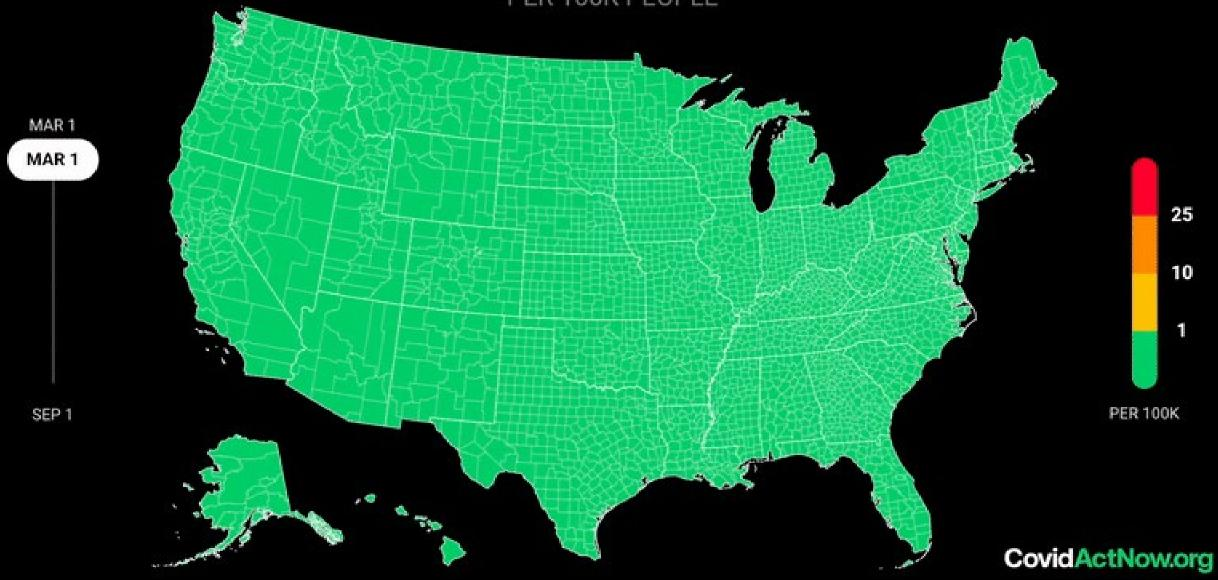


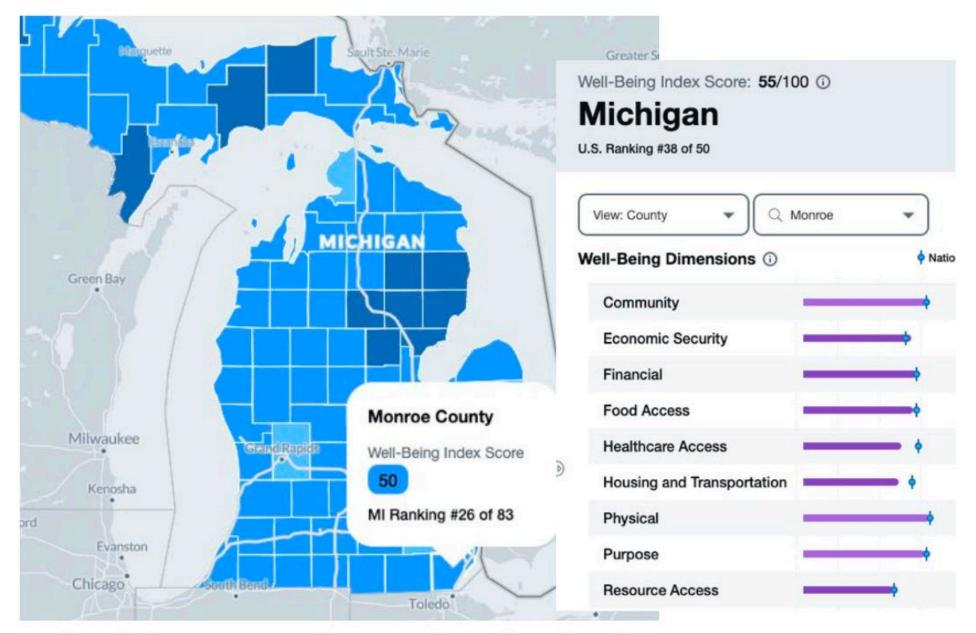
Chart shows 7-day average. | Source: Kinsa

New cases

PER 100K PEOPLE







Digital Health Companies: Addiction treatment / opioid use disorder

Wayspring

Ophelia

Digital health's investments of \$37.9 billion in 2021 \$793M invested in Substance Use Disorder startups




co Workit

RECovER

In RECovER, researchers can perform queries across all institutions participating in the consortium, without any compromises on privacy or security.

Data remains local and private within each participating institution—no records ever leave each institution. Software modules from Onai run at each institution and jointly construct a single aggregate statistical result, without exposing any institution's local results to any other institution. This mechanism enables greater security and speed than traditional approaches.



Lessons Learned & Next Actions

- Measurement needs and reporting needs change in real time
- Communicate about data in ways that the public can receive & understand it
- There's more than enough data, we have to look for it and accept it from the private sector and others
- Technology can already address many privacy and security concerns

What you can do...

- Standardization is Innovation, e.g. for interoperability
- Embrace private and nontraditional data
- Support people doing great work: Kenneth Mandl, Rick Hawes, Aneesh Chopra, Bala Hota, many others on the stage today, and of course Dylan, Marc, Rebecca, and Caitlin

Centers for Disease Control and Prevention



Center for Forecasting and Outbreak Analytics (CFA)

CFA 201 – Breakdown by Division

April 21, 2022 Washington, DC



Predict Division Overview

- Marc Lipsitch, DPhil
- **Director for Science**
- Center for Forecasting and Outbreak Analytics



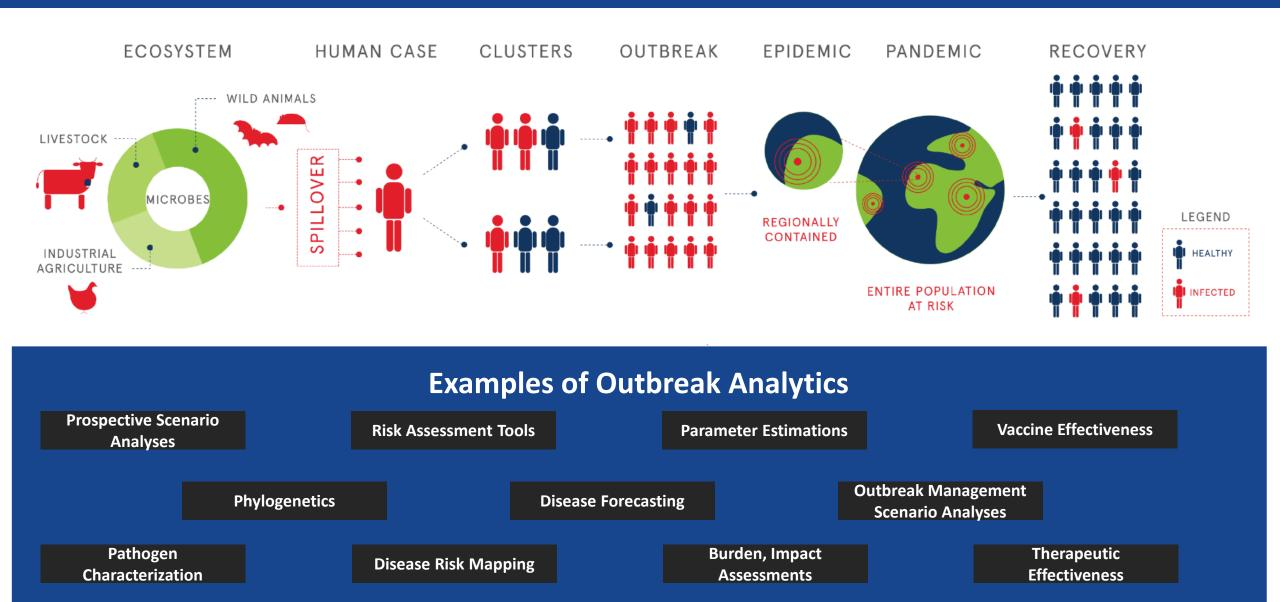
Predict: The Engine for Better Data and Better Analytics

GOALS

- Generate forecasts and analyses to support outbreak preparedness and response efforts
- Support critical data collection efforts to address response priorities
- Respond to needs of Federal, State, Tribal, Territorial and local leaders for analytical, forecasting results

PREDICT

Analytics Inform Response Efforts Across an Epidemic



Planned Analytic Products

Real-Time Monitoring (Routine, Periodic)

- Forecasting, Nowcasting
- Scenario Analysis
- Natural History / Parameter Estimation

Topical Analytics (As Needed per Response Priorities)

- Health Equity and Vulnerable Populations
- Community Mitigation
- Vaccines
- Therapeutics
- Testing and Diagnostics
- Pathogen Variants
- Mobility and Borders
- Setting-specific Transmission

Planned Critical Data Collection Activities

Targeted Studies to Answer Key Questions

- Transmissibility
- Viral Kinetics
- Severity
- Immune escape
- Vaccine escape
- Diagnostic sensitivity

Random Sample of the Population for Virologic Testing

- Possible models: UK's Real-time Assessment of Community Transmission (REACT) and Office for National Statistics (ONS) studies
- Continuous sampling with multiplex assays and sequencing of positives

Potential Partners Include but not Limited to:

- Payer-provider networks/managed care
- Nursing homes
- Academia
- Industry

Work to Date & Early Successes

Early Evaluation of Omicron Surge

Scenarios developed in November/early December 2021 as South African surge was under way

Potential Rapid Increase of Omicron Variant Infections in the United States

Updated Dec. 20, 2021 Print

Summary

The Centers for Disease Control and Prevention (CDC) has identified the potential for a rapid increase in infections of the new variant of SARS-CoV-2, the Omicron variant, in the United States. Plausible scenarios include steep epidemic trajectories that would require expedient public health action to prevent severe impacts on the health of individuals and the healthcare system. The CDC Center for Forecasting and Outbreak Analytics developed this finding as a synthesis of scenario models conducted by U.S. government, academic, and international partners. The models assess the range of plausible scenarios for the epidemic trajectory based on what is currently known about the Omicron variant. Recent case data of the Omicron variant from South Africa, Botswana, the United Kingdom and elsewhere are consistent with the faster growth scenarios that were modeled.

Scenario *	Inherent transmissibility relative to Delta	Immune escape relative to all prior strains
Faster growth (Higher transmission**. Mid escape)	1.6x	43%
Slower growth (Higher transmission. Low escape)	1.5x	10%
Faster growth (Unchanged transmission. High escape)	1.0x	85%
Slower growth (Lower transmission. Mid escape)	0.8x	50%

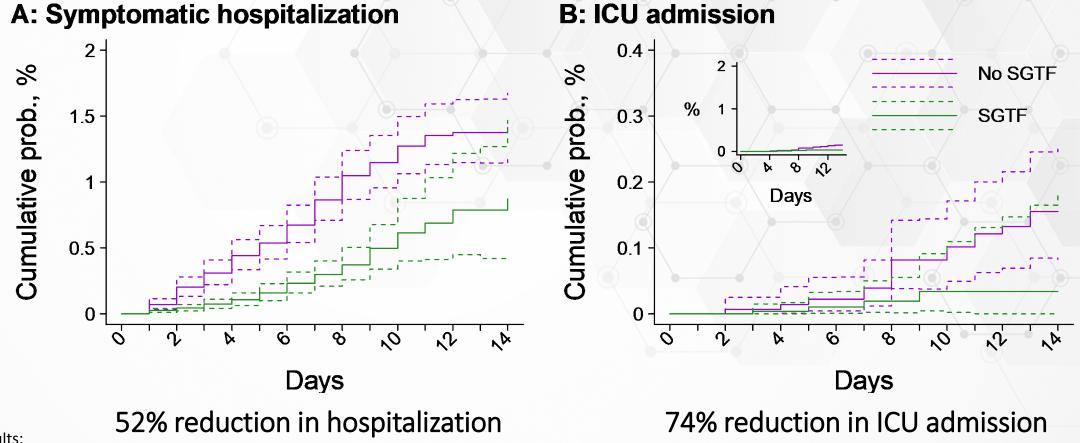
*Parameters were chosen to span a range of apparent growth rate advantage for Omicron over Delta of ~2-3.5x in an environment where 75% of the population has immunity to infection due to vaccination or prior infection. **Relative to Delta

Omicron Severity

Clinical outcomes among patients infected with Omicron (B.I.I.529) SARS-CoV-2 variant in southern California

Joseph A. Lewnard, Vennis X. Hong, Manish M. Patel, Rebecca Kahn, Marc Lipsitch, Sara Y. Tartof **doi:** https://doi.org/10.1101/2022.01.11.22269045

Assessed Omicron severity relative to Delta using data from Kaiser Permanente Southern California



For latest results:

https://www.medrxiv.org/content/10.1101/2022.01.11.22269045v2

COVID-19 Response Support

• CFA, in collaboration with teams in academia and experts in the office of the Assistant Secretary for Preparedness and Response, have contributed analyses related to:

- School test-to-stay guidance
 - Travel policy
 - Nursing home guidance
 - Vaccine guidance



Inform Division Overview

- **Caitlin Rivers, PhD**
- **Associate Director**
- Center for Forecasting and Outbreak Analytics



Inform: Customer-Driven Risk Communications

GOALS

- Communicate with expert disease modelers, emergency responders to meet the needs of decision-makers
- Share timely, actionable information with the Federal government; STLT leaders, and the public
- **Coordinate early warning efforts** between CDC subject matter experts and USG interagency

INFORM

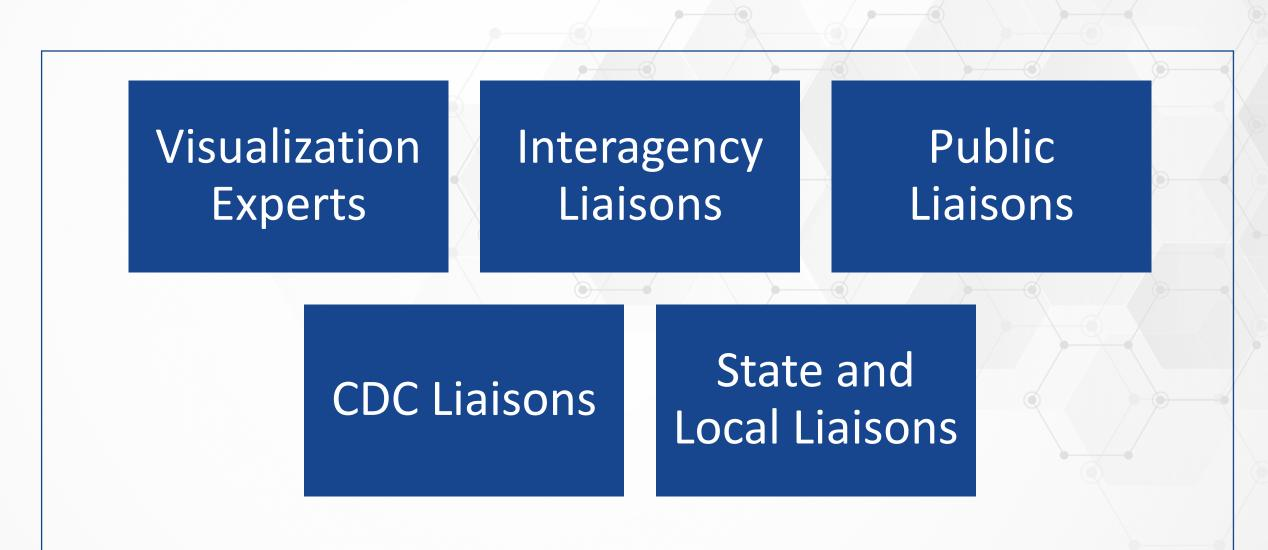
Objectives

- Inform stakeholders of the modeling results and analyses produced in the Predict Division
- Learn and relay stakeholders' questions and priorities to the Predict and Innovate Divisions
- Raise awareness and support for the role of modeling and analytics in outbreak preparedness and response
- Ensure communications are fast, effective, and oriented for decisionmaking

Responsibilities to Include:

- Maintain an informal network of academic modelers (and participate in existing networks, e.g., Models of Infectious Disease Agent Study (MIDAS)) to advance R&D priorities and establish reserve capacity for times of pandemic.
- Participate in STLT task force in Incident Management structure
 Coordinate with the Federal Emergency Management Agency and the Department of Health and Human Services regional coordinators and associated data analysts

Inform Staff



Work to Date & Early Successes

State, Tribal, Local, and Territorial (STLT) Focus Groups

- Sharing examples of products and tools CFA could provide and soliciting feedback on if they are useful
 - Notification of Significant Findings
 - Omicron Severity Analysis
 - Outbreak analytic tools (nowcasting, Rt, descriptive analyses)
- Collecting feedback from State and Local Public Health partners
- Feedback will help shape CFA's work, for example the test bed pilot

Requirements for Success

Information Management and Process

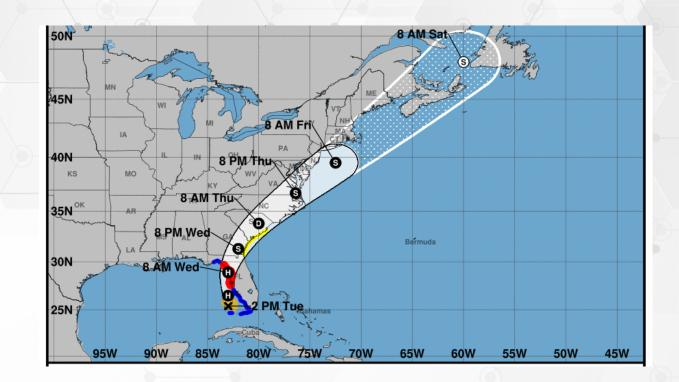
Information Management

- Data set responsibilities within CFA
- Data use agreements with key partners other CDC programs, Federal departments and agencies, STLT partners, private sector
- Processes to manage requests for information
- Approaches for managing variations on products, e.g., one set of analytical results with communication materials tailored to different audiences

Information Management and Process contd.

Process

- Tools for communicating and visualizing modeling and analytical results
- Approaches for visualizing uncertainty





Innovation & Technology Division Overview

- Rebecca Kahn, PhD
- **Senior Scientist**
- **Center for Forecasting and Outbreak Analytics**



Innovation: Driver of the CFA Future State

GOALS

- Support research and development to improve outbreak forecasts and analyses
- **Collaborate** with and support academic, private sector, and interagency partners
- Create translational tools, products, enterprise enhancements to make analyses of pandemic data flexible, fast, and scalable for STLT authorities



Support Research and Development to Improve Outbreak Forecasts and Analyses

- Funded academic partners (Harvard, Utah, Johns Hopkins) to:
 - Improve forecasting and outbreak analytics for emergency decision-making
 - Use modeling to inform public health actions with emphasis on equity
 - Expand and upskill the public health workforce
- Established partnership with National Science Foundation (NSF) to
 - Sustain the ability to rapidly fund academic groups to address emerging priorities (modeling and non-modeling) during any response
- Established partnership with Department of Energy (DOE) to
 - Bring DOE's advanced computing capabilities in high performance computing hardware, software, algorithms and expertise to bear on epidemiological modeling
 - Develop novel algorithms and new software to meet CDC requirements

Create Translational Tools, Products, and Enterprise Enhancements to Make Analyses of Data Flexible, Fast, and Scalable

Test Bed: Innovating Analytical Capabilities & Developing Partnerships

- Develop innovative, analytical capabilities and partnerships with state/local public health agencies, healthcare organizations, private sector, and academia
- Establish a multidisciplinary community of practice to evaluate, share, and scale successes and innovations

Test Bed Objectives

- Integrate novel data sources or technology into outbreak analytic tools or pipelines.
 Examples include:
 - Integrate wastewater, genomic, or mobility data into forecasts or analyses
 - Develop novel survey approaches, particularly behavior related
- Create, enhance, or integrate **analytical tools** for **outbreak response** at federal and local levels. Examples include:
 - Tools for nowcasting (i.e. adjusting for reporting delays), geographic targeting of interventions, or strategies for implementing interventions
- Develop and enhance visualization, communication of results to decision makers
- Enhance ability to quickly respond to outbreaks and inform decisions

Technology: Architecture Upon Which CFA is Built

GOALS

- Develop and Refine Technology for the Analytics Platform
- Build Products
- Establish CFA Data Requirements

Technology

Analytics / Decision-Support Platform

- Develop CFA technology architecture, critical workflows
 - Cloud-first approach
- Enable **surge capacity** preparation, onboarding, access control for additional analysts, and technologists in an emergency situation
- Develop and maintain back-up, "on-premise" analytical platforms
- Develop and refine visualization, communication, and decision-support capabilities

Building Products – Tooling and Enterprise Capabilities

- **Develop analytical tools** and **products** for CFA and CDC enterprise systems
- Transition successful innovations to operations
- Create flexible analyst tools to support rapid response needs
- Improve and automate mission critical workflows

Analytics Platform – Early Products

Initial Analytics Workflows & Products

Forecasting & Scenario Models

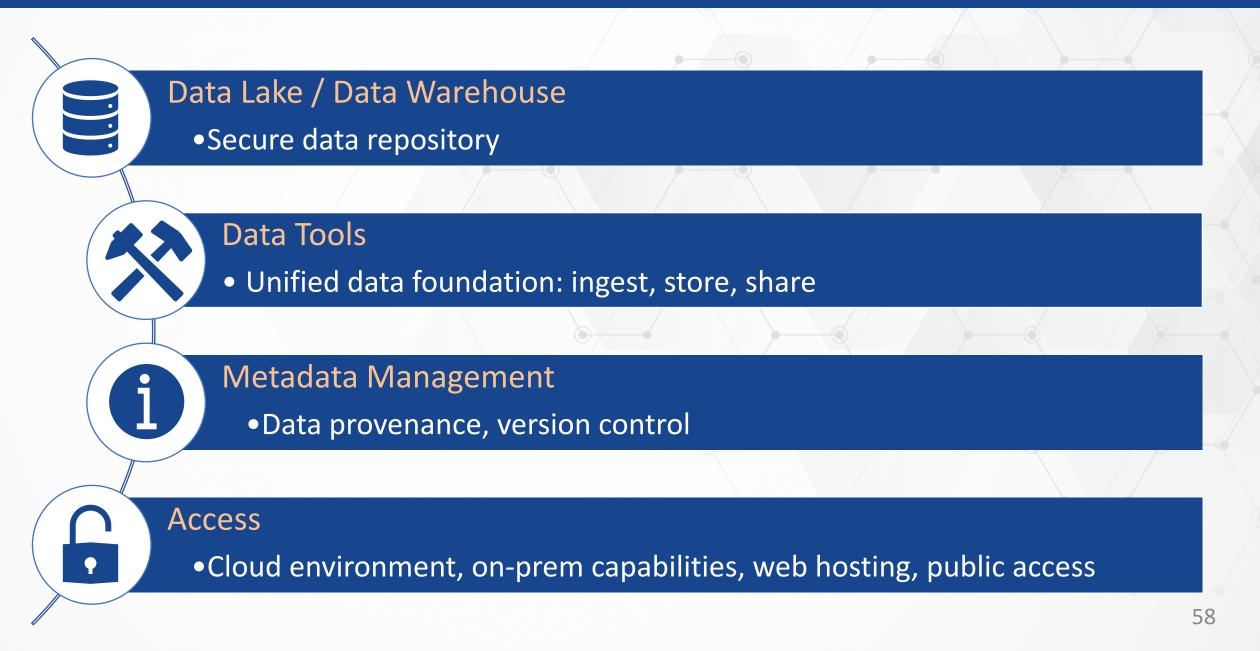
- Internal modeling capability (enterprise level software)
- External contributions
- Ensemble process

Question X – Support for the Analytics Response Team

- Refine general data science and analytics tools
- Develop rapid response tools
- Establish an efficient, flexible and collaborative data science platform

High Level Technology Requirements

Technology Requirements & Components



Technology Requirements & Components contd.



Decision Support

Ģ

• Dashboards, reports, bespoke analytics, publishing tools



Questions?

Online participants: Email questions to CFA@CDC.GOV



Center for Forecasting & Outbreak Analytics (CFA)

CFA 101 for Industry Event

We are on lunch break – please plan to return by 1:30 **PM EST**


Afternoon Session Overview

- Agenda Items
 - Industry Panel (45 min)
 - Lightning Talks from Industry Leaders (35 min)
 - Closing Remarks (5 min)

Welcome Back!

Industry Panel: Data, Analytics, and Technology Requirements to Transform Health Emergency Response


Panelists: Michelle Holko – Google Ethan Berke – United Health Caitlin Rivers – CDC/CFA



Moderator: Dylan George, CDC/CFA

Lightning Talks from Industry Leaders

Databricks Peraton Microsoft RTI Dell Technologies Red Hat/Carahsoft Optum Serve Maximus Public Health Analytics



Moderator: Alison Kelly, CDC/CFA

Please visit us at www.cdc.gov/cfa

For any outstanding questions, comments, or to stay in touch, please email <u>CFA@CDC.GOV</u>



U.S. Department of Health and Human Services Centers for Disease Control and Prevention