

ORAU TEAM Dose Reconstruction Project for NIOSH

Oak Ridge Associated Universities I Dade Moeller I MJW Technical Services

Page 1 of 51

	DOE Review Rele	ase 07/06/20	017				
	oring of Construction n High-Level Cave Job ah River Site	ORAUT-F Effective Supersec		Rev. 00 06/27/2017 None			
Subject Expert(s):	James M. Mahathy						
Document Owner Approval:	Signature on File James M. Mahathy, Document Owner		Approval Date	00/00/0047			
Concurrence:	Signature on File Daniel H. Stempfley, Objective 4 Repres	entative	Concurrence Date: 06/23/2017				
Concurrence:	Vickie S. Short Signature on Kate Kimpan, Project Director		Concurrence I	Date: _	06/23/2017		
Approval:	Signature on File James W. Neton, Associate Director for	Science	Approval Date	e: _	06/27/2017		
	MARKED AS A TOTAL REWRITE, R SION AND DISCARD / DESTROY A				E THE PRIOR		
⊠ New	☐ Total Rewrite	Revi	sion	Page Cha	inge		

Document No. ORAUT-RPRT-0083 Revisio	lo. 00 Effective Date: 06/27/2017	Page 2 of 51
--------------------------------------	-----------------------------------	--------------

PUBLICATION RECORD

EFFECTIVE	REVISION	
DATE	NUMBER	DESCRIPTION
06/27/2017	00	New report for the evaluation of monitoring of construction workers identified in high-level cave Job Plans at the Savannah River Site. Incorporates formal internal and NIOSH review comments. Training required: As determined by the Objective Manager. Initiated by James M. Mahathy.

TABLE OF CONTENTS

<u>SECT</u>	<u>ION</u> <u>TITLE</u>	<u>PAGE</u>						
Acron	yms and Abbreviations	5						
1.0	Introduction	6						
2.0	Identification of Workers	6						
3.0	Evaluation of CTW External Monitoring							
4.0	Evaluation of CTW Internal Monitoring11							
5.0	Evaluation of Workplace Job Monitoring	14						
6.0	Evaluation of Incident Monitoring	22						
7.0	Conclusions	27						
Refere	ences	28						
	CHMENT A TYPES OF FORMS							
	LIST OF TABLES							
TABL	<u>E</u> <u>TITLE</u>	<u>PAGE</u>						
2-1 2-2 3-1 4-1 4-2 B-1 B-2	Job Plans by date	91214						
	LIST OF FIGURES							
FIGUE	RE TITLE	<u>PAGE</u>						
2-1 2-2 2-3 2-4 3-1 4-1 4-2 4-3 5-1	Timeline showing availability of Job Plans							

Docu	ment No. ORAUT-RPRT-0083	Revision No. 00	Effective Date: 06/27/2017	Page 4 of 51
				-
5-2	Monitoring of construction w	vork, 1982		17
5-3	Monitoring of hood removal	, 1983		18
5-4	Monitoring of MCC replacer	nent, 1984		19
5-5	Monitoring of water line repl	lacement, 1985		20
5-6	Monitoring of work to layout	HLD hangers,1986		21
6-1	Job plan issued for painting	in B-005 and C-005, J	uly 1983	23
6-2	Redacted special bioassay	request card		24
6-3	Redacted special bioassay			
6-4	Area survey data sheet sho			
6-5	Portions of Job Plan and rad			
	December 5, 1986			26
A-1	Example Job Plan			38
A-2	Example Special Work Perr	nit		39
A-3	Example Special Work Perr			
A-4	Example Work Clearance P			
A-5	Confined Space and Vesse			
-		, - 5		

Document No. ORAUT-RPRT-0083 Revision No. 00 Effective Date: 06/27/2017 Page 5 of 51

ACRONYMS AND ABBREVIATIONS

cm centimeter

CTW construction trade worker

DOE U.S. Department of Energy dpm disintegrations per minute

EU enriched uranium

HLC high-level caves HLD high-level drain

HP Health Physics Department

HVAC heating, ventilation and air conditioning

ILC intermediate level cave

in. inch

L liter

MCC motor control center

NIOSH National Institute for Occupational Safety and Health

ORAU Oak Ridge Associated Universities

PRID Payroll Identification (number)

RSL Radiation Survey Logsheet

SRDB Ref ID Site Research Database Reference Identification (number)

SRS Savannah River Site SWP Special Work Permit

α alpha particle

μCi microcurie

1.0 <u>INTRODUCTION</u>

This report addresses if Savannah River Site (SRS) subcontracted construction trade workers (CTWs) were monitored differently from prime contractor (DuPont) CTWs when doing the same types of work during the 1980s. The Oak Ridge Associated Universities (ORAU) Team reviewed SRS documents to evaluate radiological monitoring of subcontractor CTWs compared to DuPont CTWs.

ORAUT-OTIB-0081, *Internal Coworker Dosimetry for the Savannah River Site* (ORAUT 2016), describes a method to allow the identification of CTWs using a site-applied identifier, specifically the SRS Payroll Identification (PRID) number. The PRID contained a prefix letter or number for the type of worker payroll referred to as Roll, an optional two-digit code for craft, and a 4- or 5-digit badge number. Roll prefixes changed over time. Rolls T, 0, and 1 designated DuPont salaried employees. Roll 2 designated local operations hourly workers. Roll 3 designated Wilmington CTWs (engineering and support workers). Roll 4 designated non-DuPont local hourly workers, most of whom were CTWs. Non-DuPont workers other than subcontractor CTWs were tracked in Roll 5. Over time, some non-DuPont CTWs were added to Roll 5. In 1985, Roll 6 was added for CTWs (DuPont 1954, ca. 1961, 1981a, 1988; WSRC 1990a). The ORAU Team noted TR and TB prefixes were used for certain temporary workers and the PS prefix that was used for employees of Diversco (DuPont 1983–1985).

Monitoring of workers at SRS was accomplished through the use of procedures and building safety plans. For certain short-term tasks, typical of CTW activities, SRS used Job Plans and Special Work Permits (SWPs). In special circumstances, work clearance permits and confined space logs were also used. Thus, the following forms associated with these plans, permits, or logs were reviewed for this report:

- Job Plan,
- SWP.
- Work Clearance Permit, and
- · Confined Space or Vessel Entry Log.

Attachment A provides examples of each. Each form described the planned activity, documented the monitoring and exposure control requirements, and had sections to list the names of the assigned workers under that plan or permit.

2.0 IDENTIFICATION OF WORKERS

In June 2016, the ORAU Team obtained several hundred Job Plans and safety permits for work at the high-level caves (HLCs) in Building 773-A between October 1979 and December 31, 1986. These Job Plans and safety permits are grouped by year. Table 2-1 provides the date ranges and associated references for the 21 documents that contain these forms. The coverage of Job Plans over the period under evaluation is shown in the timeline in Figure 2-1. Green indicates the range of dates covered by Job Plan files while the color red indicates Job Plan files not found for those dates. The Job Plan files listed in Table 2-1 are not necessarily all of the Job Plans used at the HLC during the period. Using the method described in ORAUT-OTIB-0081, *Internal Coworker Dosimetry for the Savannah River Site* (ORAUT 2016), the ORAU Team reviewed the job plan forms and extracted the names and PRID numbers of CTWs. Identified workers were sorted by employment (i.e., DuPont or subcontractor) and by year. The Team then reviewed each Job Plan and work permit chronologically to identify CTWs from Roll 2 (DuPont CTWs) and from Rolls 4, 5, and 6 (subcontractor CTWs).

Table 2-1. Job Plans by date.

Date	Reference
10/25/1979–07/08/1981	DuPont 1981a
01/02/1980-04/30/1980	DuPont 1980a
05/01/1980-09/30/1980	DuPont 1980b
10/01/1980–12/31/1980	DuPont 1980c
01/05/1981-04/30/1981	DuPont 1981b
05/01/1981-09/30/1981	DuPont 1981c, 1985a
10/01/1981–12/30/1981	DuPont 1981d
01/05/1982-04/30/1982	DuPont 1982a, 1985a
05/01/1982–08/31/1982	DuPont 1982b, 1985a
09/01/1982–12/29/1982	DuPont 1982c
01/03/1983-05/31/1983	DuPont 1983a
06/02/1983-08/31/1983	DuPont 1983b
09/01/1983–12/29/1983	DuPont 1983c
01/05/1984-04/30/1984	DuPont 1984a
05/01/1984-08/30/1984	DuPont 1984b
09/01/1984–12/31/1984	DuPont 1984c
01/02/1985-04/30/1985	DuPont 1985b
05/01/1985–12/17/1985	DuPont 1985c
01/02/1986-06/30/1986	DuPont 1986a
07/01/1986–12/30/1986	DuPont 1986b, 1986c

Year		19	80			19	81			19	982			19	83		19	84			19	85			19	86	
Months	Jan Mar	Apr Jun	Jul Sep	Oct Dec	Apr Jun	Jul Sep	Oct Dec	Jan Mar	Apr Jun	Jul Sep	Oct Dec	Jan Mar	Apr Jun		Oct Dec												
Job Plans																											

Figure 2-1. Timeline showing availability of Job Plans (green = Job Plans found; red = brief portions (days) not found).

Job Plans were used to permit all types of work and, therefore, covered all types of SRS workers. The "Done By" line of the Job Plan showed which organization was to do the work. Line 8, Procedure review with Crafts (Maint, E&I, T&T) was used to indicate work to be done by CTWs. Figure 2-2 shows these on an example Job Plan (DuPont 1982b).

The ORAU Team identified Job Plans for maintenance or construction work on which:

- Any designation indicating Maintenance, Maint, E&I, T&T, AM, Construction, or Const was written in the "Done by" box as shown in Figures 2-2 and 2-3 (DuPont 1982b, 1984a),
- Box 8 of the Job Evaluation section contained Yes regardless of the "Done by" box, or
- Neither of the above were true, but the form contained recognizable CTW names in the Estimated Exposure section.

These forms were separated into a subset for further evaluation.

Workers who were listed on an SWP (Figure A-2) and its Supplementary Time Sheet page (Figure A-3) are usually subcontractor CTWs. These forms were also included in the subset for further evaluation. Names and PRIDs are recorded in the Name and Payroll Number columns as shown in Figure 2-4.

¹ The ORAU Team recognized the names of CTWs already captured during the review of job plans.

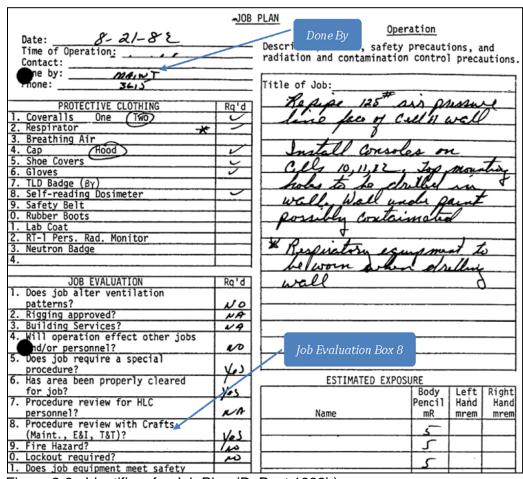


Figure 2-2. Identifiers for Job Plan (DuPont 1982b).

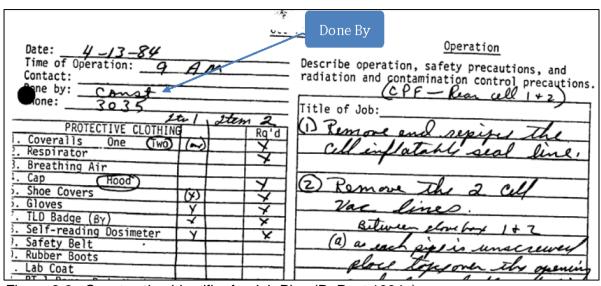


Figure 2-3. Construction identifier for Job Plan (DuPont 1984a).

Work Clearance Permits and Confined Space and Vessel Entry Logs were also included in the subset of forms for further evaluation of workers. These form types represent generally about 5% of the total forms reviewed. Examples are available in DuPont (1982a, 1983c, and 1985c).

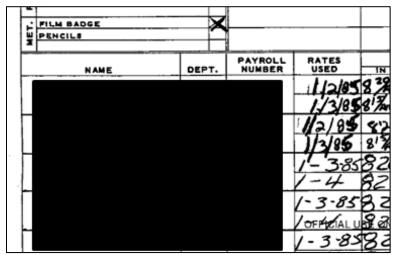


Figure 2-4. SWP Name column (DuPont 1982b).

The ORAU Team reviewed names on each form in the subset by year. A worker was included in the annual list of names if the entry had at least an initial and last name with a PRID, otherwise the entry was not considered. Names and PRIDs were handwritten, sometimes scribbled, on the forms and often were difficult to decipher. The Team compared difficult-to-read names or PRIDs to legible entries on Job Plans with similar work and departments. For example, a name on a Job Plan for maintenance in C Wing was compared to names on other Job Plans for maintenance in C Wing.

In some instances the name was not legible while the PRID was. In other instances the name was legible but not all of the PRID was legible. In both of these cases, SRS external dosimetry logs were used to assist in resolving the worker's identity. Names and PRIDs of workers in Rolls, 2, 4, 5, and 6 were recorded. Not all workers in Roll 2 were CTWs. Those not assigned to a CTW occupation were removed after evaluation using SRS job history cards.

Using the method described above, the ORAU Team identified 1,052 CTWs and was able to resolve 1,047 name and PRID combinations (99.3%). Of these, 397 were DuPont employees and 650 were subcontractors. Table 2-2 lists the number of workers by year and type. Workers were listed only once per year even though each might have worked under more than one Job Plan during a year. Some workers were found in more than 1 year.

Table 2-2. Total identified workers by year.

Year	DuPont CTW	DuPont CTW with potential for intake	Subcontractor CTW	Subcontractor CTW with potential for intake
1980	60	48	8	8
1981	47	41	82	47
1982	68	55	80	20
1983	70	43	99	57
1984	60	49	122	65
1985	49	44	172	115
1986	43	25	87	38
Totals	397	305	650	350

The Team assessed each of the Job Plans or SWPs linked to the workers' names to determine if the job potentially required or led to bioassay. For example, the Health Physics Department (HP) could require bioassay in advance of a job by marking the "Give Bioassay Sample Before Leaving" box on the SWP as shown in Figure A-2, or by writing "bioassay required" in the required monitoring text boxes on the forms. HP also indicated on Job Plans when respiratory protection would be required:

- 1. No potential, or
- 2. Potential for intake.

A worker was counted as having a potential for intake for that year if any one plan or permit contained one of the indicators described above. However, it should be noted that a worker found to have no potential for exposure in a given year could have been exposed while working at other jobs in Building 773-A or other SRS locations.

3.0 EVALUATION OF CTW EXTERNAL MONITORING

External dosimetry records were searched for each identified worker using their names and PRID numbers to determine when monitoring was performed for each. For each year, the percent of workers who were monitored was calculated for the groups DuPont CTW, subcontractor CTW, and total CTW.

Using the name, PRID data, and year, the Team searched SRS quarterly external monitoring reports for each worker to determine if the worker was monitored for external radiation at least once during the year (DuPont 1980d, 1980e, 1980f, 1981e, 1981f, 1981g, 1981h, 1982d, 1982e, 1982f, 1982g, 1983d, 1983e, 1983f, 1983g, 1984d, 1984e, 1984f, 1984g, 1985d, 1985e, 1985f, 1985g, 1986c, 1986e, 1986f, 1986g, 1987a). Figure 3-1 is a redacted sample of an external monitoring report showing subcontracted CTWs.

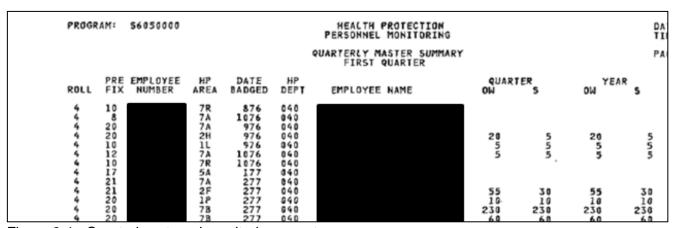


Figure 3-1. Quarterly external monitoring report.

Table 3-1 provides the number of externally monitored CTWs by year and employment type. All DuPont CTWs were monitored for 5 of the 7 years, while all subcontractor CTWs were monitored for 4 of the 7 years. Results of external monitoring were reported by calendar quarters. While the quarterly results are not broken down into specific work or work areas during the quarter, results by quarter covered all job plans for the quarterly period as assessed in this report.

The significant monitoring disparity in 1985 was investigated and involved 20 subcontractor CTWs in 1985 were found to have temporary badges. These electricians, pipefitters, and construction workers installed heating, ventilation. and air conditioning (HVAC) systems on the roofs of D and E Wings spanning 2 workdays in 1985 (DuPont 1985b, pp. 277–287). The Team found no records of external monitoring for these workers, although the Job Plan implies some of the workers were monitored by film badge and neutron dosimetry for a portion of the job. Two subcontractor CTWs with temporary badges were found to have installed tile in 1986 in a women's change room, E-029 (DuPont 1986b, p. 301. While there were requirements for HP monitoring of roof-HVAC work (and no permit information available for ORAU Team review associated with the women's change room tile installation), such data has not been acquired by the Team. HPs monitored each of these jobs

Table 3-1.	Percent of	workers	with	external	monitoring	data a
Table 5-1.		WUINCIS	VVILII	CALCITIAL	HIDHILOHIIA	uaia.

Year	DuPont CTW	Percent monitored	Subcontractor CTW	Percent monitored
1980	60	100.0	8	100.0
1981	47	100.0	82	100.0
1982	67	98.5	80	100.0
1983	70	100.0	98	99.0
1984	60	100.0	122	100.0
1985	49	100.0	152	88.4
1986	41	97.7	87	97.8
Totals	395	99.5	629	96.8

a. Sources: DuPont 1980d, 1980e, 1980f, 1981e, 1981f, 1981g, 1981h, 1982d, 1982e, 1982f, 1982g, 1983d, 1983e, 1983f, 1983g, 1984d, 1984e, 1984f, 1984g, 1985d, 1985e, 1985f, 1985g, 1986c, 1986e, 1986f, 1986g, 1987a).

intermittently. Radiation survey data of those locations and job tasks may be available at SRS. Results of air monitoring collected on the dates of these jobs in 1985 and 1986 were at background (DuPont 1985k, 1986p).

4.0 EVALUATION OF CTW INTERNAL MONITORING

The SRS routine bioassay monitoring program was based on work location with the chosen radionuclides and frequencies that HP determined from the exposure potential in each facility (ORAUT 2016). DuPont CTWs were part of that routine monitoring program in accordance with the bioassay control procedures (DuPont 1976). For other workers intermittently present in a controlled area (i.e., some subcontractor CTWs), bioassay monitoring was based on the Job Plan. In addition, HP could also request bioassay when airborne, surface, or worker contamination events and incidents were noted. With such events, incident-driven bioassay sampling was performed. Most subcontractor CTW bioassays were the result of job-based or incident-based sampling, although some subcontractor CTWs were routinely monitored for intakes of radiation.

The Team reviewed available SRS bioassay logbooks for each worker who was identified as having a potential for exposure to determine if the worker was monitored for internal radiation at least once in the year (DuPont 1980g, 1980h, 1980i, 1980j, 1980k, 1981i, 1981j, 1981k, 1981l, 1981m, 1981n, 1981o, 1982h, 1983h, 1983i, 1983j, 1984h, 1984i, 1985h, 1986i, 1986j, 1987b, 1987c, 1989; WSRC ca. 1990b). Figure 4-1 shows a redacted example of a plutonium logbook with results for a subcontracted CTW in 1985. This review did not include fission product or tritium bioassays, both of which were collected from workers who performed certain jobs at the HLCs.

2 Eberline Sample Number Name	5-8-1 Pryroll Number	AR€A .	DATE:	Sampi:) até Beparé j	SAMPLE VOLUME	d/m Resv	/s
2 3	a6-	F F		4-1-85 3-2-85 4-2-85		950 mL 1000	CO-07	40.08
5 6 7	.26: .26:	1. 1.		4-1-85	11	1000 900 900	<0.08 <0.08 <0.01 <0.07	<0.07 <0.05 <0.07

Figure 4-1. Excerpt from plutonium bioassay logbook, 1985.

The Team found no bioassay results for 550 subcontractor CTW-job pairings (255 unique subcontractor workers). To evaluate bioassay of subcontractor CTWs, the Team performed an

analysis of these subcontractor CTW-job pairings. The Team originally randomly selected 10 workers from the 255 subcontractors to evaluate with the intent of collecting their personal monitoring data during an SRS data capture. An additional 100 workers were later randomly selected from those 255 subcontractor CTWs to retrieve bioassay results for further evaluation. Some workers were paired with jobs in multiple years, which resulted in 133 distinct subcontractor CTW-job pairings with no bioassay records. Table 4-1 gives the distribution of the selected 133 subcontractor CTW-job pairings with no bioassay records by year.

Page 12 of 51

Table 4-1. Number of subcontractor CTW-job pairings by year.

Year	All subcontractor CTW-job pairings	Subcontractor CTW-job pairings where respirators are required
1980–1981	19	18
1982–1983	26	20
1984	29	11
1985	43	23
1986	16	16
Totals	133	88

In November 2016, the Team performed a data capture at SRS to search for bioassay data for the 110 CTWs for the given years. The data was separated by year and by job and by exposure potential. Crafts represented by the 110 randomly selected workers included boilermaker, carpenter, concrete worker, construction, driver, electrician, heavy equipment operator, ironworker, laborer, millwright, painter, pipefitter, radiographer, and sheet metal worker. Because of the few number of data points for 1980 and 1982, data for 1980-1981 and 1982-1983 were combined. The distribution of crafts is shown graphically in Figure 4-2 (DuPont 1981a, 1980a, 1980b, 1980c, 1981b, 1981c, 1985a, 1981d, 1982a, 1985a, 1982b, 1982c, 1983a, 1983b, 1983c, 1984a, 1984b, 1984c, 1985b, 1985c, 1986a, 1986b, 1986c).

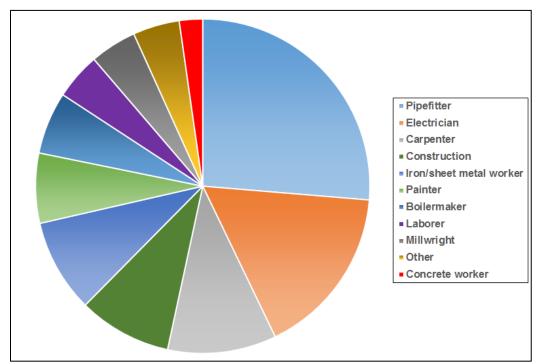


Figure 4-2. Crafts identified in Job Plans used for evaluation of bioassay monitoring.

During the data capture, the Team found bioassay data for 105 of the 110 workers (ORAUT 2017). For each of the 110 workers, the tasks described on the Job Plans were reviewed. For workers who appeared on more than one Job Plan in the same year, a task was selected that appeared to have provided the greatest risk of internal exposure for the worker. Tasks performed under Job Plans and permits reviewed for this report represent only a small portion of work done by most of the subcontractor CTWs. Certain subcontractor CTWs are likely to have been sampled in relation to work in other SRS areas during the same year as the year of the reviewed Job Plan or permit at Building 773-A, or as part of routine bioassay. SRS ran a plantwide bioassay program. Results of bioassay obtained in other areas is still under evaluation for use in reconstructing doses from work in Building 773-A.

- These 773-A Job Plans were reviewed for:
 - Craft;
 - Date of the Job Plan;
 - Task description and location;
 - Type of monitoring (at the start, intermittent, or continuous);
 - If respiratory protection was required;
 - Results of alpha or fission product continuous air sampling for the location on the date of the work; and
 - Dates of collection of in vitro bioassay samples and dates of in vivo bioassay measurements.

Attachment B, Table B-1 provides the results of these reviews. Each row in the table represents a single worker in a single year. Note that no identifying information is shown and some workers appear in this table in multiple years, which results in a total of 133 rows.

Bioassay results available for a worker were examined based on the time between the date of the job and the date of sampling with the time difference compared to bioassay frequencies given in DuPont 1971. A worker was marked as being sampled for a particular radionuclide if the sampling time difference was less than or equal to the frequency given for the radionuclide.

- Workers with potential for intakes of plutonium in Building 773-A were sampled once every three years by plutonium urinalysis or chest counting (DuPont 1971).
- Workers with potential for intakes of fission products in Building 773-A were sampled by fission product urinalysis or whole-body counting annually (DuPont 1971).
- Workers with potential for intakes of americium in Building 773-A were sampled by americium urinalysis every six months (DuPont 1971).

In addition to these checks based on bioassay frequencies, two additional checks were made:

- Workers with results from tritium bioassay collected at 773-A or A Area up to 2 months from date of work were noted as having tritium bioassay.
- Workers with results of bioassay from any other radionuclide, such as enriched uranium, within 1 year from the date of task were noted as having bioassay for that radionuclide.

The Team also:

- Identified workers with results of plutonium bioassay collected within one year of the date of job.
- Identified routine bioassay results for plutonium and fission products that indicated a subcontractor CTW was on routine bioassay.

Of the 133 worker-job pairings, 88 required the use of respiratory protection. Table 4-1 shows the number of worker-job pair pairings by year.

While the Team found bioassay results for some workers that were not required by a Job Plan to use respiratory protection, the Team focused on the 88 subcontractor CTW-job pairings where workers were required to use respiratory protection. Table 4-2 lists summary data for these reviews by year. The total number with bioassay represent the number of workers with actual bioassay results (plutonium, americium, fission product or, rarely, tritium) within the above periods.

Table 4-2. Summary of subcontractor CTW bioassay monitoring by year.

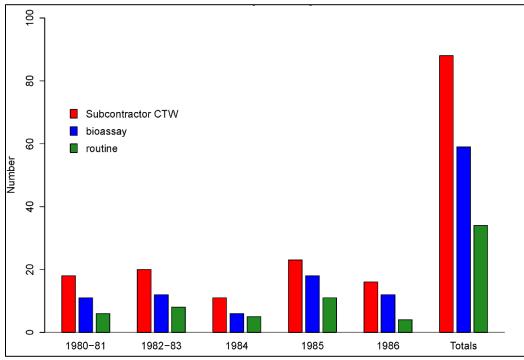
Period	Potentially exposed subcontractor CTW-job pairings with bioassay	Potentially exposed subcontractor CTW-job pairings with bioassay%	Subcontractor CTW on routine bioassay
1980–1981	11	61.1	6
1982–1983	12	60.0	8
1984	6	54.5	5
1985	18	78.3	11
1986	12	75.0	4
Totals	59	67.0	34

The percentage of subcontractor CTWs from the sample of 88 subcontractor CTW-job pairings monitored by bioassay ranged from 54.5% in 1984 to 78.3% in 1985. Thirty-four of the 88 subcontractor CTWs, or about 39%, using respiratory protection were on SRS routine monitoring at the time of the Job Plan. HPs monitored jobs requiring respiratory protection. By procedure they would require bioassay from subcontractor CTWs after such jobs depending on results of air monitoring or whether incidents occurred (DuPont 1976). Examples of the latter are given in Section 6.0. Figure 4-3 depicts the numbers of workers monitored by bioassay as presented in Table 4-2. The total number of subcontractor CTW is shown in red while the total workers with bioassay is shown in blue. The total number of subcontractor CTW on routine bioassay is shown in green (DuPont 1980h, 1980i, 1980k, 1980g, 1981k, 1981j, 1980j, 1981i, 1981l, 1981m, 1981n, 1983h, 1983i, 1983j, 1984h, 1984i, 1985h, 1986h, 1986i, 1989; ORAUT 1987b, 1987c, 2017; WSRC ca. 1990c).

Workers on short-duration jobs (less than a few days) were not likely to have been sampled unless an incident in the associated work area led to an incident bioassay. The Team found bioassay results of coworkers on the same Job Plans for another 26% of the subcontractor CTWs using respiratory protection, although it is possible that the coworker bioassay was collected as a result of work on a different job or work location. The Team identified temporary workers with bioassay (DuPont 1984i, p. 165; 1968, p. 38; 1985h, pp. 118, 120; ORAUT 1989a, pp. 136, 138, 150) including one who was sampled after an incident (DuPont 1987d, p. 122).

5.0 EVALUATION OF WORKPLACE JOB MONITORING

All work locations in Building 773-A were surveyed and swiped for contamination on routine, defined frequencies. Airborne environments of work locations were continuously monitored for alpha and beta-gamma radioactivity (DuPont 1982i, 1982j, 1983k, 1983l, 1983m, 1983n, 1983o, 1983p, 1984j, 1984k, 1984l, 1984m, 1984n, 1984o, 1984p, 1984q, 1985i, 1985j, 1985k, 1985l, 1985m, 1985o,



Revision No. 00

Figure 4-3. Bioassay totals by year.

1985p, 1985q, 1985r, 1986j, 1986k, 1986l, 1986m, 1986n, 1986o, 1986p). Attachment B, Table B-2, lists all known alpha and fission product airborne results for the Job Plans covering the 110 random subcontractor CTWs.

To fully evaluate the degree of monitoring of subcontractor CTWs, the Team reviewed sets of representative Radiation Survey Logsheets (RSLs) for Building 773-A. Logsheets of monitoring under Job Plans noted survey measurements, description of work and location, additional precautions or protections, and any observed contamination. For any observed personnel contamination, the results of decontamination efforts were also recorded. The RSL data were compared to Job Plan files covering the same dates, which resulted in the identification of several pairings of RSLs and the associated Job Plan. An example is presented for each year from 1981 through 1986. More complete sets of RSLs are known to be available at SRS.

Figure 5-1 shows a portion of an RSL for work under a SWP Job Plan on April 21, 1981, along with a portion of the plan.

OSR +17 (Rev +72)		BURYEY OFF	ICE.	DATE OF SURVEY
RADIATION SURVEY LOGSHEET	- GENERAL	E-0.	37	4-21-81
JOB LOCATION	197.	SONO LEVEL	Canal	34P. DPECL, OR JOS PLAN NO.
C. P. 2	2	3-1 Bas	e. LOSD	Jof-Klan
- CEA.A	4	SAWFLED.		THE SPENT ON JOH
THYAC MEUTEON		DUCT	KANNE	660
MOUTHERIE & Swepen		CAM	□ KANNE	5-20/ =
EXPOSURE RATE ESTABLISHED				
3 -1/08/	rigen i	works	nea_	
arat/aR/	h. 0			
	1 *H/cc #			
	i ºH/cc ≠			
AVERAGE FOR W THE	MAXIMUM	-X106 a	1.00	
DESCRIPTION OF SURVEY		K/O	M	
SEE SKETCH THEVERSE SIDE ATTA	HED			
Surveyed for Const	to cu	t Rigg	Level	drain line
several limes	on the	aline	local	tim. Fresh
air plastic suit	5 were	wor	n de	Cut the lines
A fond feld &	and	saw_	was	used to
cut the draw le	ne. J	le lis	u us	es out in-
to four or fin	e piece	es as	Lus	rapped in
plastic. The en	la of I	le sia	e has	Churco que
these hungs wo	ulfle cu	e/ffle	o in -	the plastoc
Courses Contam	to act	out.		/
OSR 14-8(Rev. 9-61)	2.0	0 8000	4-20-	8/ EMP NO.
SPECIAL WORK PERMIT	12:30		3-A 4-27	8/
6005, C002, B005, B002	- Ca	nstruct	10-	
Gracet : 1957		stall &	1/1 Dr	Z'an
amo: 4632-77			/	
SPECIAL INSTRUCTIONS - MONITORING:	AT START OF JO	9 [Y] 197	ERMIT TENT	CONTINUOUS
INSTRUCTIONS				
WHEN MORE THAN ONE RATE IS LISTED ON SWP, STATE WHICH RATE WAS USED.				
ENTER TIME IN ROZ ON TIME SHEET.		A	44-04	
HEALTH PHYSICS SHALL BE PRESENT FOR		\$ 0 40		ole ming to
PERSONAL SURVEY IS REQUIRED WHEN LEAVING RADIATION DANGER ZONE.			mlea ar	
MO PERSONAL OUTER CLOTHING	ud or	yellow	painted o	rea.
SPECIAL PROTECTION REQUIRED FOR CUTS				
TAPE GLOVES-CANVAS BOOTS TO COVER-	2.000			1. Auch
PROVIDE TIMEXEEPER.	- Lauced	uny	much for	line bucks

Figure 5-1. Monitoring of high-level drain (HLD) work, 1981 (DuPont 1981p, 1981q).

Under this Job Plan, subcontractor CTWs cut a HLD line in C-002 as part of a project to replace the drain leading from hot cells and laboratories on the first floor. The work was monitored on an intermittent basis. There was a note for HP to be notified when work moved to a new area or when cutting involved certain painted areas. Transferable contamination averaged 5×10^5 dpm alpha. Airborne contamination was monitored by a continuous air sampler. Work was interrupted when the airborne activity was measured at the SRS administrative control limit. In another section of the form (not shown) it was indicated that external dose was tracked by pocket chamber dosimeters. Subcontractor CTWs wore respiratory protection and some of the subcontractor CTWs who were involved in this work were monitored by bioassay.

Figure 5-2 shows a portion of an RSL for work on July 2, 1982, by subcontractor CTWs. The associated work order, spanning several months, was for the installation of the Alpha Decontamination and Decommissioning Facility.

	SURVEY OFFICE	DATE OF SURVEY			
15R 4-17 (Rev 4-72)					
RADIATION SURVEY LOGSHEET - GENER		/			
OB LOCATION	BLOG NO. LEVEL CONST	ENT SEP, DESCL. OR JOB PLAN NO.			
F WING- HLC - C 158-162	773 A 0 1/2 c	TIME SPENY ON JOB			
TUNO TELEPHA	STAPLEX SIMPACTOR	745 AM			
EXPOSURE RATE ESTABLISHED					
mod/nR/hr *					
p mrod/mR/hr ●					
1					
c × 10 ⁻¹ µCi *H/cc •					
D . 10" u Ci "H/cc +					
	OMUM				
DESCRIPTION OF SURVEY					
SEE SKETCH THEYERSE SIDE ATTACHED					
Surged for construct	tion to work o	n amo's			
4636-54 4636-53, 4636	-55 to mest	A DiD			
facility - Install HYAC, Pipe + electrical services.					
Set weeking est of 3 mumilhe . / me/h +2					
11 /2 2 2 2					
- muns for H. PIS of ever (100 layest					
C 7810 -134 CC 7734 .					
SPECIAL WORK PERMIT		1-82			
LOCATION	4:30 m 773-A 7-1	8.82			
J-Wing - 773-A					
amo's - 4636-54, 4636-53	, 4636-55 . Instal	ll alpha DAD			
Facility- install HYAC: Rige & Electrical service					
SPECIAL INSTRUCTIONS - MONITORING: AT STAR	T OF JOB INTERMITTENT				
INSTRUCTIONS					
WHEN MORE THAN ONE RATE IS LISTED ON SWP,					
ENTER THE IN BOT ON THE CHEET		1			
HEALTH PHYSICS SHALL BE PRESENT FOR	do gretestine elet	him required			
PERSONAL SURVEY IS REQUIRED WHEN	ha gutestim class	but balger			
NO PERSONAL OUTER CLOTHING	· required				
SPECIAL PROTECTION REQUIRED FOR CUTS	,				

Figure 5-2. Monitoring of construction work, 1982 (DuPont 1982b, 1982k).

This work was also monitored on an intermittent basis. External dose was tracked by pocket chamber dosimeters. Both alpha and beta-gamma transferable contamination were measured at less-than-detection values. While this work had little potential for intake of radionuclides, some of the subcontractor CTWs who were involved in this work were monitored by bioassay.

Figure 5-3 shows a portion of an RSL for work under a regular Job Plan on August 25, 1983, along with a portion of the Job Plan. Under the Job Plan, subcontractor CTWs removed a hood in C-134 and prepared the hood for burial. The work was monitored at the start and conclusion of work. Both alpha and beta-gamma transferable contamination were measured at less-than-detection values. Subcontractor CTWs used respiratory protection, and some of the subcontractor CTWs who were involved in this work were monitored by bioassay.

OSR +17 (Rev +72)	CELEVEY A	FEICE	DATE OF SURVEY			
RADIATION SURVEY LOGSHEET - GENERAL	11///	100	8-25-83			
C_/34	773-A	VEL DEPARTMENT	SWP, DPSOL, OR JOB PLAN NO. TIME SPENT ON JOB			
JUNO CALPHA ANGAN HTHYAC NEUTRON COUTE PIE Man	STAPLEX	IMPACTOR	2 Aug			
A /// mod/mR/hr + JLm	area					
e mred/mR/hr ≠ c × 10 ⁻¹ µ Ci ³H/cc ≠						
D × 10° µ Ci 3H/cc +						
AVERAGE MAXIMU	IM.					
DESCRIPTION OF SURVEY						
SEE SKETCH TREVERSE SIDE ATTACHED						
remove the hood in a	ution	personn	el to			
remove the hood in a	-134. 16	lace in a	wooden			
livial bot and trans	part to	B' court	yard.			
The hood and all of	pen lin	u sneau	L 6/00 J/min			
+ 4100 c/m Bj.						
5, w.P. clathing and	assaul	t mark	were			
worn to weak all.	lines.					
Date: 8/25/83	2 - 5 - 5		peration			
Time of Operation:	 Describe of radiation 	peration, safe and contaminat	ty precautions, and ion control precautions			
Phone: Ply apar.	Title Jos	lob: C	-005			
PROTECTIVE CLOTHING Rq'd	1,5/1/2	Close o	downers Hood			
1. Coveralls (One) Two X A C-13K Har						
3. Breathing Air 4. Cap Hood						
9. Shoe Covers S. Shoe Covers X. S. S. D. = 13.44 Alastt						
7. TLD Badge (By) 3. Self-reading Dosimeter	0	Check o-	Spe on			
9. Safety Relt .	11 - /"	-111 Aso	6N Q1/2 +			

Figure 5-3. Monitoring of hood removal, 1983 (DuPont 1983q, 1983b).

Figure 5-4 shows a portion of an RSL for monitoring of work on January 14, 1984, by subcontractor CTWs to replace a motor control center (MCC) in C-048. The work was monitored intermittently and at the conclusion. While the work permit listed a requirement for respiratory protection if contamination was found, HP observed no unusual conditions and did not detect any surface or airborne contamination. Continuous air monitoring results available for the work area show no results greater than detection levels (DuPont 1983r).

ran var çası va	Esouve	-		DATE OF SURVEY
RADIATION SURVEY LOGSHEET - GENERAL	ـ 🛭 🗘 ـ	1100		1-14-84
OS LOCATION	BLOS NO.	LEVEL	DEPARTMEN	
"C" Basmat	773-A	0	Comst.	
HISTHUMENY USED	AIR BAMPLED			TIME SPEHY ON JOB
THYAC NEUTHAN	DUCT		IMPACTOR KANNE	THE SURVEYED
CUTIE PIE DANSAGE	=		N. MANEL	12-8
EXPOSURE MAYE ESTABLISHED	-			
1 meed/mR/hr + gas.	area.			
B mrod/mR/hr #				
c 10 ⁻⁴ µ Ci ⁴ H/ee #				
D × 10° µ Ci 3H/cc e				
AVERAGE MAXIM	UM			
DESCRIPTION OF SURVEY				
SEE SKETCH THEYERSE SIDE TATTACHED				
			-4 .	
Surveyed to Copat Elix	trical			Monoral
of motor Control Center	in C.	048	sel	sylve
with any ones. Ou	mec A	Sal	keen	rocked a
4-12 shirt and the	other 1	one	WEN !	bolish on
This of it				
Smew survey of	2 mar	0	1 10	a. m. lini
The state of the s	- mice		100	- Amari
mice and your man	- 11	resci	Vid.	mo
conformation.	٠	_		1 4
Ley dothing requi	usenin	gin	re son	your after
The new mile from	son I	alle	26.	to was
approdunately 2:30 A	m			
Der How Wheel in	· C.	via.	shm	of no
uniqual condition	a.	8		
DEX 148(XH. 9-61)		LUG.	1-13-	BY THE
SPECIAL WORK PERMIT	YMES =	773-A	1-16-	84
773-A MODES 414E	ATMENT(S)			
IOS ESSENIPHION				P
REPLACE MOD'S 4 ! 4E . REROUT	e reed	ER FO	R Mee	-20. KEMOVE
PECIAL INSTRUCTIONS - MONITORING AT START O	F 100 X	VINTER		CONTINUOUS
INSTRUCTIONS - MONITORING AT START O	200	VINTER	WIT TENT	CONTINUOUS
	<u> </u>			
ENTER TIME IN ROZ ON TIME SHEET.	,, , ,	run	ment	. 1/
HEALTH PHYSICS SHALL BE PRESENT FOR attered		OHP	depen	dend upon
PERSONAL SURVEY IS REQUIRED WHEN CONSISTENCE	inis e	ncon	utered	
MNO PERSONAL OUTER CLOTHING				
SPECIAL PROTECTION REQUIRED FOR CUTS RESPIRAL	tary P	wtec	you !	may be
	. // . /		Tamin	ation is found
TAPE GLOVES-CANVAS BOOTS TO COVER LINE The	locate		-	enuire
PROVIDE TIMEKEEPER.	· -/ A			(coment) or
PRE-PLAN MEETING REQUIRED.	Je for	onc.		
while barries wanters he				
	.0 +0			
SUNVEY BEFORE STANTING WORK IN	inter	ri,	brend	7
PROVIDE ASSISTANCE FOR THE REMOVAL	inter	i		
PROVIDE ASSISTANCE FOR THE REMOVAL OF PROVIDE ASSISTANCE FOR THE REMOVAL OF PROVIDE CLOTHING. GIVE BIOLOGICA SAMPLE BEFORE LEAVING 2.20 A	his remos		etu old	M.C.C. rimoul,

Figure 5-4. Monitoring of MCC replacement, 1984 (DuPont 1984a, 1984r).

Figure 5-5 shows a portion of an RSL for monitoring of work on September 6, 1985, by both DuPont and subcontractor CTWs to replace a water line, valve, and bib in C-005. The work was monitored at the start, intermittently, and at the conclusion of work. Both alpha and beta-gamma transferable contamination were measured at less-than-detection values. DuPont and subcontractor CTWs used respiratory protection. Some of the subcontractor CTWs who were involved in this work were monitored by bioassay.

THE CHANGE OF	NURVEY OFFICE	DATE	OF SURVEY
RADIATION SURVEY LOGSHEET - GENERAL	L 43/	9-	6-85
C-00C	772 A 4	FA TAT	PROL OR JOB PLAN HO
C-005	AIR BAUPLED	They to	PENYONJOB
ETUNO EXEMA Chestine	STAPLEX C	IMPACTOR	2He
CUTIE PIE	Donet D	KANNE TIME	00 4
EXPOSURE RATE ESTABLISHED			
1 2/2 mod/mR/hr + He+	. Week ar	u	
B mrod/mR/hr ◆			
c × 10 ⁻⁴ µCi *H/cc •			
D × 10" µ Ci "H/cc #			
AVERAGE / 100 d/m & clockmbd MAXIMU	u .		
ESCRIPTION OF SURVEY		to me	t + court
DER BELL PLACE CALL W	t	4 111	1/4
head has freet the	are fine	The Market	Junes
him + Volve Case diel	A P	west in	coppy
ement to Transferable	prace 1	my war	provide 1
Amend to Hangerouse	T fifed	Contain	notion, Note
war decerted.			
protestine Clathing ween	4. / .	1 1	Resputer
	to un		respuner
		per line	+ Valve 1
	OB PLAN		****
		Authoriza	itions
Pate: 9-6-85 Time: AM	0	. ~	RArter
		g Subv: / A	OI O
Location: C-005	OHP Supv		9-6-8
Responsible Supv:	_ Maint. S		
Phone Number:53346	_ T & T Su		
Work Group: Quea Oper.	_ E & I Su	pv:	
2			
Describe operation, safety precaution, an	d radiation and	contamination	controls
Break moreon water	ure go	a to 1	FL Flysk
tark so that Construct	tion can	insut	a Some
Sich and value.			
/ / / / / / / / / / / / / / / / / / / /			
Contact OHP before	Starting	work	
	/		
JOB EVALUATION Ro	'al	PROTECTIVE C	LOTHING ROLD
JOB EVALUATION Rq 1. Does job require a special procedure? (attach if applicable)		PROTECTIVE C	LOTHING Rg'd

Figure 5-5. Monitoring of water line replacement, 1985 (DuPont 1985c, 1985n).

Figure 5-6 shows a portion of an RSL for work under a Job Plan on November 14, 1986, along with a portion of the Job Plan.

OSR 4-17 (Rev 4-72)	SURVEY OF	FICE	DATE OF SURVEY
RADIATION SURVEY LOGSHEET - GENERAL	E	37	11-14-26
JOB LOCATION	BLOS NO. LEV	EL DEPARTMENT	
B-005	773-Ala	ement	
INSTRUMENT USED	AIR SAMPLED		TIME SPENT ON JOB
EHUHO RO 2 WALPHA Chesline	STAPLEX	☐ IMPACTOR	Day shift
THYAC NEUTRON	DUCT	KANNE	TIME ORYEVED
CUTIE PIE A MARA	U		9-
1 2/2 mod/aR/w o gen	area		
B mrod/mR/hr #			
c × 10 ⁻⁸ µ Ci ³H/ec ♥			
D × 10" µCi "H/cc #			
AVERAGE MAXIMU	M.		
DESCRIPTION OF SURVEY			
SEE SKETCH REVERSE SIDE ATTACHED			
Surveyed for con personnel to continue	structer	n lay	ant
personnel to continue	the t	sy out	far
min ruce orach so	maser	,	V
Two pair of 5.1	v.P. Ul	thing o	rad
respusar were.	wain.	0	
shar cover piaked	Cavera	Mr. alas	un and
shae cover heared	4100 h	Into al	tis.
working in R. 005			
SRL RADIATION AND		ON CONTROL PER	MIT
			rizations
	الإراد إلكاملي		1
ate:Time:	Operat	ing Supv:	
Location: 0-005.	- OHP Su		
Responsible Supv:	. Maint.	Supvo	
Phone Number: 154/2	Const.		
Work Group:	E & I	Supv:	1.2 - 1.2 - 11.
1 1	Other:	· · ·	
Describe operation, safety precaution, and	radiation a	nd contaminat	ion controls
Const. to lay-our	1 pril	hargen	entallation
"mly"	5. 1 1;	/	
The second of th		: - : -	

Figure 5-6. Monitoring of work to layout HLD hangers, 1986 (DuPont 1986c, 1986d).

Under this Job Plan, subcontractor CTWs marked the layout for HLD hangers in B-005. The work was monitored at the start, intermittently, and at the conclusion of work. Alpha transferable contamination were measured at less-than-detection values. Subcontractor CTWs wore respiratory protection. Some (cohort) of the subcontractor CTWs who were involved in this work were monitored by bioassay.

6.0 EVALUATION OF INCIDENT MONITORING

Area contamination and worker contamination were actively monitored during the performance of subcontractor jobs. While ORAU has only partial records, some subcontractor CTW contamination incidents were found during review of the RSL and worker bioassay history records. The types of work performed and potential for radiation exposures were similar for both DuPont and subcontractor CTWs. While Job Plans and SWPs indicated the expected conditions, monitoring during the tasks might have determined whether workers were exposed and if bioassays were necessary. When air sampling and contamination monitoring showed no activity, bioassays might have not been requested even in those cases where the plans or permits indicated an uptake was possible. Examples of incidents involving subcontractor CTW associated with Job Plan files and RSL reviewed in this report with follow-up actions include:

- In February 1980 a subcontractor CTW working on a multiple-week project to dismantle equipment in B-147 was found to be working with high airborne alpha radioactivity without a respirator by HP, which was monitoring the work intermittently (DuPont 1981a, p. 24). Results of fecal, urine, and in vivo bioassay indicated the worker received an intake of less than 10% of the maximum permissible body burden (ORAUT 2017; DuPont 1974–1984, pp. 290–295).
- In July 1983, 13 subcontractor CTWs were contaminated while working in C-005 under a Job Plan for the basement of Building 773-A (DuPont 1983b, pp. 80-81). A redacted copy of the Job Plan is provided in Figure 6-1. HP monitored the work intermittently. HP requested bioassay samples to be collected from each worker. The reported results ranged from <0.1 to 0.5 dpm/L plutonium and from <0.3 to 0.5 dpm/L americium (DuPont 1987d, pp. 36–57). Figures 6-2 and 6-3 show redacted copies of two of the special bioassay request cards completed by HP in response to the contamination and updated with results of analysis by the laboratory. These cards demonstrate the range of the reported bioassay results for americium.

The hands of one of the subcontractor CTWs working on the painting task were contaminated while removing contaminated coveralls. The CTW apparently touched his face resulting in nasal contamination. HP surveyed the worker, performed nasal monitoring followed by urine bioassay; 0.1 dpm/L Pu was reported for the worker (DuPont 1987d, p 54). Figure 6-4 shows a description of contamination with follow-up monitoring.

- On November 11 and 12, 1983, 12 subcontractor CTWs replacing an MCC in B-048 received potential intakes of plutonium (DuPont 1983c, pp. 193-196). Urine bioassay samples were collected from all 12 workers. The result for one worker was reported as 0.2 dpm/1.5 L of plutonium, while results for the rest were reported as <0.1 dpm/1.5 L. All workers were reported to have <0.3 dpm/1.5 L americium (ORAUT 2017; DuPont 1986i, p. 106; 1987d, pp. 60–68).
- On November 4, 1986, alpha airborne contamination above the normal level was observed in B-005 by HP as a subcontractor CTW was decontaminating the room (DuPont 1986c, pp. 11–17). The worker picked up a bag with removable contamination of 1 x 10⁶ dpm without wearing a respirator. HP requested special urine and fecal bioassay samples. Results of those analysis revealed intakes of 6,880 dpm insoluble ²³⁹Pu, 1,200 dpm soluble ²³⁹Pu, 3,550 dpm insoluble ²⁴¹Am, and 644 dpm soluble ²⁴¹Am. The worker was subsequently added to the Transuranic Registry (ORAUT 2017; DuPont 1986d).
- On December 5, 1986 the gloves of two subcontractor CTWs were contaminated to 6,000 dpm alpha while working in B-005 installing a new high-level drain assembly. Outer overalls of two other subcontractor CTW working on the portion of the drain assembly in C-005 were

contaminated to 20,000 dpm alpha. The inner coveralls of both coveralls were surveyed at <100 dpm alpha. Figure 6-5 shows portions of the RSL and Job Plan.

• These examples demonstrate that HP monitored work performed by subcontractor CTWs well. Some tasks were monitored continuously and others intermittently. The examples show that HP used workplace and worker observation, radiation surveys, and constant air monitoring to monitor work conditions as well as follow-up surveys and bioassay to assess worker contamination and possible assimilation of radionuclides. Additional examples on incidents involving subcontractor CTW are available.




Figure 6-1. Job plan issued for painting in B-005 and C-005, July 1983 (DuPont 1983b, p. 80).




Figure 6-2. Redacted special bioassay request card (DuPont 1987d, p. 35).

SPECIAL BIOASSAY I	EQUEST COTHER	ISTRIBUTION White & Blue Blue Yellow	- Dosime	etry, 735-A to Originator ed by Origina	tor	
LAST NAME INI	PAYROLL	NO. DEP		7/13/	Plant State of the Control of the Co	E (AM PM
~ 3 km		3 A	C- 6	105	0012 30	
FPPu_X_UO	THER AM C	Y REO	UESTED B	Y	7/13/8	3
Painting in	n C-00	5				
RESULYS	P.	U - Z	0.1	Amo	5 7-22-8	3
		100	ALYZED	ВУ	DATE ANALY	ED

Figure 6-3. Redacted special bioassay request card with positive ²⁴¹Am result (DuPont 1987d, p. 57).

PERS	SONAL & CONFIDENTIAL POTENTIAL ASSIMILATION CC: Dosimetry, 735-A
[]	INCIDENT INFORMATION - NOTIFY H P AND EMPLOYEE'S SUPERVISION
	Name PR# Dept. Camet Supervisor
	Date 7/13/83 Time 920 H Work Location C-005
	Incident Cost Marke + xeral gener while quidin Length of Exposure - upt 2 le
	Contamination At Work Location 3 000 Am ~ on career De, unknown where is Airborne Activity 24 humand 1320 124 16000 C-005 Other
[]	NASAL-SALIVA CONTAMINATION DATA (DPSOL 193-106)
	Left Nostril 102 d/m alpha 0 d/m beta-gamma Saliva
	Right Nostril / V d/m alpha O d/m beta-gamma d/m alpha
	TOTAL 120 d/m alpha d/m beta-gamma d/m beta-gamma
	NOTE: Perform irrigation on all massl cases. Solutions forwarded to 735-A. Yes [
1.3	SKIN CONTAMINATION INFORMATION No L
	Location(s) Left hand for de Level 1000 d/m ~
	Right Hand Cinciles 2,000 d/m of
	Decontamination Successful Yes Time ~ 10 00 A
	NOTE: Thorough shower (minimum 15 minutes) in AREA before chest count.
[X]	
	[⋈ No treatment administered
	[] Chelation: [] Aerosol [] Intravenous Date Time
	[] Laxative [] Expectorant[] Other
	NOTE: Laxative (if prescribed) should be administered after chest count.
[X]	at a
	'Health Physics Supervisor will assure prompt handling of case, arranging trans- portation if necessary. 'Health Physics will accompany individual to 735-A.
[X]	EMPLOYEE WORK RESTRICTIONS PENDING CHEST COUNT EVALUATION. [3] None
DXI	BIOASSAY PROGRAM ESTABLISHED - DPSOL 193-302
	PROVIDE CONTAINERS [], PICK UP SCHEDULE ARRANGED. [] Yes [] Not Necessary
[K]	EMPLOYEE ACCOMPANIED TO BUILDING 735-A BY Health Physics Employee
[X]	REPORTS COMPLETED
	X 1. Special Bioassay Request, OSR 4-28 [] 4. Log Entries
	[X] 2. Skin-Nasal Contamination, OSR 4-16 [] 5. Incident Report
	air sample san in work area for 24 his
	land to a comment of 24 his.
	Langle #17 Counted 1210 J/m x at 12 15p
	More was blew and remed indicated Blood on BY a.

Figure 6-4. Area survey data sheet showing details on worker contamination (DuPont 1987d, p. 56).

SRL RADIATION AND C	ONTAMINATION CONTROL PERMIT
i	
12-5-86 (80\$)	Authorizations
●ate: 12-4-86 Time: 0915	Operating Supv:
Location: 6-005 4 6-005	OHP Supy:
Location. La Day Carlot	7 /
Responsible Supv:	Maint. Supy:
Phone Number: (54/2	Const.
Work Group:	E & I Supv:
1 Second to constitute and the	
Describe operation, safety precaution, and i	
Lighting (orle) III	inc band stall Samo
West will take also	ing Wheir state some
was week tend for	62 10 J.D. 100 S
	1,1 11111
JOB EVALUATION Rg'd	PROTECTIVE CLOTHING Rg'd
1. Does job require a special	1. Lab Coat 2. Coveralls one Cun
procedure? (attach if applicable) 2. Preplan meeting?	3 Shop Covere
3. Procedure Review with Personnel	4. Rubber Overshoes-gloth boots, -
Will work effect other jobs and/ or personnel?	5. Gloves: Rubber Cloth 6. Air supplied plastic suit
5. Does job alter ventilation	/. Safety Belts
patterns in building?	8. Cap (hood)
 Does area require preparation? (containment huts, etc? 	1 10.
1 7 0	- WONITABING
OSR 4-17 (Rev 4-72)	SURVEY OFFICE DAYE OF SURVEY
RADIATION SURVEY LOGSHEET - GENERAL	F-037 12-5-26
	OS NO. LEVEL DEPARTMENT SEP. DPSOL, OR JOB PLAN NO.
INSTRUMENT USED	73-A Bosement TIME SPERTON JOB
DIUNO RO 2 [DELPHA electine]	STAPLEX DIMPACTOR Day shift
CUTIEPIE W Smean	STAPLEX IMPACTOR Day shift OUCT KANNE YIME STAVEVED AM
EXPOSURE RATE ESTABLISHED	
1 2/2 mod/mR/m + gen	area
B mrod/mR/hr #	
c 10" µ Ci "H/cc #	
TRANSPERABLE CONTAMINATION DETECTED	
AVERAGE MAXIMUM DESCRIPTION OF SURVEY	
SEE SKETCH REVEASE SIDE ATTACHED	
Surveyed for Const	truction pipe to
., 0	anger for the new
high level diting	line.
Burn bain of S.W.	P. Clathing and
respiration were were	to all who
The two pipe worker	in Company
Contaminated on their	outer lowerally and
slaver to 20,000d/m.	, ,
0 /	/
of work was smeared	70,0000/110
Die attalifed de	agram for a smear
survey in 6-005.	

Figure 6-5. Portions of Job Plan and radiation survey logsheet for work in B-005/C-005, December 5, 1986 (DuPont 1986b, p. 351; DuPont 1986 c, p. 37).

7.0 CONCLUSIONS

The ORAU Team has determined that subcontractor CTWs were monitored along with DuPont CTWs for exposures to occupational radiation exposures during the years 1980 through 1986.

As discussed in Section 3.1 and shown in Table 3-1, 99% of DuPont CTWs and 97% of subcontractor CTWs in this evaluation from 1980 through 1986 were monitored for external dose. 100% of subcontractor CTWs were monitored for external dose from 1980 to 1982, 1984, and 1986. SRS monitored both DuPont and subcontractor CTWs for external dose similarly.

In relation to monitoring for internal intake of radionuclides, bioassay data shows 67.0% of randomly selected subcontractor CTW wearing respiratory protection were monitored for intakes of radionuclides from 1980 through 1986. Almost 38% of those workers were on routine monitoring for one or more radionuclides in accordance with DuPont (1971). In cases for which bioassay data was not found for a worker or job, the Team found bioassay results for a coworker on the same job for another 26% of the randomly selected set of workers wearing respiratory protection. By procedure, either urine bioassay or in vivo analysis was requested from all SRS workers including subcontractor CTWs at termination (DuPont 1991; ORAUT 2017; DuPont 1983–1985). The bioassay results, incident reports, radiation survey logsheets, and air monitoring reports evaluated for this report show that subcontractor CTWs were monitored for intakes of radionuclides routinely, by event-driven sampling, and by termination sampling.

The work locations listed in Job Plans for work performed by subcontractor CTWs were surveyed and swiped for contamination on routine, defined frequencies and intermittently throughout jobs as reported in Attachment B, Table B-2. Similarly, the airborne concentrations of those work locations were continuously monitored for alpha and beta-gamma radioactivity. These data show jobs performed by subcontractor CTWs were monitored in the same manner and with the same procedures as work performed by DuPont CTWs. HP provided protective clothing and respiratory requirements and guidance for all Job Plans before work commenced. HP monitored the work and conditions under all the Job Plans reviewed by the Team for this evaluation. All jobs were monitored at work start-up and were then monitored continuously or intermittently afterwards depending on the work and conditions of the location.

The Team has included examples of subcontractor CTWs involved in contamination incidents, one of which led to a subcontractor CTW being added to the Transuranic Registry. The Team has shown subcontractor CTWs and their clothing, when contaminated or involved in a contamination incident, were surveyed and monitored by HP. More records of such incidents are available. Most of the Job Plan and permit files evaluated for this report did not result in contamination or event-driven bioassay.

The Team finds subcontractor CTWs were monitored for both external and internal radiation exposure by external dosimetry, bioassay, continuous air monitoring, contamination monitoring, and radiation surveys. Work by subcontractor CTWs was preplanned. Instructions for work and protective measures and clothing were specified in the same manner and on the same forms as work to be by DuPont CTWs. Like DuPont CTWs, subcontractor CTWs were monitored in accordance with HP procedures (DuPont 1991). Many subcontractor CTWs, such as the 39% of 88 workers in Table 4-1, were routinely monitored by bioassay. Subcontractor CTWs were also monitored as incidents occurred. While some subcontractor CTWs might not have been monitored by bioassay, the report has shown their coworkers were monitored. As a result, radiation dose to subcontractor CTWs may be reconstructed using external and routine or event-driven bioassay monitoring data available for the worker, using coworker data, or using a combination of the two.

REFERENCES

- DuPont (E. I. du Pont de Nemours and Company), 1954, *Personnel Meters Process Directions Badge Change*, DPSOP 45, Savannah River Site, Aiken, South Carolina, April. [SRDB Ref ID: 165717]
- DuPont (E. I. du Pont de Nemours and Company), 1957, *Personnel Meters Process Directions Badge Change*, DPSOP 45, Rev. 1, Savannah River Site, Aiken, South Carolina, June. [SRDB Ref ID: 165718]
- DuPont (E. I. du Pont de Nemours and Company), ca. 1961, 1958–1961 Employee Radiation Exposure Records, Savannah River Site, Aiken, South Carolina. [SRDB Ref ID: 165723]
- DuPont (E. I. du Pont de Nemours and Company), ca. 1968, 221-H Canyon Health Physics Shift Log #44, 12/19/1967 thru 3/26/1968, Savannah River Site, Aiken, South Carolina. [SRDB Ref ID: 52028]
- DuPont (E. I. du Pont de Nemours and Company), 1971, *Bioassay Control*, DPSOL 193-302, Rev. 5, Aiken, South Carolina, September 1. [SRDB Ref ID: 124941]
- DuPont (E. I. du Pont de Nemours and Company), 1976, *Bioassay Control*, DPSOL 193-302, Rev. 7, Savannah River Site, Aiken, South Carolina, October 15. [SRDB Ref ID: 131322]
- DuPont (E. I. du Pont de Nemours and Company), 1980a, *Job Plans, January to April*, Savannah River Site, Aiken, South Carolina. [SRDB Ref ID: 159278]
- DuPont (E. I. du Pont de Nemours and Company), 1980b, *Job Plans, May to September*, Savannah River Site, Aiken, South Carolina. [SRDB Ref ID: 159281]
- DuPont (E. I. du Pont de Nemours and Company), 1980c, *Job Plans, October to December*, Savannah River Site, Aiken, South Carolina. [SRDB Ref ID: 159282]
- DuPont (E. I. du Pont de Nemours and Company), 1980d, *SRS Dosimetry Quarterly Report for Period Ending March 1980*, Savannah River Site, Aiken, South Carolina, April 29. [SRDB Ref ID: 50156]
- DuPont (E. I. du Pont de Nemours and Company), 1980e, SRS Dosimetry Quarterly Report for Period Ending June 1980, Savannah River Site, Aiken, South Carolina, August 4. [SRDB Ref ID: 50158]
- DuPont (E. I. du Pont de Nemours and Company), 1980f, *SRS Dosimetry Quarterly Report for Period Ending September 1980*, Savannah River Site, Aiken, South Carolina, October 30. [SRDB Ref ID: 50173]
- DuPont (E. I. du Pont de Nemours and Company), 1980g, *Pu-Am Record Book, 2-2-1979 to 7-7-1980*, Savannah River Plant, Aiken, South Carolina. [SRDB Ref ID: 52018]
- DuPont (E. I. du Pont de Nemours and Company), 1980h, *Pu Record Book 17, 6-13-1979 to 3-10-1980*, Savannah River Plant, Aiken, South Carolina. [SRDB Ref ID: 51735]
- DuPont (E. I. du Pont de Nemours and Company), 1980i, *Pu Record Book 18, 3-12-1980 to 7-18-1980*, Savannah River Plant, Aiken, South Carolina. [SRDB Ref ID: 51887]

- DuPont (E. I. du Pont de Nemours and Company), 1980j, *Pu Record Book 19, 7-14-1980 to 9-12-1980*, Savannah River Plant, Aiken, South Carolina. [SRDB Ref ID: 51960]
- DuPont (E. I. du Pont de Nemours and Company), 1980k, *Pu Record Book 20, 9-13-1980 to 12-31-1980*, Savannah River Plant, Aiken, South Carolina. [SRDB Ref ID: 51961]
- DuPont (E. I. du Pont de Nemours and Company), 1981a, *Job Plans, October 1979 to July 1981*, Savannah River Site, Aiken, South Carolina. [SRDB Ref ID: 159814]
- DuPont (E. I. du Pont de Nemours and Company), 1981b, *Job Plans, January to April 1981*, Savannah River Site, Aiken, South Carolina. [SRDB Ref ID: 159283]
- DuPont (E. I. du Pont de Nemours and Company), 1981c, *Job Plans, May to September 1981*, Savannah River Site, Aiken, South Carolina. [SRDB Ref ID: 159284]
- DuPont (E. I. du Pont de Nemours and Company), 1981d, *Job Plans, October to December 1981*, Savannah River Site, Aiken, South Carolina. [SRDB Ref ID: 157063]
- DuPont (E. I. du Pont de Nemours and Company), 1981e, *Dosimetry Quarterly Report for Period Ending December 1980*, Savannah River Site, Aiken, South Carolina, January 28. [SRDB Ref ID: 50175]
- DuPont (E. I. du Pont de Nemours and Company), 1981f, *Dosimetry Quarterly Report for First Quarter* 1981, Savannah River Site, Aiken, South Carolina, May 5. [SRDB Ref ID: 50438]
- DuPont (E. I. du Pont de Nemours and Company), 1981g, *Dosimetry Quarterly Report for Second Quarter 1981*, Savannah River Site, Aiken, South Carolina, August 3. [SRDB Ref ID: 50437]
- DuPont (E. I. du Pont de Nemours and Company), 1981h, *Dosimetry Quarterly Report for Third Quarter 1981*, Savannah River Site, Aiken, South Carolina, October 27. [SRDB Ref ID: 50436]
- DuPont (E. I. du Pont de Nemours and Company), 1981i, *Pu Record Book 21, 1-1-1981 to 6-5-1981*, Savannah River Plant, Aiken, South Carolina. [SRDB Ref ID: 51967]
- DuPont (E. I. du Pont de Nemours and Company), 1981j, *Pu Record Book 22, 6-8-1981 to 6-16-1981*, Savannah River Plant, Aiken, South Carolina. [SRDB Ref ID: 51959]
- DuPont (E. I. du Pont de Nemours and Company), 1981k, *Uranium Record Book, 5-11-1980 to 6-20-1981*, Savannah River Plant, Aiken, South Carolina. [SRDB Ref ID: 49264]
- DuPont (E. I. du Pont de Nemours and Company), 1981l, *Am-Cm #5 Record Book, 8-12-1980 thru 6-9-1981*, Savannah River Site, Aiken, South Carolina. [SRDB Ref ID: 52012]
- DuPont (E. I. du Pont de Nemours and Company), 1981m, *Pu-Am #3 Record Book, 8-3-80 thru 8-22-81*, Savannah River Site, Aiken, South Carolina. [SRDB Ref ID: 52015]
- DuPont (E. I. du Pont de Nemours and Company), 1981n, *Pu-Eu #4 Record Book, 7-15-1980 thru 7-14-1981*, Savannah River Site, Aiken, South Carolina. [SRDB Ref ID: 53269]
- DuPont (E. I. du Pont de Nemours and Company), 1981o, *Pu-Eu Record Book, 1-3-1980 thru 5-1-1981*, Savannah River Site, Aiken, South Carolina. [SRDB Ref ID: 53284]

- DuPont (E. I. du Pont de Nemours and Company), 1981p, *Radiation Survey Logsheets, January to April*, Savannah River Site, Aiken, South Carolina. [SRDB Ref ID: 113863]
- DuPont (E. I. du Pont de Nemours and Company), 1981q, *Job Plans and Special Work Permits, January to April*, Savannah River Site, Aiken, South Carolina. [SRDB Ref ID: 113866]
- DuPont (E. I. du Pont de Nemours and Company), 1982a, *HLC Job Plans, January to April 1982*, Savannah River Site, Aiken, South Carolina. [SRDB Ref ID: 157062]
- DuPont (E. I. du Pont de Nemours and Company), 1982b, *HLC Job Plans, May to August 1982*, Savannah River Site, Aiken, South Carolina. [SRDB Ref ID: 157065]
- DuPont (E. I. du Pont de Nemours and Company), 1982c, *HLC Job Plans, August to December 198*2, Savannah River Site, Aiken, South Carolina. [SRDB Ref ID: 157064]
- DuPont (E. I. du Pont de Nemours and Company), 1982d, SRS Dosimetry Quarterly Report for Fourth Quarter 1981, Savannah River Site, Aiken, South Carolina, February 1. [SRDB Ref ID: 50432]
- DuPont (E. I. du Pont de Nemours and Company), 1982e, *SRS Dosimetry Quarterly Report for First Quarter 1982*, Savannah River Site, Aiken, South Carolina, April 29. [SRDB Ref ID: 50462]
- DuPont (E. I. du Pont de Nemours and Company), 1982f, SRS Dosimetry Quarterly Report for Second Quarter 1982, Savannah River Site, Aiken, South Carolina, July 28. [SRDB Ref ID: 50461]
- DuPont (E. I. du Pont de Nemours and Company), 1982g, *SRS Dosimetry Quarterly Report for Third Quarter 1982*, Savannah River Site, Aiken, South Carolina, October 29. [SRDB Ref ID: 50456]
- DuPont (E. I. du Pont de Nemours and Company), 1982h, *Pu Record Book #23, 6-18-1981 to 4-3-1982*, Savannah River Plant, Aiken, South Carolina. [SRDB Ref ID: 165734]
- DuPont (E. I. du Pont de Nemours and Company), 1982i, 773-A Routine Air Sample Results, February 1 April 28, 1982, Savannah River Plant, Aiken, South Carolina. [SRDB Ref ID: 159295]
- DuPont (E. I. du Pont de Nemours and Company), 1982j, 773-A Routine Air Sample Results, July 27 August 31, 1982, Savannah River Plant, Aiken, South Carolina. [SRDB Ref ID: 159299]
- DuPont (E. I. du Pont de Nemours and Company), 1982k, *Radiation Survey Logsheets, Building* 773-A and 776-A, March through July 8, 1982, Savannah River Site, Aiken, South Carolina. [SRDB Ref ID: 164091]
- DuPont (E. I. du Pont de Nemours and Company), 1983a, *HLC Job Plans, January May 1983*, Savannah River Site, Aiken, South Carolina. [SRDB Ref ID: 157069]
- DuPont (E. I. du Pont de Nemours and Company), 1983b, *HLC Job Plans and Permits, June August 1983*, Savannah River Site, Aiken, South Carolina. [SRDB Ref ID: 157066]
- DuPont (E. I. du Pont de Nemours and Company), 1983c, *HLC Job Plans and Permits, September December 1983*, Savannah River Site, Aiken, South Carolina. [SRDB Ref ID: 157067]

- DuPont (E. I. du Pont de Nemours and Company), 1983d, SRS Dosimetry Quarterly Report for Fourth Quarter 1982, Savannah River Site, Aiken, South Carolina, February 7. [SRDB Ref ID: 50455]
- DuPont (E. I. du Pont de Nemours and Company), 1983e, SRS Dosimetry Quarterly Report for First Quarter 1983, Savannah River Site, Aiken, South Carolina, April 29. [SRDB Ref ID: 50448]
- DuPont (E. I. du Pont de Nemours and Company), 1983f, SRS Dosimetry Quarterly Report for Second Quarter 1983, Savannah River Site, Aiken, South Carolina, July 26. [SRDB Ref ID: 50446]
- DuPont (E. I. du Pont de Nemours and Company), 1983g, *SRS Dosimetry Quarterly Report for Third Quarter 1983*, Savannah River Site, Aiken, South Carolina, October 14. [SRDB Ref ID: 50463]
- DuPont (E. I. du Pont de Nemours and Company), 1983h, *Pu Record Book 24, 4-5-1982 to 1-2-1983*, Savannah River Plant, Aiken, South Carolina. [SRDB Ref ID: 52082]
- DuPont (E. I. du Pont de Nemours and Company), 1983i, *Pu Record Book 25, 1-3-1983 to 9-4-1983*, Savannah River Plant, Aiken, South Carolina. [SRDB Ref ID: 49635]
- DuPont (E. I. du Pont de Nemours and Company), 1983j, *Am and Cm Record Book*, 5-1-1978 thru 11-29-1983, Savannah River Plant, Aiken, South Carolina. [SRDB Ref ID: 52019]
- DuPont (E. I. du Pont de Nemours and Company), 1983k, 773-A Routine Air Sample Results, February 22 March 29, 1983, Savannah River Plant, Aiken, South Carolina. [SRDB Ref ID: 159306]
- DuPont (E. I. du Pont de Nemours and Company), 1983I, 773-A Routine Air Sample Results, Building 773-A, March 29 April 27, 1983, Savannah River Plant, Aiken, South Carolina. [SRDB Ref ID: 159307]
- DuPont (E. I. du Pont de Nemours and Company), 1983m, 773-A Routine Air Sample Results, July 26 August 31, 1983, Savannah River Plant, Aiken, South Carolina. [SRDB Ref ID: 159311]
- DuPont (E. I. du Pont de Nemours and Company), 1983n, 773-A Routine Air Sample Results, August 29 September 28, 1983, Savannah River Plant, Aiken, South Carolina. [SRDB Ref ID: 159312]
- DuPont (E. I. du Pont de Nemours and Company), 1983o, 773-A Routine Air Sample Results, October 25 November 30, 1983, Savannah River Plant, Aiken, South Carolina. [SRDB Ref ID: 159314]
- DuPont (E. I. du Pont de Nemours and Company), 1983p, 773-A Routine Air Sample Results, November 29 December 20, 1983, Savannah River Plant, Aiken, South Carolina. [SRDB Ref ID: 159315]
- DuPont (E. I. du Pont de Nemours and Company), 1983q, *Radiation Survey Logsheets, Building* 773-A, *July 5 November 18, 1983*, Savannah River Site, Aiken, South Carolina. [SRDB Ref ID: 159316]

- DuPont (E. I. du Pont de Nemours and Company), 1983r, Radiation Survey Logsheets, Building 773-A, December 27, 1983 – January 31, 1984, Savannah River Site, Aiken, South Carolina. [SRDB Ref ID: 108665]
- DuPont (E. I. du Pont de Nemours and Company), 1984a, HLC Job Plans, January April 1984, Savannah River Site, Aiken, South Carolina. [SRDB Ref ID: 157068]
- DuPont (E. I. du Pont de Nemours and Company). 1984b. Job Plans and Permits. Building 773-A. May - August 1984, Savannah River Site, Aiken, South Carolina. [SRDB Ref ID: 157070]
- DuPont (E. I. du Pont de Nemours and Company), 1984c, Job Plans and Permits, Building 773-A, September - December 1984, Savannah River Site, Aiken, South Carolina. [SRDB Ref ID: 157073]
- DuPont (E. I. du Pont de Nemours and Company), 1984d, SRS Dosimetry Quarterly Report for Fourth Quarter 1983, Savannah River Site, Aiken, South Carolina, January 23. [SRDB Ref ID: 50470]
- DuPont (E. I. du Pont de Nemours and Company), 1984e, SRS Dosimetry Quarterly Report for First Quarter 1984, Savannah River Site, Aiken, South Carolina, April 23. [SRDB Ref ID: 50476]
- DuPont (E. I. du Pont de Nemours and Company), 1984f, SRS Dosimetry Quarterly Report for Second Quarter 1984, Savannah River Site, Aiken, South Carolina, July 23. [SRDB Ref ID: 50483]
- DuPont (E. I. du Pont de Nemours and Company), 1984g, SRS Dosimetry Quarterly Report for Third Quarter 1984, Savannah River Site, Aiken, South Carolina, October 22. [SRDB Ref ID: 50486]
- DuPont (E. I. du Pont de Nemours and Company), 1984h, Pu Record Book 26, 9-5-1983 to 6-2-1984, Savannah River Plant, Aiken, South Carolina. [SRDB Ref ID: 52072]
- DuPont (E. I. du Pont de Nemours and Company), 1984i, Uranium Record Book, 3-15-1979 thru 6-7-1984, Savannah River Plant, Aiken, South Carolina. [SRDB Ref ID: 49637]
- DuPont (E. I. du Pont de Nemours and Company), 1984j, Routine Air Samples and Stack Calculations, Building 773-A, January 31-February 28, 1984, Savannah River Plant, Aiken, South Carolina. [SRDB Ref ID: 108674]
- DuPont (E. I. du Pont de Nemours and Company), 1984k, Routine Air Samples and Stack Calculations, Building 773-A, February 28-March 27, 1984, Savannah River Plant, Aiken, South Carolina. [SRDB Ref ID: 108678]
- DuPont (E. I. du Pont de Nemours and Company), 1984l, Routine Air Samples and Stack Calculations, Building 773-A, March 27-April 24, 1984, Savannah River Plant, Aiken, South Carolina. [SRDB Ref ID: 108680]
- DuPont (E. I. du Pont de Nemours and Company), 1984m, Routine Air Samples and Stack Calculations, Building 773-A, April 25-May 29, 1984, Savannah River Plant, Aiken, South Carolina. [SRDB Ref ID: 108683]

- DuPont (E. I. du Pont de Nemours and Company), 1984n, *Routine Air Samples and Stack Calculations, Building 773-A, May 29–June 26, 1984*, Savannah River Plant, Aiken, South Carolina. [SRDB Ref ID: 108685]
- DuPont (E. I. du Pont de Nemours and Company), 1984o, *Routine Air Samples and Stack Calculations, Building 773-A, August 28–September 25, 1984*, Savannah River Plant, Aiken, South Carolina. [SRDB Ref ID: 108691]
- DuPont (E. I. du Pont de Nemours and Company), 1984p, *Routine Air Samples and Stack Calculations, Building 773-A, September 25–October 30, 1984*, Savannah River Plant, Aiken, South Carolina. [SRDB Ref ID: 108692]
- DuPont (E. I. du Pont de Nemours and Company), 1984q, *Routine Air Samples and Stack Calculations, Building 773-A, November 28–December 27, 1984*, Savannah River Plant, Aiken, South Carolina. [SRDB Ref ID: 108647]
- DuPont (E. I. du Pont de Nemours and Company), 1984r, *Radiation Survey Logsheets, Building* 773-A, June 15, 1983 through December 30, 1984, Savannah River Site, Aiken, South Carolina. [SRDB Ref ID: 164071]
- DuPont (E. I. du Pont de Nemours and Company), 1974–1984, Dosimetry Special Hazards Incident Investigations, Reports 300–399, Savannah River Plant, Aiken, South Carolina. [SRDB Ref ID: 45096]
- DuPont (E. I. du Pont de Nemours and Company), 1985a, *Job Plans 1981 1985*, Savannah River Site, Aiken, South Carolina. [SRDB Ref ID: 116611]
- DuPont (E. I. du Pont de Nemours and Company), 1985b, *Job Plans and Permits, Building 773-A, January April 1985*, Savannah River Site, Aiken, South Carolina. [SRDB Ref ID: 157072]
- DuPont (E. I. du Pont de Nemours and Company), 1985c, *Job Plans and Permits, May December 1985*, Savannah River Site, Aiken, South Carolina. [SRDB Ref ID: 157074]
- DuPont (E. I. du Pont de Nemours and Company), 1985d, *SRS Dosimetry Quarterly Report for Fourth Quarter 1984*, Savannah River Site, Aiken, South Carolina, January 22. [SRDB Ref ID: 50502]
- DuPont (E. I. du Pont de Nemours and Company), 1985e, SRS Dosimetry Quarterly Report for First Quarter 1985, Savannah River Site, Aiken, South Carolina, April 22. [SRDB Ref ID: 50517]
- DuPont (E. I. du Pont de Nemours and Company), 1985f, SRS Dosimetry Quarterly Report for Second Quarter 1985, Savannah River Site, Aiken, South Carolina, July 22. [SRDB Ref ID: 50505]
- DuPont (E. I. du Pont de Nemours and Company), 1985g, *SRS Dosimetry Quarterly Report for Third Quarter 1985*, Savannah River Site, Aiken, South Carolina, October 23. [SRDB Ref ID: 50547]
- DuPont (E. I. du Pont de Nemours and Company), 1985h, *Pu & U Samples Shipped Off Plant, 1-1-1985 thru 12-31-1984*, Savannah River Plant, Aiken, South Carolina. [SRDB Ref ID: 52129]

- DuPont (E. I. du Pont de Nemours and Company), 1985i, *Routine Air Samples and Stack Calculations, Building 773-A, December 25, 1984 January 29, 1985*, Savannah River Plant, Aiken, South Carolina. [SRDB Ref ID: 108650]
- DuPont (E. I. du Pont de Nemours and Company), 1985j, Routine Air Samples and Stack Calculations, Building 773-A, February 26 March 27, 1985, Savannah River Plant, Aiken, South Carolina. [SRDB Ref ID: 108656]
- DuPont (E. I. du Pont de Nemours and Company), 1985k, *Routine Air Samples and Stack Calculations, Building 773-A, March 26 April 30, 1985*, Savannah River Plant, Aiken, South Carolina. [SRDB Ref ID: 108659]
- DuPont (E. I. du Pont de Nemours and Company), 1985I, Routine Air Samples and Stack Calculations, Building 773-A, June 25 July 30, 1985, Savannah River Plant, Aiken, South Carolina. [SRDB Ref ID: 108643]
- DuPont (E. I. du Pont de Nemours and Company), 1985m, *Routine Air Samples and Stack Calculations, Building 773-A, June 30–August 27, 1985*, Savannah River Plant, Aiken, South Carolina. [SRDB Ref ID: 108642]
- DuPont (E. I. du Pont de Nemours and Company), 1985n, *Radiation Survey Logsheets, Building* 773-A, September 3 December 18, 1985, Savannah River Site, Aiken, South Carolina. [SRDB Ref ID: 159322]
- DuPont (E. I. du Pont de Nemours and Company), 1985o, *Routine Air Samples and Stack Calculations, Building 773-A, August 27–September 24, 1985*, Savannah River Plant, Aiken, South Carolina. [SRDB Ref ID: 108641]
- DuPont (E. I. du Pont de Nemours and Company), 1985p, Routine Air Samples and Stack Calculations, Building 773-A, September 24–October 29, 1985, Savannah River Plant, Aiken, South Carolina. [SRDB Ref ID: 108638]
- DuPont (E. I. du Pont de Nemours and Company), 1985q, *Routine Air Samples and Stack Calculations, Building 773-A, October 29–November 26, 1985*, Savannah River Plant, Aiken, South Carolina. [SRDB Ref ID: 108636]
- DuPont (E. I. du Pont de Nemours and Company), 1985r, Routine Air Samples and Stack Calculations, Building 773-A, November 26–December 31, 1985, Savannah River Plant, Aiken, South Carolina. [SRDB Ref ID: 108631]
- DuPont (E. I. du Pont de Nemours and Company), 1983–1985, collection of Bioassay Receiving Reports, Savannah River Plant, Aiken, South Carolina. [SRDB Ref ID: 147221]
- DuPont (E. I. du Pont de Nemours and Company), 1986a, *Job Plans, January June 1986*, Savannah River Site, Aiken, South Carolina. [SRDB Ref ID: 159277]
- DuPont (E. I. du Pont de Nemours and Company), 1986b, *Job Plans, July December 30, 1986*, Savannah River Site, Aiken, South Carolina. [SRDB Ref ID: 159276]
- DuPont (E. I. du Pont de Nemours and Company), 1986c, *Job Plans, October 1986 December 1987*, Savannah River Site, Aiken, South Carolina. [SRDB Ref ID: 116778]

- DuPont (E. I. du Pont de Nemours and Company), 1986d, Radiation Survey Logsheets and Contamination Control Permits and Checklists for Jobs July-December 1986, Savannah River Site, Aiken South Carolina. [SRDB Ref ID: 116772]
- DuPont (E. I. du Pont de Nemours and Company), 1986e, SRS Dosimetry Quarterly Report for First Quarter 1986, Savannah River Site, Aiken, South Carolina, April 23. [SRDB Ref ID: 50613]
- DuPont (E. I. du Pont de Nemours and Company), 1986f, Quarterly Tritium Contribution for First Quarter 1986, Savannah River Site, Aiken, South Carolina, July 23. [SRDB Ref ID: 50615]
- DuPont (E. I. du Pont de Nemours and Company), 1986g, SRS Dosimetry Quarterly Report for Third Quarter 1986, Savannah River Site, Aiken, South Carolina, October 27. [SRDB Ref ID: 50556]
- DuPont (E. I. du Pont de Nemours and Company), 1986h, Uranium Record Book, 6-23-1984 thru 1-27-1986, Savannah River Plant, Aiken, South Carolina. [SRDB Ref ID: 49265]
- DuPont (E. I. du Pont de Nemours and Company), 1986i, Pu-Am Record Book, 10-23-1981 thru 6-9-1986, Savannah River Plant, Aiken, South Carolina. [SRDB Ref ID: 53283]
- DuPont (E. I. du Pont de Nemours and Company), 1986j, Routine Air Samples and Stack Calculations, Building 773-A, December 31, 1985-January 28, 1986, Savannah River Plant, Aiken, South Carolina. [SRDB Ref ID: 108640]
- DuPont (E. I. du Pont de Nemours and Company), 1986k, Routine Air Samples and Stack Calculations. Building 773-A. February 25-March 25, 1986, Savannah River Plant, Aiken, South Carolina. [SRDB Ref ID: 108629]
- DuPont (E. I. du Pont de Nemours and Company), 1986l, Routine Air Samples and Stack Calculations, Building 773-A, March 25-April 30, 1986, Savannah River Plant, Aiken. South Carolina. [SRDB Ref ID: 108628]
- DuPont (E. I. du Pont de Nemours and Company), 1986m, Routine Air Samples and Stack Calculations, Building 773-A, April 30-May 27, 1986, Savannah River Plant, Aiken, South Carolina. [SRDB Ref ID: 108595]
- DuPont (E. I. du Pont de Nemours and Company), 1986n, Routine Air Samples and Stack Calculations, Building 773-A, June 24-July 29, 1986, Savannah River Plant, Aiken, South Carolina. [SRDB Ref ID: 108626]
- DuPont (E. I. du Pont de Nemours and Company), 1986o, Routine Air Samples and Stack Calculations, Building 773-A, October 28-November 25, 1986, Savannah River Plant, Aiken, South Carolina. [SRDB Ref ID: 108620]
- DuPont (E. I. du Pont de Nemours and Company), 1986p, Routine Air Samples and Stack Calculations, Building 773-A, November 25-December 30, 1986, Savannah River Plant, Aiken, South Carolina. [SRDB Ref ID: 108596]
- DuPont (E. I. du Pont de Nemours and Company), 1987a, SRS Dosimetry Quarterly Report for Fourth Quarter 1986, Savannah River Site, Aiken, South Carolina, January 21. [SRDB Ref ID: 50611]

- DuPont (E. I. du Pont de Nemours and Company), 1987b, *Uranium Record Book, 2-3-1986 thru 1-29-1987*, Savannah River Plant, Aiken, South Carolina. [SRDB Ref ID: 49261]
- DuPont (E. I. du Pont de Nemours and Company), 1987c, *U.S. Testing Logbook Uranium Samples* 1985–1987, Savannah River Plant, Aiken, South Carolina. [SRDB Ref ID: 147226]
- DuPont (E. I. du Pont de Nemours and Company), 1987d, *Bioassay Requests and Results 1987*, Savannah River Plant, Aiken, South Carolina. [SRDB Ref ID: 113839]
- DuPont (E. I. du Pont de Nemours and Company), 1988, Symbols and Special Codes, DPSOL 45-205, Rev. 1, Savannah River Site, Aiken, South Carolina, March 23. [SRDB Ref ID: 165752]
- DuPont (E. I. du Pont de Nemours and Company), 1989, *Pu-Am Record Book, 6-25-1986 thru 8-9-1989*, Savannah River Site, Aiken, South Carolina. [SRDB Ref ID: 52022]
- DuPont (E. I. du Pont de Nemours and Company), 1991, *Bioassay Control*, DPSOL 193-211, Rev. 0, Savannah River Plant, Aiken, South Carolina, May 3. [SRDB Ref ID: 45958, p. 44]
- ORAUT (Oak Ridge Associated Universities Team), 2016, *Internal Coworker Dosimetry for the Savannah River Site*, ORAUT-OTIB-0081, Rev. 03, Oak Ridge, Tennessee, December 5. [SRDB Ref ID: 163843]
- ORAUT (Oak Ridge Associated Universities Team), 2017, Exposure History References in SRDB for Former SRS Workers, Oak Ridge, Tennessee. [SRDB Ref ID: 165843]
- WSRC (Westinghouse Savannah River Company), 1990a, Personnel Monitoring Procedures, DPSOL 45-205, Rev. 2, Savannah River Site, Aiken, South Carolina, December 21. [SRDB Ref ID: 165753]
- WSRC (Westinghouse Savannah River Company), *Pu Record Book (U.S. Testing), 1986 to 1990*, Savannah River Plant, Aiken, South Carolina. [SRDB Ref ID: 49639]

ATTACHMENT A TYPES OF FORMS

LIST OF FIGURES

<u>FIGU</u>	<u>RE</u> <u>TITLE</u>	PAGE
A-1	Example Job Plan	38
	Example Special Work Permit	
	Example Special Work Permit – Supplementary Time Sheet	
	Example Work Clearance Permit	
	Confined Space and Vessel Entry Log	

Four types of forms provided in the Job Plan were reviewed to identify workers. Figure A-1 shows the Job Plan form in the 1980s. Workers from all SRS Rolls, including those subcontractor CTWs who were approved to work on specific jobs, were recorded on this form. The job description, job evaluation, and protective clothing requirements were listed. Note that the protective clothing list also included a respirator. SRS added a supplemental page to the Job Plan form in the mid-1980s.

					Rev.	10/84
	JOB PI		Autho	rizati	ons	
Date: 1-2-54 Time:	_	Operating Supv				
		Maint. Supve_				
Responsible Supv:	_	T & T Supv:	7			
Work Group: MR, WT	_	E & I Supv:				
Describe operation, safety precaution, a	and rac	diation and conta	minat	ion co	ntrols	
1 Stain manie later		FA63	enel			
feet strip box an	<u></u>	telling of	uco	n C	lende	
						i
L						
TOO CUAL DAYLOR						
JOB EVALUATION R	Eq" d	1. Lab Coat	TECTI	NE CTO.	HING	Rq'd
procedure? (attach if applicable)	~~	2. Coveralls	01	ne /	(OW)	-21
2. Preplan meeting?	Ves	Shoe Cove	rs			2
3. Procedure Review with Personnel	1/05	4. Rubber Ov	ersho	es-clo	h boots	
4. Will work effect other jobs and/	1	l 5. Gloves: (Rubbe	> C	oth	$\overline{\mathcal{L}}$
or personnel?	is	 Air suppl Safety Be 	ied p	lastic	suit	
5. Does job alter ventilation patterns in building?	اخع	/. Safety Be	lts			
6. Does area require preparation?	100	[8. Cap, hood				
(containment huts, etc?	اسا	9. Respirato	r			V
7. Review evacuation procedures and	~	10.	100000	TORING		
routes with personnel?	\mathcal{A}	Cold				
routes with personnel? 8. Does job and work area meet	-	 Self-moni Monitorin 	toring	perm	tted	
safety standards?	ادي	2. Monitorin	g at :	start (1 Job	X.
9. Rescue plan?	10	3. Continuou	F =00	t-onine	hu 706	
10. Standby man?		4. Intermitt	ent m	onitor	no by	
11. Lockout required?	46	OHP	circ un	JIII COL	mg by	X
12. Fire hazards?	an.	5. TLD Badge	(Beta	a-Gamma	1.	X
13. Building Services?	no	6. TLND Badg	e (Nei	utrons	,	^
14. Refer to Radiation/Contamination		Self-read				
13. Building Services? 14. Refer to Radiation/Contamination Checksheet on reverse side.						
FIRMEN DECIDES		EST	IMATE	EXPOS	URE	
SURVEY RESULTS Exposure rates:		1	-			Total
		Name	1	PR#	Pencil Pending	
10 mrs fl.	- 1	напе		PRF	Reading	EXP.
	$\overline{}$				10	
	- 1	*	÷		-/.v	
			l		10	
					7.5.	
• ,						
					-	
C					[]	
Surveyed By:						
			i			
(over	FFICIAL I	JE ONLY	_			
						- 1

Figure A-1. Example Job Plan (ORAUT 1985b).

The SWP form (Figure A-2) was used to record subcontractor CTW assignment and monitoring as they worked on a specific job. Job description, instructions, and protection clothing requirements were listed on the permit. Note that certain clothing requirements are in the Instructions section and that the Protective Clothing section includes respirators with check boxes for the type.

				_											
		SPECIAL WO	RK I	PE	RMI	r	TIME	800 300	7	73-1	9 1.	· 2-8	5	1-4-8	7.5
_	8	Olda 773-A, Rms C	-07	7	دے ؛	-079 Construction Level Cell No. 1 and supportive									
•	L			10	re	بعا	اوا (دا	1 1	سله	and	30	Abor-	nve_		
							77 + C-079 ▼AT START OF JOB ■INTERMITTENT □ CONTINUOUS								
	5.P	INSTRUCTIONS - MON		NG		1	NI SIARI O			,					
	22	EN MORE THAN ONE RATE IS ATE WHICH RATE WAS USED.		0 0	H SWP,	\vdash									
	EN	TER TIME IN RDZ ON TIME	SHEET			-	111	4.	- 4	1	0.4		(01 1	
		TALTH PHYSICS SHALL BE P			FOR	\vdash	سين		0	<i>ي</i> ــد	1	- may	~ 1	مور د	
	CE	ENSONAL SURVEY IS REQUIRE	ED WHE	EH		\vdash	ugu	·Me	01	44	Rin	4	nak 1	-	gas
		HO PERSONAL OUTER CLOT				ŀ	# L P	ے د	~	سلا		chai	***	supa	n
	×	SPECIAL PROTECTION REQ	UIRED	FC	R CUT	! —	D		0 (7 1	0			0.	el De
	C	TAPE GLOVES-CANVAS BO	OTS TO	0	OVER-		Terra	mme	لما	بالسمة	<i>.</i>	ga in		SWPLE	ck Hey
-		PROVIDE TIMEXEEPER.													
	-	PRE-PLAN MEETING REQUI													
	×	CONTACT HEALTH PHYSICI SURVEY BEFORE STARTING A NEW LOCATION.	FOR WORK	^ 1)	•	F					-				
	c	PROVIDE ASSISTANCE FOR OF PROTECTIVE CLOTHING	THE R	tEX	OVAL	\vdash									
_		GIVE BIO-ASSAY SAMPLE BE	FORE	LE	AVING	_									
	Н	PROTECTIVE CLOTHI	NG					SURE		STANCE	T1 50	HE FOR	BODY OR HANDS	SURVEYED	TIME
	9	CAP		╛		RATI		7,	;	DIANCE	700	he	BODY		AM
	Ĭ			Ⅎ	^	- 0	s mz	1 m	-		+*	ne.	BODY	-	AM PM
	b	SHOE COVERS	_,	4	•		+				+		HANDS	-	AM
٠.,	1	CANVAS BOOTS		1	c				+-		_		BODY		AL
		CANYAS GLOVES		-	В	_	· ·		<u> </u>			PPROVA	HANDS		Pu
	Ι¥	SURGEONS - SHORT RUBBER	-	\exists		DIVE	SION		то д	SHIFT		го	SHIFT	то	SHIFT
		COVERALLE - I PAIR 2 PAIR		-	HEALT	нР	YSICS								
	õ	SUIT RUSSER PLAN		K	OPERA	TION	s								
	·	AIR PAK AIR LINE M		=	207	ST	RUCTION								
	RESP.	ASSAULT MASK		-											
	-	FILM BADGE	- 5	J											
	Ē	PENCILS													
	Г	NAME	DEPT		PAYR	OLL	RATES	IN T	IME RI	CORD	OUT	TOTAL	ESTENT.	SE EXTRAN	A PERSON
	П			Ī				828	1136	122	404				
	L			ı	-		1/3/85	8 m		21.0	412		-		
	١			ı			1/2/85		11:50	1240			\vdash		-
	ŀ			ŀ	-		1/3/89	8120			чЧ ра 409			-	+-
							1-4	821			408				
				ľ			1-3-85	320			409				
	L			ı				જ હ્યા			408				
							1-3-83	821	_		900		+		
	1.0						y - 6y6	0661	1		UVH		1		

Figure A-2. Example Special Work Permit (ORAUT 1985b).

Supplementary Time Sheets (Figure A-3) were used to log in additional workers for the SWP. It was associated with the SWP through the SWP number.

		SPECIAL		PERMIT -	SUPPL	EMI		T IIM	E SUEE				
WP NO.		REGULAR	TIME				DATE			TIMES	HEET NO).	
EPARTM	ENT(S)	EXTENDED		BLC	5. NO.	PN	LOCATI	ON		l			
OB DESC	RIPTION												
	RATE	EXPOS	JRE	DISTANCE		ין	OR 250	50 mrem	BODY OR HANDS	SUR	EYED BY	_	IME
Ε		;	- !	DISTANCE					BODY				
		-:	- ;						BODY				
F		+	- 			_			H ANDS BODY	+		 	
_ G						-			HANDS BODY	+		-	
н	<u> </u>	1		Tarri base officers	Y** -104		-		HANDS				
			PAYROLL	RATES			RECOR	·	TOTAL	OR A	TED EXP	TION	REA
	NAME	DEPT.	NUMBER	USED	IN	001	IN	OUT	TIME	mrod	mrem	μсн³	п
				1/4/85	8'8m			1					
				1/4/85	8. B.W	`					į		
				/ "									
								T					
											1		
				· · ·		_							
								-					
								-			1		\vdash
									 	_		-	_
							+	1	t				
								i	 				\vdash
							+	-	1				-
							+	-		-			
							-+	 			_		
					 		+	 					
					 						_	\vdash	-
		-		-			+	-				\vdash	
			1		-			+	ļ		-	\vdash	-
		_		 			_	+	<u> </u>		<u> </u>	\vdash	
								-	-		-		
				+				+		<u> </u>	_		\vdash
									<u> </u>	1 2	<u> </u>		_
				-							<u> </u>		
		1						<u> </u>					
		ı	ľ					_					

Figure A-3. Example Special Work Permit – Supplementary Time Sheet (ORAUT 1985b).

A Work Clearance Permit (Figure A-4) was used with some Job Plans. The permit provided detail on the safety requirements of the specific job and a written authorization to begin work. This form was often used along with the Job Plan form, but at times SRS appears to have used this form as the only controlling form for a task. These forms were also used for non-radiological work.

OSR 20-103		WORK CLEAR	RANCE PERMI	т		
SAFETY MANUAL	The Work Clea specific jobs Item 32 descri	arance Permit provides de and a written authorizatio ibes its use)	n to begin work. (So	quirements of afety Manual		FETY ANALYSIS EQUIREMENTS
23	Vessel Entry (/					(O) 8, 15
®		ame (Use this Form)				1, 5, 7, 15
26		quipment Near Overhead P		is Form)), 10, 11, 12, 13, 14, 15
27		Structure Alteration (Use t			1, 5, 7, 8	
27		nt Roadway Clearance (U	se this Form)		1, 14, 15	
	Other					
PERMIT TO DO THE FOL	LOWING WORK	and Br	um as	Regund	- h	reld Pipe
Cos	rosection	on line	s in	C017-	C07	9.
		SAFETY ANALYS	SIS REQUIREMENTS	3		
1. Area Roped Of	and Posted with Wa	rning Signs 🔲 9. E&I R	Representative Prese	nt		AL PROTECTIVE T (SPECIFY TYPE)
2. Standby Fire E	•	_				
3. Fireproof Curto	iins	🔲 11. Elect	rical Grounding	.		atory Protection
🔲 4. Plastic Hut (Se		erial) 🔲 12. 20' C	learance from Electr	ic Lines		Face Protection
∑5. Testing as Indi			onducting Tag Line	•	_	tive Clothing
6. Lines Drained		🔲 14. Signa			A	5. Kegured
7. Lock, Tag and		15. Other	Special Requiremen	ts		
8. Power Source D)eenergi zed					
		FREQUENCY	INITIAL RI	ESULT		CING SUPERVISOR(S)
O _{sts} D _{oxy}		0 + 0 1		·	IN C	HARGE OF WORK
PEOURED LEXP	losibility	Priant To Jo	ź			
U Hea	Ith Physics Monitorin	K CARYES				
LE OTH	CUSTODIAN	MAINTENANCE	EAI	TAT		HEALTH PHYSICS -
APPROVALS	COSTOSIAN	1//1	1/14	1/1	1	,
(ENTER NA	POWER	PATROL	SECURITY	PROJECT		FIRE PROTECTION
WHEN APPROVAL NOT REQUIRED)		11/1	1110	1,000		1/1/1
NOT REQUIRED!	N/A	NIT	NIT	- $ NII$		NIF
	ELOW IF THEY CO	ORKING ON THIS ASSIGN NCUR THAT THE SAFET	MENT SHALL READ Y REQUIREMENTS	THIS ANALYSIS	AND INIT	IAL
NAME/DEPARTM	ENT	NAME/DEPARTMENT	NAME/DE	PARTMENT	N AI	ME/DEPARTMENT
	ϱ					
			 			
	' `					
		WORK CLEARAN	CE AUTHORIZA	ATION	WOR	K REQUEST NUMBER
RENEWAL					,	
FREQUENCY						
SHIFT						
. / 1						
OAILY						
DAILY						
OAILY						
OAILY						
OTHER		ARANCE PERMITOMUS		,,,,		

Figure A-4. Example Work Clearance Permit (ORAUT 1985b).

The Confined Space and Vessel Entry Log was used with tasks that required confined space entry. The first page provided reason, work description and instructions, entry preparation, protective equipment, preventive measures, and approvals for entry of confined space. The second page (Figure A-5), was used to log entry of workers.




Figure A-5. Confined Space and Vessel Entry Log (ORAUT 1985b).

ATTACHMENT B JOB DESCRIPTIONS

LIST OF TABLES

<u>TABLE</u>	<u>TITLE</u> PA	\GE
B-1	Descriptions of jobs by selected CTW	44
	Monitoring data for subcontractors identified on Job Plans	

Tables B-1 and B-2 document the findings from review of the Job Plans, workplace monitoring, and worker bioassay data associated with the 133 distinct subcontractor CTW-job pairings and their bioassay data.

Table B-1 provides descriptive data for each Job Plan. The table lists the date of the Job Plan, the craft of subcontractor CTW, and a description of the task to be done. Job Plans were numbered in date order. Table B-2 provides, in the same date order, workplace conditions, respiratory requirements, and accounting of bioassay results for subcontractor CTW matched to the Job Plan. A subcontractor CTW was marked as being sampled for a particular radionuclide if the sampling time difference was less than or equal to the frequency for the radionuclide for Building 773-A in DuPont (1971). SRS HP procedures were used uniformly across SRS during the time of this evaluation. Therefore, workers on routine bioassay were sampled in the area assigned at the time the bioassay was requested. Additionally, subcontractor CTWs might have been sampled in relation to work in other areas. Certain workers might have worked in other areas at SRS during the same year they worked under a Job Plan or permit at Building 773-A. Some bioassays might have been a result of that work and unrelated to the plans and permits for Building 773-A, but results of that bioassay sampling might still bound intakes from work in Building 773-A.

Table B-1. Descriptions of jobs by selected CTW.

No.	Craft	Job Plan Date	Task
1	Pipefitter	01/04/1980	Cut pipe (liquid) in Co-60 cell
2	Sheet Metal	07/15/1980	Remove glovebox from B-147
3	Laborer	07/15/1980	Remove glovebox from B-147
4	Pipefitter	02/16/1981	Install HLD in B-005
5	Construction	03/05/1981	Remove/replace contaminated exhaust duct at CPF
6	Pipefitter	03/05/1981	Remove/replace contaminated exhaust duct at CPF
7	Sheet Metal	03/05/1981	Remove/replace contaminated exhaust duct at CPF
8	Construction	03/05/1981	Remove/replace contaminated exhaust duct at CPF
9	Heavy Equipment	03/05/1981	Remove/replace contaminated exhaust duct at CPF
	Operator		
10	Pipefitter	03/05/1981	Remove/replace contaminated exhaust duct at CPF
11	Construction	03/05/1981	Remove/replace contaminated exhaust duct at CPF
12	Ironworker	03/05/1981	Remove/replace contaminated exhaust duct at CPF
13	Construction	03/05/1981	Remove/replace contaminated exhaust duct at CPF
14	Pipefitter	03/05/1981	Remove/replace contaminated exhaust duct at CPF
15	Pipefitter	04/20/1981	Install HLD in B-005
16	Pipefitter	04/20/1981	Install HLD in B-005 (tritium worker)
17	Construction	09/24/1981	Remove, cut scaffolding in B-005
18	Construction	11/03/1981	Clean up tent in from of cells 10-12.
19	Heavy Equipment	11/18/1981	Install window frames in cells 10-12
	Operator		
20	Concrete Worker	02/18/1982	Pour concrete around cells 10-12
21	Concrete Worker	02/18/1982	Pour concrete around cells 10-12
22	Concrete Worker	02/22/1982	Pour concrete around cells 10-12
23	Construction	02/26/1982	Pour concrete around cells 10-12
24	Pipefitter	08/25/1982	Connect AD&D OGE line to header in trench
25	Pipefitter	08/25/1982	Connect AD&D OGE line to header in trench
26	Electrician	03/11/1983	Install electrical conduit for Cell 11 in F-091
27	Pipefitter	03/16/1983	Entry to area to mark layout for drain line work (C-005)
28	Pipefitter	03/16/1983	Entry to area to mark layout for drain line work (C-005)
29	Pipefitter	03/29/1983	Construction layout for future pipe cuts
30	Pipefitter	03/29/1983	Construction layout for future pipe cuts

No.	Craft	Job Plan Date	Task
31	Painter	07/30/1983	Paint floors in E-001, E-002, E-004, and E-008
32	Painter	07/30/1983	Paint floors in E-001, E-002, E-004 and E-008
33	Iron Worker	08/09/1983	Tie filter housing into C-059 exhaust (tritium worker)
34	Sheet Metal	09/14/1983	Line break, C-005
35	Painter	09/16/1983	Painting in HLC (E-043, E-076)
36	Painter	09/16/1983	Painting in HLC (E-043, E-076) (H3 worker)
37	Carpenter	10/06/1983	Install temporary line in C-077
38	Ironworker	10/27/1983	Disassembly of airlock in C-077
39	Construction	10/27/1983	Disassembly of airlock in C-077
40	Ironworker	10/27/1983	Disassembly of airlock in C-077
41	Sheet Metal	11/01/1983	Construct liner in ILC
42	Pipefitter	11/02/1983	Remove tank cells and evaporator in ILC
43	Millwright	11/14/1983	Remove polyvinylchloride tenting associated with ILC
44	Pipefitter	11/22/1983	Connect decon line to cell service over TFF (F-091)
45	Construction	11/29/1983	General work in ILC (tritium worker)
46	Millwright	02/20/1984	Install walls and electrical service for Office E-064
47	Carpenter	03/17/1984	Erect scaffolding in E Wing high bay area
48	Carpenter	03/17/1984	Erect scaffolding in E Wing high bay area
49	Carpenter	03/17/1984	Erect scaffolding in E Wing high bay area
50	Electrician	03/19/1984	Replace bus on HLC crane (E-055)
51	Electrician	03/19/1984	Replace bus on HLC crane (E-055)
52	Electrician	03/19/1984	Replace bus on HLC crane (E-055)
53	Electrician	03/19/1984	Replace bus on HLC crane (E-055)
54	Carpenter	03/19/1984	Replace bus on HLC crane (E-055) (tritium worker)
55	Electrician	03/19/1984	Replace bus on HLC crane (E-055)
56	Electrician	03/19/1984	Replace bus on HLC crane (E-055)
57	Electrician	03/20/1984	Replace bus on HLC crane (E-055)
58	Electrician	03/20/1984	Replace bus on HLC crane (E-055)
59	Painter	03/20/1984	Paint HLC crane (E-055)
60	Electrician	03/26/1984	Replace bus on HLC crane (E-055)
61	Painter	03/30/1984	Paint HLC crane (E-055)
62	Pipefitter	04/17/1984	Remove two vacuum lines from CPF cell #1
63	Painter	04/26/1984	Spray inside glovebox with window spray to dampen surface
64	Laborer	05/10/1984	Run cable trays and cable in F-102 to F-091
65	Radiographer	05/18/1984	X-ray pipe welds, C-005
66	Radiographer	05/18/1984	X-ray pipe welds, C-005 (tritium worker)
67	Electrician	05/30/1984	Cut holes in walls of E-072; E-073 and E-075
68	Electrician	05/30/1984	Cut holes in walls of E-072; E-073 and E-075
69	Electrician	09/04/1984	Replace intermediate level cell #1 in C-077 and C-079
70	Millwright	10/15/1984	Replace intermediate level cell #1 in C-077 and C-079
71	Millwright	10/29/1984	Replace intermediate level cell #1 in C-077 and C-079
72	Pipefitter	12/17/1984	Replace intermediate level cell #1 in C-077 and C-079
73	Boilermaker	12/26/1984	Replace intermediate level cell #1 in C-077 and C-079
74	Boilermaker	12/26/1984	Replace intermediate level cell #1 in C-077 and C-079
75	Boilermaker	01/02/1985	Replace intermediate level cell #1 in C-077 and C-079
76	Pipefitter	01/02/1985	Replace intermediate level cell #1 in C-077 and C-079
77	Electrician	01/18/1985	Check-out fan motors for MCC 5 & 5E start-up, rooms B-031 & B-001
78	Electrician	01/18/1985	Check-out fan motors for MCC 5 & 5E start-up, rooms B-031 & B-001
79	Electrician	01/18/1985	Check-out fan motors for MCC 5 & 5E start-up, rooms B-031 & B-001

No.	Craft	Job Plan Date	Task
80	Boilermaker	03/11/1985	Replace intermediate level cell #1 in C-077 and C-079
81	Electrician	03/18/1985	Replace intermediate level cell #1 in C-077 and C-079
82	Painter	03/29/1985	Paint and repair six rooms in E Wing
83	Painter	03/29/1985	Paint and repair six rooms in E Wing (loaned from C area)
84	Construction	04/14/1985	Work on MCC 21E & 22E
85	Electrician	04/14/1985	Install HVAC systems on D Wing, E Wing roofs
86	Pipefitter	04/14/1985	Install HVAC systems on D Wing, E Wing roofs
87	Pipefitter	04/14/1985	Install HVAC systems on D Wing, E Wing roofs
88	Pipefitter	07/01/1985	Supply process water line to core 3 in. holes for new HLD line
89	Pipefitter	07/16/1985	Work on B-111 high level drain
90	Carpenter	07/24/1985	Remove piping from around TFF
91	Pipefitter	07/24/1985	Remove piping from around TFF
92	Construction	07/25/1985	Remove existing ladder to north E Wing roof, install stairway
			(tritium worker)
93	Ironworker	07/28/1985	Remove gloveboxes D, E, and G
94	Carpenter	07/29/1985	Work on high-level drain in B-105, B-111, and B-165
95	Pipefitter	07/29/1985	Work on high-level drain in B-105, B-111, and B-165
96	Millwright	08/08/1985	Remove TFF tubes
97	Carpenter	08/20/1985	Construct platform in F-091
98	Ironworker	08/21/1985	Remove duct from tent and place in bag (F-091, F-092)
99	Carpenter	08/22/1985	Install catch pan for core drilling in C-005
100	Carpenter	08/22/1985	Install catch pan for core drilling in C-005
101	Carpenter	08/26/1985	Remove tubing from on high-level drain in C-135/C-139
102	Carpenter	08/28/1985	Remove aux. vent duct from TFF
103	Laborer	08/28/1985	Remove aux. vent duct from TFF
104	Laborer	08/30/1985	Relocated scaffolding in C-005; core drill for C-135/C-139
105	Laborer	08/30/1985	Relocated scaffolding in C-005; core drill for C-135/C-139
106	Boilermaker	09/05/1985	Replace intermediate level cell #1 in C-077 and C-079
107	Pipefitter	09/06/1985	Break process water line going to HL flush, C-005
108	Ironworker	09/13/1985	Cut away iron work at north wall
109	Boilermaker	09/16/1985	Replace intermediate level cell #1 in C-077 and C-079
110	Laborer	10/11/1985	Remove materials, excess waste in B-005
111	Pipefitter	10/23/1985	Replace intermediate level cell #1 in C-077 and C-079
112	Electrician	10/23/1985	Replace intermediate level cell #1 in C-077 and C-079
113	Millwright	10/23/1985	Replace intermediate level cell #1 in C-077 and C-079
114	Electrician	11/04/1985	Replace intermediate level cell #1 in C-077 and C-079
115	Boilermaker	11/07/1985	Replace intermediate level cell #1 in C-077 and C-079
116	Pipefitter	11/25/1985	Remove and cut pipe in cell A, TFF
117	Pipefitter	12/02/1985	Replace intermediate level cell #1 in C-077 and C-079
118	Electrician	01/07/1986	Connect HLD in C-077 (tritium worker)
119	Pipefitter	01/07/1986	Connect HLD in C-077
120	Pipefitter	03/13/1986	Connect HLD in C-077
121	Driver	04/03/1986	Associated with work at the TFF
122	Ironworker	05/12/1986	Remove metal from F-091 catwalk
123	Boilermaker	07/14/1986	Cut TFF line to water tanks for F-091
124	??????	07/14/1986	Cut TFF line to water tanks for F-091
125	Pipefitter	11/13/1986	Drill holes in concrete support columns; install hangers (B-005,
4.5.	D. 600	44/2-11	C-005)
126	Pipefitter	11/25/1986	Enter B-005 to take measurements for breathing air line
127	Pipefitter	11/25/1986	Enter B-005 to take measurements for breathing air line
128	Electrician	11/26/1986	Drill holes in concrete support columns; install hangers (B-005,
			C-005)

Document No. ORAUT-RPRT-0083	Revision No. 00	Effective Date: 06/27/2017	Page 47 of 51

No.	Craft	Job Plan Date	Task
129	Pipefitter	12/01/1986	Work on breathing airline in C-005
130	Carpenter	12/04/1986	Fabrication of entry room to C-005
131	Carpenter	12/08/1986	Fabrication of entry room to C-005
132	Pipefitter	12/09/1986	Drill holes in concrete support columns; install hangers (B-005,
			C-005)
133	Radiographer	12/15/1986	X-ray welds in C-005

1 Table B-2. Monitoring data for subcontractors identified on Job Plans. (Areas where samples were collected are shown in parentheses).^a

				Fission product				
	Job plan	Respirator	α air concentration	air concentration			Fission	
No.	date	required	(10 ⁻¹² µCi/cm ³)	(10 ⁻¹² µCi/cm ³)	HPb	Plutonium	products	In vivo
1	01/04/1980	Yes	Not available	Not applicable	С	05/01/1983 (A) ^c	10/10/1980 (M) ^c	None
2	07/15/1980	Yes	Not applicable	Not applicable	С	10/15/1980 ^d	None	None
3	07/15/1980	Yes	Not applicable	Not applicable	I	10/15/1980 ^d	None	None
4	02/16/1981	No	<1.0	<1.0	I	01/31/1984 (A)	01/14/1982 (L) ^c	05/04/1981
5	03/05/1981	Yes	<1.0	<1.0	I	12/18/1981 (C)	12/18/81 (C)	None
6	03/05/1981	Yes	<1.0	<1.0	ı	12/18/1981 ^d	03/16/1981 (A)	05/14/1981
7	03/05/1981	Yes	<1.0	<1.0	I	12/18/1981 ^d	06/01/1981 (F)	None
8	03/05/1981	Yes	<1.0	<1.0	ı	12/18/1981 ^d	06/01/1981 ^d	None
9	03/05/1981	Yes	<1.0	<1.0	ı	12/18/1981 ^d	06/01/1981 ^d	None
10	03/05/1981	Yes	<1.0	<1.0	ı	12/18/1981 ^d	06/01/1981 ^d	None
11	03/05/1981	Yes	<1.0	<1.0	ı	12/18/1981 ^d	06/01/1981 ^d	None
12	03/05/1981	Yes	<1.0	<1.0	ı	12/18/1981 ^d	05/07/1982 (A)	None
13	03/05/1981	Yes	<1.0	<1.0	ı	12/18/1981 ^d	06/1/1981 ^d	None
14	03/05/1981	Yes	<1.0	<1.0	ı	09/03/1982 (A)	09/18/1981 (A)c	05/12/1981
15	04/20/1981	Yes	2.4 ^e	<1.0	I	05/01/1983 (A)°	05/19/1982 (A)c	05/13/1981
16	04/20/1981	Yes	2.4e	<1.0	ı	05/01/1983 (A)d	05/19/1982 (A)d	10/25/1982
17	09/24/1981	Yes	<1.0	<1.0	S	08/09/1983(L) ^c	08/19/1982 (A)c	None
18	11/03/1981	Yes	<1.0	<1.0	ı	08/23/1982 (A)c	08/23/1982 (A)c	None
19	11/18/1981	Yes	<1.0	<1.0	ı	01/29/1982 (CS)	01/28/1982 (A)	None
20	02/18/1982	Yes	<1.0	<1.0	ı	01/12/1983 (L)	01/12/1983 (L) ^c	None
21	02/18/1982	Yes	<1.0	<1.0	ı	01/12/1983 (L)d	03/29/1982 (C) ^c	None
22	02/22/1982	Yes	<1.0	<1.0	I	01/12/1983 (L)d	03/29/1982 (A)c	None
23	02/26/1982	Yes	<1.0	<1.0	I	08/09/1983 (L)°	08/19/1982 (A)c	None
24	08/25/1982	Yes	<1.0	<1.0	С	08/29/1984 (M)°	08/29/1984 (M) ^c	None
25	08/25/1982	Yes	<1.0	<1.0	С	08/29/1984 ^d	05/09/1983(A)d	None
26	03/11/1983	Yes	<1.0	<1.0	ı	11/12/1983 (A)d	08/30/1983 ^d	11/30/1985
27	03/16/1983	No	<1.0	<1.0	С	08/24/1983 ^d	05/09/1983 (A)d	None
28	03/16/1983	No	<1.0	<1.0	С	08/24/1983 ^d	05/09/1983 (A)c	None
29	03/29/1983	No	<1.0	<1.0	С	05/17/1985 (F) ^c	05/05/1983 (H)°	None
30	03/29/1983	No	<1.0	<1.0	С	05/17/1985 (F)d	05/05/1983 (H) ^d	None
31	07/30/1983	Yes	<1.0	<1.0	ı	None	12/31/1983d	None
32	07/30/1983	Yes	<1.0	<1.0	ı	None	12/31/1983 (A) ^c	None
33	08/09/1983	Yes	<1.0	<1.0	С	None	None	None
34	09/14/1983	Yes	<1.0	<1.0	S	None	10/12/1983 (C)	None

No.	Job plan date	Respirator required	α air concentration (10 ⁻¹² μCi/cm³)	Fission product air concentration (10 ⁻¹² μCi/cm³)	HP ^b	Plutonium	Fission products	In vivo
35	09/16/1983	Yes	<1.0	<1.0	I	11/17/1983 ^d	09/22/1983 (A)	None
36	09/16/1983	Yes	<1.0	<1.0	1	11/17/1983 ^d	09/22/1983 ^d	None
37	10/06/1983	Yes	<1.0	<1.0	С	01/11/1985 ^d	09/24/1984 (A)d	None
38	10/27/1983	Yes	10.3 ^e	<1.0	С	01/11/1985 ^d	08/08/1984 ^d	None
39	10/27/1983	Yes	10.3 ^e	<1.0	С	08/08/1984 (A)c	08/08/1984 (A) ^c	None
40	10/27/1983	Yes	10.3 ^e	<1.0	С	08/08/1984 ^d	08/08/1984 ^d	None
41	11/01/1983	Yes	<1.0	<1.0	С	02/03/1984 (C)	04/04/1983 ^d	None
42	11/02/1983	Yes	<1.0	<1.0	С	05/11/1984 (A)c	05/11/1984 (A)°	None
43	11/14/1983	Yes	<1.0	<1.0	ı	02/14/1984 (H)	02/14/1984 (H)	None
44	11/22/1983	No	<1.0	<1.0	ı	02/01/1985 (A)c	12/27/1984 (A) ^c	None
45	11/29/1983	No	1	<1.0	ı	None	None	None
46	02/20/1984	No	<1.0	<1.0	ı	03/21/1984 (F) ^c	03/21/1984 (F) ^c	None
47	03/17/1984	Yes	<1.0	2.9	ı	11/13/1985 (F) ^c	11/7/1984 (M) ^c	None
48	03/17/1984	Yes	<1.0	2.9	I	11/13/1985 ^d	09/24/1984 (A)d	None
49	03/17/1984	Yes	<1.0	2.9	I	08/13/1987 (F)	09/24/1984 (A)c	None
50	03/19/1984	No	<1.0	<1.0	I	03/06/1986 (A)c	03/23/1984 (A)c	None
51	03/19/1984	No	<1.0	<1.0	I	03/06/1986 ^d	03/23/1984 ^d	None
52	03/19/1984	No	<1.0	<1.0	I	04/23/1984 (A)d	04/23/1984 (A)d	None
53	03/19/1984	No	<1.0	<1.0	I	04/23/1984 ^d	07/16/1984 (A)	None
54	03/19/1984	No	<1.0	<1.0	I	04/03/1985 (A)c	04/06/1984 (P)	None
55	03/19/1984	No	<1.0	<1.0	I	04/03/1985 (A)c	09/16/1984 (C)	None
56	03/19/1984	No	<1.0	<1.0	I	04/03/1985 ^d	04/06/1984 ^d	None
57	03/20/1984	No	<1.0	<1.0	I	04/23/1984 (A)	04/23/1984 (A)	10/14/1985
58	03/20/1984	No	<1.0	<1.0	I	04/23/1984 ^d	07/16/1984 (A)d	None
59	03/20/1984	Yes	<1.0	<1.0	I	08/14/1984 (C)	11/26/1984 (C)	None
60	03/26/1984	No	<1.0	<1.0	I	10/04/1984 (A)	10/04/1984 (A)	None
61	03/30/1984	Yes	<1.0	<1.0	I	08/14/1984 ^d	11/26/1984 ^d	None
62	04/17/1984	Yes	<1.0	<1.0	С	05/20/1984 (A)	05/20/1984 (A)c	None
63	04/26/1984	Yes	<1.0	<1.0	С	01/07/1985 (G)°	01/07/1985 (G)°	None
64	05/10/1984	No	<1.0	<1.0	S	08/08/1984 (A) ^c	08/08/1984 (A) ^c	11/04/1986
65	05/18/1984	Yes	<1.0	<1.0	С	05/30/1984 (CS) ^c	05/30/1984 (CS)°	None
66	05/18/1984	Yes	<1.0	<1.0	С	05/30/1984 ^d	05/30/1984 ^d	None
67	05/30/1984	Yes	<1.0	<1.0	ı	None	None	None
68	05/30/1984	Yes	<1.0	<1.0	ı	None	None	None
69	09/04/1984	No	<1.0	<1.0	S	None	06/14/1985 (A)d	None

No.	Job plan date	Respirator required	α air concentration (10 ⁻¹² μCi/cm ³)	Fission product air concentration (10 ⁻¹² μCi/cm ³)	HP ^b	Plutonium	Fission products	In vivo
70	10/15/1984	No	<1.0	<1.0	S	04/29/1985 (A)	04/29/1985 (A)c	01/17/1987
71	10/29/1984	No	<1.0	<1.0	S	04/29/1985 ^d	04/29/1985 ^d	None
72	12/17/1984	No	<1.0	<1.0	S	None	None	None
73	12/26/1984	No	<1.0	<1.0	S	06/20/1986 (CS)	None	None
74	12/26/1984	No	<1.0	<1.0	S	06/20/1986 ^d	None	None
75	01/02/1985	No	<1.0	<1.0	S	06/20/1986 ^d	06/20/1986 (CS)	None
76	01/02/1985	No	<1.0	<1.0	S	06/20/1986 ^d	01/15/1986 (A)°	11/03/1987
77	01/18/1985	Yes	<1.0	<1.0	I	04/11/1985 (A)	09/11/1986 ^d	08/15/1987
78	01/18/1985	Yes	<1.0	<1.0	I	04/11/1985 ^d	09/11/1986 (CS)	None
79	01/18/1985	Yes	<1.0	<1.0	ı	05/08/1986 (F)c	05/19/1985 (A)c	01/27/1986
80	03/11/1985	No	<1.0	<1.0	I	11/06/1985	None	None
81	03/18/1985	No	<1.0	<1.0	ı	11/06/1985	None	None
82	03/29/1985	No	<1.0	<1.0	I	04/05/1985 (F) ^c	03/18/1986 (F) ^c	01/27/1988
83	03/29/1985	No	<1.0	<1.0	ı	None	None	None
84	04/14/1985	No	<1.0	<1.0	I	None	None	None
85	04/14/1985	No	<1.0	<1.0	ı	None	None	None
86	04/14/1985	No	<1.0	<1.0	ı	None	None	None
87	04/14/1985	No	<1.0	<1.0	ı	None	None	None
88	07/01/1985	Yes	<1.0	<1.0	ı	05/06/1988 (CS)	None	09/10/1987
89	07/16/1985	Yes	<1.0	<1.0	С	05/15/1987 (A)c	04/21/1986 (A)c	None
90	07/24/1985	Yes	<1.0	<1.0	ı	10/25/1985 (H)	10/25/1985 (H)	None
91	07/24/1985	Yes	<1.0	<1.0	ı	10/25/1985 ^d	10/25/1985 ^d	None
92	07/25/1985	No	<1.0	<1.0	ı	None	12/09/1985 ^d	08/26/1987
93	07/28/1985	Yes	<1.0	<1.0	С	10/28/1985 (M)d	12/09/1985 (C)	None
94	07/29/1985	Yes	<1.0	<1.0	ı	02/26/1986 (F) ^c	09/20/1985 (A)	02/25/1986
95	07/29/1985	Yes	<1.0	<1.0	ı	02/26/1986 ^d	01/26/1986 (A)c	None
96	08/08/1985	Yes	<1.0	<1.0	ı	04/16/1987 (C) ^c	05/13/1986 (C) ^c	06/17/1987
97	08/20/1985	No	<1.0	<1.0	S	04/16/1987 (A)c	04/04/1986 (A)c	None
98	08/21/1985	Yes	<1.0	<1.0	I	12/20/1989 (CS)	None	None
99	08/22/1985	Yes	<1.0	<1.0	ı	04/21/1988 (F)	04/04/1986 (A)c	01/24/1987
100	08/22/1985	Yes	<1.0	<1.0	I	04/21/1988 ^d	04/04/1986 ^d	None
101	08/26/1985	Yes	<1.0	<1.0	С	12/09/1987 (F)	12/12/1985 (A) ^c	12/23/1987
102	08/28/1985	Yes	<1.0	<1.0	С	10/25/1985 (H)°	10/25/1985 (H)°	08/08/1987
103	08/28/1985	Yes	<1.0	<1.0	С	10/25/1985 ^d	10/25/1985 ^d	11/01/1987
104	08/30/1985	Yes	<1.0	<1.0	С	01/21/1987 (G)	02/25/1986 (F)°	07/25/1987

No.	Job plan date	Respirator required	α air concentration (10 ⁻¹² μCi/cm³)	Fission product air concentration (10 ⁻¹² µCi/cm³)	HP ^b	Plutonium	Fission products	In vivo
105	08/30/1985	Yes	(10 μCi/ciii) <1.0	<1.0	С	07/26/1988 (L)	02/25/1986 ^d	07/22/1987
106	09/05/1985	No	<1.0	<1.0	ī	11/14/1987 ^d	None	None
107	09/06/1985	Yes	<1.0	<1.0	i	None	04/15/1986 (A)°	None
108	09/13/1985	Yes	<1.0	<1.0	i	11/25/1987 (H) ^c	03/06/1986 (H)°	03/03/1988
109	09/16/1985	No	<1.0	<1.0	i	01/29/1986 ^d	None	None
110	10/11/1985	Yes	<1.0	<1.0	S	12/09/1987 (F) ^d	12/12/1985 (A) ^d	None
111	10/23/1985	No	<1.0	<1.0	ī	01/29/1986 ^d	12/18/1985 (A)	None
112	10/23/1985	No	<1.0	<1.0	i	01/29/1986 ^d	07/09/1986 (K)	None
113	10/23/1985	No	<1.0	<1.0	i	10/10/1988 (H)	01/15/1986 ^d	09/03/1988
114	11/04/1985	No	<1.0	<1.0	i	02/09/1986 ^d	None	02/29/1988
115	11/07/1985	No	<1.0	<1.0	i	02/09/1986 (F)	None	None
116	11/25/1985	Yes	<1.0	<1.0	C	01/17/1986 (A)	None	None
117	12/02/1985	No	<1.0	<1.0	ī	08/15/1986 (A)°	08/15/1986 (A)	None
118	01/07/1986	Yes	<1.0	<1.0	C	04/03/1986 (A)°	04/03/1986 (A)°	None
119	01/07/1986	Yes	<1.0	<1.0	C	04/03/1986 (A)d	04/03/1986 (A) ^d	None
120	03/13/1986	Yes	<1.0	<1.0	C	08/15/1986 (A)°	08/15/1986 (A)	07/21/1987
121	04/03/1986	Yes	<1.0	<1.0	C	None	None	06/07/1988
122	05/12/1986	Yes	<1.0	<1.0	ī	06/10/1987 (A)	06/10/1986 (A)	06/01/1988
123	07/14/1986	Yes	<1.0	<1.0	i	08/15/1986 (F)	08/15/1986 (F)	None
124	07/14/1986	Yes	<1.0	<1.0	i	09/26/1986 (A)	09/26/1986 (A)	None
125	11/13/1986	Yes	<1.0	<1.0	ı	08/27/1987 (H)	08/27/1987 (H)	06/01/1987
126	11/25/1986	Yes	<1.0	<1.0	ı	08/10/1987 (A)°	08/15/1987 (A)°	09/14/1987
127	11/25/1986	Yes	<1.0	<1.0	ı	08/10/1987d	08/15/1987d	02/24/1988
128	11/26/1986	Yes	<1.0	<1.0	ı	10/23/1989 (A)	None	12/04/1989
129	12/01/1986	Yes	<1.0	<1.0	ı	08/10/1987 ^d	02/25/1987 (H)	None
130	12/04/1986	Yes	2.3e	<1.0	ı	04/16/1987 (H)	04/16/1987 (H)	01/19/1988
131	12/08/1986	Yes	2.8e	<1.0	I	04/16/1987d	04/09/1987 (A)	09/16/1987
132	12/09/1986	Yes	1.9 ^e	<1.0	I	05/22/1990 (K)	None	09/12/1988
133	12/15/1986	Yes	25.5e	<1.0	I	06/25/1987 (H)°	06/25/1987 (H) ^c	07/01/1987

a. Certain workers might have worked in other areas at SRS during the same year as they worked under a Job Plan or permit at Building 773-A. Some bioassays might have been a result of that work and unrelated to the plans and permits for Building 773-A.

<sup>b. HP monitoring: S = start of job, I = intermittent, C = continuous.
c. Routine bioassay sample.</sup>

Result from another coworker on same job.

Respiratory protection used.