#### **Energy Employees Occupational Illness Compensation Program Act**



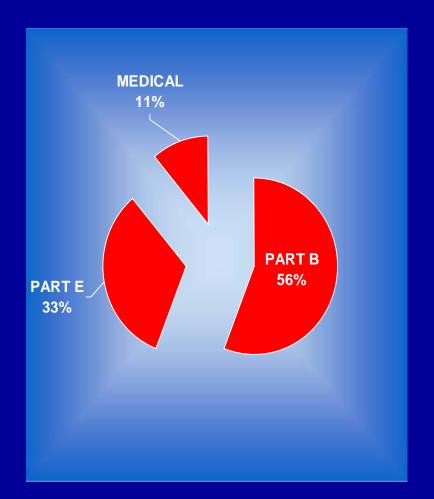
#### NIOSH Advisory Board Presentation St. Louis, Missouri May 2011

# **Enactment of EEOICPA**

- Enacted October 2000
  - Part B, mandatory federal entitlement, by DOL
  - Part D, state workers comp. assistance, by DOE
- Amendments October 2004
  - Abolished Part D, created federal Part E, transferred to DOL
- 143,870 cases filed, over \$7 billion total compensation paid to date
- Agencies: Labor, Energy, HHS, Justice
- DOL locations
  - DC, Jacksonville, Cleveland, Denver, and Seattle

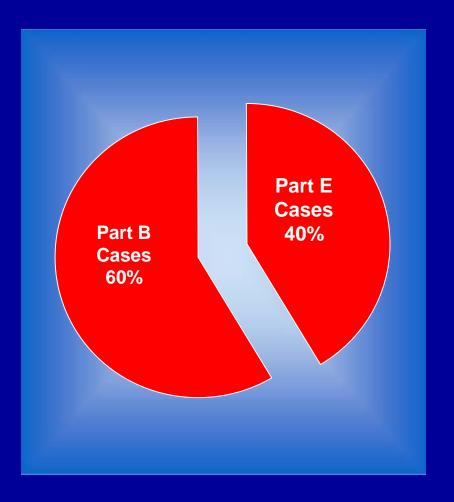
### **EEOICPA COMPENSATION**

- \$7 Billion Total Compensation
- \$3.93 Billion Part B
- \$2.32 Billion Part E
- \$784 Million Medical



### PAID CASES UNDER THE EEOICPA

- 69,741 Payees in 51,464 Part B and E Cases
- 47,856 Part B Payees in 30,895 Cases
- 21,885 Part E Payees in 20,569 Cases



# **Employee Eligibility**

Employed By	Part B	Part E
DOE Contractors and Subcontractors	Yes	Yes
DOE Federal Employees	Yes	No
AWE Employees	Yes	No
Beryllium Vendors	Yes	No
RECA	Yes	Yes

# **Covered Conditions**

Condition	Part B	Part E
CBD	Yes	Yes
Beryllium Sensitivity	Medical Monitoring Only	Yes
Chronic Silicosis	Yes	Yes
Cancer	Yes	Yes
Any condition related to toxic exposure	No	Yes

# **Survivor Definition**

Туре	Part B	Part E
Spouse at time of death	Yes	Yes
Children - under age 18; under age 23 if full-time student; or any age if medically incapable of self- support	Yes	Yes
Adult Children	Yes	No



Part B	Part E	
\$150,000 Employee + Survivor	Impairment \$2,500 per % (Employee)	
\$50,000 RECA Employee + Survivor	Wage Loss \$10,000-\$15,000 per year (Employee)	
	\$125,000 Survivor	
\$400,000 CAP for B+E combined		

### **Means of Verifying Employment**

#### • DOE

- EE-5 Employment Verification Form
- Oak Ridge Institute for Science and Education (ORISE)
- Center for Construction Research and Training (CPWR)
- Corporate Verifiers
- SSA wage data
- Affidavits

### Part B: Dose Reconstruction & Probability of Causation

- Dose Reconstruction
  - Conducted by NIOSH
  - Level and extent of occupational radiation dose
- Probability of Causation (PoC)
  - Scientific calculation of likelihood that radiation exposure caused cancer
  - NIOSH-IREP
  - PoC 50% or greater for award

### Part B: Special Exposure Cohort

#### Worker Group Designation

- Presumption that occupational radiation caused cancer

#### Employment

- Worked particular location or specific process
- Workdays requirement: 250 workdays
- "Specified" Cancer
  - 22 cancers <u>named in law</u>
- Employees determined to be part of a designated SEC class with a "specified cancer" do not need a NIOSH dose reconstruction

#### Part B: Adding New SEC Classes

 Four legislated SEC classes – 3 Gaseous Diffusion Plants, plus Amchitka

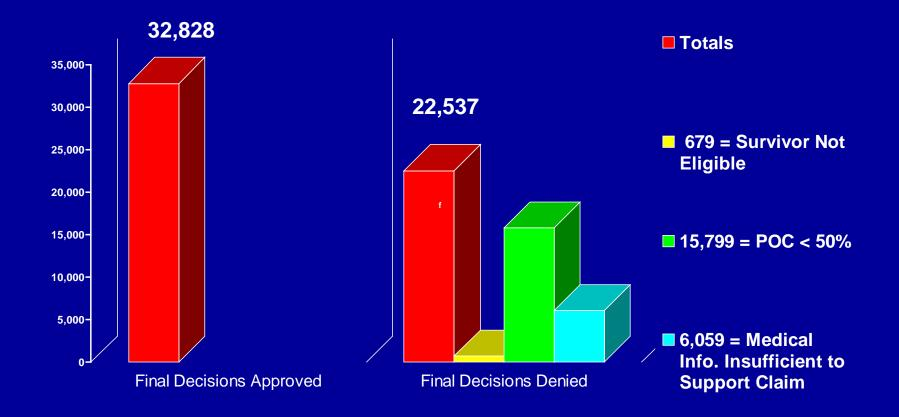
#### NIOSH also designates new SEC classes

- Worker Petition or Agency Decision
- Advisory Board Assistance
- As of May 24, 2011, HHS has designated 72 additional SEC classes

#### DOL adjudicates SEC cases

No role in designation

#### EEOICPA Part B Cases Final Decisions – Covered Applications



#### Part E: Causation

- Claims developed for exposure to toxic substances
- Causation: "At least as likely as not"

#### • Tools:

- Occupational History Questionnaire (OHQ)
- Site Exposure Matrices (SEM)
- DAR records
- FWP work history interviews
- Center for Construction Research & Training (CPWR)
- DOE Physician Panel Findings
- Other Sources: Affidavits/facility records

#### EEOICPA Part E Cases Final Decisions – Covered Applications

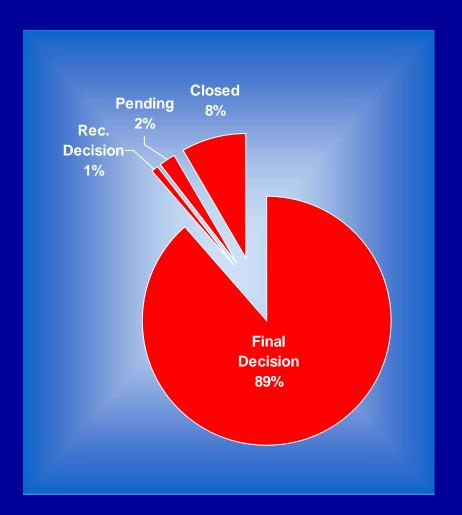


### **NIOSH Referral Case Status**

- 34,831 Cases Referred to NIOSH for Dose Reconstruction
- 32,045 Cases Returned by NIOSH that are Currently at DOL
  - 27,965 with Dose Reconstruction
  - 4,080 without Dose Reconstruction
- 2,786 Cases that are Currently at NIOSH
  2,118 Initial Referrals to NIOSH
  668 Reworks or Returns to NIOSH

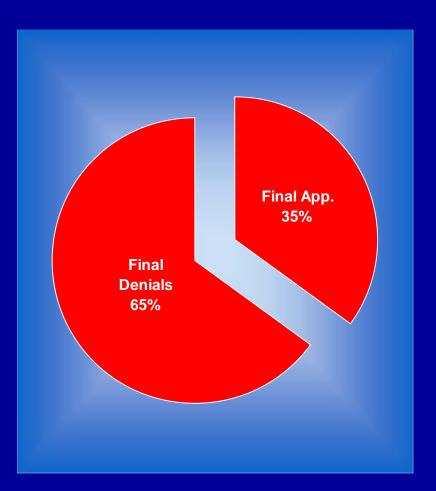
#### HHS added SEC classes

- 3,344 cases withdrawn from NIOSH for SEC class review:
  - 2,965 Final Decisions issued
    2,872 Final Approvals
  - 24 Recommended but no Final Decision
  - 80 Cases Pending
  - 275 Cases Closed



### NIOSH Dose Reconstruction Case Status

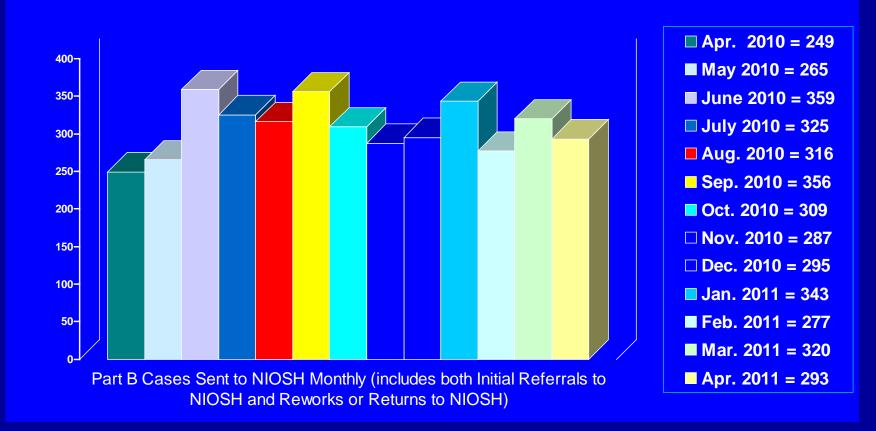
- 32,045 Cases returned by NIOSH that are currently at DOL w/ a Dose Reconstruction (DR)
- 23,321 Cases w/ DR and a Final Decision
  - 8,141 Final Approvals (POC 50% or Greater)
  - 15,180 Final Denials (POC less than 50%)



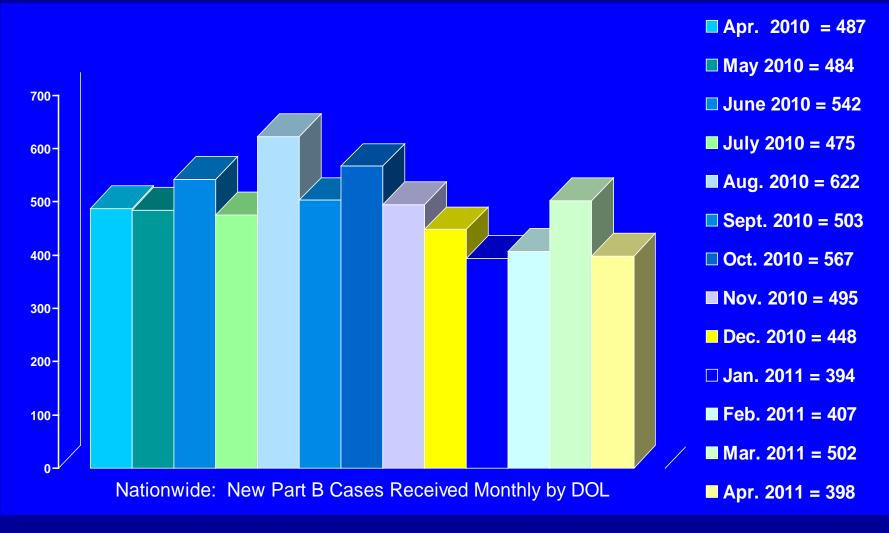
### Part B Cancer Cases with Final Decision to Accept

- Accepted DR Cases 7,653
  - 10,813 Payees
  - \$1.13 Billion in Compensation
- Accepted SEC Cases 13,691
  - 22,489 Payees
  - \$2.02 Billion in Compensation
- Cases Accepted Based on SEC Status and POC 50% or Greater 488
  - 609 Payees
  - \$72.9 Million in Compensation
- Totals: All Accepted SEC and DR Cases 21,832
  - 33,911 Payees
  - \$3.2 Billion in Compensation

#### Part B Cases Sent to NIOSH Monthly



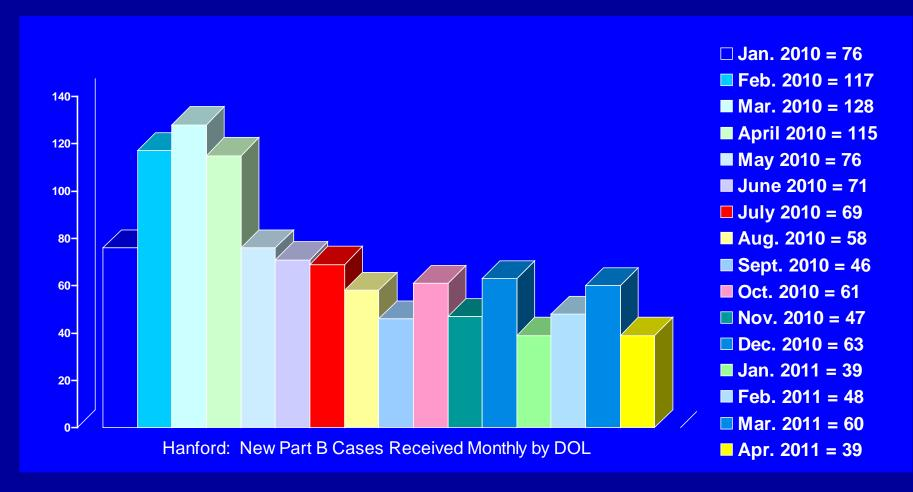
# New Part B Cases Received Monthly by DOL



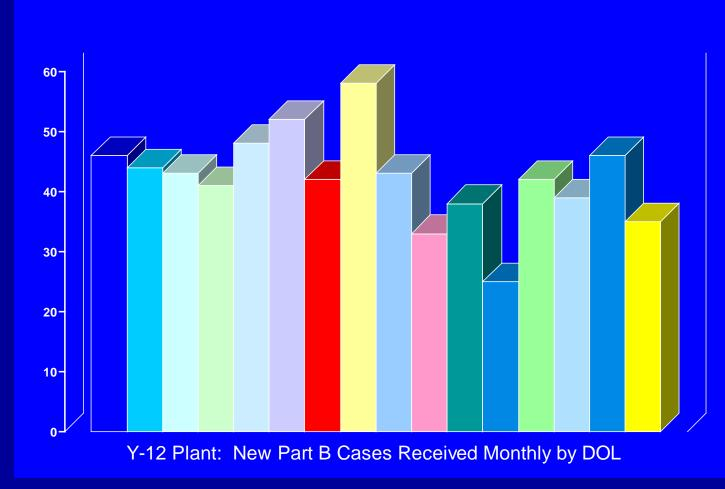
# **Top Four Worksites**

- The top 4 worksites generating new Part B EEOICPA cases are:
  - Hanford
  - Y-12
  - Oak Ridge Gaseous Diffusion Plant (K-25)
  - Bethlehem Steel (Lackawanna, NY)

# Hanford: New Part B Cases Received Monthly by DOL

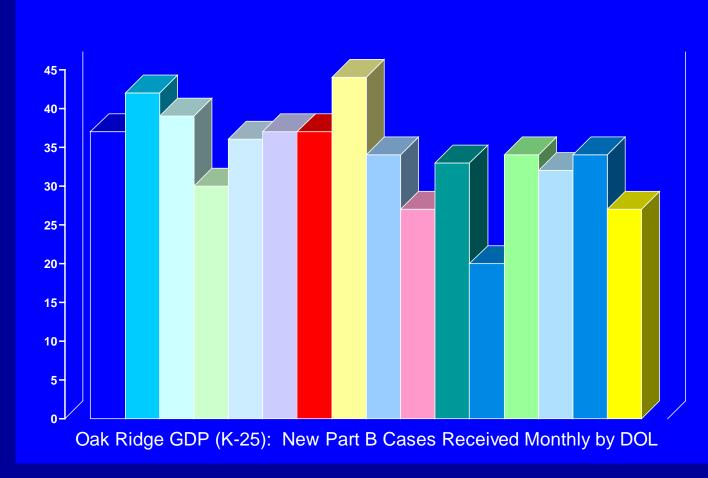


# Y-12 Plant: New Part B Cases Received Monthly by DOL



- □ Jan. 2010 = 46
- **Feb. 2010 = 44**
- Mar. 2010 = 43
- Apr. 2010 = 41
- May 2010 = 48
- **■** June 2010 = 52
- July 2010 = 42
- Aug. 2010 = 58
- Sept. 2010 = 43
- **Oct. 2010 = 33**
- Nov. 2010 = 38
- **Dec. 2010 = 25**
- **Jan. 2011 = 42**
- Feb. 2011 = 39
- Mar. 2011 = 46
- Apr. 2011 = 35

# Oak Ridge GDP (K-25): New Part B Cases Received Monthly by DOL



- □ Jan. 2010 = 37
- **Feb. 2010 = 42**
- Mar. 2010 = 39
- Apr. 2010 = 30
- May 2010 = 36
- **June 2010 = 37**
- July 2010 = 37
- Aug. 2010 = 44
- Sept. 2010 = 34
- **Oct.** 2010 = 27
- **Nov. 2010 = 33**
- □ Dec. 2010 = 20
- **Jan.** 2011 = 34
- **Feb. 2011 = 32**
- Mar. 2011 = 34
- Apr. 2011 = 27

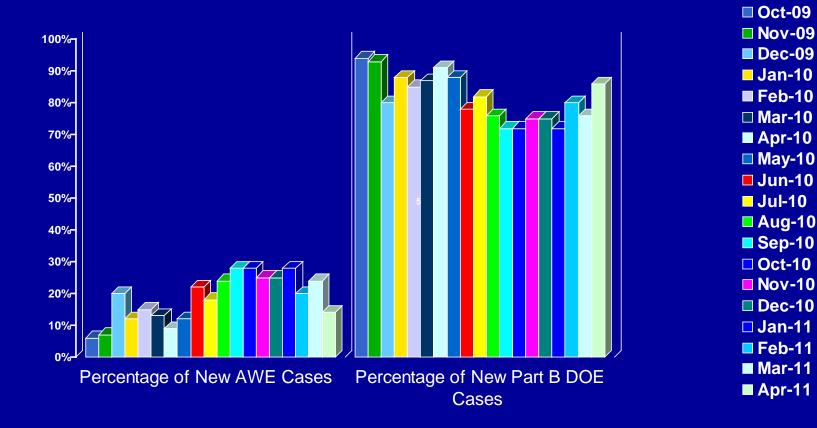
# **Bethlehem Steel Site: New Part B Cases Received Monthly by DOL**



□ Jan. 2010 = 2

- **Feb. 2010 = 6**
- Mar. 2010 = 2
- Apr. 2010 = 1
- May 2010 = 8
- June 2010 = 114
- July 2010 = 87
- Aug. 2010 = 148
- **Sept. 2010 = 89**
- Oct. 2010 = 103
- Nov. 2010 = 105
- **Dec. 2010 = 80**
- Jan. 2011 = 67
- **Feb. 2011 = 37**
- Mar. 2011 = 47
- Apr. 2011 = 13

#### Percentage of New AWE Cases & Part B DOE Cases Received Monthly by DOL



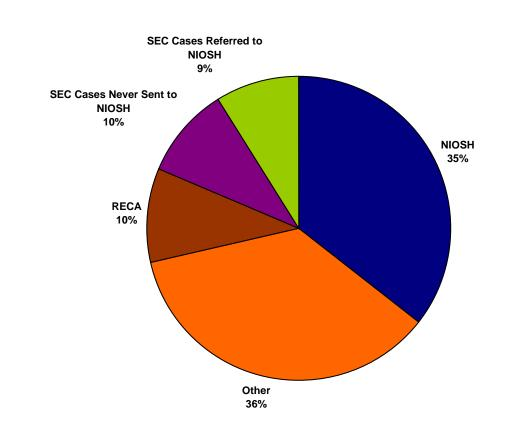
	FMPC	SRS	Sandia National Lab.	Hanford
Cases (Claims) Part B & E	3,713 (4,869)	12,515 (16,815)	1,409 (1,912)	12,346 (19,333)
Cases Returned by NIOSH w/ DR	1,084	3,683	330	2,995
Final Decisions (Part B)	1,375	4,447	475	4,946
Part B Approvals	510	1,579	144	2,920
Part E Approvals	624	2,100	207	2,568
Total Comp. & Medical Bills Paid	\$133.2 Million	\$442.9 Million	\$40.6 Million	\$650.2 Million

	GE Evendale	Weldon Spring	Kansas City Plant	Latty Avenue
Cases (Claims) Part B & E	927 (1,182)	1,018 (1,462)	1,697 (2,152)	34 (34)
Cases Returned by NIOSH w/ DR	49	203	358	2
Final Decisions (Part B)	150	314	546	4
Part B Approvals	40	166	196	0
Part E Approvals	72	120	249	1
Total Comp. & Medical Bills Paid	\$12.9 Million	\$36.9 Million	\$30.6 Million	\$124,443

	Medart Co.	Mallinckrodt Destrehan St.	St. Louis Airport Storage Site
Cases (Claims) Part B & E	7 (14) Part B Only	1,743 (2,813)	55 (79)
Cases Returned by NIOSH w/ DR	4	254	5
Final Decisions (Part B)	6	613	11
Part B Approvals	2	426	3
Part E Approvals	N/A	264	1
Total Comp. & Medical Bills Paid	\$305,612	\$93.6 Million	\$310,612

	Spencer Chemical Co.	Tyson Valley Powder Farm	United Nuclear Corp.
Cases (Claims) Part B & E	14 (24) Part B Only	6 (9) Part B Only	155 (189) Part B Only
Cases Returned by NIOSH w/ DR	1	1	49
Final Decisions (Part B)	2	1	94
Part B Approvals	1	1	43
Part E Approvals	N/A	N/A	N/A
Total Comp. & Medical Bills Paid	\$150,000	\$150,000	\$5.9 Million

#### **Part B Cases Filed**



# **QUESTIONS**?