Suicidal thoughts and behavior among adults by sex, race/ethnicity, age group, and state - United States, 2008-2009

2012 National Center for Health Statistics Conference on Health Statistics

Alex E. Crosby (1), Beth Han (2), LaVonne AG Ortega (1), Sharyn E. Parks (1), Joseph Gfroerer (2)

(CDC), Atlanta, GA

(CDC), Atlanta, GA

Mental Health Statistics and Quality (CBHSQ), Substance Abuse and Mental Health Services Administration



"The findings and conclusions in this presentation have not been formally disseminated by the Centers for Disease Control and Prevention/the Agency for Toxic Substances and Disease Registry nor the Substance Abuse and Mental Health Services Administration and should not be construed to represent any agency determination or policy."

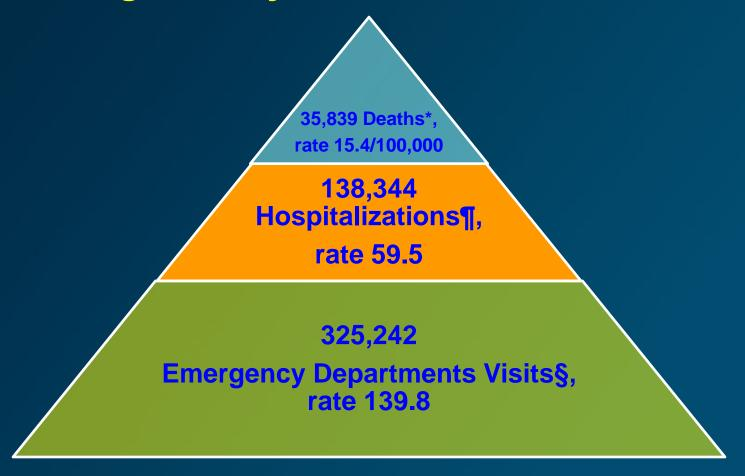
SAFER · HEALTHIER · PEOPLE

Introduction

Background

- Suicidal thoughts and behavior are important public health concerns in the United States
- In 2009
 - 36,909 suicides
 - 633,000 hospital emergency departments visits for non-fatal selfinflicted injuries

Public Health Burden of suicidal behavior among adults aged ≥18 years -- United States, 2009



*Source: CDC's National Vital Statistics System,

Source: Agency for Healthcare Research and Quality's Healthcare Cost and Utilization Project - Nationwide Inpatient Sample (HCUP-NIS)

§ Source: CDC's National Electronic Injury Surveillance System-All

Injury Program

SAFER · HEALTHIER · PEOPLE™

Background

- State data on suicide-related issues are needed to help establish and evaluate programs
- Public health surveillance with timely and useful information allows organizations to take appropriate prevention and control actions

Objectives

 To estimate the prevalence of suicidal thoughts, plan, and attempt by age, sex, race/ethnicity, and state among adults

Methods

National Survey on Drug Use and Health (NSDUH)

- Sample Design
 - Annual household survey of civilian, noninstitutionalized population (CNP) aged 12 or older
 - Administered in-person
 - Provides national, state, and sub-state representative estimates of substance abuse and mental health issues

National Survey on Drug Use and Health (NSDUH)

- Sample Design
 - Civilian non-institutionalized population:
 - Includes: Households, college dorms, homeless in shelters, civilians on military bases, migratory workers' camps, halfway houses
 - Excludes: Active-duty military, long-term hospital residents, nursing homes, prison populations, homeless not in shelters

NSDUH administered

- Time period
 - 1 January 2008 31 December 2009
- Sample size
 - 92,264 persons responded

Suicidal thought and behavior items in NSDUH

- Asked only of adults aged 18 years and older
- "During the past 12 months did you seriously think about trying to kill yourself?"
- "If yes, during the past 12 months did you make any plans to kill yourself"
- "During the past 12 months did you try to kill yourself?"

Results

Prevalence of suicidal thoughts and behavior among adults by sex and age group -- United States, 2008-2009

	Ideation			Plan			Attempt		
	# in 1,000s	%	95% CI	# in 1,000s	%	95% CI	# in 1,000s	%	95% CI
Total U.S.	8,359	3.7	(3.5-3.9)	2,263	1.0	(0.9-1.1)	1,058	0.5	(0.4-0.5)
Sex									
Male	3,789	3.5	(3.2-3.8)	1,045	1.0	(0.8-1.1)	442	0.4	(0.3-0.5)
Female	4,571	3.9	(3.7-4.2)	1,218	1.0	(0.9-1.2)	616	0.5	(0.4-0.6)
Age									
18-29 years	2,865	5.7	(5.4-6.0)	821	1.6	(1.5-1.8)	477	1.0	(0.8-1.1)
30+ years	5,494	3.1	(2.9-3.4)	1,442	0.8	(0.7-0.9)	581	0.3	(0.3-0.4)

Source: SAMHSA NSDUH

Prevalence of suicidal thoughts and behavior among adults by race/ethnicity -- United States, 2008-2009

	Ideation			Plan			Attempt		
	# in 1,000s	%	95% CI	# in 1,000s	%	95% CI	# in 1,000s	%	95% CI
Total U.S.	8,359	3.7	(3.5-3.9)	2,263	1.0	(0.9-1.1)	1,058	0.5	(0.4-0.5)
Race/ethnicity									
White, non- Hispanic	6,044	3.9	(3.7-4.1)	1,616	1.0	(0.9-1.2)	663	0.4	(0.4-0.5)
Black, non- Hispanic	911	3.5	(3.1-4.0)	262	1.0	(0.8-1.3)	182	0.7	(0.5-0.9)
Hispanic	933	3.0	(2.6-3.6)	267	0.9	(0.6-1.2)	144	0.5	(0.3-0.6)
Asian, non- Hispanic	208	2.1	(1.6-2.8)	37	0.4	(0.2-0.6)	23	0.2	(0.1-0.6)

Source: SAMHSA NSDUH

Prevalence of suicidal thoughts and behavior among adults by region -- United States, 2008-2009

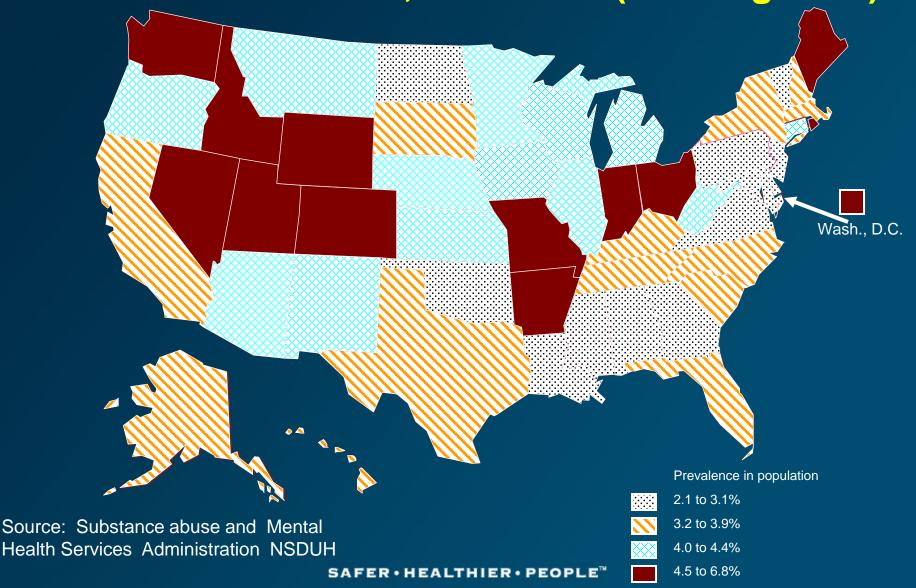
	Ideation			Plan			Attempt		
	# in 1,000s	%	95% CI	# in 1,000s	%	95% CI	# in 1,000s	%	95% CI
Total U.S.	8,359	3.7	(3.5-3.9)	2,263	1.0	(0.9-1.1)	1,058	0.5	(0.4-0.5)
Geographic region									
Northeast Region	1,469	3.5	(3.1-3.9)	358	0.9	(0.7-1.1)	182	0.4	(0.3-0.6)
Midwest Region	2,122	4.3	(4.0-4.7)	598	1.2	(1.0-1.4)	271	0.5	(0.4-0.7)
South Region	2,647	3.2	(2.9-3.5)	734	0.9	(0.8-1.1)	353	0.4	(0.3-0.5)
West Region	2,122	4.1	(3.7-4.5)	572	1.1	(0.9-1.3)	252	0.5	(0.4-0.6)

Source: SAMHSA NSDUH

Prevalence of suicidal thoughts among adults in the past year by state – NSDUH, U.S., 2008-2009



Prevalence of suicidal thoughts among adults by state -- United States, 2008-2009 (U.S. avg 3.7%)



Prevalence of suicidal thoughts and behavior among adults -- United States, 2008-2009

- Prevalence estimates of suicidal thoughts and behavior varied by socio-demographic factors, region and state.
- The prevalence of serious suicidal thoughts, suicide planning, and suicide attempts was significantly higher among young adults aged 18-29 years than adults aged 30 years and older.
- The prevalence of serious suicidal thoughts and suicide attempts was significantly higher among females than males but there was no difference for suicide planning.

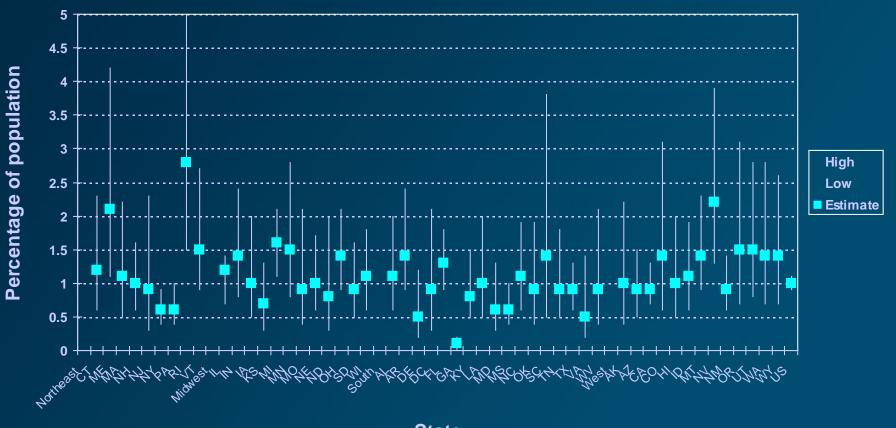
Prevalence of suicide thoughts among adults -- United States, 2008-2009

- In 2008-2009, an estimated 8.3 million (annual average) adult persons in the U.S. reported serious thoughts of suicide in the past year (3.7 percent of the population about 1 in 27 adults).
- The prevalence of reporting serious thoughts of suicide ranged from 2.1 percent (1 in 48) in Georgia to 6.8 percent (1 in 15) in Utah

Prevalence of suicide plans among adults -- United States, 2008-2009

- More than 2.2 million (annual average) adult persons in the U.S. reported suicide plans in the past year (1.0 percent [1 in 100] of the population).
- The prevalence of reports of suicide planning ranged from 0.1 percent (1 in 1000) in Georgia to 2.8 percent (1 in 36) in Rhode Island.

Prevalence of suicidal plans among adults in the past year by state – NSDUH, U.S., 2008-2009

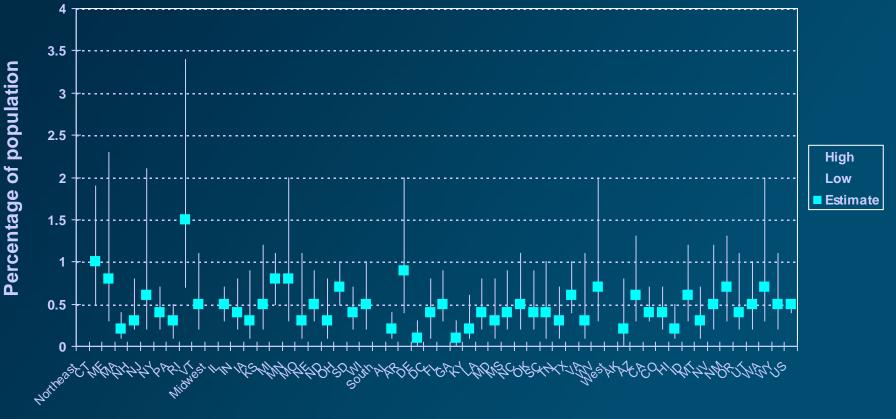


State

Prevalence of suicide attempts among adults -- United States, 2008-2009

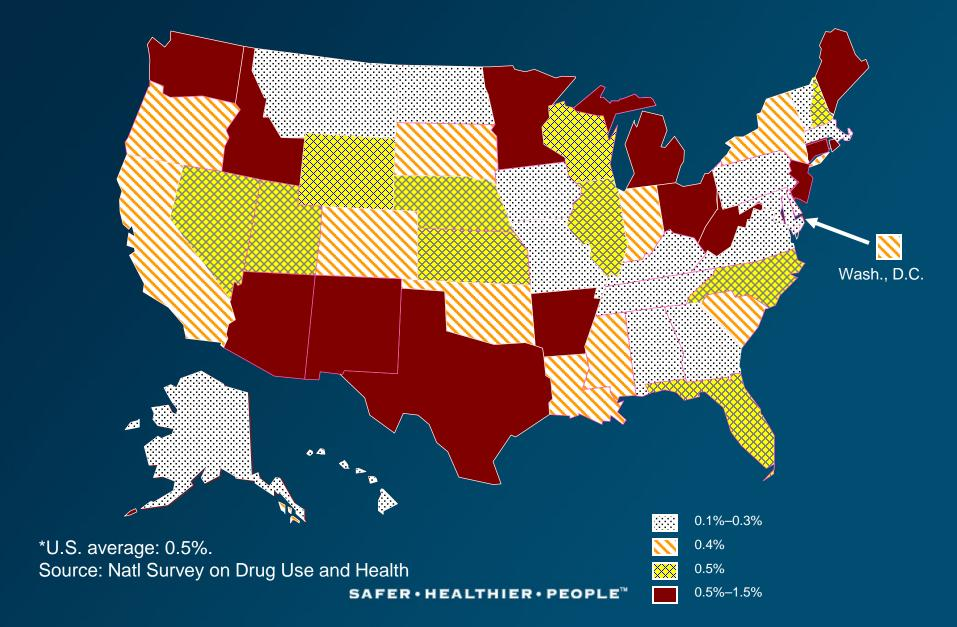
- More than 1.0 million (annual average) adult persons in the U.S. reported making a suicide attempt in the past year (0.5 percent [1 in 200] of the population)
- The prevalence of reports of suicide attempts ranged from 0.1 percent (1 in 1000) in Delaware and Georgia to 1.5 percent (1 in 67) in Rhode Island

Prevalence of suicide attempts among adults in the past year by state – NSDUH, U.S., 2008-2009



State

Prevalence of suicidal attempts among adults aged ≥18 years, by state — United States, 2008–2009)



Conclusions

Conclusions

- The findings in this report indicate that substantial variations exist at the regional and state level in the prevalence of having serious thoughts of suicide, having made plans to attempt suicide, and having attempted suicide in the past year among adults
- These differences exist when examined for overall prevalence, by age and by sex.
- These findings emphasize the importance of surveillance to collect locally relevant data on which to base prevention and control activities.

Study limitations

- Data based on self-report
- Representative only of civilian, noninstitutionalized population aged 18 years or older
- Low precision of some estimates at the state-level

Recommendations

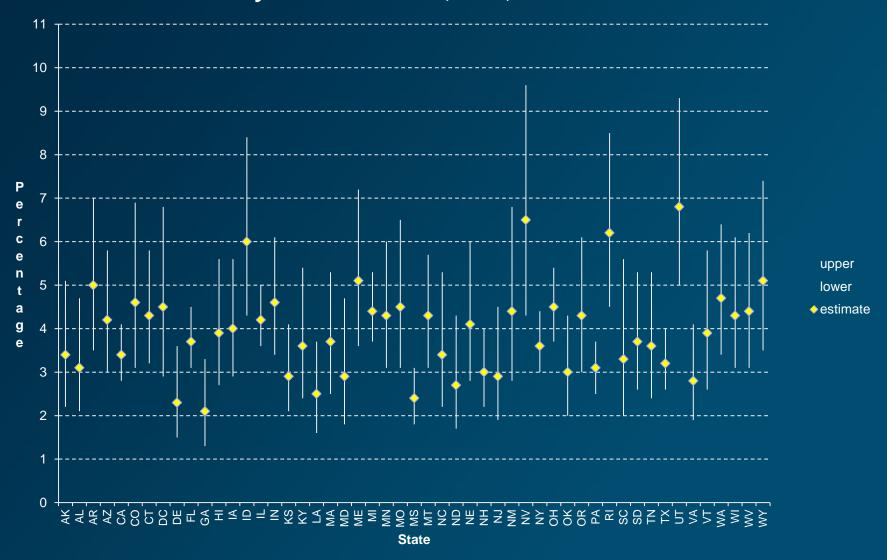
- These results can be used by state health departments and federal agencies to measure progress toward achieving national and state health objectives
- Continued surveillance is needed monitor suicidal thoughts and non-fatal suicidal behavior to design, implement, and evaluate public health policies and programs
- Possible strategies to implement could include a range of strategies such as universal strategies such as means restriction to indicated programs such as cognitivebehavioral therapy for selected populations.

Acknowledgements

We thank the team from SAMHSA, CDC and RTI
who contributed to the planning and implementation
of the study. We also thank the respondents for their
time and willingness to participate in this study.

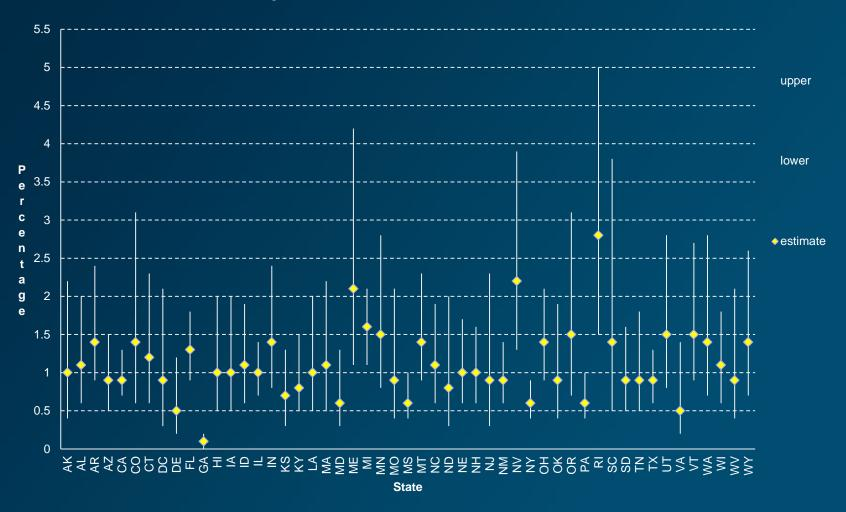
Extra slides

Average annual prevalence of suicidal ideation among adults by state -- NSDUH, U.S., 2008-2009

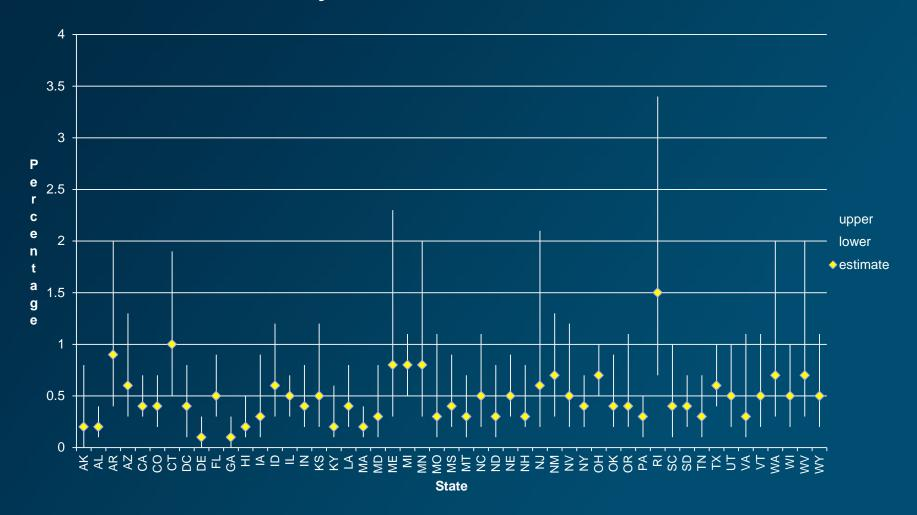


SAFER · HEALTHIER · PEOPLE™

Average annual prevalence of suicidal plans among adults by state -- NSDUH, U.S., 2008-2009



Average annual prevalence of suicidal attempts among adults by state -- NSDUH, U.S., 2008-2009



Public Health Burden of suicidal behavior -- United States, 2009

36,909 deaths*, rate 12.0 per 100,000

149,577 hospitalizations¶ rate 48.7

633,000 Emergency dept. visits§ rate 206.2

*Source: CDC's National Vital Statistics System, 2009

¶Source: Agency for Healthcare Research and Quality's Healthcare Cost and

Utilization Project - Nationwide Inpatient Sample (HCUP-NIS), 2009

§ Source: CDC's National Hospital Ambulatory Medical Care System, 2009

Age-adjusted suicide rates among all persons by state -- United States, 2009 (U.S. avg 11.8)

