Data worth waiting for? Soon-to-be-released health data from the revised birth certificate

Presented by Michelle J.K. Osterman, MHS

Division of Vital Statistics, Reproductive Statistics Branch



National Conference on Health Statistics

August 8, 2012 Washington, DC





Attention!

- Preliminary data...
 - Please, do not quote or cite.

Acknowledgements

Joyce A. Martin

Sally C. Curtin

Sharon E. Kirmeyer

Elizabeth C. Wilson

Stephanie J. Ventura

T.J. Mathews

Brady E. Hamilton

Introduction

- Selected new data items available for first time
 - 2003 U.S. Standard Certificate of Live Birth

MOTHER	29a. DATE OF FIRST PRENATAL CARE VISIT		29b. DATE OF LAST PRENATAL CARE VISIT 30. TOTAL I			30. TOTAL NUM	UMBER OF PRENATAL VISITS FOR THIS PREGNANCY	
III O TTI EIX	M M D D YYYY No Prenatal Care		MM DD YYYY		(If none, enter A0".)		(If none, enter A0".)	
	31. MOTHER'S HEIGHT (feet/inches)	EPREGNANCY WEIGHT 33. MOTHER'S WEIGHT AT DELIVERY (pounds)			34. DID MOTHER GET WIC FOOD FOR HERSELF DURING THIS PREGNANCY? Yes No			
	35. NUMBER OF PREVIOUS LIVE BIRTH (Do not include this child) 35a. Now Living 35b. Now Dead 35b. Other Outcom Number Number Number 35c. DATE OF LAST LIVE BIRTH 35c. DATE OF LAST LIVE BIRTH MM YYYY		OUTCOMES For each time period number of packs of c pregnancies)		ch time period, enter eit er of packs of cigarettes	EFORE AND DURING PREGNANCY reither the number of igjarettes or the PAYMENT FOR THIS DELIVERY s or packs of igjarettes smoked per day.		
				# of cigarettes Three Months Before Pregnancy First Three Months of Pregnancy Second Three Months of Pregnancy Third Trimester of Pregnancy			# of packs OR OR OR OR	□ Medicaid □ Self-pay □ Other (Specify)
			YYY MM / D D YYYY			40. MOTHER'S MEDICAL RECORD NUMBER		
MEDICAL AND HEALTH INFORMATION	41. RISK FACTORS IN THIS PREGNANCY (Check all that apply) Diabetes Prepregnancy (Diagnosis prior to this pregnancy) Gestational (Diagnosis in this pregnancy) Hypertension Prepregnancy (Chronic) Gestational (PIH, preeclampsia) Eclampsia Previous preterm birth Other previous poor pregnancy outcome (Includes permate ledsh), small for gestational against auterine growth restricted birth) Preprancy resulted from infertility treatment-If yes, check all that apply. Fertility-enhancing drugs, Artificial insemination or intrauterine insemination Assisted reproductive technology (e.g., in vitro frameter (GIFT), gamete invalidational restricted birth (Piss, how many) None of the above 42. INFECTIONS PRESENT ANDIOR TREATED DURING THIS PREGNANCY (Check all that apply) Gonombrea Gonombrea Gonombrea Chiamydia Hepatitis B Hepatitis B		43. OBSTETRIC PROCEDURES (Check all that apply)			niged, 312 hrs.) VERY attion or o	46. METHOD OF DELIVERY A. Was delivery with forceps attempted but unsuccessful? □ Yes □ No B. Was delivery with vacuum extraction attempted but unsuccessful? □ Yes □ No C. Fatal presentation at birth □ Cephalic □ Dher D. Final route and method of delivery (Check one) □ Vaginal/Spontaneous □ Vaginal/Spontaneou	

New/New Items

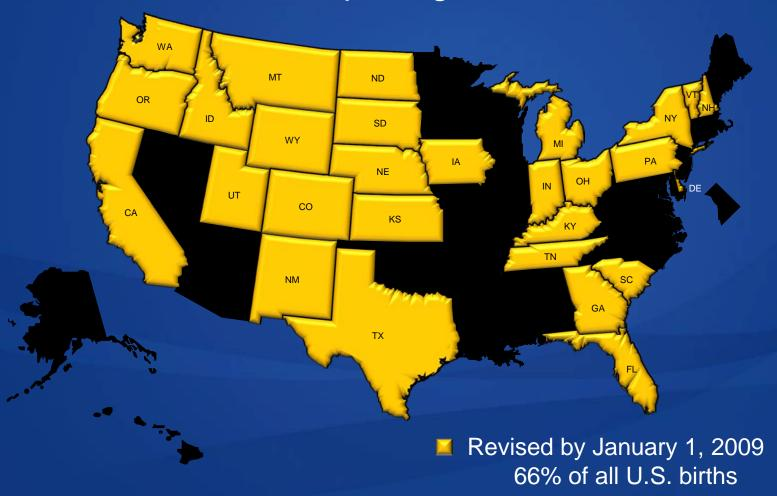
- Educational attainment of father
- Body mass index (BMI)
- Tobacco use 3 months prior to pregnancy
 - Quit prior to pregnancy
- Mother received WIC food during pregnancy
- Pregnancy resulted from infertility therapy
- Infections present during pregnancy (e.g., chlamydia)
- Source of payment for the delivery (e.g., Medicaid)
- Interval since last live birth
- Time of birth
- Maternal morbidities (e.g., ruptured uterus)
- Infant breastfed

New/New Items

- Educational attainment of father
- Body mass index (BMI)
- Tobacco use 3 months prior to pregnancy
 - Quit prior to pregnancy
- Mother received WIC food during pregnancy
- Pregnancy resulted from infertility therapy
- Infections present during pregnancy (e.g., chlamydia)
- Source of payment for the delivery (e.g., Medicaid)
- Interval since last live birth
- Time of birth
- Maternal morbidities (e.g., ruptured uterus)
- Infant breastfed

Methods

2009 data from 28 reporting areas

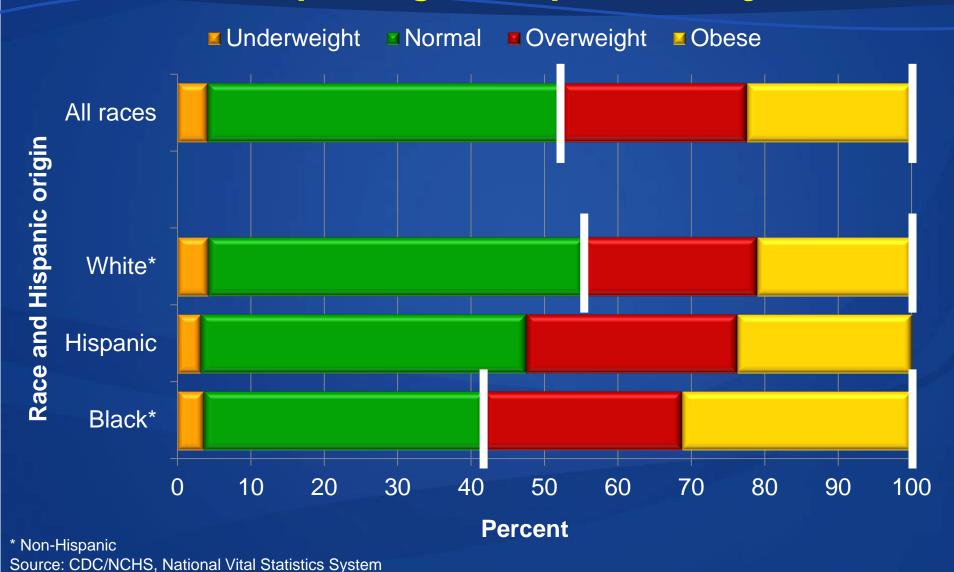


Methods

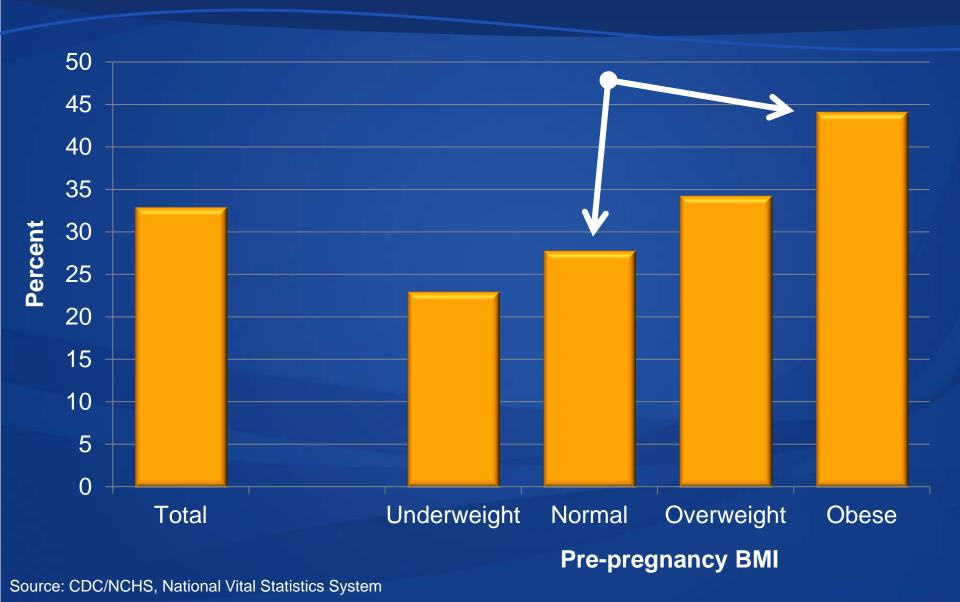
- Race/Hispanic origin groups:
 - Single-race
 - Non-Hispanic white
 - Non-Hispanic black
 - Hispanic
- Not generalizable to whole U.S.
 - Hispanic women overrepresented
 - Composition of Hispanic population differs from total U.S.

RESULTS

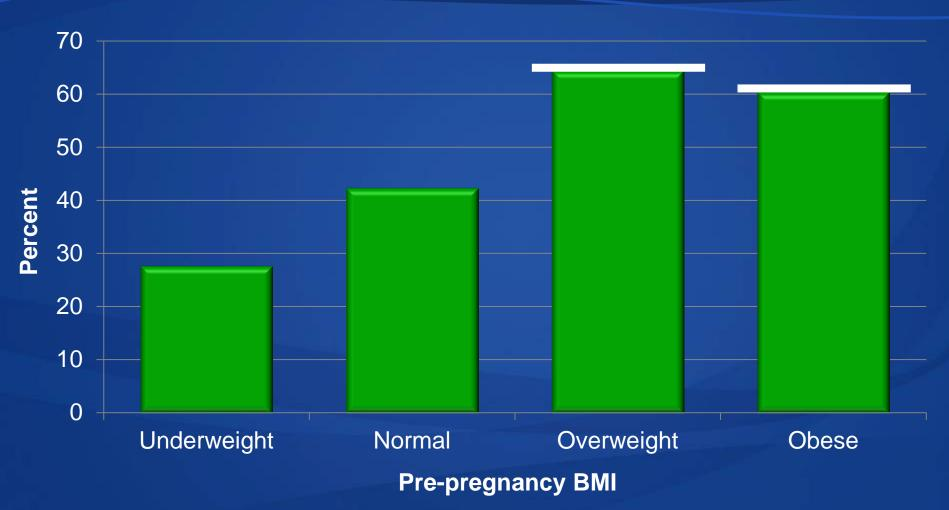
Pre-pregnancy BMI by race and Hispanic origin: 28-state reporting area, preliminary 2009



Cesarean delivery by pre-pregnancy BMI: 28-state reporting area, preliminary 2009



High weight gain¹ for pre-pregnancy BMI: 28-state reporting area, preliminary 2009



¹ Based on Institute of Medicine recommendation: ≥40 lbs for underweight, ≥35 lbs for normal weight, ≥25 lbs for overweight, ≥20 lbs for obese.

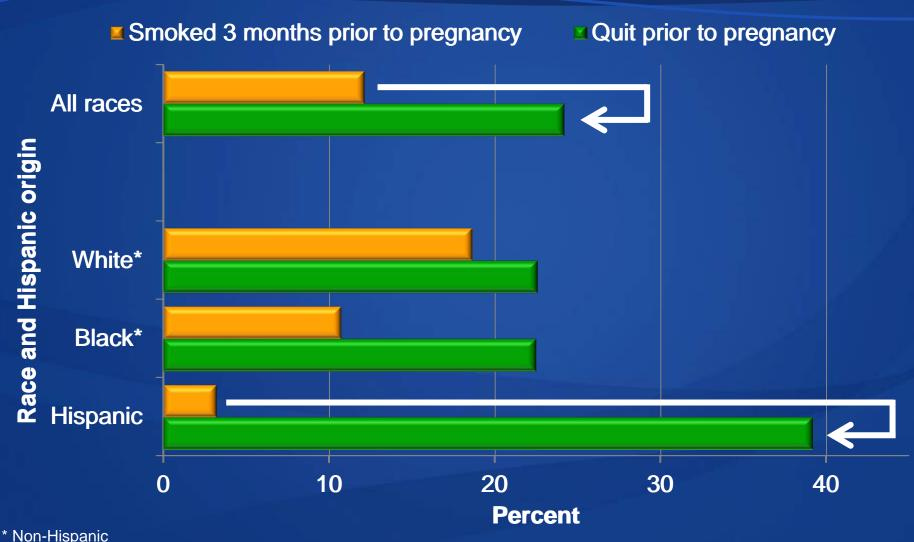
Source: CDC/NCHS, National Vital Statistics System

NOTE: Singletons only

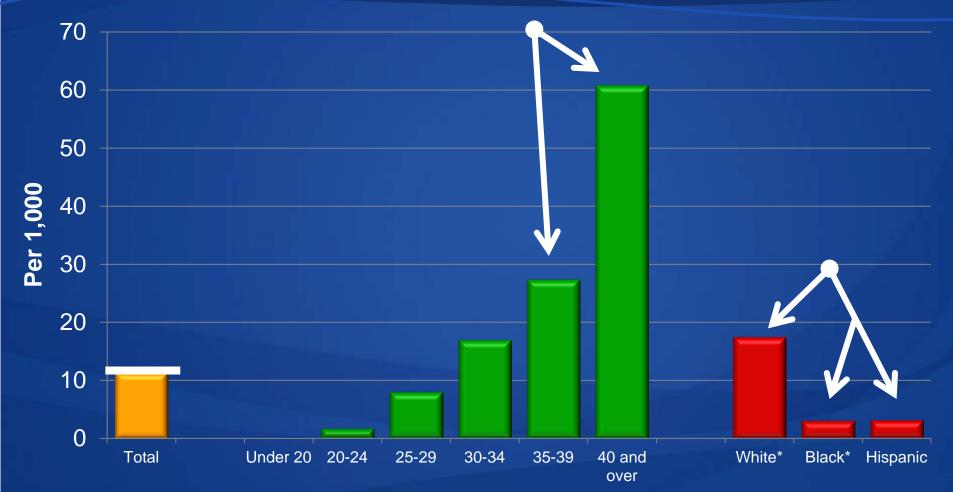
Smoked and quit prior to pregnancy: 25-state reporting area, preliminary 2009



Smoked and quit prior to pregnancy: 25-state reporting area, preliminary 2009



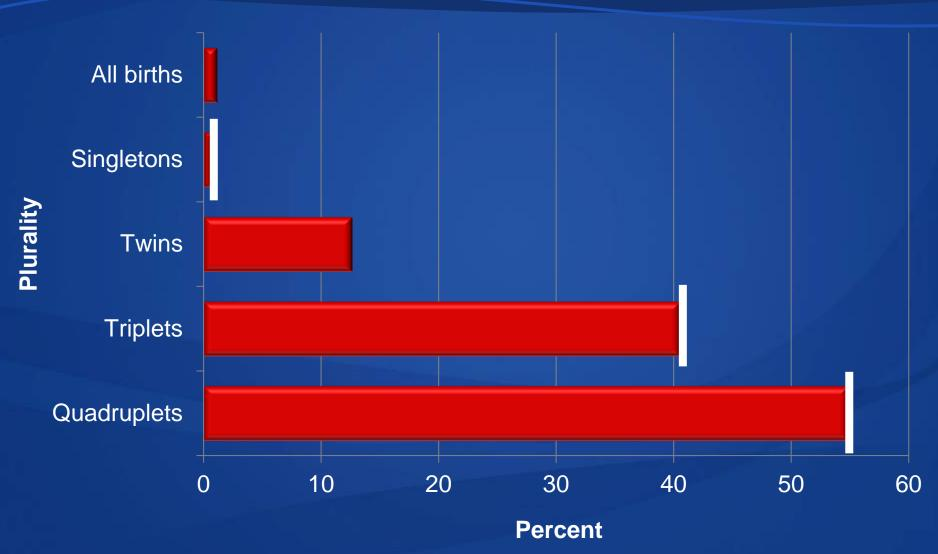
Births resulting from infertility therapies, by age and race and Hispanic origin: 28-state reporting area, preliminary 2009



Age, race, and Hispanic origin

^{*} Non-Hispanic Source: CDC/NCHS, National Vital Statistics System

Births resulting from infertility therapies, by plurality: 28-state area, preliminary 2009



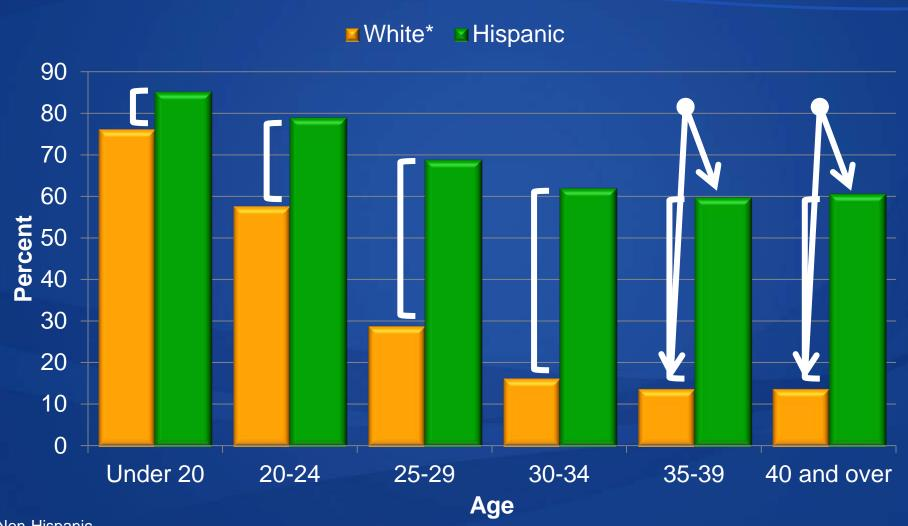
Receipt of WIC food by age and race and Hispanic origin: 28-state reporting area, preliminary 2009



Age, race, and Hispanic origin

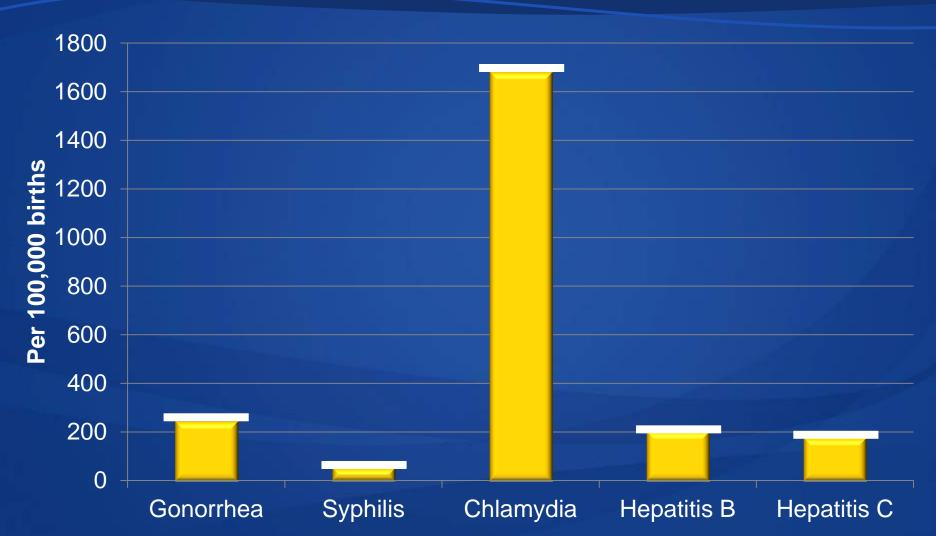
^{*} Non-Hispanic

Receipt of WIC food by age and race and Hispanic origin: 28-state reporting area, 2009



* Non-Hispanic Source: CDC/NCHS, National Vital Statistics System

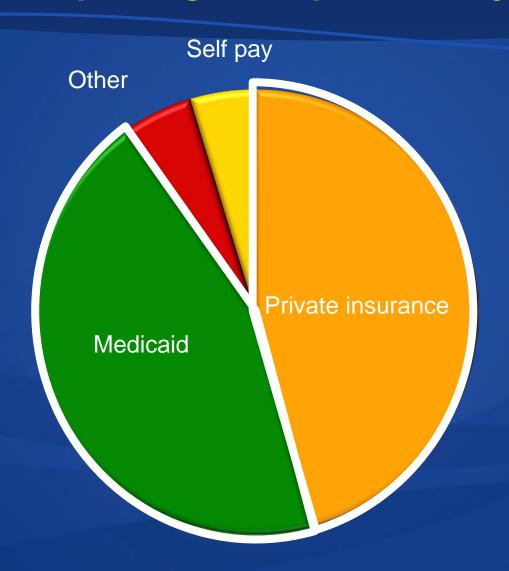
Infections present and/or treated during this pregnancy: 28-state reporting area, 2009



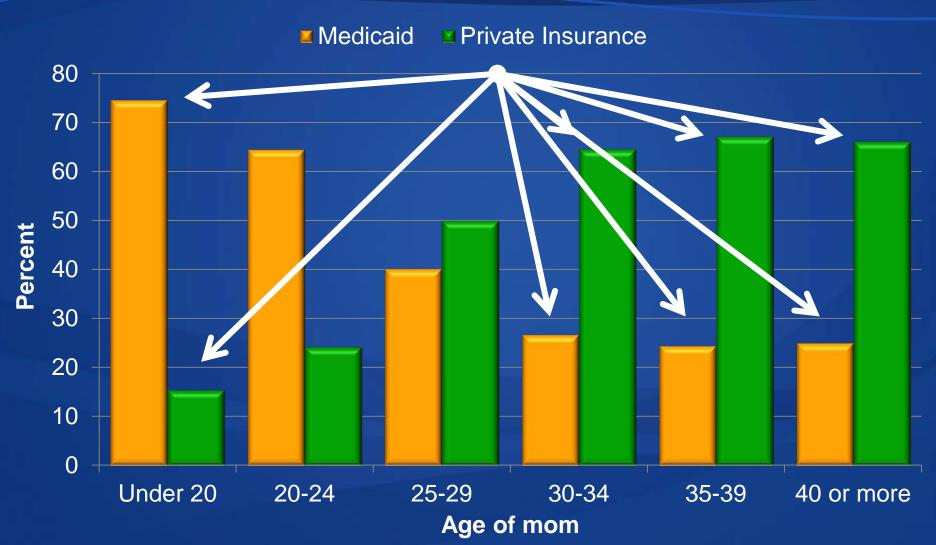
Chlamydia by age and race and Hispanic origin: 28-state reporting area, 2009



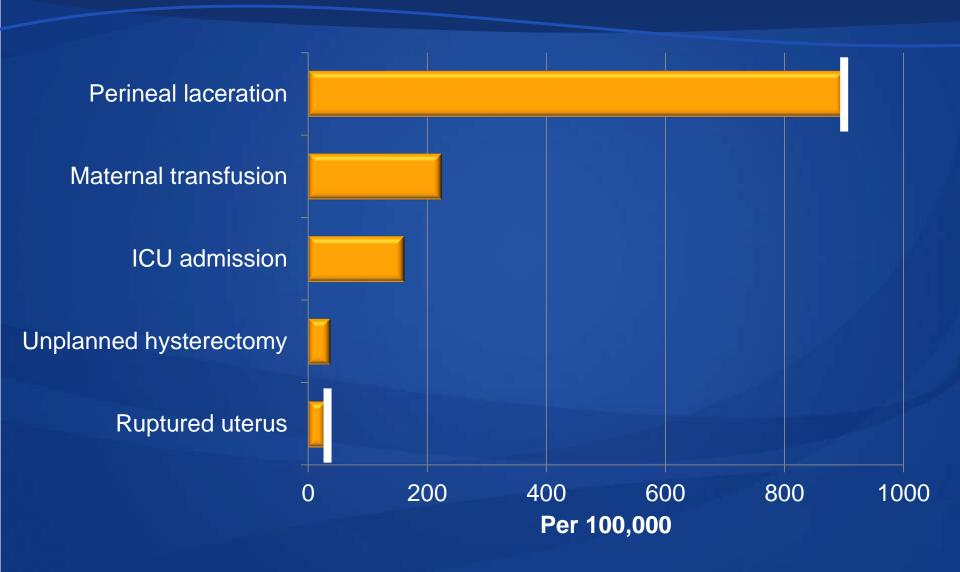
Principal source of payment for delivery: 28-state reporting area, preliminary 2009



Principal source of payment for delivery by age of mother: 28-state reporting area, preliminary 2009

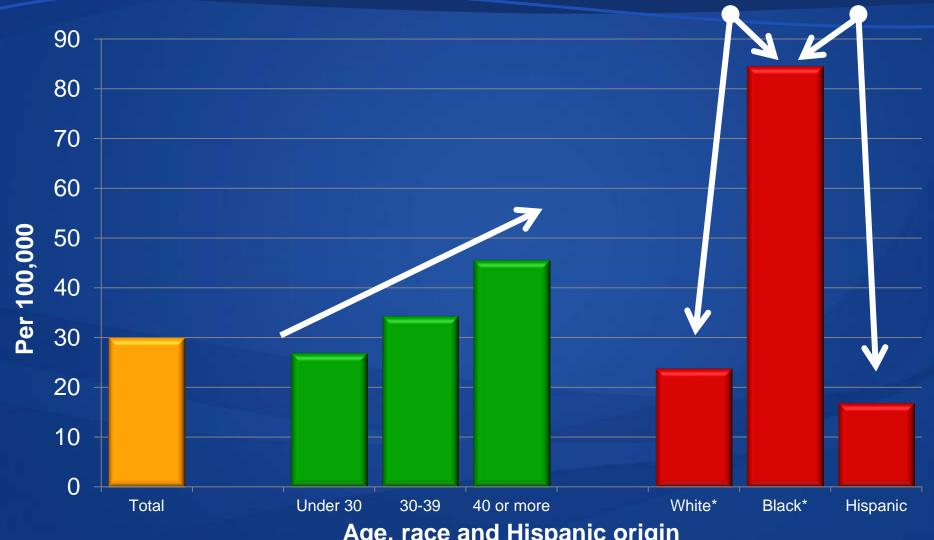


Maternal morbidities: 28-state reporting area, preliminary 2009



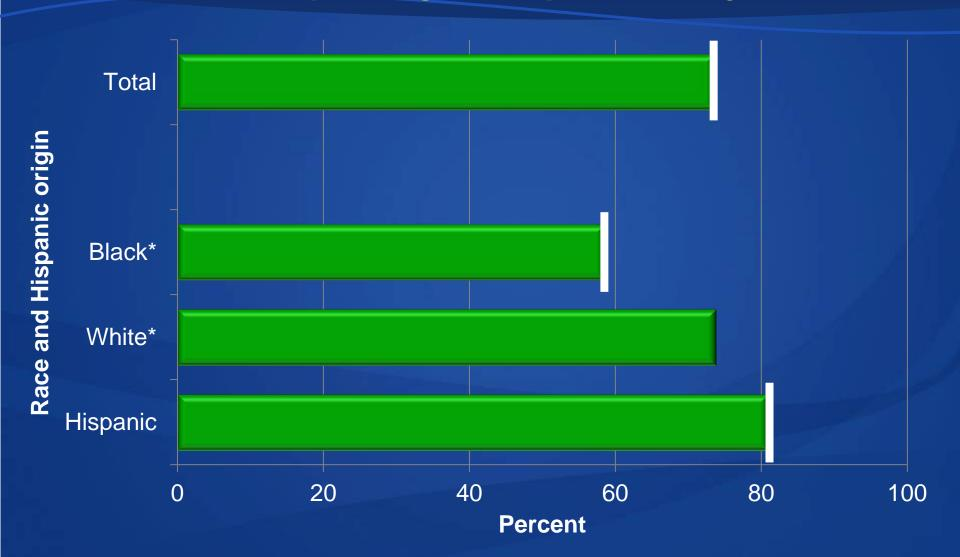
Ruptured uterus by age and race and Hispanic origin:

28-state reporting area, preliminary 2009

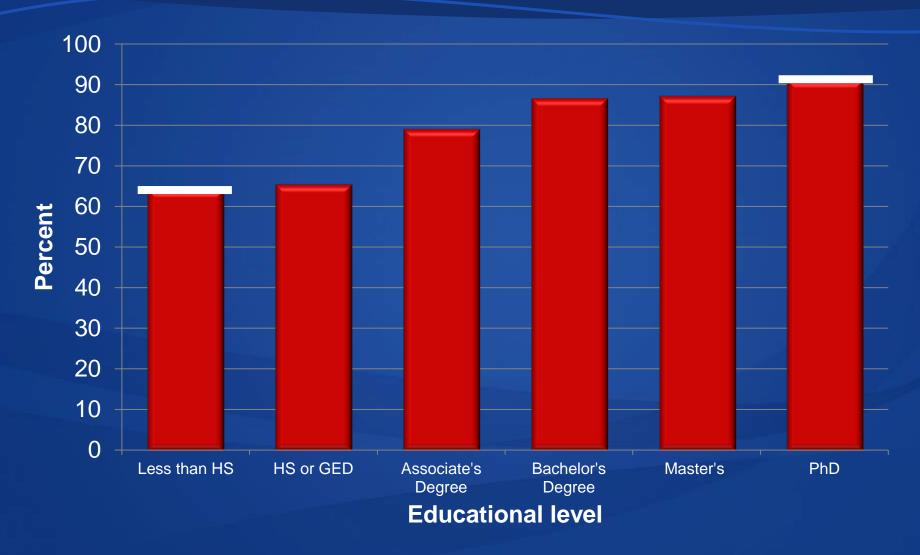


Age, race and Hispanic origin

Infant breastfed at discharge from hospital by race and Hispanic origin: 28-state reporting area, preliminary 2009



Infant breastfed at discharge from hospital by maternal educational attainment: 28-state reporting area, preliminary 2009



DISCUSSION

Data Quality

- Some items appear well-reported:
 - WIC
 - Chlamydia

- Source of payment
- **BMI: Overweight**
- Some items are likely underreported
 - Infertility treatment
 - Maternal morbidities
 BMI: Obese
 - Smoking prior to pregnancy Infant breastfed
- Gonorrhea

- Differentials by age, race, and Hispanic origin compare well with other sources

Data Quality

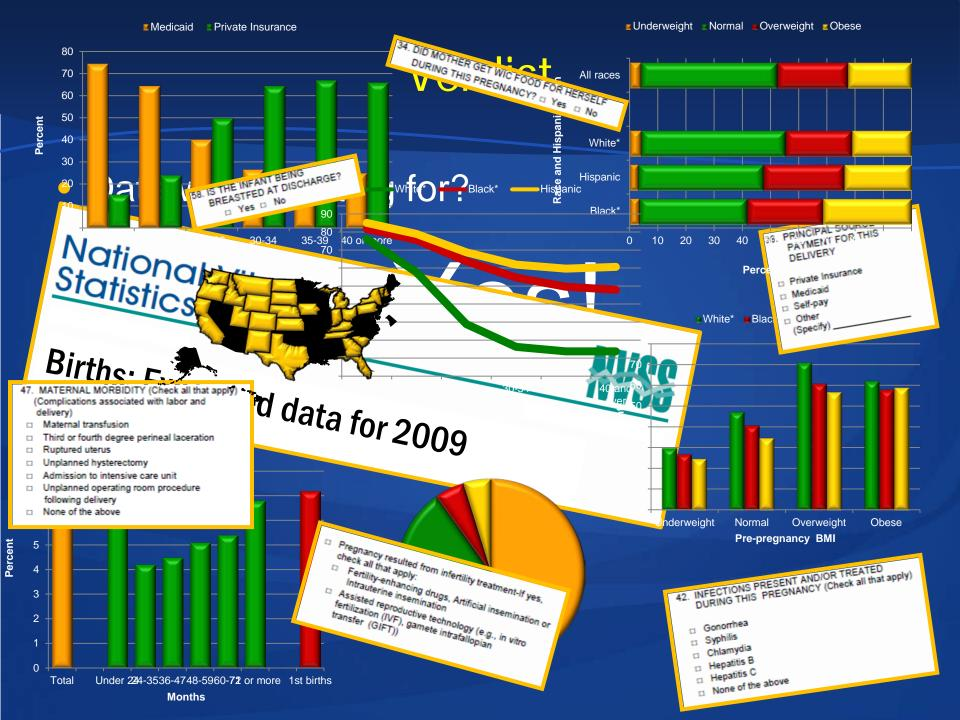
- Birth certificate vs. other data sources
 - Can be difficult to compare
 - 28-state reporting area vs. nationally representative samples
 - Birth certificate reporting area not nationally representative
 - Many states with higher rates are unrevised (e.g. infections)
 - Somewhat different populations
 - e.g. All births vs. Survey respondents
 - Somewhat different questions
 - e.g. Ever breastfed vs. during specific period (between birth and hospital discharge)
 - Different data years

Data Quality

- Birth clerk interviews
 - Infertility treatment: availability of information
 - Infant breastfed: confusion on exclusivity and duration
- Good agreement with medical record
 - Interval since last live birth
 - Source of payment
 - Infant breastfed

Stay tuned

- Steps to improve data quality
- Larger revised reporting area: national data by 2014
- Reports/data releases:
 - Births: Expanded data for 2009 (with new/new items)
 - Re-release the 2009 final birth file (with new/new items)
 - Report on quality of revised medical/health data for medical record review
 - 2010 Final file: Will re-release file with new/new items later this year



Thank you



