2010 National Survey of Residential Care Facilities (NSRCF): Overview and Selected Findings

Lauren Harris-Kojetin, PhD Manisha Sengupta, PhD National Center for Health Statistics

Emily Rosenoff, MPA Office of the Assistant Secretary for Planning and Evaluation

> National Conference on Health Statistics August 7, 2012





U.S. DEPARTMENT OF HEALTH AND HUMAN SERVICES

NSRCF Federal Government Partners

- CDC's National Center for Health Statistics (NCHS)
- HHS Office of the Assistant Secretary for Planning and Evaluation (ASPE)

Contributing agencies and departments

- CDC's National Center for Chronic Disease Prevention and Health Promotion (NCCDPHP)
- CDC's National Center for Immunization and Respiratory Diseases (NCIRD)
- Agency for Healthcare Research and Quality (AHRQ)
- U.S. Department of Veterans Affairs (VA)

NSRCF Provider Association Supporters







Assisted Living Federation of America

American Seniors Housing Association

National Center for Assisted Living





Center for Excellence in Assisted Living

NSRCF Primary Goals

- 1. Estimate the size of the U.S. industry
- 2. Determine the characteristics of communities
- 3. Determine the characteristics of residents

NSRCF Content

- Community
 - Community Characteristics
 - Staffing
 - Services Offered
 - Operating Procedures and Practices
 - Facility-level Distribution of Resident Characteristics
 - Administrator Characteristics

NSRCF Content

- Resident
 - Demographics
 - Health Status and Health Care Use
 - Cognitive and Physical Functioning
 - Services Used
 - Involvement in Activities
 - Living Arrangements
 - Monthly Charges
 - Medicaid Coverage Status

NSRCF Eligibility Definition

- 4 or more beds;
- primarily an adult population;
- at least 1 resident at time of interview;
- licensed, registered, listed, certified, or otherwise regulated by the state to...
 - provide room and board with at least 2 meals a day;
 - provide around-the-clock on-site supervision; and
 - offer help with personal care <u>OR</u> health care-related services.

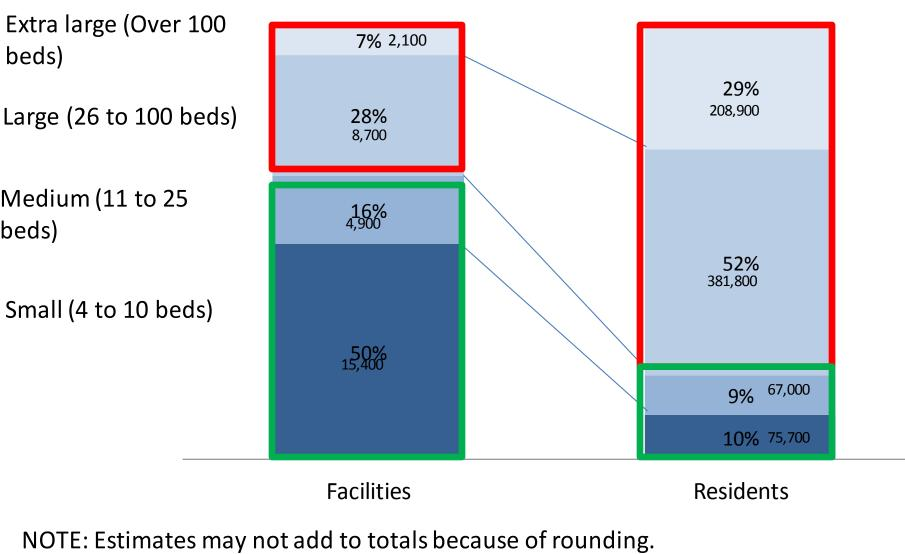
Exclusions: Nursing homes and facilities exclusively serving adults with severe mental illness or ID/DD.

NSRCF Data Collection

- Conducted interviews April November 2010
- Collected data on 2,302 communities and 8,094 current residents
- Weighted response rates
 - Community-level: 81%
 - Resident-level: 99%
- Design and Operation of the 2010 National Survey of Residential Care Facilities

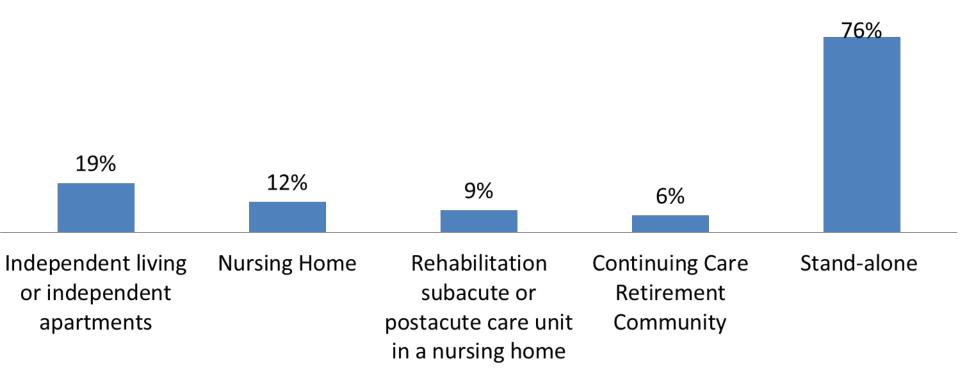
http://www.cdc.gov/nchs/data/series/sr 01/sr01 054.pdf

Residential care facilities and residents, by facility size: United States, 2010



SOURCE: CDC/NCHS, National Survey of Residential Care Facilities, 2010

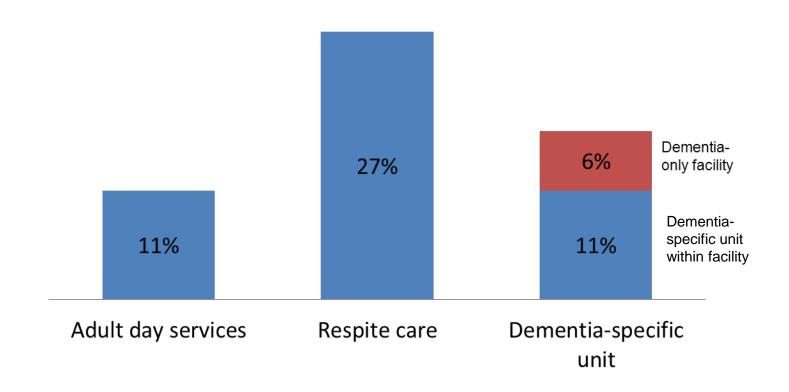
Residential care facilities, by co-location status with other types of providers: United States, 2010



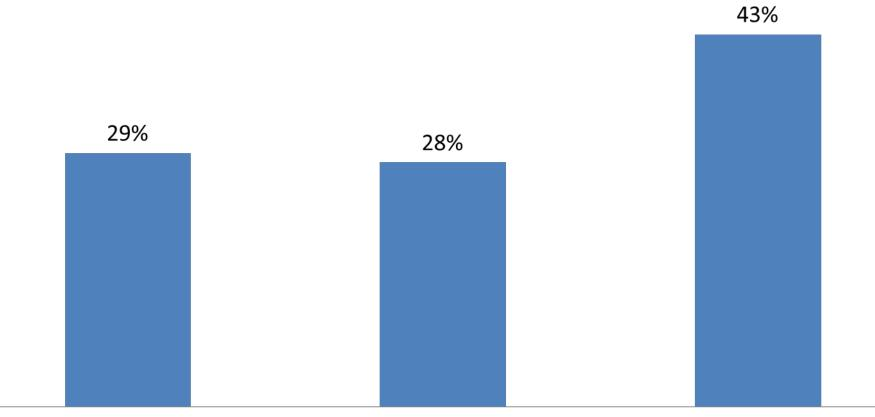
NOTE: Figure excludes cases with missing data.

A small number of facilities were located on a property with a hospital. However, the number did not meet NCHS standards for reliability and are not presented here. SOURCE: CDC/NCHS, National Survey of Residential Care Facilities, 2010.

Residential care facilities, by selected services, United States, 2010



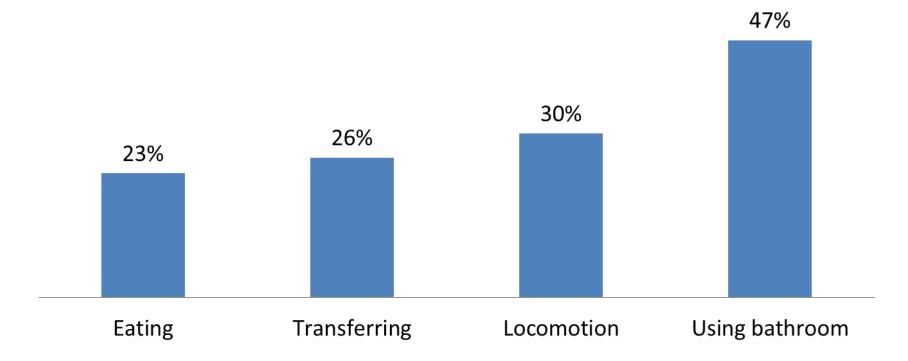
NOTE: Figure excludes cases with missing data. SOURCE: CDC/NCHS, National Survey of Residential Care Facilities, 2010. Residential care facilities, by selected aspects of access to residential care: United States, 2010



Facilities with any residents
currently on waiting listFacilities where any of the
residents who moved out did so
because of costFacilities with any residents
by Medicaid

NOTE: Figure excludes cases with missing data. SOURCE: CDC/NCHS, National Survey of Residential Care Facilities, 2010. Residential care facilities, by percentage of residents receiving assistance with selected activities of daily living, United States, 2010

At least half of all residents in the facility



NOTE: Figure excludes cases with missing data.

SOURCE: CDC/NCHS, National Survey of Residential Care Facilities, 2010.

http://www.cdc.gov/nchs/nsrcf.htm



Centers for Disease Control and Prevention

CDC 24/7: Saving Lives. Protecting People. Saving Money through Prevention.

A-Z Index A B C D E F G H I J K L M N O P Q R S I U V W X Y Z

National Survey of Residential Care Facilities

National Survey of Residential Care Facilities

About NSRCF

What's New

Survey Methodology, Documentation, and Data Files

Survey Publications	and
Products	

Listserv

Related Sites

Surveys and Data Collection Systems

National Nursing Home Survey

National Home and Hospice Care Survey

National Study of Long-Term Care Providers NCHS Home > Surveys and Data Collection Systems > National Health Care Surveys

In 2010, the Centers for Disease Control and Prevention's National Center for Health Statistics (NCHS) conducted a new study of residential care communities. The National Survey of Residential Care Facilities (NSRCF) is a first ever survey of residential care providers.

Included are residential care facilities; assisted living residences; board and care homes; congregate care; enriched housing programs; homes for the aged; personal care homes; and shared housing establishments that are licensed, registered, listed, certified, or otherwise regulated by a state. NSRCF is designed to produce national estimates of these places and their residents.



What's New

Data Products

- New Release: 2010 National Survey of Residential Care Facilities – Public Use Files and Survey Documentation now available on the web.
- New Release: Lists of restricted variables for 2010 National Survey of Residential Care Facilities now available on the web

Publications

- Residential Care Facilities: A Key Sector in the Spectrum of Long-Term Care Providers in the United States: 2010 (12/2011)
- Design and Operation of the 2010 National Survey of Residential Care Facilities A [PDF - 2.1 MB] (11/2011)

Announcements

NCDCE Dublic Use Data Files and

National Center for Health Statistic

SEARCH

Tex	ct size: S	М	L	XL
⊳	Email page	е		
	Print page			
۲	Bookmark	and	d sh	are



Contact Us:

Long-Term Care Statistics Branch National Center for Health Statistics 3311 Toledo Road Hyattsville, MD 207

1-800-232-4636 (301) 458-4747

cdcinfo@cdc.gov

http://www.cdc.gov/nchs/nsrcf/nsrcf_questionnaires.htm

2010 NSRCF DATA DICTIONARY: FACILITY PUBLIC-USE FILE (REVISED 3/12/2012)

			2010 National Survey of Residentia	Care Facilities				
			Deta Dictionary					
			Facility Public-Use File	•				
* Technical notes on the use of nesting and weight variables are at the end of this data dictionary.								
QUESTION NUMBER	VARIABLE NAME	QUESTION TEXT	CODE CATEGORIES	UNWEIGHTED FREQUENCIES	WEIGHTED PERCENTAGES ¹	FACILITIES ASKED /RECODED	ADDITIONAL NOTES	
FACNUM	FACLID	Facility ID		FACUD is not the same as i use file. For requirements o cannot be linked using FAC		All		
	FACSIZE	Facility size defined by the number of beds	1=SMALL (4-10 beds)	626	49.6	All		
		reported in Resident Selection	2=MEDIUM (11-25 beds)	654	15.9			
		Questionnaire	3-LARGE (26-100 beds)	803	27.8			
			4-EXTRA LARGE (over 100 beds)	219	6.7			
F_514	CHAIN	is this facility owned by a chain, group, or	1 = YES	974	37.7	All		
		multi-fecility system?	2 = NO	1328	62.3			
Derived from F_\$15	OWN2	What is the type of ownership of this facility? Private for profit, Private	1 - PRIVATE, FOR PROFIT	1776	82.4	Al	3 code categories were recoded to 2 categories.	
		Nonprofit, or State, county, or local government	2-PRIVATE NONPROFIT OR STATE/COUNTY/LOCAL GOVT	526	17.6			
Derived from F_A1,	OCCU_CAT	Occupancy rate = 100*(total number of	1=1.0-65.0%	502	21.6	Al	Recoded from a continuous	
1_3		residents/ total number of residential care	2=65.1-80.0%	568	25.5		variable.	
		beds)	3=80.1-95.0%	738	27.7	1		
			4=95.1-100.0%	494	25.2	1		
Derived from	PERROOM1	Percent of resident living quarters that are	0.0 - 100.0%	2302	100.0			
F_ANEW2a, F_A2	PENDOM:	rooms designed for 1 person				~		
Derived from F_ANEW2b, F_ANEW2c, F_A2	PERROOM2	Percent of resident living quarters that are rooms designed for 2 or more persons	0.0 - 100.0%	2502	100.0	All		
Derived from F_ANEW4a, F_ANEW4b, F_A2	PERAPT1	Percent of resident living quarters that are studio or one bedroom apartments	0.0 - 100.0%	2502	100.0	All		

Upcoming NSRCF Products

- ASPE Issue Briefs, Spring and Summer 2012
 - Impact of the April 15, 2011 Proposed Rule on Medicaid HCBS Waivers
 - Medicaid in Residential Care
 - Resident Health Conditions/Functional States and Services
- NCHS/ASPE NSRCF Chart Book, 2013
 - Characteristics of communities and residents
- NCHS products underway, 2013
 - Dementia care
 - Medication management
 - Health information technology
 - Hospitalizations

National Study of Long-Term Care Providers

National Health Care Surveys



U.S. DEPARTMENT OF HEALTH AND HUMAN SERVICES Centers for Disease Control and Prevention National Center for Health Statistics



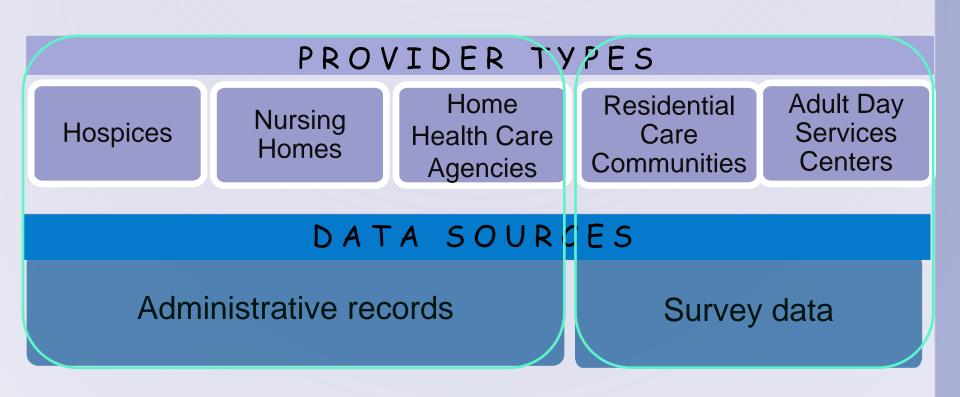
National Study of Long-Term Care Providers

Major Goals

- 1. Estimate the national supply of paid, regulated LTC providers
- 2. Estimate key policy-relevant provider characteristics
- 3. Estimate the national use of these providers
- 4. Estimate key policy-relevant user characteristics
- 5. Within the above goals, provide state estimates where feasible
- 6. Compare types of providers



NSLTCP Provider Types and Data Sources





National Study of Long-Term Care Providers

http://www.cdc.gov/nchs/nsltcp.htm



Centers for Disease Control and Prevention

CDC 24/7: Saving Lives. Protecting People. Saving Money through Prevention.

A-Z Index A B C D E F G H I J K L M N O P Q R S T U V W X Y Z

National Study of Long-Term Care Providers

National Study of Long-**Term Care Providers**

About NSLTCP

Listserv

Related Sites

Surveys and Data Collection Systems

National Nursing Home Survey

National Home and Hospice Care Survey

National Survey of **Residential Care** Facilities

The National Center for Health Statistics is launching a new National Study of Long-Term Care Providers (NSLTCP). NSLTCP will replace the previously conducted National Nursing Home Survey, National Home and Hospice Care Survey, and most recently, National Survey of Residential Care Facilities. NSLTCP will provide nationally representative

NCHS Home > Surveys and Data Collection Systems > National Health Care Surveys

statistical information about the supply and use of paid, regulated long-term care (LTC) providers in the United States. This study, which will be conducted every other year, is intended to enable efficient and timely monitoring of the diverse and evolving field of LTC and to help address the nation's information needs to inform future LTC policy.

For more information and announcements:

- Sign up for the Long-Term Care Listserv
- Leave a message at 301-458-4747

What's New

Announcement

National Study of Long-Term Care Providers Newsletter 🔂 [PDF - 159 KB]

For more information and announcements

- Sign up for the Long -Term Care Listserv
- Leave a message at 301-458-4747



SEARCH

Text size: S M L XL 😼 Email page Print page Bookmark and share



Contact Us:

- Long-Term Care Statistics Branch National Center for Health Statistics 3311 Toledo Road Hyattsville, MD 20782
- 1-800-232-4636 (201) 450 4747

For questions about NSLTCP or NSRCF:

Lauren Harris-Kojetin National Center for Health Statistics <u>fti3@cdc.gov</u> 301-458-4369

Manisha Sengupta National Center for Health Statistics <u>hku2@cdc.gov</u> 301-458-4754