#### Substance Use and Mental Disorders: Early Detection, Prevention and Treatment February 26, 2014





A Healthy People 2020 Progress Review



#### Howard K. Koh, MD, MPH Assistant Secretary for Health U.S. Department of Health and Human Services









#### **Overview and Presenters**

#### Chair

 Howard K. Koh, MD, MPH, Assistant Secretary for Health U.S. Department of Health and Human Services

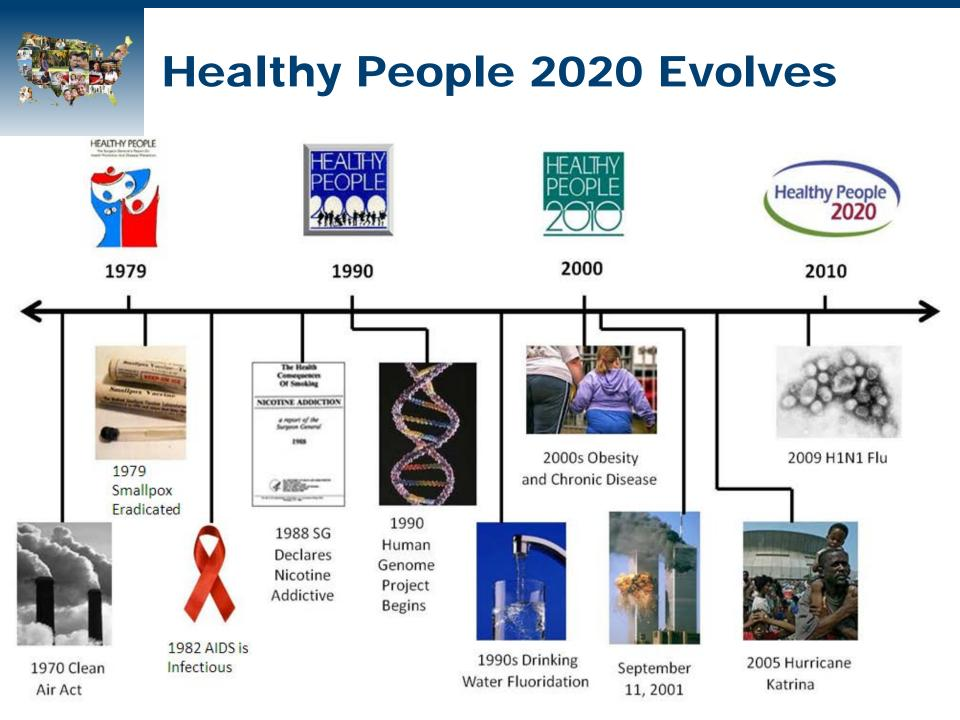
#### Presentations

- Rebecca Hines, MHS, Chief, Health Promotion Statistics Branch
  National Center for Health Statistics, Centers for Disease Control and Prevention
- Philip Wang, MD, DrPH
  Deputy Director, National Institute of Mental Health, National Institutes of Health
- Jack Stein, PhD, Director, Office of Science Policy and Communications National Institute on Drug Abuse, National Institutes of Health
- Frances M. Harding, Director, Center for Substance Abuse Prevention Substance Abuse and Mental Health Services Administration

#### **Community Highlight**

 Connie Smith, Prevention Branch Manager, Division of Behavioral Health Kentucky Department for Behavioral Health







#### **Burden of Substance Abuse**

#### Estimated costs

- Excessive drinking \$223.5 billion (2006)
- Illicit drug use \$193+ billion (2007)

#### Usage

- Current binge alcohol users about 59.7 million people aged 12 or older (2012)
- Current users of illicit drugs 23.9 million people aged 12 or older (2012)



# **Impact of Mental Disorders**

- A leading cause of:
  - Disability
  - Absenteeism and lost productivity in the workplace
- Mental disorders affect nearly 44 million adults (2012)
- \$300 billion spent on treatment (2012)
- Depression is associated with the development of hypertension, heart disease, diabetes, and stroke.



SOURCE: Prince M, Patel V, Shekhar S, et al. *LANCET 2007*:370(9590):859-877; Sing M, Hill S, Puffer L. DHHS Publication. No. SMA 01-3542. Rockville, MD: *CMHS, Substance Abuse and Mental Health Services Administration*. 2001.; National Survey on Drug Use and Health, SAMHSA, 2012.: Insel T. Assessing the state of America's mental health system. *Testimony before the Committee on Health, Education, Labor, and Pensions for the United States Senate*. 2013.; Wassertheil-Smoller S, Shumaker S, Ockene J, et al. *Arch Intern Med* 2004:(164):289-298. Carnethon M, Biggs M, Barzilay J, et al. *Arch Intern Med*. 2007:(167):802-807. Jonas BS, Mussolino ME. *Psycho Med* 2000:(62): 463-71.

# **Rebecca Hines, MHS**

Chief, Health Promotion Statistics Branch National Center for Health Statistics Centers for Disease Control and Prevention









## **Presentation Overview**

- Early Detection, Prevention & Treatment
  - Tracking the nation's progress
- Mental Health/Mental Disorders
  - Depression
  - Suicide
  - Serious Mental Illness (SMI)
- Substance Use
  - Excessive alcohol use



Illicit drug use



# **Tracking the Nation's Progress**

- 15 HP2020 Measurable Mental Health and Mental Disorders Objectives:
  - 2 Targets met
  - 1 Improving
  - 3 Little or No change
  - **5** Getting worse
  - 4 Baseline data only
- 34 HP2020 Measurable Substance Abuse Objectives:
  - 7 Targets met
  - 7 Improving
  - 8 Little or No change
  - 8 Getting worse
  - 4 Baseline data only



NOTES: The Substance Abuse Topic Area also contains 8 Informational objectives and 2 Developmental objectives. Measurable objectives are defined as having at least one data point currently available, and anticipate additional data points throughout the decade to track progress. Informational objectives, are a subset of measurable objectives that do not have a target. Developmental objectives lack baseline data and targets.

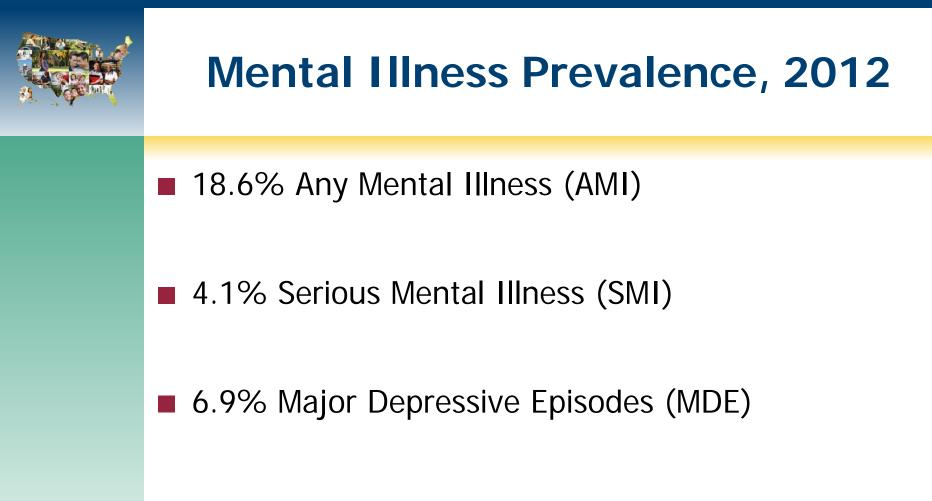


# **Impact of Mental Disorders**

- A leading cause of:
  - Disability
  - Absenteeism and lost productivity in the workplace
- Mental disorders affect nearly 44 million adults (2012)
- About \$300 billion spent on treatment (2012)
- Depression is associated with the development of heart disease, diabetes, and stroke



SOURCES: Prince M, et al. *LANCET 2007*:370(9590):859-877; Sing M, et al. DHHS Publication. No. SMA 01-3542. Rockville, MD: *CMHS, Substance Abuse and Mental Health Services Administration*. 2001; National Survey on Drug Use and Health, SAMHSA, 2012: Insel T. Assessing the state of America's mental health system. *Testimony before the Committee on Health, Education, Labor, and Pensions for the United States Senate*. 2013.; Centers for Disease Control and Prevention, Heart-Healthy and Stroke-Free: A Social Environment Handbook. accessed on 2/10/14 at: <u>http://www.cdc.gov/dhdsp/seh\_handbook.htm</u>.



National Survey on Drug Use and Health (NSDUH) is a critical mental health data source



NOTE: Data are for adults aged 18 years and over. SOURCE: National Survey on Drug Use and Health (NSDUH), SAMHSA.



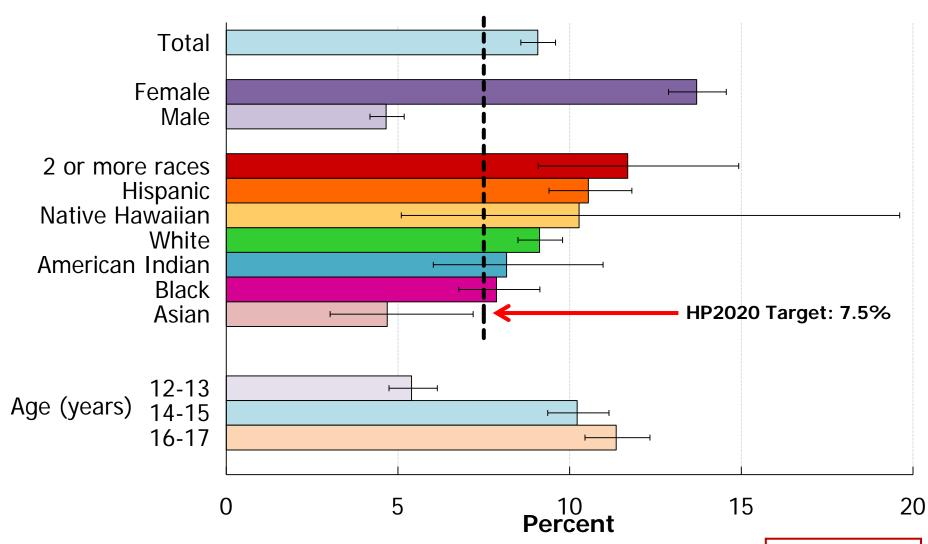
# **Depression and Suicide**

- Over 16 million adults reported major depressive episode (2012)
- Lifetime major depression for women is over double that of men
- Depression is a risk factor for suicide attempts
- More than 38,000 Americans died by suicide in 2010
  - 2<sup>nd</sup> for leading cause of death for ages 25-34 and 3<sup>rd</sup> for ages 10-14 and 15-24
  - 10<sup>th</sup> leading cause of death for all ages



SOURCES: National Survey on Drug Use and Health, SAMSHA; Centers for Disease Control and Prevention, accessed on 2/10/14 at: <u>http://www.cdc.gov/mentalhealth/basics/burden.htm</u>; Centers for Disease Control and Prevention, accessed on 2/10/14 at: http://www.cdc.gov/violenceprevention/suicide/riskprotectivefactors.html;Center for Disease Control and Prevention, Web-based Injury Statistics Query and Reporting System, http://webappa.cdc.gov/sasweb/ncipc/leadcaus10\_us.html.

#### Major Depressive Episode, Adolescents, 2012

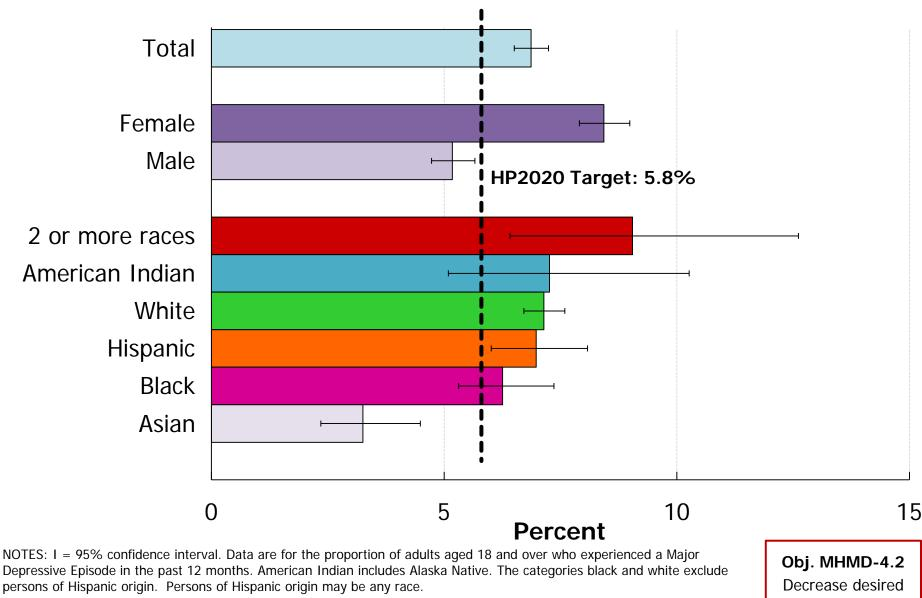


NOTES: I = 95% confidence interval. Data are for adolescents aged 12-17 years who reported having a Major Depressive Episode (MDE) in the past 12 months. American Indian includes Alaska Native. Native Hawaiian includes other Pacific Islander. The categories black and white exclude persons of Hispanic origin. Persons of Hispanic origin may be any race. SOURCE: National Survey on Drug Use and Health (NSDUH), SAMHSA.

Decrease desired

Obj. MHMD-4.1

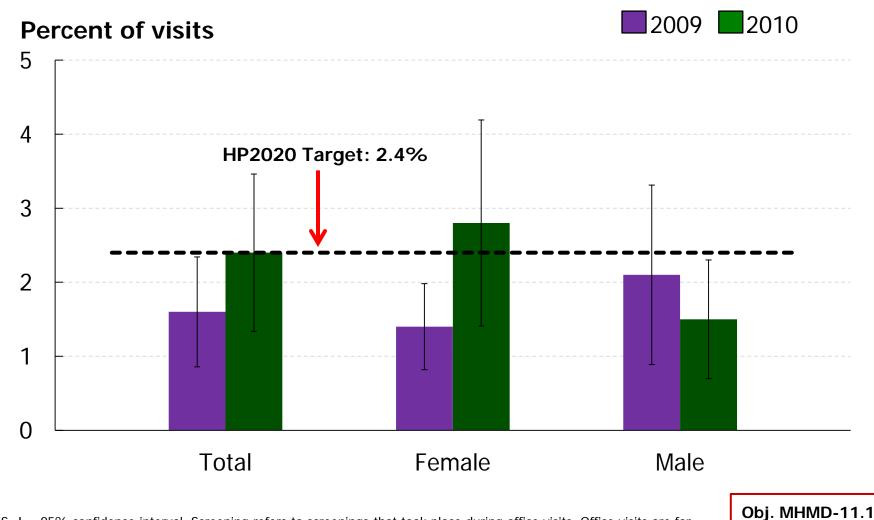
## Major Depressive Episode, Adults, 2012



SOURCE: National Survey on Drug Use and Health (NSDUH), SAMHSA.

14

## Visits to Primary Care Physicians that Included Depression Screening, Adults

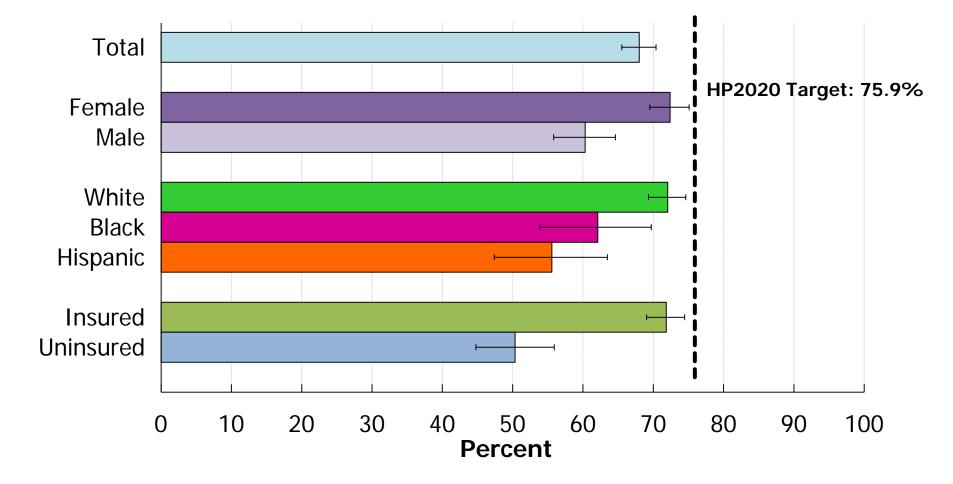


NOTES: I = 95% confidence interval. Screening refers to screenings that took place during office visits. Office visits are for adults age 19+ years.

SOURCE: National Ambulatory Medical Care Survey (NAMCS), NCHS/ CDC.

Increase desired

#### Adults With Major Depressive Episode Who Received Treatment, 2012

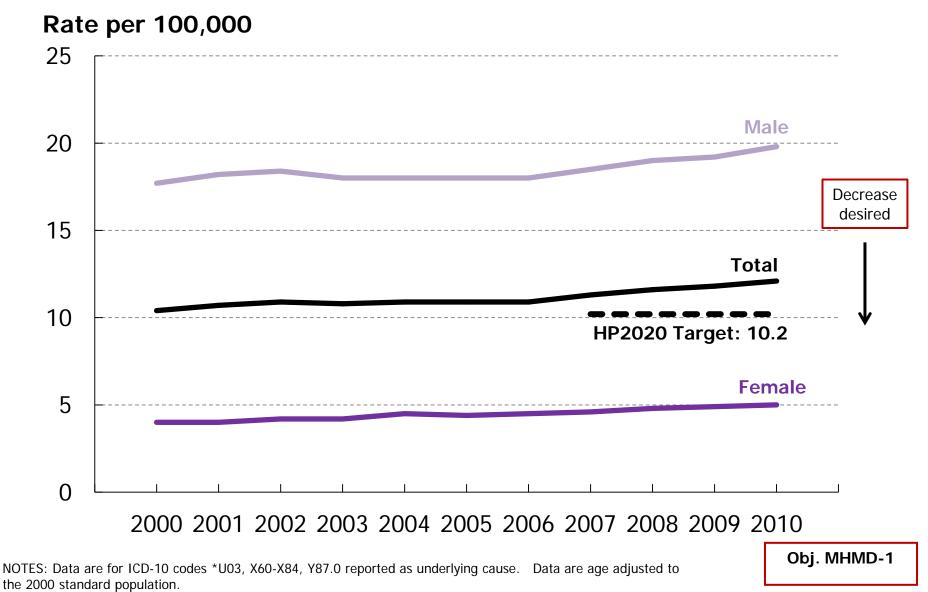


NOTES: I = 95% confidence interval. Data are for the proportion of adults aged 18 and over who experienced a Major Depressive Episode in the past 12 months. The categories black and white exclude persons of Hispanic origin. Persons of Hispanic origin may be any race. SOURCE: National Survey on Drug Use and Health (NSDUH), SAMHSA.

**Obj. MHMD-9.2** Increase desired

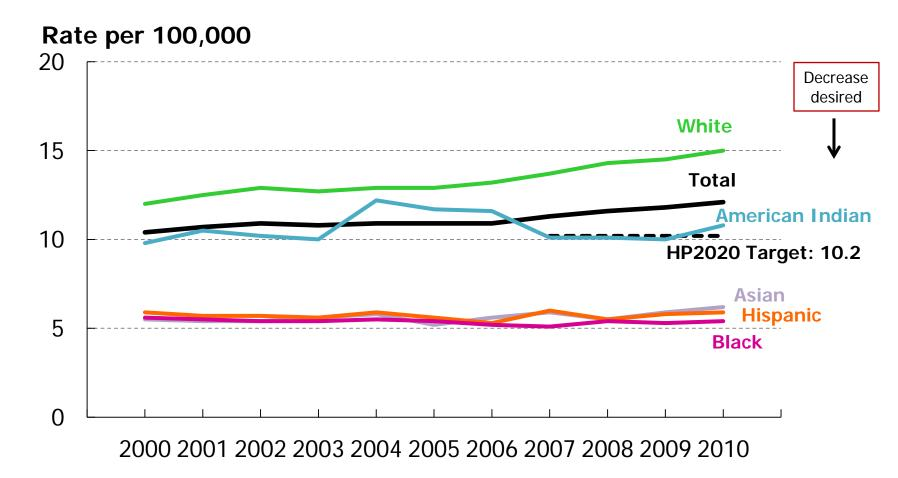
16

#### Suicide by Sex, 2000–2010



SOURCE: National Vital Statistics System-Mortality (NVSS-M), CDC/NCHS.

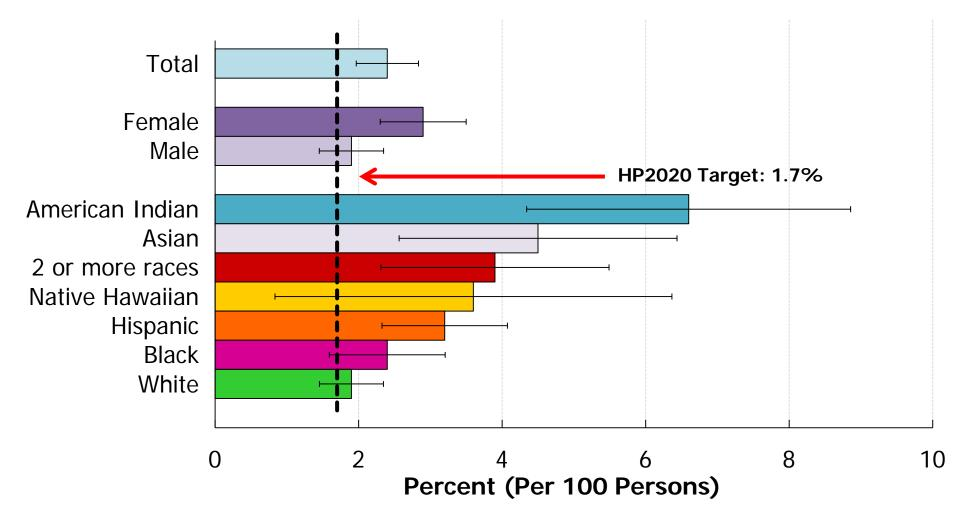
## Suicide by Race/Ethnicity, 2000-2010



NOTES: Data are for ICD-10 codes \*U03, X60-X84, Y87.0 reported as underlying cause. American Indian includes Alaska Native. Asian includes Pacific Islander. The categories black and white exclude persons of Hispanic origin. Persons of Hispanic origin may be any race. Data are age adjusted to the 2000 standard population. SOURCE: National Vital Statistics System-Mortality (NVSS-M), CDC/NCHS.

Obj. MHMD-1

#### Serious Suicide Attempts Among High School Students, 2011

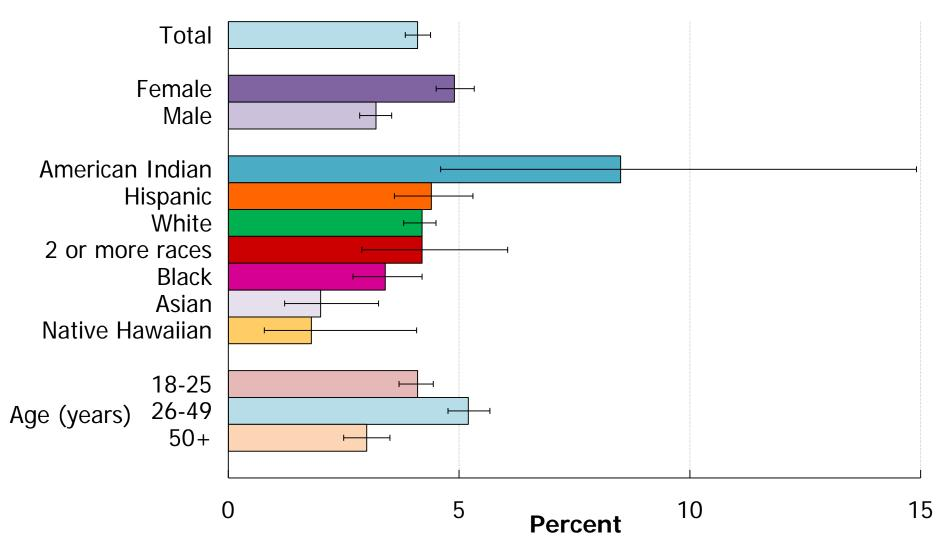


NOTES: I = 95% confidence interval. Data are for students in grades 9 through 12 who reported making suicide attempts that required medical attention in the past 12 months. American Indian includes Alaska Native. Native Hawaiian includes other Pacific Islander. The categories black and white exclude persons of Hispanic origin. Persons of Hispanic origin may be any race.

SOURCE: Youth Risk Behavior Surveillance System (YRBSS), CDC/NCHHSTP.

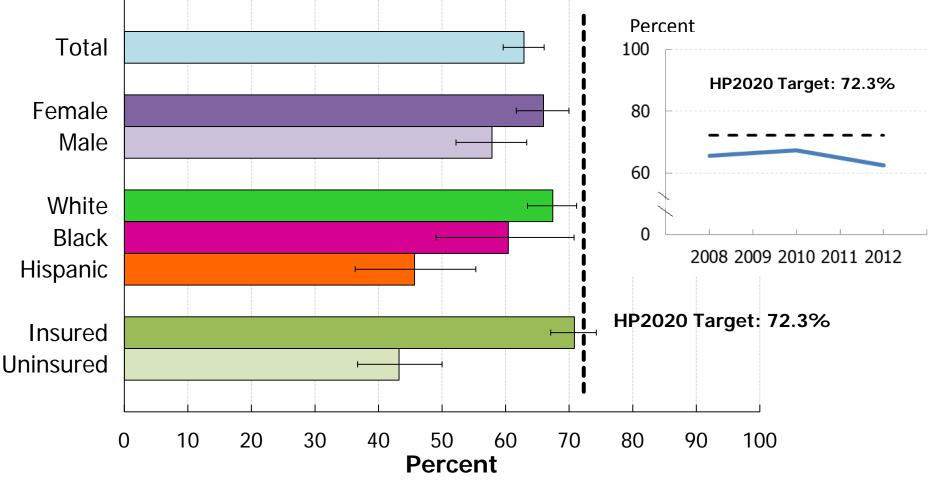
19

#### Serious Mental Illness, Adults, 2012



NOTES: I = 95% confidence interval. American Indian includes Alaska Native. Native Hawaiian includes other Pacific Islander. The categories black and white exclude persons of Hispanic origin. Persons of Hispanic origin may be any race. SMI is defined as mental illness that resulted in serious functional impairment, which substantially interfered with or limited one or more major life activities. SOURCE: National Survey on Drug Use and Health (NSDUH), SAMHSA.

#### Adults With Serious Mental Illness Who Receive Treatment, 2012



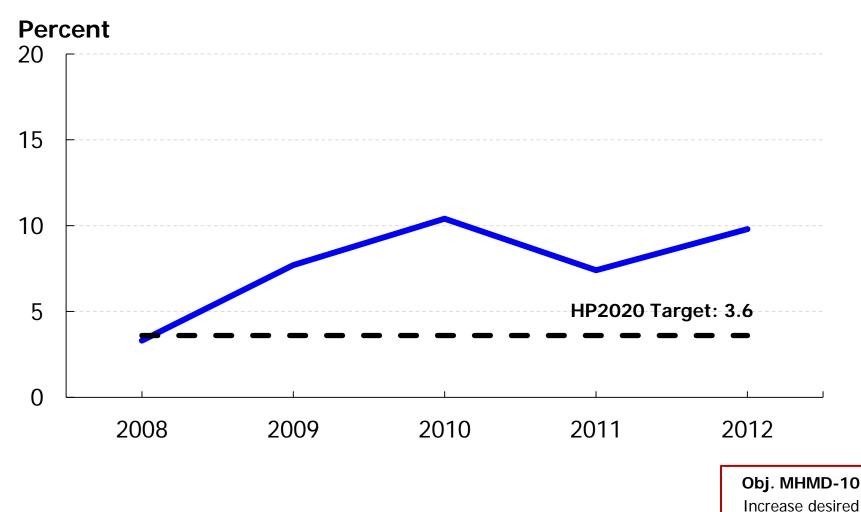
NOTES: I = 95% confidence interval. Adults are those people age 18 and over who received treatment for Serious Mental Illness. The categories black and white exclude persons of Hispanic origin. Persons of Hispanic origin may be any race. SMI is defined as mental illness that resulted in serious functional impairment, which substantially interfered with or limited one or more major life activities.

SOURCE: National Survey on Drug Use and Health (NSDUH), SAMHSA.

Obj. MHMD-9.1

Increase desired

#### Persons with Co-occurring Substance Abuse and Mental Disorders Who Received Treatment for Both Disorders, 2008-2010



SOURCE: National Survey on Drug Use and Health (NSDUH), SAMHSA.



# **Presentation Overview**

- Early Detection, Prevention & Treatment
  - Tracking the nation's progress
- Mental Health
  - Depression
  - Suicide
  - Serious Mental Illness (SMI)
- Substance Use
  - Excessive alcohol use
- Illicit drug use





## **Burden of Substance Abuse**

#### Estimated costs

- Excessive drinking \$223.5 billion (2006)
- Illicit drug use \$193+ billion (2007)

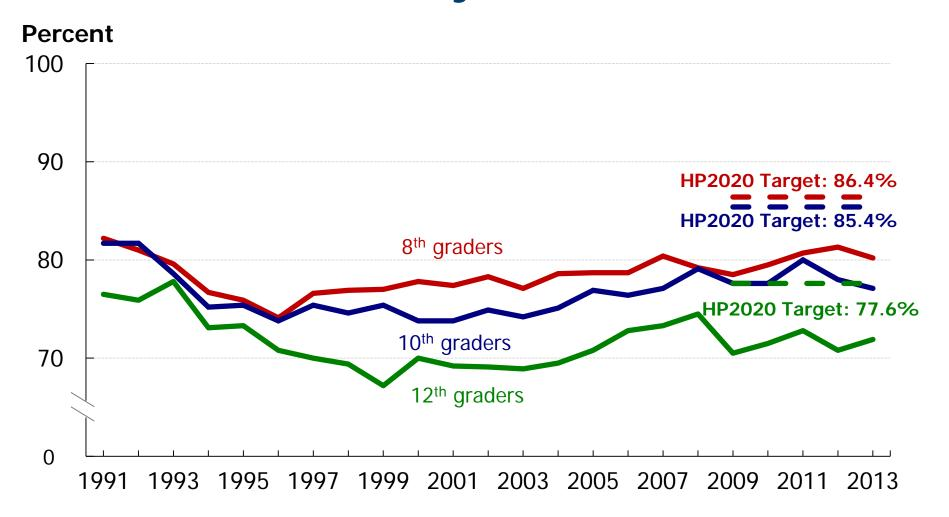
#### Usage

- Current binge alcohol users about 59.7 million people aged 12 or older (2012)
- Current users of illicit drugs 23.9 million people aged 12 or older (2012)



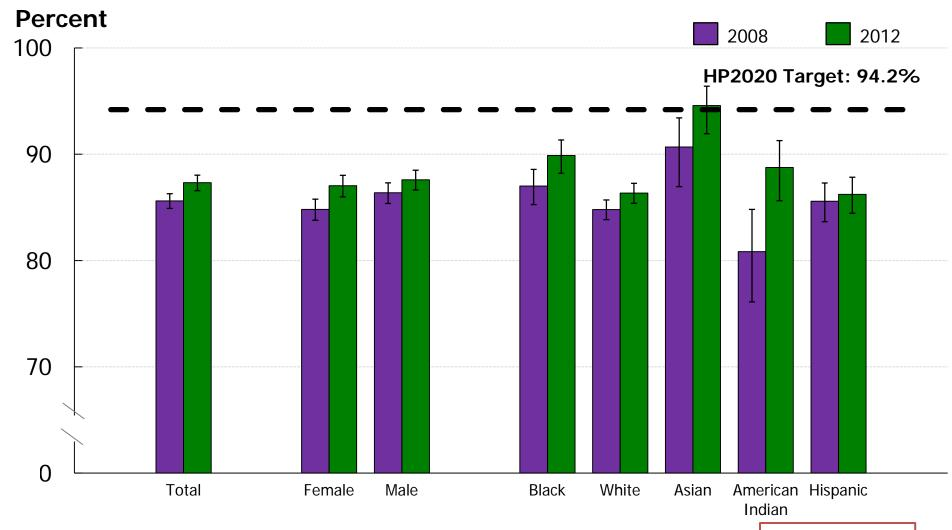
SOURCES: AJPM, 2011:41(5):516-524; The Economic Impact of Illicit Drug Use on American Society. Washington D.C. United States Department of Justice; National Survey on Drug Use and Health, SAMHSA.

#### Adolescent Disapproval of Drinking Alcohol Daily, 1991–2013



NOTES: Data are for students who report their disapproval of people who take 1-2 drinks nearly every day. SOURCE: Monitoring the Future (MTF), NIH/NIDA.

#### Adolescents Who Did Not Initiate Alcohol Use in the Past Year



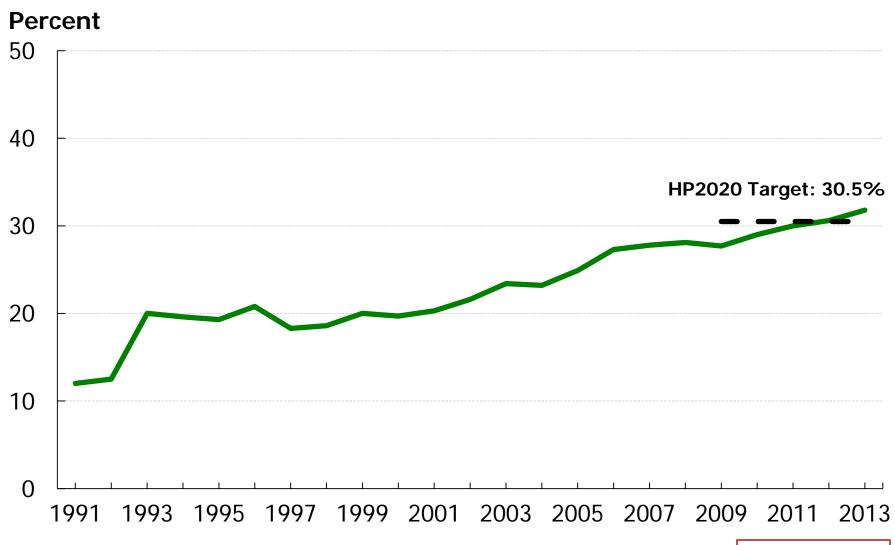
NOTES: I = 95% confidence interval. Data are for youth aged 12 - 17 year who remained alcohol free another year. American Indian includes Alaska Native. The categories black and white exclude persons of Hispanic origin. Persons of Hispanic origin may be any race.

SOURCE: National Survey on Drug Use and Health (NSDUH), SAMHSA.

Obj. SA-2.1

Increase desired

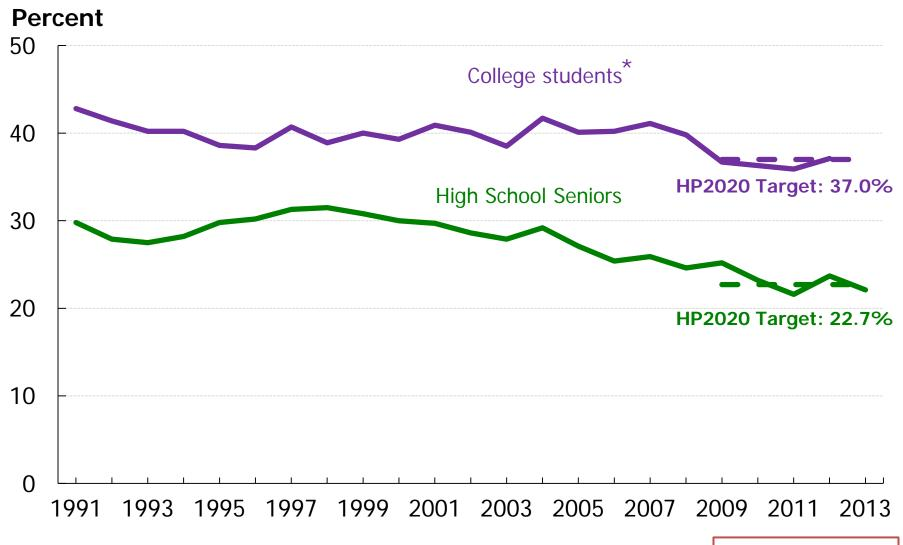
#### High School Seniors Who Never Used Alcohol, 1991–2013



NOTES: Data are for High School seniors who have never had more than just a few sips of alcohol in their life. SOURCE: Monitoring the Future (MTF), NIH/NIDA.

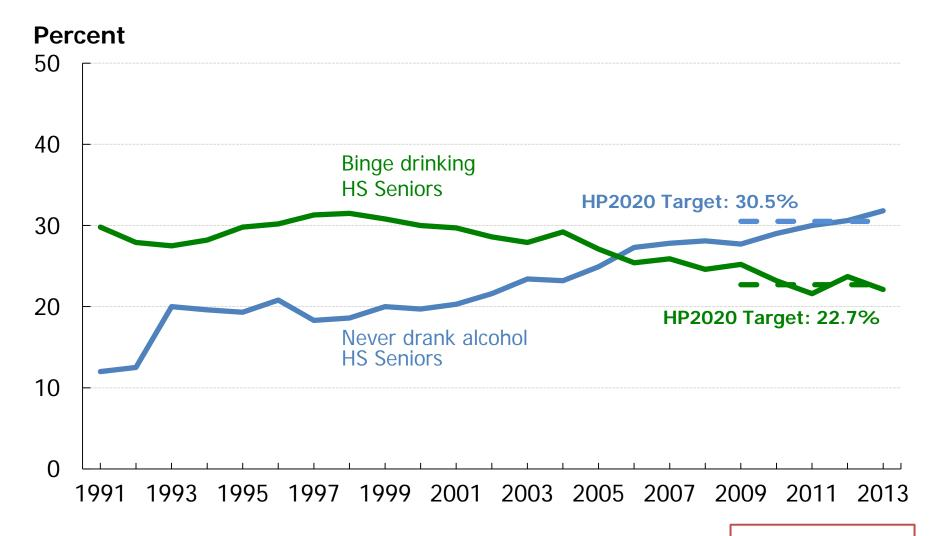
Obj. SA-2.3 Increase desired

## Binge Drinking, 1991–2013



NOTES: Binge drinking is defined as drinking five or more alcoholic beverages in a row during the past 2 weeks. \* The most recent year of data for college students is 2012. SOURCE: Monitoring the Future (MTF), NIH/NIDA. Objs. SA-14.1, 14.2 Decrease desired

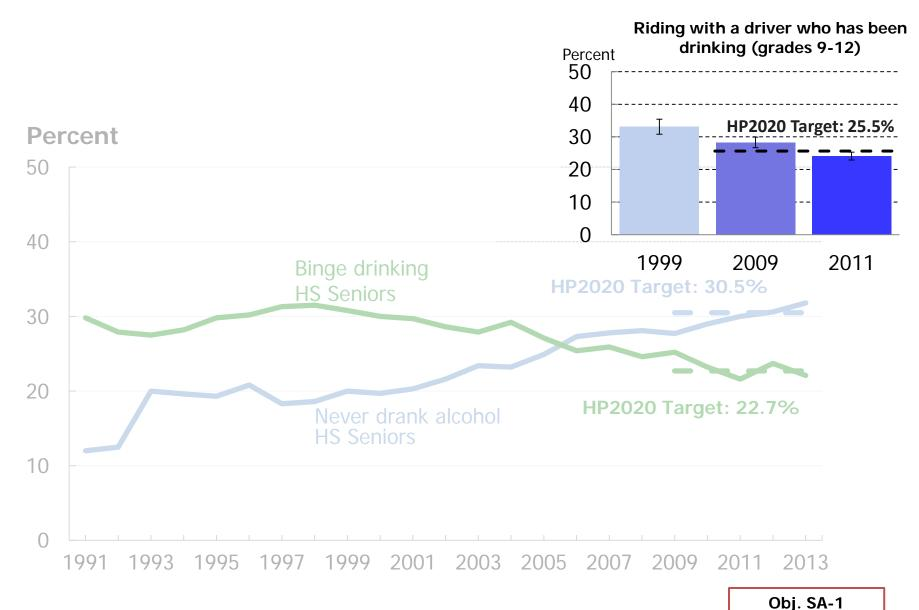
#### Alcohol Related Behavior, 1991–2013



NOTES: Binge drinking is drinking 5+ alcoholic beverages in a row during the past 2 weeks. Data for never drinking are for High School seniors who have never had more than just a few sips of alcohol in their life. SOURCE: Monitoring the Future (MTF), NIH/NIDA.

Objs. SA- 2.3, 14.1

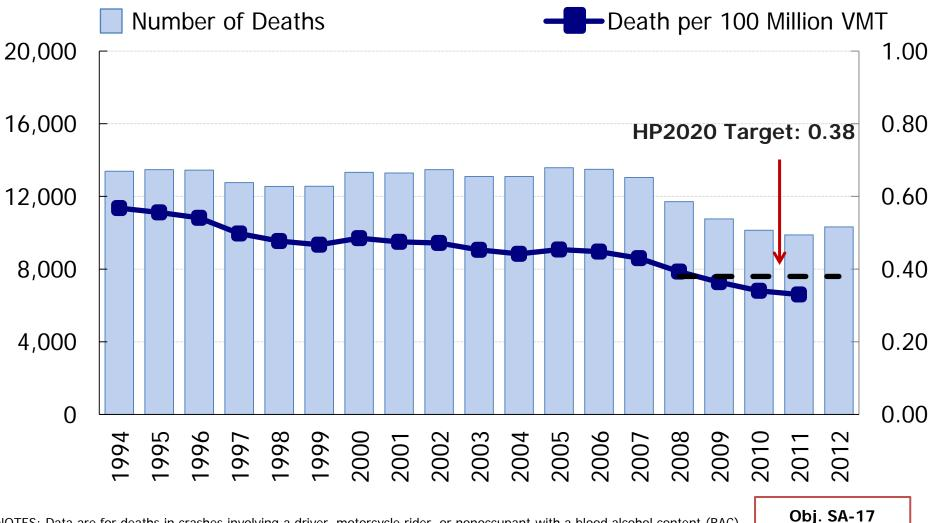
#### Alcohol Related Behaviors, 1991–2013



NOTE: Data for riding with a driver who has been drinking are for students in grades 9 – 12 during the past 30 days. SOURCE: Youth Risk Behavior Surveillance System (YRBSS), CDC/NCCDPHP.

Decrease desired

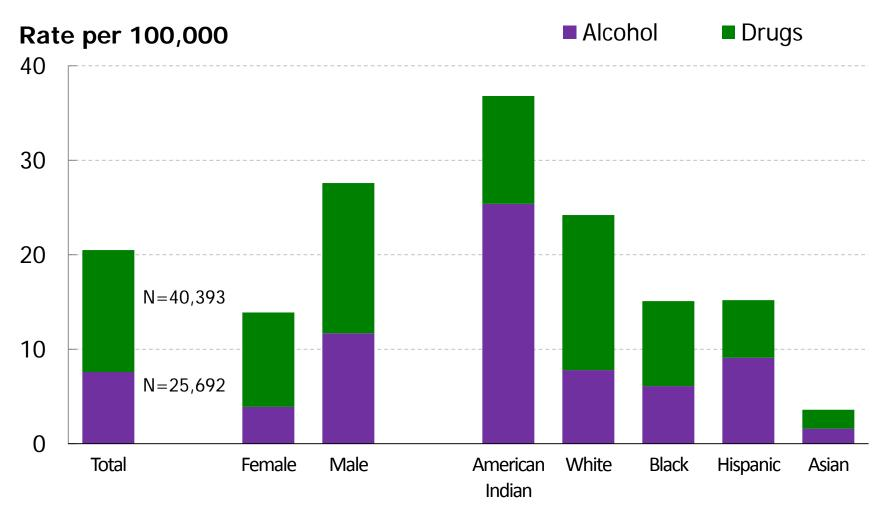
#### Alcohol-Related Motor Vehicle Crash Deaths, 1994–2012



NOTES: Data are for deaths in crashes involving a driver, motorcycle rider, or nonoccupant with a blood alcohol content (BAC) of .08 g/dL or greater. Vehicle miles traveled (VMT) data for 2012 are not yet available. SOURCE: Fatality Analysis Reporting System (FARS), DOT/NHTSA.

Decrease desired

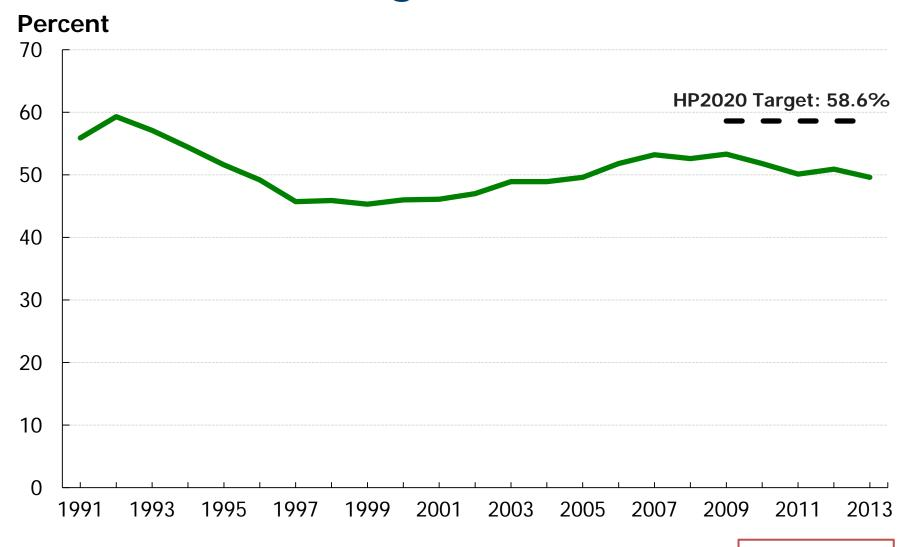
#### Alcohol and Drug-Induced Deaths, 2010



NOTES: ICD-10 codes for Alcohol and Drug -induced death can be found in National Vital Statistics Reports, Vol. 61, No. 4 (5/8/2013). Rates are age adjusted per 100,000 standard population. American Indian includes Alaska Native. The categories black and white exclude persons of Hispanic origin. Persons of Hispanic origin may be any race.

SOURCE: National Vital Statistics System—Mortality (NVSS-M), CDC/NCHS.

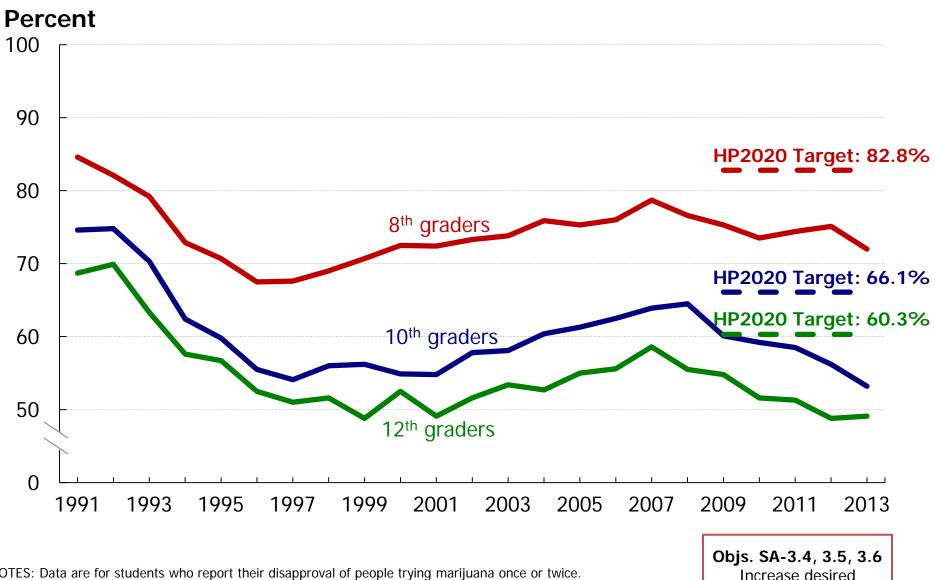
#### High School Seniors Who Never Used Illicit Drugs, 1991–2013



NOTES: Data are for High School seniors who have never used illicit drugs in their life. SOURCE: Monitoring the Future (MTF), NIH/NIDA.

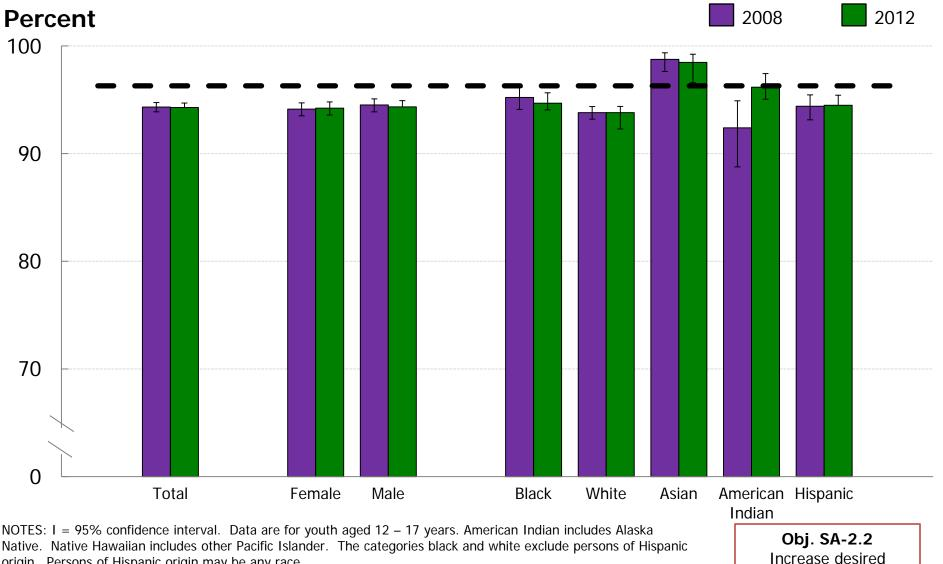
**Obj. SA-2.4** Increase desired

#### Adolescent Disapproval of Trying Marijuana, 1991–2013



NOTES: Data are for students who report their disapproval of people trying marijuana once or twice. SOURCE: Monitoring the Future (MTF), NIH/NIDA.

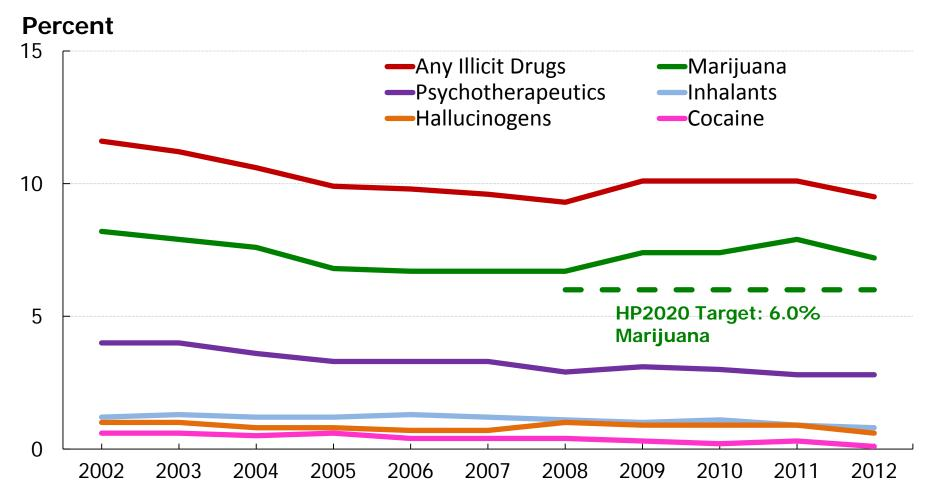
#### Adolescents Who Did Not Initiate Use of Marijuana in the Past Year



origin. Persons of Hispanic origin may be any race.

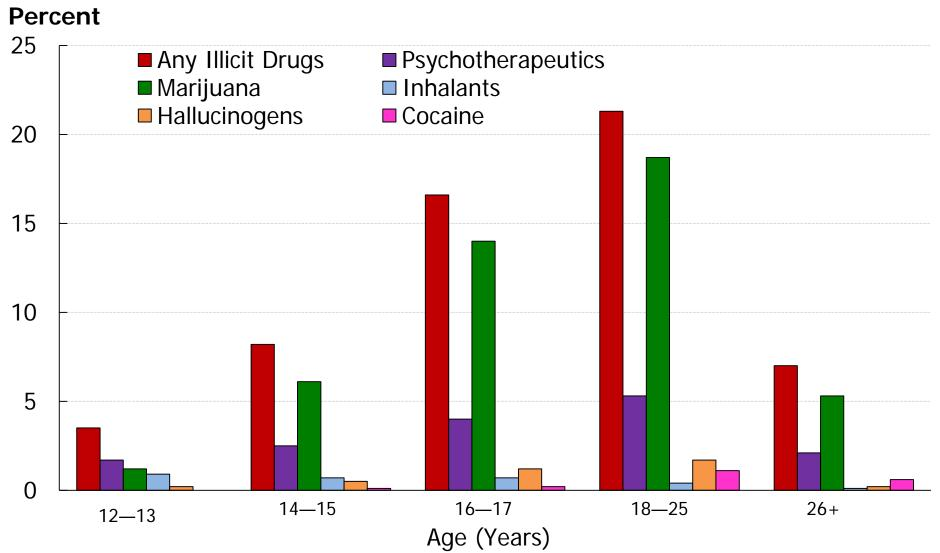
SOURCE: National Survey on Drug Use and Health (NSDUH), SAMHSA.

#### Illicit Drug Use in the Past Month Adolescents, 2002-2012



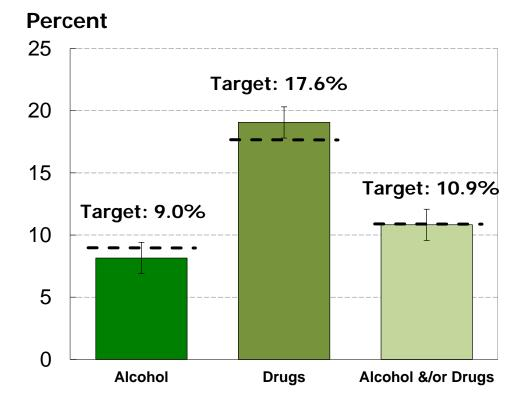
NOTES: Illicit Drugs include marijuana/hashish, cocaine (including crack), heroin, hallucinogens, inhalants, or prescriptiontype psychotherapeutics used nonmedically. Adolescents are those age 12-17. Marijuana use is use within the last 30 days. SOURCE: National Survey on Drug Use and Health (NSDUH), SAMHSA. **Obj. SA-13.2** Decrease desired

# Illicit Drug Use in the Past Month, 2012



NOTES: Illicit Drugs include marijuana/hashish, cocaine (including crack), heroin, hallucinogens, inhalants, or prescription-type psychotherapeutics used non-medically. The prevalence of past month cocaine use among adolescents aged 12–13 years is less than 0.1 percent and is not shown.

### Needing and Receiving Treatment for Alcohol and Drug Use, 2012



Admissions for injection drug use	2006	2011
Number	255,278	300,230
% change 2006-2011	17.6%	

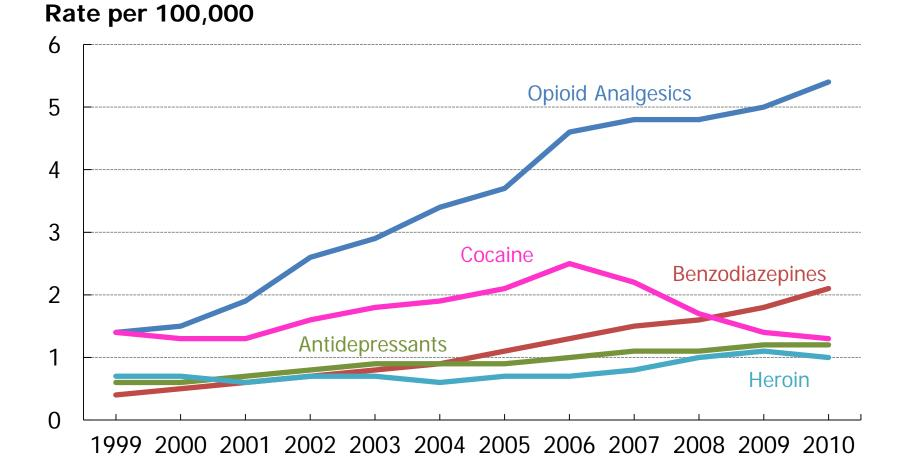
Target: 279,706 admissions

NOTES: Data are for people needing treatment for a drug and/ or alcohol problem if he or she was dependent on or abused alcohol and/or drugs or received specialty treatment in the past 12 months. Specialty treatment is treatment received at drug or alcohol rehabilitation facilities (inpatient or outpatient), hospitals (inpatient only), or mental health centers. SOURCES: Treatment Episodes Data System (TEDS), SAMHSA; National Survey on Drug Use and Health (NSDUH), SAMHSA.

Obj. SA-7, 8.1, 8.2, and 8.3 Increase desired

38

# Drug Overdose Deaths, 1999–2010



NOTE: Drug overdose deaths are identified using ICD-10 underlying cause code of X40-X44, X60-X64, X85, or Y10-14, and a multiple cause code of T40.2-T40.4 (opioid analgesics), T42.4 (benzodiazepines), T40.5 (cocaine), T43.0-T43.2 (antidepressants) or T40.1 (heroin). Drug categories are not mutually exclusive; deaths involving more than one drug category could be counted multiple times. SOURCE: National Vital Statistics System-Mortality (NVSS-M), CDC/NCHS.



# Key Takeaways - Substance Use

- Impact of drug and alcohol use varies widely across sex, race, and ethnicity
- Although rates are increasing, most people who need substance abuse treatment do not receive it
- Among 8-12 grade students, disapproval of marijuana and alcohol use decreases as actual use increases
- Steep increase in opioid overdose deaths since 2002
- Mixed progress thus far in the decade





# Key Takeaways - Mental Health

- In 2012, 6.9% of adults reported depression in the past 12 months
- 8.4% for women
- 5.2% for men
- Suicide rates have been increasing since 2000
  - Serious suicide attempts are about 1000 times as likely as completed suicides for adolescents
- About one-third of adults with Serious Mental Illness do not receive treatment in 2012
- 5 objectives moving away from target, 3 with little/no change



#### Substance Use and Mental Disorders: Early Detection, Prevention, and Treatment











#### Phil Wang, MD, DrPH Deputy Director National Institute of Mental Health (NIMH)









OFFICE OF DISEASE




#### **NIMH Strategic Plan**

#### Strategic Objective 1:

 Promote discovery in the brain and behavioral sciences to fuel research on the causes of mental disorders.

#### Strategic Objective 2:

- Chart mental illness trajectories to determine when, where, and how to intervene.
- Strategic Objective 3:
  - Develop new and better interventions that incorporate the diverse needs and circumstances of people with mental illnesses.





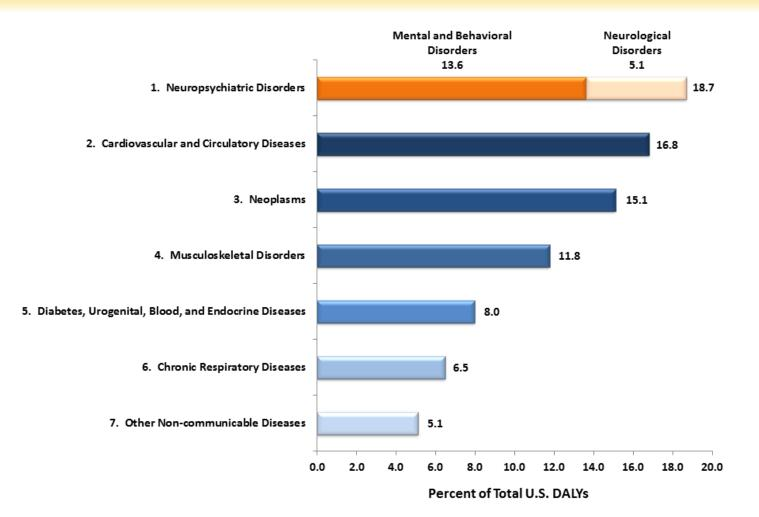
**Healthy People** 

2020

#### Strategic Objective 4:

 Strengthen the public health impact of NIMHsupported research.





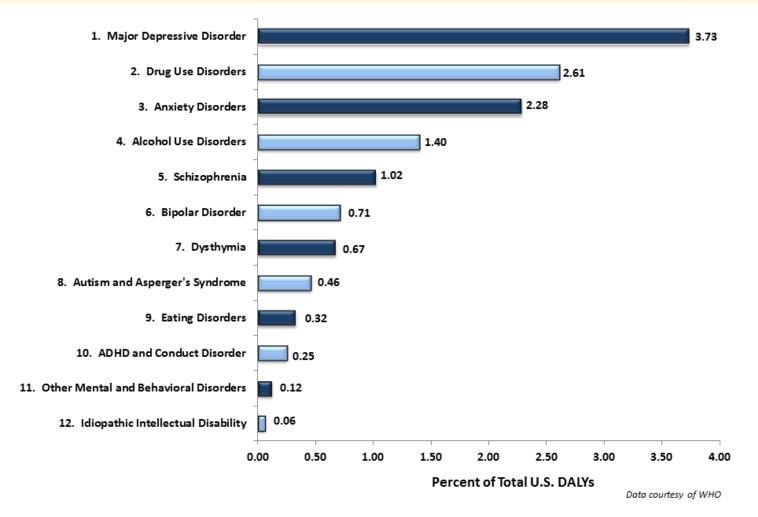




The World Health Organization (WHO), 2010 US Burden of Disease Collaborators, *JAMA*, 2013



#### U.S. Disability-adjusted Life Years (DALYs; 2010): Mental and Behavioral Disorders





2020

tional Institute

The World Health Organization (WHO), 2010 US Burden of Disease Collaborators, *JAMA*, 2013


46



## Healthy People 2020 Objectives: Mental Health and Mental Disorders

#### Suicide Prevention:

- MHMD-1
  - Reduce the suicide rate.
- MHMD-2
  - Reduce suicide attempts by adolescents.








# A Prioritized Research Agenda for Suicide Prevention: An Action Plan to Save Lives

- Developed by the Research
  Prioritization Task Force of the
  Action Alliance for Suicide
  Prevention
- Goal: Focus suicide research in the areas that show the most promise in reducing the rates of suicide morbidity (attempts) and mortality (deaths) in the United States, each by at least 20% in five years and by 40% or greater in ten years, *if fully implemented*.

#### A Prioritized Research Agenda for Suicide Prevention: An Action Plan to Save Lives

**Research Prioritization Task Force** 








## Suicide Prevention: Army STARRS

- Identify risk and protective factors for suicide and psychological health
- Inform the development of evidence-based interventions.
- Rapidly <u>deliver</u> "actionable" findings.



NIH National Institute of Mental Health





#### **Suicide Prevention:**

#### National Research Action Plan (NRAP)

- Improve coordination of agency research on:
  - Post-traumatic stress disorder (PTSD)
  - Traumatic brain injury (TBI)
  - Suicide

 Reduce the number of affected men and women through better prevention, diagnosis, and treatment.

#### **National Research Action Plan**

Responding to the Executive Order Improving Access to Mental Health Services for Veterans, Service Members, and Military Families (August 31, 2012)



#### The White House

Office of the Press Secretary



NIH National Institute of Mental Health



Immediate Release

August 31, 2012

Executive Order – Improving Access to Mental Health Services for Veterans, Service Members, and Military Families



### **Suicide Prevention: NIMH** Initiatives

- Emergency Department Safety Assessment and Follow-up Evaluation (ED-SAFE) Trial (U01-MH-088278)
- Pediatric Suicide Prevention in Emergency Departments (RFA-MH-14-070)
- NIMH Division of Intramural Research Programs: Ask Suicide-screening Questions (ASQ)
- Investigator-initiated Research Project Grants focused on suicide prevention








# **Healthy People 2020 Objectives:** Mental Health and Mental Disorders (continued)

#### Serious Mental Illness (SMI)

- MHMD-8
  - Increase the proportion of persons with SMI who are employed.
- **MHMD-9.1** 
  - Increase the proportion of adults aged 18 years and older with SMI who receive treatment.
- One example of an SMI:
  - Schizophrenia





2020



In a given year, ~0.7% (range = 0.5-1%) of the U.S. adult population has schizophrenia.\*





\*Regier et al., Arch Gen Psychiatry, 1993; Saha et al., PLoS, 2005



- In a given year, ~0.7% (range = 0.5-1%) of the U.S. adult population has schizophrenia.\*
- Onset of the first psychotic episode of schizophrenia is typically preceded by a high-risk period, known as the prodrome.
  - Targeted intervention during the prodromal period may prevent worsening of symptoms/onset of disorder.





\*Regier et al., Arch Gen Psychiatry, 1993; Saha et al., PLoS, 2005



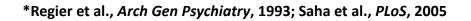
- In a given year, ~0.7% (range = 0.5-1%) of the U.S. adult population has schizophrenia.\*
- Onset of the first psychotic episode of schizophrenia is typically preceded by a high-risk period, known as the prodrome.
  - Targeted intervention during the prodromal period may prevent worsening of symptoms/onset of disorder.
- Each year, ~100,000 adolescents and young adults have a first psychotic episode.
  - Multicomponent intervention during the first episode to prevent longterm disability.



55



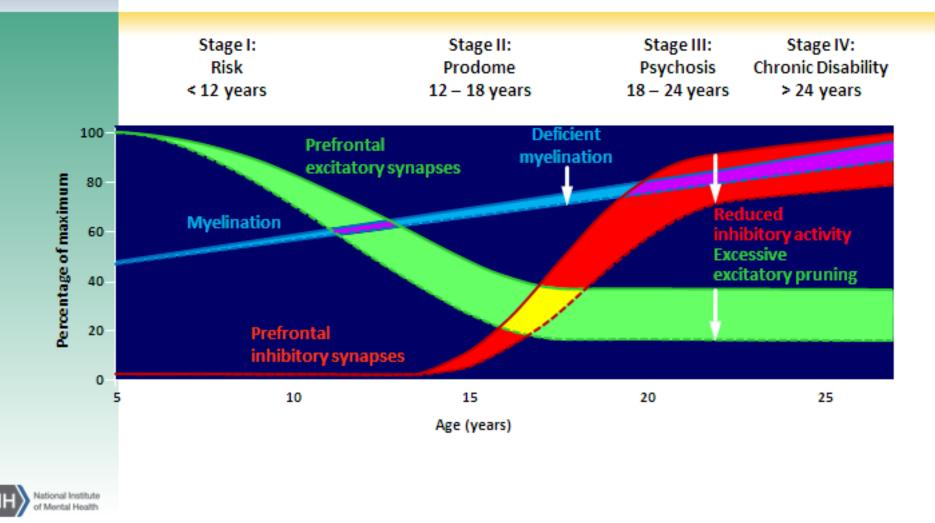
- In a given year, ~0.7% (range = 0.5-1%) of the U.S. adult population has schizophrenia.\*
- Onset of the first psychotic episode of schizophrenia is typically preceded by a high-risk period, known as the prodrome.
  - Targeted intervention during the prodromal period may prevent worsening of symptoms/onset of disorder.
- Each year, ~100,000 adolescents and young adults have a first psychotic episode.
  - Multicomponent intervention during the first episode to prevent longterm disability.
- The average period of untreated psychosis is estimated to be ~110 weeks.
  - Focus on community-based interventions to decrease the duration of untreated psychosis.



Iontal Hoal

Healthy People

#### SMI: Schizophrenia as a Neurodevelopmental Disorder

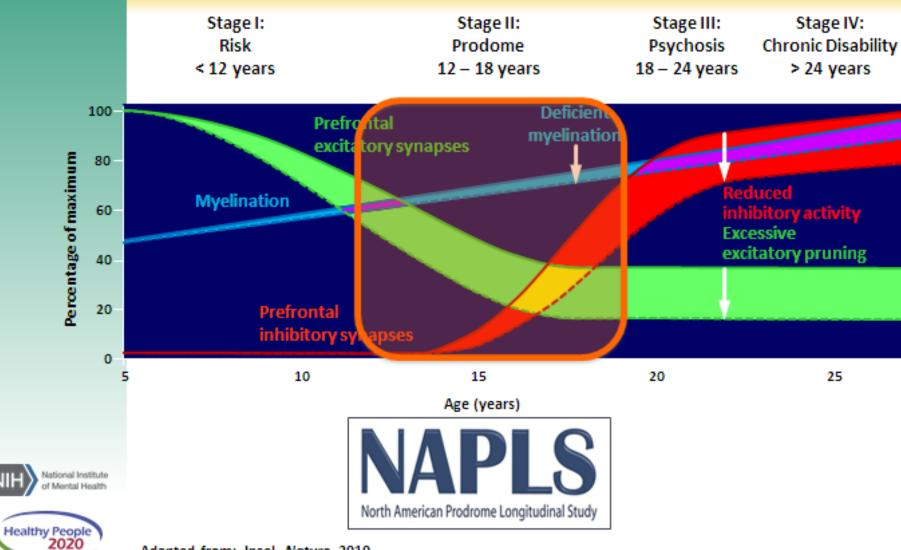


Adapted from: Insel, Nature, 2010

Healthy People

#### SMI:

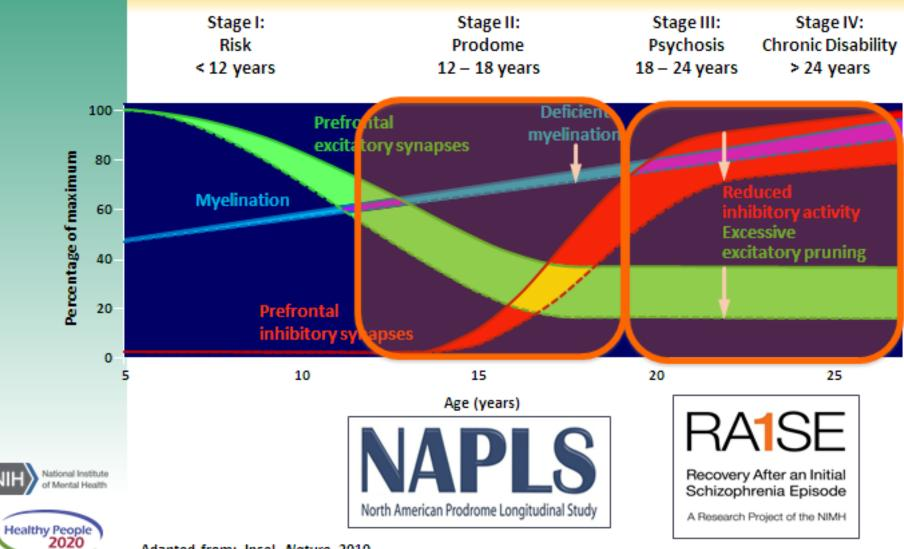
#### Schizophrenia as a Neurodevelopmental Disorder



Adapted from: Insel, Nature, 2010

SMI:

## Schizophrenia as a Neurodevelopmental Disorder



Adapted from: Insel, Nature, 2010

18



#### EP3: Early Prediction and Prevention of Psychosis

- A priority initiative for NIMH for the next five years.
- Aims to support accelerated research on:
  - The detection of risk states for psychotic disorders;
  - Preventing onset of psychosis in high-risk individuals; and,
  - Reducing the duration of untreated psychosis in people who have experienced a first psychotic episode.
- Relevant funding announcements:
  - Research to Improve the Care of Persons at Clinical High Risk for Psychotic Disorders
    - RFA-MH-14-210; RFA-MH-14-211; RFA-MH-14-212
  - Reducing the Duration of Untreated Psychosis in the United States
    - PAR-13-187; PAR-13-188





#### **Early Detection, Prevention, and Treatment**

#### NIMH envisions a world in which mental illnesses are prevented and cured.



NIH National Institute of Mental Health



# **Substance Abuse**

#### Jack B. Stein, Ph.D. National Institute on Drug Abuse (NIDA)







# **National Institute on Drug Abuse**

Mission: To lead the Nation in bringing the power of science to bear on drug abuse and addiction.

- support and conduct research across a broad range of disciplines.
- Ensure rapid and effective dissemination of research to improve prevention and treatment and inform policy.

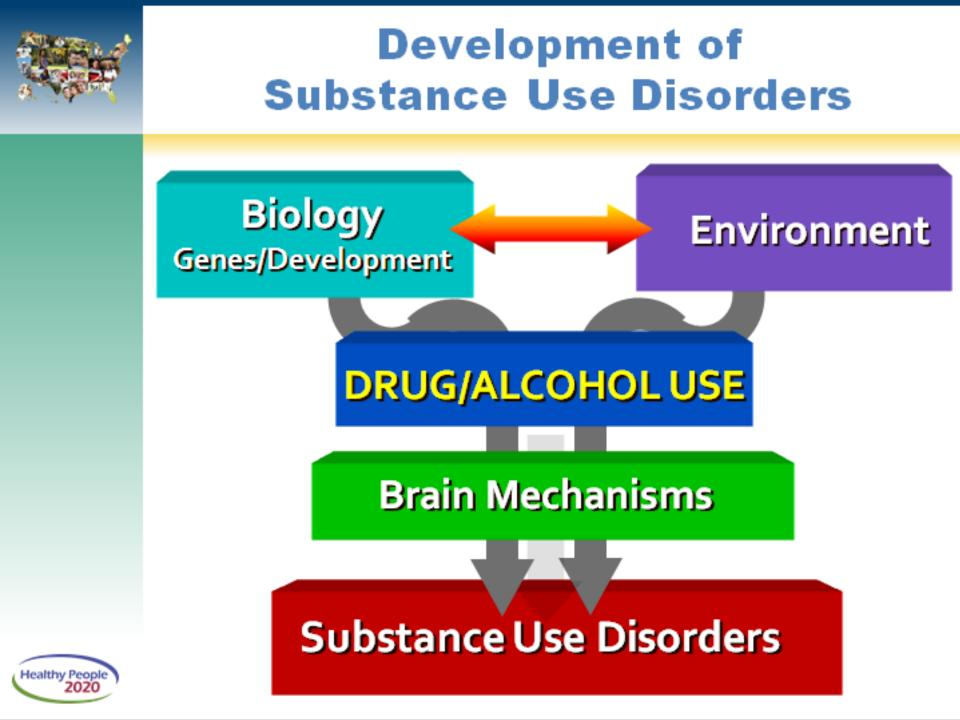




# **Presentation Overview**

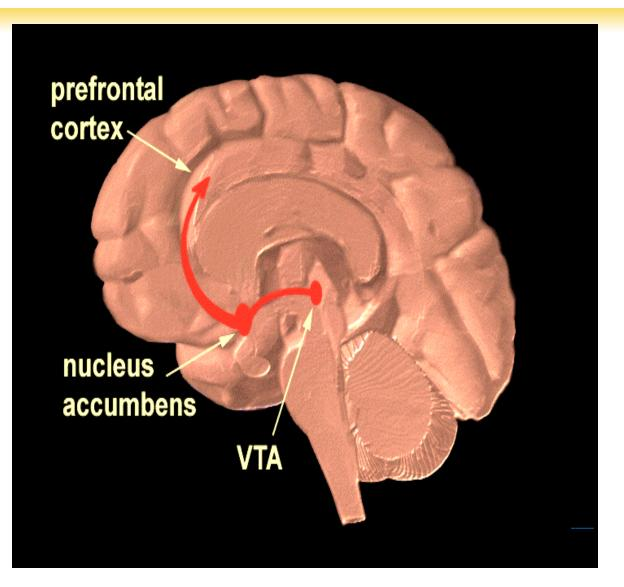
- Understanding Substance Use Disorders: What Research Has Taught Us
- Healthy People 2020: Substance Abuse Goals/Objectives
  - Significant Findings
  - Key Initiatives







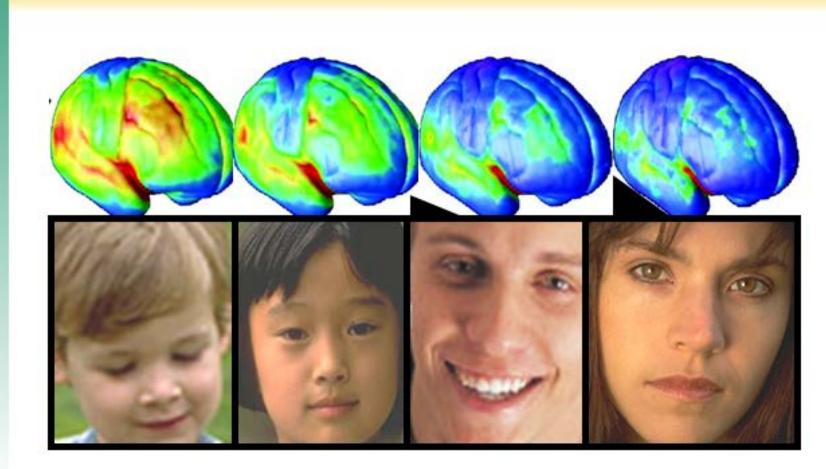
# **Drugs Affect Key Brain Circuits**







# Adolescents' Brains are Still Developing...







# Healthy People 2020: Substance Abuse Goals/Objectives

- I. Policy and Prevention
  - Initiation of use
  - Disapproval/perception of risk

# II. Screening and Treatment

- Specialty care treatment
- Referral/follow-up by medical community
- III. Epidemiology and Surveillance
  - Use patterns
  - Health consequences

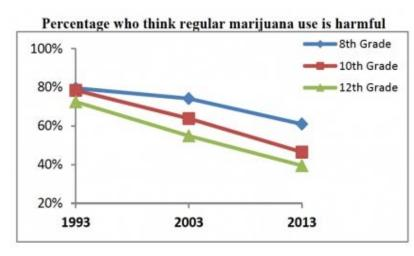


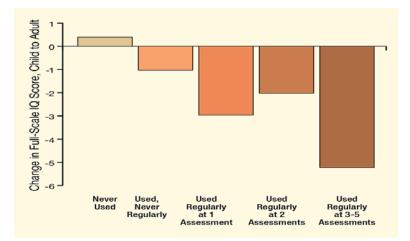


# I. Policy and Prevention: <u>Significant Findings</u>

% of high-school students who see "great risk" from being regular marijuana users has dropped dramatically in the past 10 years (Johnston, 2013)

Early-onset, regular
 marijuana use is linked to
 IQ decline (Meier, 2013)









# I. Policy and Prevention: Key Initiatives

#### "Public Health Impact of the Changing Policy/Legal Environment for Marijuana"

- Youth exposure to marijuana and other drugs
- education and professional achievement
- risky behaviors (drugged driving; HIV)
- mental health
- "Using Social Media to Understand and Address Substance Use and Addiction"
  - role of social media in reducing risk behaviors associated with the alcohol, tobacco, and other drug use





# II. Screening and Treatment: <u>Significant Findings</u>

- Screening and brief intervention promoted marijuana abstinence and reduced consumption among emergency department patients (Bernstein, et al., 2009)
- Medications for opioid addiction have been adopted in fewer than half of private sector treatment programs; in programs that have, only about 35% of patients receive them (Knudsen, et al., 2011)





# II. Screening and Treatment: Key Initiatives

#### "Screening, Brief Intervention, and Referral to Treatment (SBIRT) in Primary Care"

- feasibility of implementing SBIRT in primary care settings
- Effects on health care outcomes
- "Health Services and Economic Research on the Prevention and Treatment of Drug, Alcohol, and Tobacco Abuse" (NIDA/NIAAA)
  - Clinical improvement
  - Organization/delivery of services
  - Implementation
- Healthy People 2020
- Cost



## III. Epidemiology and Surveillance: <u>Significant Findings</u>

 Home visits by nurses to low-income first-time mothers results in children less likely to use alcohol, cigarettes, or marijuana at age 12 (Olds, et al., 2012)

- Community-based universal interventions reduce youth substance use, including prescription drugs (Spoth, et al., 2013)
- Prescription drug monitoring programs show promise at curbing abuse (Deyo, et al., 2013)






## III. Epidemiology and Surveillance: Key Initiative

#### "Prescription Drug Abuse Research"

- factors contributing to prescription drug abuse
- adverse medical, mental health, and social consequences
- effective prevention and treatment service delivery approaches
- behavioral and pharmacological treatments, including overdose prevention (e.g., intranasal naloxone formulations)







### **Collaborative Research on Addictions at NIH (CRAN)**







integrate resources and expertise to advance alcohol, tobacco, and drug use and addiction research and public health outcomes











# NIDA**MED**



www.drugabuse.gov

## **SAMHSA's Prevention Efforts**







#### Frances M. Harding, Director Center for Substance Abuse Prevention

Substance Abuse and Mental Health Services Administration









## Substance Abuse and Mental Illness Are Linked



Substance abuse and mental illness <u>share</u> <u>risk and protective factors.</u>

- Up to <u>half of people</u> with a serious mental illness will develop a substance use disorder at some time in their lives.
- People with a substance use disorder are almost <u>three times</u> as likely to have a serious mental illness as those who do not have a substance use disorder.
- <u>Three in four</u> mental illnesses emerge early in life and <u>1 in 5</u> children have had a serious mental disorder.

#### SAMHSA's Strategic Initiative #1: Prevention of Substance Abuse and Mental Illness







#### **Top Priorities**

- Prevent substance abuse and improve wellbeing in states, territories, and tribes.
- Establish prevention of underage drinking as a priority issue for states, territories, tribal entities, colleges and universities, and communities.
- Increase public knowledge of the warning signs
  for suicide and actions to take in response.
  - Surgeon General's National Strategy on Suicide Prevention
- Reduce prescription drug misuse and abuse.



**Partnerships for Success Grant Program** 

Addresses two of the nation's top substance abuse prevention priorities:

Underage drinking among persons aged 12-20

Prescription drug misuse and abuse among persons aged 12-25





## Partnerships for Success Grant Program Outcomes in Kentucky

Statewide needs assessment identified seven communities:

- Capacity built among state, Regional Prevention Centers, and coalitions
- In just one year, since 2012:
  - 19 permanent prescription drug dropboxes installed
  - Statewide conference for law enforcement personnel
  - Implementation of evidence-based school curriculum





**Healthy People** 

## National Underage Drinking Prevention Media Campaign -*Talk. They Hear You.*

- Launched in May 2013. Provides parents and other caregivers of children aged 9-15 with advice on how to talk to their kids about the dangers of underage drinking.
- As of January 2014, the campaign has achieved an 11 to 1 return on the national media campaign contract in advertising equivalency totaling more than \$11.3M.
- The Campaign has achieved over 1.16 billion impressions , including:
  - 206 million from news stories: Today Show, NPR, Fox Boston
  - 544 million from the TV PSA
  - 59 million from placement of PSAs in Times Square, shopping malls, airports, and the DC area transit system
- Interactive Web-based simulation to help parents practice tough conversations with their child on alcohol use





Technology-based Products to Prevent High-Risk Drinking Among College Students Challenge

Why: Excessive and underage drinking among college students are significant public health problems

What:Tech-based products to decrease the acceptability of and engagement in high-risk drinking among college students

Dates:Submission period was May 24 - July 8, 2013; winners were announced on September 13, 2013





## Technology-based Products to Prevent High-Risk Drinking Among College Students Challenge

### Winners

First place (\$60,000) – Syracuse University

BeWise – interactive website re: alcohol poisoning

Second place (\$30,000) – University of Central Florida

- Expectancy Challenge Alcohol Literacy Curriculum mobile app
- > Third place (\$10,000) University of Tennessee
  - Alcohol and You Online module for all first-year students





## **Suicide Prevention**

- Suicide is the third leading cause of death among 15 to 24 year olds.
- For every youth who dies by suicide, 100 to 200 attempts are made.
- LGBT (lesbian, gay, bisexual, transgender) youth are 2 to 3 times more likely to die by suicide than other youth.





### State and Tribal Youth Suicide Prevention Grant Program Outcomes in Tennessee

- Supports states and tribes in developing and implementing youth suicide prevention and early intervention strategies, grounded in public/private collaboration.
- In two years, since 2011:
  - Provided gatekeeper training to 650 staff
  - Gains in knowledge of suicide and self-efficacy to prevent it
  - Developed curriculum for juvenile justice settings





## **Project LAUNCH Outcomes in Maine**

Project LAUNCH (Linking Actions for Unmet Needs in Children's Health) promotes children's wellness, birth to age 8.

#### > Maine's project was funded in FY 2008:

- Targets one of its rural and highly impoverished counties
- Supports families with high-risk pregnancies
- Data show promising results:
  - Rates of adequate prenatal care for teen mothers (ages 12-19) rose from 62 percent to 85 percent 4 years into the grant.





SAMHSA's Strategic Initiative #1: Prevention of Substance Abuse and Mental Illness







#### Looking Toward the Future

- Marijuana use
- Psychosis
- Expanding mental health promotion to coalitions and communities
- Underage drinking prevention, especially among college students
- Suicide prevention, including a focus on people in mid-life








## Kentucky as Commonwealth

- Approximately 4.4 million people living in 120 counties
- *Kentucky is one of the poorest states in the nation*, with an average 2006-2010 rate of **17.7%** living below the poverty level (*compared to* **13.8%** *for the US*)
- Predominantly Caucasian: 88.9% Caucasian, 8.0% African-American, 1.3% Asian/Pacific Islander and 0.3% Native American
- Hispanic or Latino individuals of any race comprise **3.2%** of the population



## **Kentucky's Substance Abuse Prevention System**

- Kentucky has a well-developed system of prevention at the state, regional and county levels
- Regional Prevention Centers (RPCs) have been in place for 20 years. RPCs are housed in the 14 Community Mental Health Centers across the state and provide technical assistance and training to individuals and coalitions in their region

#### Comprehend Prevention Enhancement Sites (PES) include alcohol, tobacco, marijuana, Fetal Seven Counties Bluegrass Pathways Alcohol Spectrum Disorder and faith based, are statewide sites that provide Communicare Mountain research, technical assistance and Kentucky training to the RPCs and community River Adanta coalitions in their specialty area LifeSkills Cumberland

Northkey

February

2014

### State, Regional and County Prevention Infrastructure

#### STATE

• Prevention Branch within the Department of Behavioral Health

NEEDS ASSESSMEN

SUSTAINABILIT

PETENCE

CAPACIT

BUILDING

STRATEGIC

PLANNING

LANNING

**EVALUATION** 

IMPLEMENTATION

**NPLEMENTATION** 

- State Epidemiologic Outcomes Workgroup (SEC
- Data Warehouse
- Prevention Training Academy
- Requirement for national certification of prevent

#### **REGIONAL (14 Regions)**

- Master Trainers
- Prevention Enhancement Sites
- Staff support and technical support to regional a county coalitions

#### LOCAL

 County level coalitions (local ASAP boards: community members and agency representatives)

February

2014

## **Partnerships for Success Priorities**

#### Underage drinking among persons aged 12-20

• SA-14: Reduce the proportion of persons engaging in binge drinking of alcoholic beverages

## Prescription drug misuse and abuse among persons aged 12 to 25

• SA-19: Reduce the past-year nonmedical use of prescription drugs

#### Seven regional sub-recipients cho core indicators

- Rates of alcohol and prescription d
- Regional staffing
- Regional funding
- Overall capacity



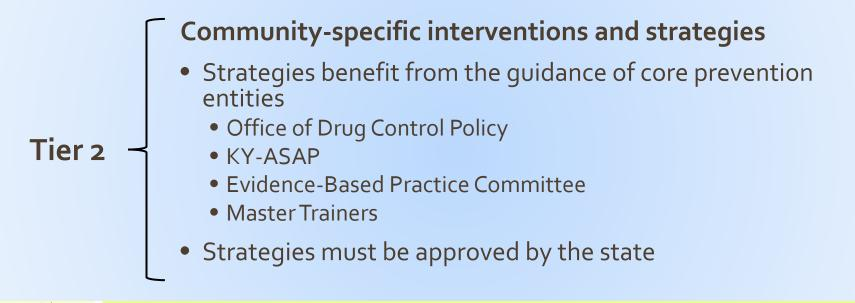
Februarv

201/

## **Partnerships for Success Strategies**

#### **Evidence-based practices and environmental strategies**

- Enforcement of existing laws regarding adults providing alcohol to minors
- Social host and unruly gathering ordinances
- Implementation of the Kentucky All Schedule Prescription Electronic Reporting (KASPER) system

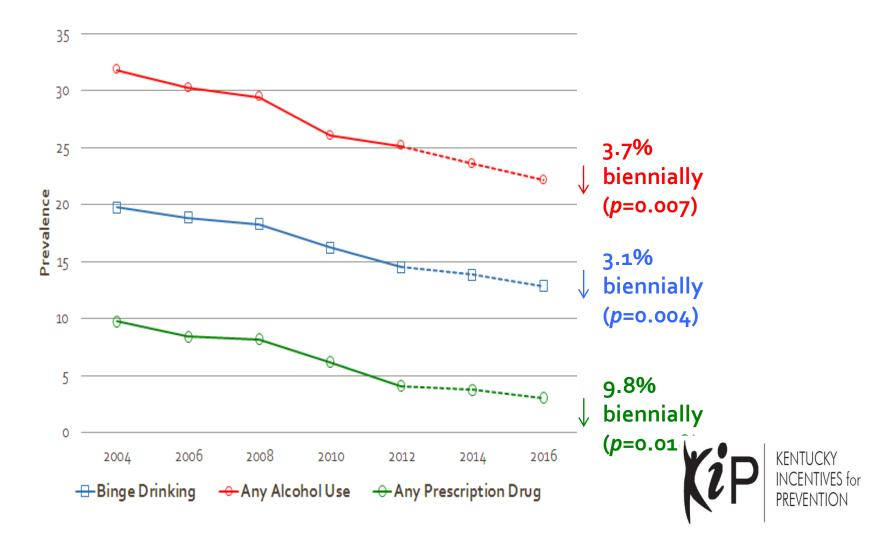


February

2014

Tier 1

## Monitoring State and Community Outcomes



February

2014

## Kentucky All Schedule Prescription Electronic Reporting

#### Fully supported implementation of the <u>KASPER</u> system

- Gold standard prescription drug monitoring program
- Resource allocation for prevention and treatment
- Reduction in nonmedical prescription drug abuse

#### Impact of House Bill 1 (HB1)

- Fewer "pill mills"
- Fewer controlled substances dispense
- Increase in registered users and repor
- More investigations and license suspe

Kentucky All Schedule Prescription Electronic Reporting

Dave Hopkins KASPER Program Manager Office of the Inspector General Kentucky Cabinet for Health and Family Services



February

2014

## Accomplishments

#### Social marketing campaigns

- Monitor, Educate, Dispose or Secure (MEDS) Ca
- "I Won't Be the One" Campaign

#### Statewide efforts

- Prescription drug disposal sites
- Social host ordinances

#### **Regional and community efforts**

- Owensboro coroner's policy
- LifeSkills drop box evaluation



February

201/

Accomplishments: The Kentucky Partnership for Success Prescription Drug Law Enforcement Conference



February

2014

## State Epidemiological Outcomes Workgroup

## Overlap of substance abuse and mental/behavioral health

- MHMD-1: Reduce the suicide rate
- MHMD-2: Reduce suicide attempt by adolescents
- MHMD-4: Reduce the proportion of persons who experience major depressive episode

#### **Progress to date**

- Over 20 regional and community
- Priority populations
- Mental health surveillance core cc



## Kentucky Data Warehouse –

#### http://sig.reachoflouisville.com

#### Developed during State Incentive Grant

#### Nearly 300 relevant indicators

## Regularly maintained and updated

## Trainings and technical assistance

- Regional Prevention Centers
- Local coalition members
- Epidemiology Workgroup

#### **Continued expansion**

- Data repository
- State and regional dashboards



#### Welcome to Kentucky's Data Warehouse for Substance Abuse Prevention

The purpose of this site is to make data more accessible to enable better decision making. Our intent is that program managers and prevention staff throughout Kentucky will be able to access comprehensive data to inform their decisions and bring about a more cost-effective utilization of resources in the prevention of substance abuse.

#### Available Data

This website brings together a wide range of data related to alcohol, tobacco, and other drugs (ATOD). Initially, these data were gathered as part of an epidemiological analysis of drug and alcohol use and abuse required by a five to seven year grant from the federal Center for Substance Abuse Prevention (CSAP) of the Substance Abuse and Mental Health Services Administration (SAMHSA). Each year, these data will be updated and enhanced.

More specifically, the data have been gleaned from numerous public domain sources such as state information systems in social services, mental health, public health, education, and the like; the State Data Center at the University of Louisville; KIDS Count (Annie E. Casey Foundation); the Centers for Disease Control and Prevention (CDC); the Census Bureau; the Kentucky State Police; the Kentucky Department of Education; the Kentucky Center for School Safety; the University of Kentucky's Agricultural Extension Office; REACH of Louisville; and similar sources. Bringing all of these resources together in one spot enables substance abuse prevention planners and evaluators to work with the data in a more efficient manner.

The data warehouse can serve as a powerful tool for state, regional, and local community leaders, policymakers, service providers, parents and others who want to review data and obtain a clearer perspective about the factors that contribute to substance abuse in Kentucky.

There are currently 267 data indicators accessible on this website.



Allows you to view indicators graphed over time. Maps Provides color-coded maps of the counties based on each data element.

Rankings Allows you to view all of the counties within a state, ranked according to an indicator.

Raw Data Gives you the opportunity to wenload data as delimited file County Profiles Sives you detailed inform about a single county

10

## Roundtable Discussion Please take a moment to fill out our brief survey







HealthyPeople.gov Gearch HealthyPeople.gov: Geo Find us on: 💟 in 📼

2020 Topics & Objectives

Home > Leading Health Indicators > LHI Infographic Gallery

About Healthy People

Home

#### In This Section: Development and Framework Who's Leading the Leading Health . Indicators? Share Your LHI Story LHI Infographic Gallery 🕨 2020 LHI Topics Access to Health Services Clinical Preventive Services Environmental Quality Injury and Violence Maternal, Infant, and Child Health Mental Health Nutrition, Physical

Activity, and Obesity

#### LHI Infographic Gallery

Data

Learn

The Leading Health Indicators are high-priority health issues in the United States that serve as measures of the Nation's health. Each month healthypeople.gov displays one or more infographics to visually communicate the existing health disparities for the featured Leading Health Indicator Topic.

Implement

Get Involved

📄 <u>Print</u>

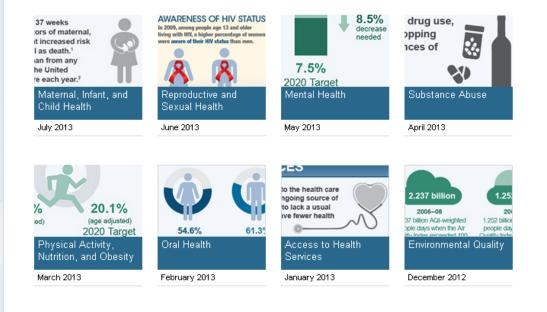
Get E-mail Updates

C Share

Leading Health Indicators

🖂 E-mail

If you would like the monthly infographic and bulletin sent straight to your inbox, sign up for <u>Healthy</u> <u>People email updates</u>.



#### LHI Infographic Gallery http://www.healthypeople.gov/2020/LHI/infographicGallery.aspx



## Healthy People 2020 Progress Review Webinar

Please join us as we review select Healthy People 2020 objectives in the Physical Activity and Nutrition and Weight Status topic areas.

#### May 2014

Hear from a community-based organization that is working to improve outcomes in the community.

> To register, visit: www.healthypeople.gov





## **Reproductive and Sexual Health** LHI Webinar



#### Join us on March 20<sup>th</sup> for a *Who's Leading the Leading Health Indicators?* Webinar Learn how one group is working to address the

importance of reproductive and sexual health. Register soon!

www.healthypeople.gov





## **Stay Connected**

#### JOIN THE HEALTHY PEOPLE LISTSERV & CONSORTIUM



Web

EMAIL

healthypeople.gov

hp2020@hhs.gov

Y

TWITTER @gohealthypeople



LINKEDIN Healthy People 2020



YOUTUBE ODPHP (search "healthy people")





## Healthy People 2020 Sharing Library

A library of stories highlighting ways organizations across the country are implementing Healthy People 2020



#### Healthy People in Action - Sharing Library http://healthypeople.gov/2020/implement/MapSharingLibrary.aspx



## Healthy People 2020 Progress Review Planning Group

- Andy Tesfazion (SAMHSA)
- Amy Goldstein (NIH/NIMH)
- Meredith Fox (NIH/NIMH)
- Geoffrey Laredo (NIH/NIDA)
- Marsha Lopez (NIH/NIDA)
- Denise Stredrick (NIH/OD)
- Ralph Hingson (NIH/NIAAA)
- Trina Anglin (HRSA)
- Marian Mehegan (HHS/OASH)

- Rebecca Hines CDC/NCHS
- Leda Gurley CDC/NCHS
- Bruce Jonas (CDC/NCHS)
- Elizabeth Jackson (CDC/NCHS)
- Carter Blakey (HHS/ODPHP)
- Geri Tebo (OASH/ODPHP)
- Yen Luong (HHS/ODPHP)

