Contents

Introduction							
Acknov	vledgements	4					
WHO (WHO Collaborating Centres for Classification of Diseases						
Report of the International Conference for the Tenth Revision of the International Classification of Diseases							
List of	List of three-character categories26						
Tabula	r list of inclusions and four-character subcategories						
I	Certain infectious and parasitic diseases	I-1					
II	Neoplasms	II-1					
III	Diseases of the blood and blood-forming organs and						
	certain disorders involving the immune mechanism	III-1					
IV	Endocrine, nutritional and metabolic diseases						
V	Mental and behavioural disorders	V-1					
VI	Diseases of the nervous system	VI-1					
VII	Diseases of the eye and adnexa	VII-1					
VIII	Diseases of the ear and mastoid process	VIII-1					
IX	Diseases of the circulatory system	IX-1					
X	Diseases of the respiratory system	X-1					
XI	Diseases of the digestive system	XI-1					
XII	Diseases of the skin and subcutaneous tissue	XII-1					
XIII	Diseases of the musculoskeletal system and						
	connective tissue	XIII-1					
XIV	Diseases of the genitourinary system	XIV-1					
XV	Pregnancy, childbirth and the puerperium	XV-1					
XVI	Certain conditions originating in the perinatal period	XVI-1					
XVII	Congenital malformations, deformations and						
	chromosomal abnormalities	XVII-1					
XVIII	Symptoms, signs and abnormal clinical and laboratory						
	findings not elsewhere classified	XVIII-1					
XIX	Injury, poisoning and certain other consequences						
	of external causes	XIX-1					
XX	External causes of morbidity and mortality						

Introduction

A classification of diseases may be defined as a system of categories to which morbid entities are assigned according to established criteria. There are many possible axes of classification and the one selected will depend upon the use to be made of the statistics to be compiled. A statistical classification of diseases must encompass the entire range of morbid conditions within a manageable number of categories.

The Tenth Revision of the International Statistical Classification of Diseases and Related Health Problems is the latest in a series that was formalized in 1893 as the Bertillon Classification or International List of Causes of Death. A complete review of the historical background to the classification is given in Part 2a Instruction Manual (NCHS). While the title has been amended to make clearer the content and purpose and to reflect the progressive extension of the scope of the classification beyond diseases and injuries, the familiar abbreviation "ICD" has been retained. In the updated classification, conditions have been grouped in a way that was felt to be most suitable for general epidemiological purposes and the evaluation of health care.

Work on the Tenth Revision of the ICD started in September 1983 when a Preparatory Meeting on ICD-10 was convened in Geneva. The programme of work was guided by regular meetings of Heads of WHO Collaborating Centres for Classification of Diseases. Policy guidance was provided by a number of special meetings including those of the Expert Committee on the International Classification of Disease - Tenth Revision, held in 1984 and 1987.

In addition to the technical contributions provided by many specialist groups and individual experts, a large number of comments and suggestions were received from WHO Member States and Regional Offices as a result of the global circulation of draft proposals for revision in 1984 and 1986. From the comments received, it was clear that many users wished the ICD to encompass types of data other than the "diagnostic information" (in the broadest sense of the term) that it has always covered. In order to accommodate the perceived needs of these users, the concept arose of a "family" of classifications centred on the traditional ICD with its familiar form and structure. The ICD itself would thus meet the requirement for diagnostic information for general purposes, while a variety of other classifications would be used in conjunction with it and would deal either with different approaches to the same information or with different information (notably medical and surgical procedures and disablement).

Following suggestions at the time of development of the Ninth Revision of the classification that a different basic structure might better serve the needs of the many and varied users, several alternative models were evaluated. It became clear, however, that the traditional single-variable-axis design of the classification, and other aspects of its structure that gave emphasis to conditions that were frequent, costly or otherwise of public health importance, had withstood the test of time and that many users would be unhappy with any of the models that had been proposed as a possible replacement.

Consequently, as study of the Tenth Revision will show, the traditional ICD structure has been retained but an alphanumeric coding scheme replaces the previous numeric one. This provides a larger coding frame and leaves room for future revision without disruption of the numbering system, as has occurred at previous revisions.

In order to make optimum use of the available space, certain disorders of the immune mechanism are included with diseases of the blood and blood-forming organs (Chapter III). New chapters have been created for diseases of the eye and adnexa and diseases of the ear and mastoid process. The former supplementary classifications of external causes and of factors influencing health status and contact with health services now form part of the main classification.

The dagger and asterisk system of dual classification for certain diagnostic statements, introduced in the Ninth Revision, has been retained and extended, with the asterisk axis being contained in homogeneous categories at the three-character level.

Content of the three volumes of ICD-10

The presentation of the classification has been changed and there are now three volumes:

Volume 1. Tabular List. This contains the report of the International Conference for the Tenth Revision, the classification itself at the three- and four-character levels, the classification of the morphology of neoplasms, special tabulation lists for mortality and morbidity, definitions, and the nomenclature regulations.

Part 2a. Instruction Manual. This brings together the notes on certification and classification formerly included in Volume 1 with a good deal of new background and instructional matter and guidance on the use of Volume 1, on tabulations, and on planning for the use of ICD, which was seen as lacking in earlier revisions. It also includes the historical material formerly presented in the introduction to Volume 1.

Volume 3. Alphabetical Index. This presents the index itself with an introduction and expanded instructions on its use.

* * *

The classification was approved by the International Conference for the Tenth Revision of the International Classification of Diseases in 1989 and adopted by the Forty-third World Health Assembly in the following resolution:

The Forty-third World Health Assembly,

Having considered the report of the International Conference for the Tenth Revision of the International Classification of Diseases;

- 1. ADOPTS the following, recommended by the Conference:
 - (1) the detailed list of three-character categories and optional four-character subcategories with the Short Tabulation Lists for Mortality and Morbidity, constituting the Tenth Revision of the International Statistical Classification of Diseases and Related Health Problems, due to come into effect on 1 January 1993;
 - (2) the definitions, standards and reporting requirements related to maternal, fetal, perinatal, neonatal and infant mortality;
 - (3) the rules and instructions for underlying cause coding for mortality and main condition coding for morbidity;
- 2. REQUESTS the Director-General to issue the *Manual of the International Statistical Classification of Diseases and Related Health Problems*;
- 3. ENDORSES the recommendations of the Conference concerning:
 - (1) the concept and implementation of the family of disease and health-related classifications, with the International Statistical Classification of Diseases and Related Health Problems as the core classification surrounded by a number of related and supplementary classifications and the International Nomenclature of Diseases;
 - (2) the establishment of an updating process within the ten-year revision cycle.

Acknowledgements

The periodic revision of the ICD has, since the Sixth Revision in 1948, been coordinated by the World Health Organization. As the use of the classification has increased, so, understandably, has the desire among its users to contribute to the revision process. The Tenth Revision is the product of a vast amount of international activity, cooperation and compromise. WHO acknowledges with gratitude the contributions of the international and national specialist groups and individuals in numerous many countries.

WHO Collaborating Centres for Classification of Diseases

Nine WHO Collaborating Centres for Classification of Diseases have been established to assist countries with problems encountered in the development and use of health-related classifications and, in particular, in the use of the ICD.

It is important that countries bring to the attention of the respective Centre any significant problems they might encounter in the use of the ICD and especially when a new disease for which the ICD does not provide a suitable classification is encountered frequently. Until now the ICD has not been updated between revisions but it has been proposed that, through the Centres, a mechanism will be introduced to provide suitable codes for new diseases where necessary.

In addition to the official WHO Collaborating Centres, there are a number of national reference centres and individual users should first consult these, or their appropriate national office, when they encounter problems.

There are three Centres for English-language users. Communications should be addressed to the Head, WHO Collaborating Centre for Classification of Diseases at:

Australian Institute of Health GPO Box 570 Canberra ACT 2601, Australia

Office of Population and Censuses and Surveys St. Catherine's House Kingsway 10 London WC2B 6JP England

National Center for Health Statistics 3311 Toledo Road Hyattsville, MD 27703 United States of America

The other six centres, each based on an individual language or group of languages, are located in the following institutions:

Peking Union Medical College Hospital Chinese Academy of Medical Sciences Beijing 100730 China (for Chinese)

INSERM 44 Chemin de Ronde F-78110 Le Vésinet France (for French)

Department of Social Medicine University Hospital S-751 85 Uppsala Sweden (for the Nordic countries)

Faculdade de Saúde Publica/Universidade de São Paulo Avenida Dr Arnaldo 715, 01246-904 Sao Paulo, SP Brazil (for Portuguese)

The N.A. Semaško Institute, U1. Obuha 12 Moscow B-20 Russian Federation Republic (for Russian)

Centro Venezolano de Clasificación de Enfermedades Edificio Sur, 9º Piso M.S.A.S., Centro Simon Bolivar, P.O. Box 6653 Caracas Venezuela (for Spanish)

Report of the International Conference for the Tenth Revision of the International Classification of Diseases

The International Conference for the Tenth Revision of the International Classification of Diseases was convened by the World Health Organization at WHO headquarters in Geneva from 26 September to 2 October 1989. The Conference was attended by delegates from 43 Member States:

Angola Luxembourg Australia Madagascar

Bahamas Mali Belgium Malta Brozil Mozar

Brazil Mozambique
Bulgaria Netherlands
Burundi Niger
Canada Portugal

China Republic of Korea

Cuba Senegal
Cyprus Singapore
Denmark Spain
Finland Sweden
France Switzerland
German Democratic Republic Thailand
Germany, Federal Republic of Uganda

Hungary Union of Soviet Socialist Republics

India United Arab Emirates

Indonesia United Kingdom of Great Britain

Israel and Northern Ireland
Japan United States of America

Kuwait Venezuela

The United Nations, the International Labour Organisation and the WHO Regional Offices sent representatives to participate in the Conference, as did the Council for International Organizations of Medical Sciences, and twelve other nongovernmental organizations concerned with cancer registration, the deaf, epidemiology, family medicine, gynaecology and obstetrics, hypertension, health records, preventive and social medicine, neurology, psychiatry, rehabilitation and sexually transmitted diseases.

The Conference was opened by Dr J.-P. Jardel, Assistant Director-General, on behalf of the Director-General. Dr Jardel spoke of the extensive consultations and preparatory work that had gone into the revision proposals and had necessitated a longer than usual interval between revisions. He noted that the Tenth Revision would have a new title, *International Statistical Classification of Diseases and Related Health Problems*, to emphasize its statistical purpose and reflect the widening of its scope. The convenient abbreviation ICD would, however, be retained. He also mentioned the new alphanumeric coding scheme, which had made it possible to provide a better balance between the content of the chapters and to leave room for future additions and changes, as well as the intention to produce an ICD manual of three-character categories with an alphabetical index for use where the more complex detailed four-character version would be inappropriate.

The Conference elected the following officers:

Dr R.H.C. Wells, Australia (*Chairman*)

Dr H. Bay-Nielsen, Denmark (Vice-Chairman)

Dr R. Braun, German Democratic Republic (Vice-Chairman)

Mr R.A. Israel, United States of America (Vice-Chairman)

Dr R. Laurenti, Brazil (Vice-Chairman)

Dr P. Maguin, France (Rapporteur)

Ms E. Taylor, Canada (Rapporteur)

The secretariat of the Conference was as follows:

Dr J.-P. Jardel, Assistant Director-General, WHO, Geneva, Switzerland

Dr H.R. Hapsara, Director, Division of Epidemiological Surveillance and Health Situation and Trend Assessment, WHO, Geneva, Switzerland

Dr J.-C. Alary, Chief Medical Officer, Development of Epidemiological and Health Statistical Services, WHO, Geneva, Switzerland

Dr G.R. Brämer, Medical Officer, Development of Epidemiological and Health Statistical Services, WHO, Geneva, Switzerland (*Secretary*)

Mr A. L'Hours, Technical Officer, Development of Epidemiological and Health Statistical Services, WHO, Geneva, Switzerland

Professor W. Jänisch, German Democratic Republic (*Temporary Adviser*)

Mr T. Kruse, Denmark (Temporary Adviser)

Dr K. Kupka, France (Temporary Adviser)

Dr J. Leowski, Poland (Temporary Adviser)

Ms R.M. Loy, United Kingdom of Great Britain and Northern Ireland (*Temporary Adviser*)

Mr R.H. Seeman, United States of America (Temporary Adviser)

REPORT OF THE INTERNATIONAL CONFERENCE

The secretariat of the Conference was assisted by representatives of other relevant technical units of WHO headquarters.

The Conference adopted an agenda dealing with the proposed content of the chapters of the Tenth Revision, and material to be incorporated in the published manual; the process for its introduction; and the family of classifications and related matters.

1. History and development of uses of the International Classification of Diseases (ICD)

The Conference was reminded of the impressive history of a statistical classification which dated back to the eighteenth century. While early revisions of the classification had been concerned only with causes of death, its scope had been extended at the Sixth Revision in 1948 to include non-fatal diseases. This extension had continued through the Ninth Revision, with certain innovations being made to meet the statistical needs of widely differing organizations. In addition, at the International Conference for the Ninth Revision (Geneva, 1975) (1), recommendations had been made and approved for the publication for trial purposes of supplementary classifications of procedures in medicine and of impairments, disabilities, and handicaps.

2. Review of activities in the preparation of proposals for the Tenth Revision of the ICD

The proposals before the Conference were the product of a vast amount of activity at WHO headquarters and around the world. The programme of work had been guided by regular meetings of the heads of WHO Collaborating Centres for Classification of Diseases. Policy guidance had been provided by a number of special meetings and by the Expert Committee on the International Classification of Diseases - Tenth Revision, which met in 1984 (2) and 1987 (3) to make decisions on the direction the work should take and the form of the final proposals.

Extensive preparatory activity had been devoted to a radical review of the suitability of the structure of the ICD, essentially a statistical classification of diseases and other health problems, to serve a wide variety of needs for mortality and health-care data. Ways of stabilizing the coding system to minimize disruption at successive revisions had been investigated, as had the possibility of providing a better balance between the content of the different chapters of the ICD.

Even with a new structure, it was plain that one classification could not cope with the extremes of the requirements. The concept had therefore been developed of a "family" of classifications, with the main ICD as the core, covering the centre ground of needs for traditional mortality and morbidity statistics, while needs for more detailed, less detailed or different classifications and associated matters would be dealt with by other members of the family.

Several alternative models for the structure of the ICD had been investigated by the Collaborating Centres, but it had been found that each had unsatisfactory features and none had sufficient advantages over the existing structure to justify replacing it. Special meetings held to evaluate the Ninth Revision had confirmed that, although some potential users found the existing structure of the ICD unsuitable, there was a large body of satisfied users who considered it had many inherent strengths, whatever its apparent inconsistencies, and wished it to continue in its existing form.

Various schemes involving alphanumeric notation had been examined with a view to producing a coding frame that would give a better balance to the chapters and allow sufficient space for future additions and changes without disrupting the codes.

Decisions made on these matters had paved the way for the preparation of successive drafts of chapter proposals for the Tenth Revision. These had twice been circulated to Member States for comment as well as being reviewed by other interested bodies, meetings of Centre Heads, and the Expert Committee. A large number of international professional specialist associations, individual specialists and experts, other WHO headquarters units and regional offices had given advice and guidance to the WHO unit responsible for the ICD and to the Collaborating Centres on the preparation of the proposals and the associated material placed before the Conference. WHO gratefully acknowledged this assistance.

3. General characteristics and content of the proposed Tenth Revision of the ICD

The main innovation in the proposals for the Tenth Revision was the use of an alphanumeric coding scheme of one letter followed by three numbers at the four-character level. This had the effect of more than doubling the size of the coding frame in comparison with the Ninth Revision and enabled the vast majority of chapters to be assigned a unique letter or group of letters, each capable of providing 100 three-character categories. Of the 26 available letters, 25 had been used, the letter U being left vacant for future additions and changes and for possible interim classifications to solve difficulties arising at the national and international level between revisions.

REPORT OF THE INTERNATIONAL CONFERENCE

As a matter of policy, some three-character categories had been left vacant for future expansion and revision, the number varying according to the chapters: those with a primarily anatomical axis of classification had fewer vacant categories as it was considered that future changes in their content would be more limited in nature.

The Ninth Revision contained 17 chapters plus two supplementary classifications: the Supplementary Classification of External Causes of Injury and Poisoning (the E code) and the Supplementary Classification of Factors Influencing Health Status and Contact with Health Services (the V code). As recommended by the Preparatory Meeting on the Tenth Revision (Geneva, 1983) (4) and endorsed by subsequent meetings, these two chapters were no longer considered to be supplementary but were included as a part of the core classification.

The order of entry of chapters in the proposals for the Tenth Revision had originally been the same as in the Ninth Revision; however, to make effective use of the available space, disorders of the immune mechanism were later included with diseases of the blood and blood-forming organs, whereas in the Ninth Revision they had been included with endocrine, nutritional and metabolic diseases. The new chapter on "Diseases of the blood and blood-forming organs and certain disorders involving the immune mechanism" now followed the "Neoplasms" chapter, with which it shared the letter D.

During the elaboration of early drafts of the chapter on "Diseases of the nervous system and sense organs", it had soon become clear that it would not be possible to accommodate all the required detail under one letter in 100 three-character categories. It had been decided, therefore, to create three separate chapters - "Diseases of the nervous system" having the letter G, and the two chapters on "Diseases of the eye and adnexa" and on "Diseases of the ear and mastoid process" sharing the letter H.

Also, the chapters on "Diseases of the genitourinary system", on "Pregnancy, childbirth and the puerperium", on "Certain conditions originating in the perinatal period, and on "Congenital malformations, deformations and chromosomal abnormalities" had been brought together as contiguous chapters XIV to XVII.

With the inclusion of the former supplementary classifications as part of the core classification and the creation of two new chapters, the total number of chapters in the proposal for the Tenth Revision had become 21. The titles of some chapters had been amended to give a better indication of their content.

Where radical changes to the ICD had been proposed, field-testing had been appropriate. This had been the case for the following chapters:

V. Mental and behavioural disorders

XIX. Injury, poisoning and certain other consequences of external causes

XX. External causes of morbidity and mortality

Chapter II, "Neoplasms", had also been subject to some field-testing, although the changes in its content had been of a minor nature.

Some new features of the proposals for the Tenth Revision were as follows:

- The exclusion notes at the beginning of each chapter had been expanded to explain the relative hierarchy of chapters, and to make it clear that the "special group" chapters had priority of assignment over the organ or system chapters and that, among the special group chapters, those on "Pregnancy, childbirth and the puerperium" and on "Certain conditions originating in the perinatal period" had priority over the others.
- Also, at the beginning of each chapter an overview was given of the blocks of three-character categories and, where relevant, the asterisk categories; this had been done to clarify the structure of the chapters and to facilitate the use of the asterisk categories.
- The notes in the tabular list applied to all uses of the classification; if a note was appropriate only to morbidity or only to mortality, it was included in the special notes accompanying either the morbidity coding rules or the mortality coding rules.
- The Ninth Revision had identified a certain number of conditions as being drug-induced; this
 approach had been continued in drawing up the proposals for the Tenth Revision and many
 such conditions were now separately identified.

An important innovation was the creation towards the end of certain chapters of categories for postprocedural disorders. These identified important conditions that constituted a medical care problem in their own right and included such examples as endocrine and metabolic diseases following ablation of an organ and other specific conditions such as postgastrectomy dumping syndrome. Postprocedural conditions that were not specific to a particular body system, including immediate complications such as air embolism and postoperative shock, continued to be classified in the chapter on "Injury, poisoning and certain other consequences of external causes".

Another change was that in the Ninth Revision, the four-digit titles had often had to be read in conjunction with the three-digit titles to ascertain the full meaning and intent of the subcategory, whereas in the draft presented to the Conference the titles were almost invariably complete and could stand alone.

The dual classification scheme for etiology and manifestation, known as the dagger and asterisk system, introduced in the Ninth Revision, had been the subject of a certain amount of criticism. This related mainly to the fact that the classification frequently contained a mixture of manifestation and other information at the three- and four-digit levels, with the same diagnostic labels sometimes appearing under both axes. Also, many considered the system to be insufficiently comprehensive. To overcome these problems, in the draft for the Tenth Revision, the asterisk information was contained in 82 homogeneous three-character categories for optional use. This approach enabled those diagnostic statements containing information about both a generalized underlying disease process and a manifestation or complication in a particular organ or site to receive two codes, allowing retrieval or tabulation according to either axis.

These characteristics of the proposed Tenth Revision were accepted by the Conference.

Each of the chapters was introduced to the Conference with a presentation on changes introduced since the Ninth Revision and some background information about certain innovations. Some issues related to changes in chapter structure and content were discussed by the Conference and agreement reached on follow-up and modification by the secretariat.

4. Standards and definitions related to maternal and child health

The Conference considered with interest the recommended definitions, standards and reporting requirements for the Tenth Revision with regard to maternal mortality and to fetal, perinatal, neonatal and infant mortality. These recommendations were the outcome of a series of special meetings and consultations and were directed towards improving the comparability of data.

The Conference agreed that it was desirable to retain the definitions of live birth and fetal death as they appeared in the Ninth Revision.

After some discussion, the Conference set up a working party on the subject of maternal mortality and, on the basis of its recommendations, also agreed to retain the definition of maternal death as it appeared in the Ninth Revision.

In order to improve the quality of maternal mortality data and provide alternative methods of collecting data on deaths during pregnancy or related to it, as well as to encourage the recording of deaths from obstetric causes occurring more than 42 days following termination of pregnancy, two additional definitions, for "pregnancy-related deaths" and "late maternal deaths", were formulated by the working party.

The Conference

RECOMMENDED that countries consider the inclusion on death certificates of questions regarding current pregnancy and pregnancy within one year preceding death.

The Conference agreed that, since the number of live births was more universally available than the number of total births (live births plus fetal deaths), it should be used as the denominator in the ratios related to maternal mortality [as contained in Part 2a Instruction Manual (NCHS)].

With respect to perinatal, neonatal and infant mortality, it was strongly advised that published rates based on birth cohorts should be so identified and differentiated.

The Conference confirmed the practice of expressing age in completed units of time and thus designating the first day of life as day zero.

The Conference

RECOMMENDED the inclusion, in the manual of the Tenth Revision of the ICD, of definitions, standards and reporting requirements related to maternal mortality and to fetal, perinatal, neonatal and infant mortality.

5. Coding and selection rules and tabulation lists

5.1 Coding and selection rules for mortality

The Conference was informed about a process for review of the selection and modification rules for underlying cause of death and the associated notes, as they appeared in the Ninth Revision, which had resulted in several recommended changes in the rules and extensive changes to the notes.

The Conference

RECOMMENDED that the rules for selection of cause of death for primary mortality tabulation, as they appear in the Ninth Revision, be replaced in the Tenth Revision [by those contained in Part 2a Instruction Manual (NCHS)].

REPORT OF THE INTERNATIONAL CONFERENCE

The Conference was further informed that additional notes for use in underlying cause coding and the interpretation of entries of causes of death had been drafted and were being reviewed. As these notes were intended to improve consistency in coding, the Conference agreed that they would also be incorporated in the Tenth Revision.

The Conference noted the continued use of multiple-condition coding and analysis in relation to causes of death. It expressed encouragement for such activities, but did not recommend that the Tenth Revision should contain any particular rules or methods of analysis to be followed.

In considering the international form of medical certificate of cause of death, the Expert Committee had recognized that the situation of an aging population with a greater proportion of deaths involving multiple disease processes, and the effects of associated therapeutic interventions, tended to increase the number of possible statements between the underlying cause and the direct cause of death: this meant that an increasing number of conditions were being entered on death certificates in many countries. This led the Committee to recommend the inclusion of an additional line (d) in Part I of the certificate.

The Conference therefore

RECOMMENDED that, where a need has been identified, countries consider the possibility of including an additional line (d) in Part I of the medical certificate of cause of death.

5.2 Coding and selection rules for morbidity

For the first time, the Ninth Revision contained guidance on recording and coding for morbidity and specifically for the selection of a single condition for presentation of morbidity statistics. Experience gained in the use of the definitions and rules in the Ninth Revision had proved their usefulness and generated requests for their clarification, for further elaboration regarding the recording of diagnostic information by health care practitioners, and for more guidance on dealing with specific problem situations.

The Conference endorsed the recommendations of the 1975 Revision Conference about the condition to be selected for single-condition analysis of episodes of health care, and its view that, where practicable, multiple-condition coding and analysis should be undertaken to supplement routine statistics. It stressed that the Tenth Revision should make it clear that much of the guidance was applicable only when the tabulation of a "main condition" for an episode was appropriate and when the concept of an "episode" per se was relevant to the way in which data collection was organized.

The Conference accordingly

RECOMMENDED that additional guidance on the recording and coding of morbidity should be included in the Tenth Revision, and that the definitions of "main condition" and "other conditions" should be incorporated, together with the modified rules for dealing with obviously incorrectly reported "main condition". [These are included in Part 2a Instruction Manual (NCHS).]

The Conference also

RECOMMENDED that where the "main condition" is subject to the dual classification system provided in the ICD, both the dagger and asterisk codes should be recorded, to permit alternative tabulation by either.

The Conference agreed that extensive notes and examples should be added to provide further assistance.

5.3 Lists for tabulation of mortality and morbidity

The Conference was informed about difficulties that had arisen in the use of the Basic Tabulation List based on the Ninth Revision and about the activities that had been undertaken, particularly by WHO, to develop new lists for the tabulation and publication of mortality data. In this process it had become apparent that, in many countries, mortality up to the age of five was a more robust indicator than infant mortality, and that it would therefore be preferable to have a list that included infant deaths and deaths of children up to the age of five years, rather than a list for infants only.

Two versions of the general mortality list and of the infant and child mortality list had been prepared for consideration by the Conference, with the second version including chapter titles and residual items for chapters as necessary.

As some concerns were expressed regarding the mortality lists as presented, a small working party was convened to consider the possible inclusion of some additional items. The report of the working party was accepted by the Conference.

On the topic of lists for the tabulation of morbidity, the Conference reviewed both a proposed tabulation list and a model publication list based on chapter titles, with selected items included as examples under each title. Considerable concern was expressed about the applicability of such lists to all morbidity in the broadest sense. There was general agreement that the lists as presented were probably more suited to inpatient morbidity, and it was felt that further efforts

should be made to develop lists suitable for other morbidity applications and also that both mortality and morbidity tabulation lists should be accompanied in the Tenth Revision by appropriate explanations and instructions on their use.

In the light of the concerns raised in the Conference and the conclusions of the working party, the Conference agreed that the tabulation and publication lists should appear in the Tenth Revision, while an effort should be made to establish clearer, more descriptive titles for these lists. It was also agreed that, to facilitate the alternative tabulation of asterisk categories, a second version of the morbidity tabulation list should be developed, which included the asterisk categories.

6. Family of classifications

6.1 Concept of the family of classifications

During the preparation of the Ninth Revision it had already been realized that the ICD alone could not cover all the information required and that only a "family" of disease and health-related classifications would meet the different requirements in public health. Since the late 1970s, therefore, various possible solutions had been envisaged, one of which called for a core classification (ICD) with a series of modules, some hierarchically related and others of a supplementary nature.

After studies and discussions in cooperation with the various Collaborating Centres, a concept of a family of classifications had been elaborated and subsequently revised by the Expert Committee in 1987, which had recommended the scheme shown opposite.

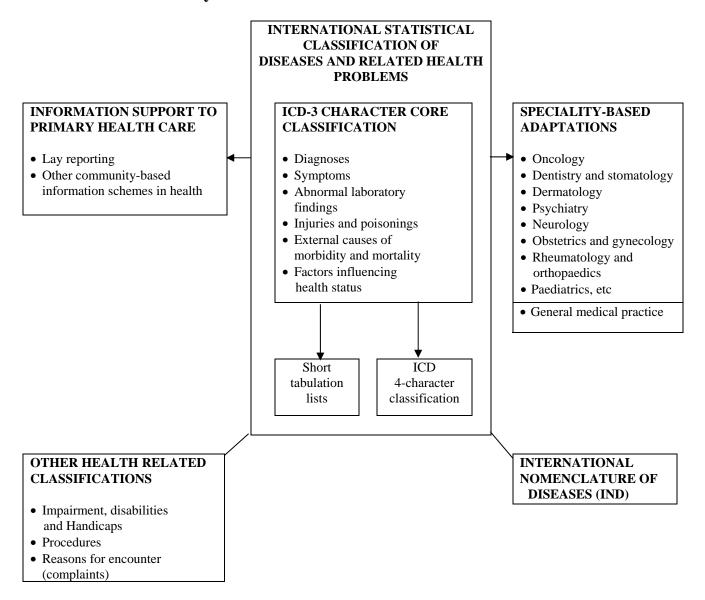
The Conference

RECOMMENDED that the concept of the family of disease and health-related classifications should be followed up by WHO.

In order to maintain the integrity of the ICD itself and this family concept, the Conference

RECOMMENDED that, in the interests of international comparability, no changes should be made to the content (as indicated by the titles) of the three-character categories and four-character sub-categories of the Tenth Revision in the preparation of translations or adaptations, except as authorized by WHO. The Secretariat of WHO is responsible for the ICD and acts as central clearing-house for any publication (except national statistical publications) or translation to be derived from it. WHO should be promptly notified about the intention to produce translations and adaptations or other ICD-related classifications.

Family of disease and health-related classifications



The Conference viewed with interest a presentation of the use and linkage of different members of the ICD family in the medicosocial and multidimensional assessment of the elderly in relation not only to health but also to activities of daily living as well as the social and physical environment. It was demonstrated that effective information could be obtained through use of the ICD and the International Classification of Impairments, Disabilities, and Handicaps (ICIDH), and especially through use of the codes from the proposed Chapter XXI of the Tenth Revision.

6.2 Specialty-based adaptations

The Conference was informed about plans for the development of adaptations of the Tenth Revision in the mental health programme area. Clinical guidelines would accompany a version intended for use by clinicians working in the field of psychiatry; research criteria would be proposed for use in investigations of mental health problems; and multi-axial presentations for use in dealing with childhood disorders and for the classification of adult problems would be developed as well as a version for use by general practitioners. Compilations of ICD codes relevant to psychiatry and to neurology would also be produced along the lines of previous publications on this subject.

The Conference also heard about the methods used to ensure that the basic structure and function of the ICD were preserved in the initial development of the application for medical specialists in dentistry and stomatology (ICD-DA) and was informed that a new revision of the ICD-DA linked to the Tenth Revision was in the final stages of preparation.

A presentation was given on the International Classification of Diseases for Oncology (ICD-O), Second Edition, a multi-axial classification including both the topography and morphology of neoplasms. The morphology codes of the ICD-O, which had evolved over a long period of time, had been revised and extensively field-tested. The topography codes of the second edition would be based on categories C00-C80 in the Tenth Revision and publication would, therefore, await World Health Assembly approval of the Tenth Revision.

There was agreement on the value of an adaptation in the area of general medical practice and the Conference was informed about the willingness of groups working in this area to collaborate with WHO. In respect of other specialty-based adaptations, which were likely to become more numerous, the recommended role of WHO as a clearing-house was considered to be extremely important.

6.3 Information support to primary health care

In accordance with the recommendations of the 1975 Revision Conference, a working group had been convened by the WHO Regional Office for South-East Asia in Delhi in 1976. It had drawn up a detailed list of symptom associations, and from this, two short lists were derived, one for causes of death and one for reasons for contact with health services. Field trials of this system had been carried out in countries of the Region and the results used to revise the list of symptom associations and the reporting forms. This revised version had been published by WHO in 1978 in the booklet *Lay reporting of health information* (5).

The Global Strategy for Health for All by the Year 2000, launched in 1978, had raised a number of challenges for the development of information systems in Member States. At the International Conference on Health Statistics for the Year 2000 (Bellagio, Italy, 1982) (6), the integration of "lay reporting" information with other information generated and used for health management purposes had been identified as a major problem inhibiting the wider implementation of lay reporting schemes. The Consultation on Primary Care Classifications (Geneva, 1985) (7) had stressed the need for an approach that could unify information support, health service management and community services through information based on lay reporting in the expanded sense of community-based information.

The Conference was informed about the experience of countries in developing and applying community-based health information that covered health problems and needs, related risk factors and resources. It supported the concept of developing non-conventional methods at the community level as a method of filling information gaps in individual countries and strengthening their information systems. It was stressed that, for both developed and developing countries, such methods or systems should be developed locally and that, because of factors such as morbidity patterns as well as language and cultural variations, transfer to other areas or countries should not be attempted.

6.4 Impairments, disabilities and handicaps

The International Classification of Impairments, Disabilities, and Handicaps (ICIDH) (8) had been published by WHO in English in 1980 for trial purposes, in accordance with the recommendations of the 1975 Revision Conference and resolution WHA29.35 (9) of the 1976 World Health Assembly. Since that time, research and development on the classification had followed a number of paths.

The major definitions of the three elements - impairment, disability and handicap - had undoubtedly been instrumental in changing attitudes to disablement. The definition of impairment, an area where there was considerable overlap with the terms included in the ICD, had been widely accepted. The definition of disability broadly matched the field of action of rehabilitation professionals and groups, although there was felt to be a need for more attention in the associated code to the gradation of severity, which was often a predictor of handicap. There had also been increasing requests to revise the definition of handicap so as to put more emphasis on the effect of interaction with the environment.

The rapid evolution of ideas and practices in the management of disablement had ruled out the production of a revised ICIDH in time to be submitted to the Conference. It was stated that the publication of a new version was unlikely before implementation of the Tenth Revision.

6.5 Procedures in medicine

The International Classification of Procedures in Medicine (ICPM) (10) had been published by WHO in 1978 for trial purposes, in accordance with the recommendations of the 1975 Revision Conference and resolution WHA29.35 (9) of the 1976 World Health Assembly. The classification had been adopted by a few countries and was used as a basis for national classifications of surgical operations by a number of other countries.

The Heads of WHO Collaborating Centres for Classification of Diseases had recognized that the process of drafting proposals, obtaining comments, redrafting and soliciting further comments, which WHO necessarily had to go through before finalization and publication, was inappropriate in such a rapidly advancing field as that of procedures. The Centre Heads had therefore recommended that there should be no revision of the ICPM in conjunction with the Tenth Revision of ICD.

In 1987 the Expert Committee had asked that WHO consider updating for the Tenth Revision at least the outline of Chapter 5, "Surgical procedures", of the trial ICPM. In response to this request and the needs expressed by a number of countries, an attempt had been made by the Secretariat to prepare a tabulation list for procedures.

This list had been presented to the Centre Heads at their 1989 meeting and it had been agreed that it could serve as a guide for national presentation or publication of statistics on surgical procedures and could also facilitate intercountry comparisons. The aim of the list was to identify procedures and groups of procedures and define them as a basis for the development of national classifications, thereby improving the comparability of such classifications.

The Conference agreed that such a list was of value and that work should continue on its development, even though any publication would follow the implementation of the Tenth Revision.

6.6 International Nomenclature of Diseases

Since 1970 the Council for International Organizations of Medical Sciences (CIOMS) had been involved in the preparation of an International Nomenclature of Diseases (IND) which would serve as a complement to the ICD.

The main purpose of the IND was to provide a single recommended name for every disease entity. The main criteria for selection of that name were that it should be specific, unambiguous, as self-descriptive and simple as possible, and based on cause wherever feasible. Each disease or syndrome for which a name was recommended was defined as unambiguously, and yet briefly, as possible. A list of synonyms was appended to each definition.

At the time of the Conference, volumes had been published on diseases of the lower respiratory tract, infectious diseases (viral, bacterial and parasitic diseases and mycoses) and cardiac and vascular diseases, and work was under way on volumes for the digestive system, female genital system, urinary and male genital system, metabolic and endocrine diseases, blood and blood-forming organs, immunological system, musculoskeletal system and nervous system. Subjects proposed for future volumes included psychiatric diseases, as well as diseases of the skin, ear, nose and throat, and eye and adnexa.

The Conference recognized that an authoritative, up-to-date and international nomenclature of diseases was important in developing the ICD and improving the comparability of health information. The Conference therefore

RECOMMENDED that WHO and CIOMS be encouraged to explore cost-efficient ways to achieve the timely completion and maintenance of such a nomenclature.

7. Implementation of the Tenth Revision of the ICD

The Conference was informed of WHO's intention to publish the detailed four-character version of the Tenth Revision in three volumes: one containing the Tabular List, a second containing all related definitions, standards, rules and instructions, and a third containing the Alphabetical Index.

The Conference was further informed that a three-character version of the Tenth Revision would be published as a single volume which would contain, in the Tabular List, all inclusion and exclusion notes. It would also contain all related definitions, standards, rules and instructions and a shortened Alphabetical Index.

Member States intending to produce national language versions of the Tenth Revision should notify WHO of their intentions. Copies of the drafts of the ICD at the three- and four-character levels would be made available from WHO both in printed form and on electronic media.

With respect to the physical appearance of the pages and type formats for both the Tabular List and the Alphabetical Index, the Conference was assured that recommendations from the Centre Heads and complaints from coders would be considered, and every attempt made to improve those aspects as compared with the Ninth Revision.

As with the Ninth Revision, it was intended to develop materials for the reorientation of trained coders, with the help of the Collaborating Centres. The actual training courses would be the responsibility of the WHO regional offices and individual countries. They would be carried out from late 1991 to the end of 1992, to finish before the implementation of the Tenth Revision.

Materials for the basic training of new users of the ICD would also be developed by WHO; it was not, however, planned to begin courses before 1993.

As noted above, WHO would be prepared to provide the Tenth Revision (both the Tabular List and the Alphabetical Index) on electronic media. In future, with the assistance of the Collaborating Centres, other software might also be made available. A key for conversion from the Ninth to the Tenth Revision, and the reverse, should be available before the implementation of the Tenth Revision.

As the development activities that had been endorsed by the Expert Committee were on schedule, the Conference

RECOMMENDED that the Tenth Revision of the International Classification of Diseases should come into effect as from 1 January 1993.

8. Future revision of the ICD

The Conference discussed the difficulties experienced during the extended period of use of the Ninth Revision, related to the emergence of new diseases and the lack of an updating mechanism to accommodate them.

Various suggestions for mechanisms to overcome these difficulties and avoid similar problems with respect to the Tenth Revision were discussed. There was a clear feeling that there was a need for ongoing information exchange to standardize the use of the Tenth Revision between countries, but that any changes introduced during its "lifetime" should be considered very carefully in relation to their impact on analyses and trends. There was discussion on the type of forum in which such changes and the potential for use of the vacant letter "U" in new or temporary code assignments could be discussed. It was agreed that it would not be feasible to hold revision conferences more frequently than every 10 years.

On the basis of the needs expressed, and the fact that it would be inappropriate to attempt to determine or define the exact process to be used, the Conference

RECOMMENDED that the next International Revision Conference should take place in ten years' time, and that WHO should endorse the concept of an updating process between revisions and give consideration as to how an effective updating mechanism could be put in place.

9. Adoption of the Tenth Revision of the ICD

The Conference made the following recommendation:

Having considered the proposals prepared by the Organization on the basis of the recommendations of the Expert Committee on the International Classification of Diseases - Tenth Revision,

Recognizing the need for a few further minor modifications to reflect the comments on points of detail submitted by Member States during the Conference,

RECOMMENDED that the proposed revised chapters, with their three-character categories and four-character subcategories and the Short Tabulation Lists for Morbidity and Mortality, constitute the Tenth Revision of the International Statistical Classification of Diseases and Related Health Problems.

References

- 1. *International Classification of Diseases, 1975 Revision*, Volume 1. Geneva, World Health Organization, 1977, pp. xiii-xxiv.
- 2. Report of the Expert Committee on the International Classification of Diseases-10th Revision: First Meeting. Geneva, World Health Organization, 1984 (unpublished document DES/EC/ICD-10/84.34).
- 3. Report of the Expert Committee on the International Classification of Diseases-10th Revision: Second Meeting. Geneva, World Health Organization. 1987 (unpublished document WHO/DES/EC/ICD-10/87.38).
- 4. Report of the Preparatory Meeting on ICD-10. Geneva, World Health Organization, 1983 (unpublished document DES/ICD-10/83.19).
- 5. Lay reporting of health information. Geneva, World Health Organization, 1978.
- 6. *International Conference on Health Statistics for the Year 2000*. Budapest, Statistical Publishing House, 1984.
- 7. Report of the Consultation on Primary Care Classifications. Geneva, World Health Organization, 1985 (unpublished document DES/PHC/85.7).
- 8. *International Classification of Impairments, Disabilities, and Handicaps*. Geneva, World Health Organization, 1980.
- 9. *WHO Official Records*, No. 233, 1976, p. 18.
- 10. *International Classification of Procedures in Medicine*. Geneva, World Health Organization, 1978.

LIST OF THREE-CHARACTER CATEGORIES

Chapter I

Certain infectious and parasitic diseases

(A00-B99)

- A00 Cholera
- A01 Typhoid and paratyphoid fevers
- A02 Other salmonella infections
- A03 Shigellosis
- A04 Other bacterial intestinal infections
- A05 Other bacterial foodborne intoxications
- A06 Amoebiasis
- A07 Other protozoal intestinal diseases
- A08 Viral and other specified intestinal infections
- A09 Other gastroenteritis and colitis of infectious and unspecified origin

Tuberculosis (A15-A19)

- A15 Respiratory tuberculosis, bacteriologically and histologically confirmed
- A16 Respiratory tuberculosis, not confirmed bacteriologically or histologically
- A17† Tuberculosis of nervous system
- A18 Tuberculosis of other organs
- A19 Miliary tuberculosis

Certain zoonotic bacterial diseases (A20-A28)

- A20 Plague
- A21 Tularaemia
- A22 Anthrax
- A23 Brucellosis
- A24 Glanders and melioidosis
- A25 Rat-bite fevers
- A26 Erysipeloid
- A27 Leptospirosis
- A28 Other zoonotic bacterial diseases, not elsewhere classified

Other bacterial diseases (A30-A49)

- A30 Leprosy [Hansen's disease]
- A31 Infection due to other mycobacteria
- A32 Listeriosis
- A33 Tetanus neonatorum
- A34 Obstetrical tetanus
- A35 Other tetanus

THREE-CHARACTER CATEGORIES

A36 Diphtheria A37 Whooping cough A38 Scarlet fever A39 Meningococcal infection A40 Streptococcal septicaemia A41 Other septicaemia A42 Actinomycosis A43 Nocardiosis A44 Bartonellosis A46 Erysipelas A48 Other bacterial diseases, not elsewhere classified A49 Bacterial infection of unspecified site Infections with a predominantly sexual mode of transmission (A50-A64) A50 Congenital syphilis A51 Early syphilis A52 Late syphilis A53 Other and unspecified syphilis A54 Gonococcal infection A55 Chlamydial lymphogranuloma (venereum) A56 Other sexually transmitted chlamydial diseases A57 Chancroid A58 Granuloma inguinale A59 Trichomoniasis A60 Anogenital herpesviral [herpes simplex] infections A63 Other predominantly sexually transmitted diseases, not elsewhere clas A64 Unspecified sexually transmitted disease Other spirochaetal diseases (A65-A69) A65 Nonvenereal syphilis A66 Yaws A67 Pinta [carate] A68 Relapsing fevers A69 Other spirochaetal infections	
A38 Scarlet fever A39 Meningococcal infection A40 Streptococcal septicaemia A41 Other septicaemia A42 Actinomycosis A43 Nocardiosis A44 Bartonellosis A45 Erysipelas A48 Other bacterial diseases, not elsewhere classified A49 Bacterial infection of unspecified site Infections with a predominantly sexual mode of transmission (A50-A64) A50 Congenital syphilis A51 Early syphilis A52 Late syphilis A53 Other and unspecified syphilis A54 Gonococcal infection A55 Chlamydial lymphogranuloma (venereum) A56 Other sexually transmitted chlamydial diseases A57 Chancroid A58 Granuloma inguinale A59 Trichomoniasis A60 Anogenital herpesviral [herpes simplex] infections A63 Other predominantly sexually transmitted diseases, not elsewhere clas A64 Unspecified sexually transmitted disease Other spirochaetal diseases (A65-A69) A65 Nonvenereal syphilis A66 Yaws A67 Pinta [carate] A68 Relapsing fevers	
A39 Meningococcal infection A40 Streptococcal septicaemia A41 Other septicaemia A42 Actinomycosis A43 Nocardiosis A44 Bartonellosis A46 Erysipelas A48 Other bacterial diseases, not elsewhere classified A49 Bacterial infection of unspecified site Infections with a predominantly sexual mode of transmission (A50-A64) A50 Congenital syphilis A51 Early syphilis A52 Late syphilis A53 Other and unspecified syphilis A54 Gonococcal infection A55 Chlamydial lymphogranuloma (venereum) A56 Other sexually transmitted chlamydial diseases A57 Chancroid A58 Granuloma inguinale A59 Trichomoniasis A60 Anogenital herpesviral [herpes simplex] infections A63 Other predominantly sexually transmitted diseases, not elsewhere class A64 Unspecified sexually transmitted diseases Other spirochaetal diseases (A65-A69) A65 Nonvenereal syphilis A66 Yaws A67 Pinta [carate] A68 Relapsing fevers	
A40 Streptococcal septicaemia A41 Other septicaemia A42 Actinomycosis A43 Nocardiosis A44 Bartonellosis A46 Erysipelas A48 Other bacterial diseases, not elsewhere classified A49 Bacterial infection of unspecified site Infections with a predominantly sexual mode of transmission (A50-A64) A50 Congenital syphilis A51 Early syphilis A52 Late syphilis A53 Other and unspecified syphilis A54 Gonococcal infection A55 Chlamydial lymphogranuloma (venereum) A56 Other sexually transmitted chlamydial diseases A57 Chancroid A58 Granuloma inguinale A59 Trichomoniasis A60 Anogenital herpesviral [herpes simplex] infections A63 Other predominantly sexually transmitted diseases, not elsewhere class A64 Unspecified sexually transmitted diseases Other spirochaetal diseases (A65-A69) A65 Nonvenereal syphilis A66 Yaws A67 Pinta [carate] A68 Relapsing fevers	
A41 Other septicaemia A42 Actinomycosis A43 Nocardiosis A44 Bartonellosis A46 Erysipelas A48 Other bacterial diseases, not elsewhere classified A49 Bacterial infection of unspecified site Infections with a predominantly sexual mode of transmission (A50-A64) A50 Congenital syphilis A51 Early syphilis A52 Late syphilis A53 Other and unspecified syphilis A54 Gonococcal infection A55 Chlamydial lymphogranuloma (venereum) A56 Other sexually transmitted chlamydial diseases A57 Chancroid A58 Granuloma inguinale A59 Trichomoniasis A60 Anogenital herpesviral [herpes simplex] infections A63 Other predominantly sexually transmitted diseases, not elsewhere clas A64 Unspecified sexually transmitted disease Other spirochaetal diseases (A65-A69) A65 Nonvenereal syphilis A66 Yaws A67 Pinta [carate] A68 Relapsing fevers	
A42 Actinomycosis A43 Nocardiosis A44 Bartonellosis A46 Erysipelas A48 Other bacterial diseases, not elsewhere classified A49 Bacterial infection of unspecified site Infections with a predominantly sexual mode of transmission (A50-A64) A50 Congenital syphilis A51 Early syphilis A52 Late syphilis A53 Other and unspecified syphilis A54 Gonococcal infection A55 Chlamydial lymphogranuloma (venereum) A56 Other sexually transmitted chlamydial diseases A57 Chancroid A58 Granuloma inguinale A59 Trichomoniasis A60 Anogenital herpesviral [herpes simplex] infections A63 Other predominantly sexually transmitted diseases, not elsewhere clas A64 Unspecified sexually transmitted disease Other spirochaetal diseases (A65-A69) A65 Nonvenereal syphilis A66 Yaws A67 Pinta [carate] A68 Relapsing fevers	
A43 Nocardiosis A44 Bartonellosis A46 Erysipelas A48 Other bacterial diseases, not elsewhere classified A49 Bacterial infection of unspecified site Infections with a predominantly sexual mode of transmission (A50-A64) A50 Congenital syphilis A51 Early syphilis A52 Late syphilis A53 Other and unspecified syphilis A54 Gonococcal infection A55 Chlamydial lymphogranuloma (venereum) A56 Other sexually transmitted chlamydial diseases A57 Chancroid A58 Granuloma inguinale A59 Trichomoniasis A60 Anogenital herpesviral [herpes simplex] infections A63 Other predominantly sexually transmitted diseases, not elsewhere class A64 Unspecified sexually transmitted disease Other spirochaetal diseases (A65-A69) A65 Nonvenereal syphilis A66 Yaws A67 Pinta [carate] A68 Relapsing fevers	
A44 Bartonellosis A46 Erysipelas A48 Other bacterial diseases, not elsewhere classified A49 Bacterial infection of unspecified site Infections with a predominantly sexual mode of transmission (A50-A64) A50 Congenital syphilis A51 Early syphilis A52 Late syphilis A53 Other and unspecified syphilis A54 Gonococcal infection A55 Chlamydial lymphogranuloma (venereum) A56 Other sexually transmitted chlamydial diseases A57 Chancroid A58 Granuloma inguinale A59 Trichomoniasis A60 Anogenital herpesviral [herpes simplex] infections A63 Other predominantly sexually transmitted diseases A64 Unspecified sexually transmitted disease Other spirochaetal diseases (A65-A69) A65 Nonvenereal syphilis A66 Yaws A67 Pinta [carate] A68 Relapsing fevers	
A46 Erysipelas A48 Other bacterial diseases, not elsewhere classified A49 Bacterial infection of unspecified site Infections with a predominantly sexual mode of transmission (A50-A64) A50 Congenital syphilis A51 Early syphilis A52 Late syphilis A53 Other and unspecified syphilis A54 Gonococcal infection A55 Chlamydial lymphogranuloma (venereum) A56 Other sexually transmitted chlamydial diseases A57 Chancroid A58 Granuloma inguinale A59 Trichomoniasis A60 Anogenital herpesviral [herpes simplex] infections A63 Other predominantly sexually transmitted diseases A64 Unspecified sexually transmitted disease Other spirochaetal diseases (A65-A69) A65 Nonvenereal syphilis A66 Yaws A67 Pinta [carate] A68 Relapsing fevers	
A48 Other bacterial diseases, not elsewhere classified A49 Bacterial infection of unspecified site Infections with a predominantly sexual mode of transmission (A50-A64) A50 Congenital syphilis A51 Early syphilis A52 Late syphilis A53 Other and unspecified syphilis A54 Gonococcal infection A55 Chlamydial lymphogranuloma (venereum) A56 Other sexually transmitted chlamydial diseases A57 Chancroid A58 Granuloma inguinale A59 Trichomoniasis A60 Anogenital herpesviral [herpes simplex] infections A63 Other predominantly sexually transmitted diseases, not elsewhere class A64 Unspecified sexually transmitted diseases Other spirochaetal diseases (A65-A69) A65 Nonvenereal syphilis A66 Yaws A67 Pinta [carate] A68 Relapsing fevers	
Infections with a predominantly sexual mode of transmission (A50-A64) A50 Congenital syphilis A51 Early syphilis A52 Late syphilis A53 Other and unspecified syphilis A54 Gonococcal infection A55 Chlamydial lymphogranuloma (venereum) A56 Other sexually transmitted chlamydial diseases A57 Chancroid A58 Granuloma inguinale A59 Trichomoniasis A60 Anogenital herpesviral [herpes simplex] infections A63 Other predominantly sexually transmitted diseases A64 Unspecified sexually transmitted disease Other spirochaetal diseases (A65-A69) A65 Nonvenereal syphilis A66 Yaws A67 Pinta [carate] A68 Relapsing fevers	
Infections with a predominantly sexual mode of transmission (A50-A64) A50 Congenital syphilis A51 Early syphilis A52 Late syphilis A53 Other and unspecified syphilis A54 Gonococcal infection A55 Chlamydial lymphogranuloma (venereum) A56 Other sexually transmitted chlamydial diseases A57 Chancroid A58 Granuloma inguinale A59 Trichomoniasis A60 Anogenital herpesviral [herpes simplex] infections A63 Other predominantly sexually transmitted diseases, not elsewhere class A64 Unspecified sexually transmitted disease Other spirochaetal diseases (A65-A69) A65 Nonvenereal syphilis A66 Yaws A67 Pinta [carate] A68 Relapsing fevers	
A50 Congenital syphilis A51 Early syphilis A52 Late syphilis A53 Other and unspecified syphilis A54 Gonococcal infection A55 Chlamydial lymphogranuloma (venereum) A56 Other sexually transmitted chlamydial diseases A57 Chancroid A58 Granuloma inguinale A59 Trichomoniasis A60 Anogenital herpesviral [herpes simplex] infections A63 Other predominantly sexually transmitted diseases, not elsewhere clas A64 Unspecified sexually transmitted disease Other spirochaetal diseases (A65-A69) A65 Nonvenereal syphilis A66 Yaws A67 Pinta [carate] A68 Relapsing fevers	
A50 Congenital syphilis A51 Early syphilis A52 Late syphilis A53 Other and unspecified syphilis A54 Gonococcal infection A55 Chlamydial lymphogranuloma (venereum) A56 Other sexually transmitted chlamydial diseases A57 Chancroid A58 Granuloma inguinale A59 Trichomoniasis A60 Anogenital herpesviral [herpes simplex] infections A63 Other predominantly sexually transmitted diseases, not elsewhere clas A64 Unspecified sexually transmitted disease Other spirochaetal diseases (A65-A69) A65 Nonvenereal syphilis A66 Yaws A67 Pinta [carate] A68 Relapsing fevers	
A52 Late syphilis A53 Other and unspecified syphilis A54 Gonococcal infection A55 Chlamydial lymphogranuloma (venereum) A56 Other sexually transmitted chlamydial diseases A57 Chancroid A58 Granuloma inguinale A59 Trichomoniasis A60 Anogenital herpesviral [herpes simplex] infections A63 Other predominantly sexually transmitted diseases, not elsewhere clas A64 Unspecified sexually transmitted disease Other spirochaetal diseases (A65-A69) A65 Nonvenereal syphilis A66 Yaws A67 Pinta [carate] A68 Relapsing fevers	
A53 Other and unspecified syphilis A54 Gonococcal infection A55 Chlamydial lymphogranuloma (venereum) A56 Other sexually transmitted chlamydial diseases A57 Chancroid A58 Granuloma inguinale A59 Trichomoniasis A60 Anogenital herpesviral [herpes simplex] infections A63 Other predominantly sexually transmitted diseases, not elsewhere class A64 Unspecified sexually transmitted disease Other spirochaetal diseases (A65-A69) A65 Nonvenereal syphilis A66 Yaws A67 Pinta [carate] A68 Relapsing fevers	
A54 Gonococcal infection A55 Chlamydial lymphogranuloma (venereum) A56 Other sexually transmitted chlamydial diseases A57 Chancroid A58 Granuloma inguinale A59 Trichomoniasis A60 Anogenital herpesviral [herpes simplex] infections A63 Other predominantly sexually transmitted diseases, not elsewhere class A64 Unspecified sexually transmitted disease Other spirochaetal diseases (A65-A69) A65 Nonvenereal syphilis A66 Yaws A67 Pinta [carate] A68 Relapsing fevers	
A55 Chlamydial lymphogranuloma (venereum) A56 Other sexually transmitted chlamydial diseases A57 Chancroid A58 Granuloma inguinale A59 Trichomoniasis A60 Anogenital herpesviral [herpes simplex] infections A63 Other predominantly sexually transmitted diseases, not elsewhere class A64 Unspecified sexually transmitted disease Other spirochaetal diseases (A65-A69) A65 Nonvenereal syphilis A66 Yaws A67 Pinta [carate] A68 Relapsing fevers	
A56 Other sexually transmitted chlamydial diseases A57 Chancroid A58 Granuloma inguinale A59 Trichomoniasis A60 Anogenital herpesviral [herpes simplex] infections A63 Other predominantly sexually transmitted diseases, not elsewhere clas A64 Unspecified sexually transmitted disease Other spirochaetal diseases (A65-A69) A65 Nonvenereal syphilis A66 Yaws A67 Pinta [carate] A68 Relapsing fevers	
A57 Chancroid A58 Granuloma inguinale A59 Trichomoniasis A60 Anogenital herpesviral [herpes simplex] infections A63 Other predominantly sexually transmitted diseases, not elsewhere clas A64 Unspecified sexually transmitted disease Other spirochaetal diseases (A65-A69) A65 Nonvenereal syphilis A66 Yaws A67 Pinta [carate] A68 Relapsing fevers	
A58 Granuloma inguinale A59 Trichomoniasis A60 Anogenital herpesviral [herpes simplex] infections A63 Other predominantly sexually transmitted diseases, not elsewhere class A64 Unspecified sexually transmitted disease Other spirochaetal diseases (A65-A69) A65 Nonvenereal syphilis A66 Yaws A67 Pinta [carate] A68 Relapsing fevers	
A59 Trichomoniasis A60 Anogenital herpesviral [herpes simplex] infections A63 Other predominantly sexually transmitted diseases, not elsewhere class A64 Unspecified sexually transmitted disease Other spirochaetal diseases (A65-A69) A65 Nonvenereal syphilis A66 Yaws A67 Pinta [carate] A68 Relapsing fevers	
A60 Anogenital herpesviral [herpes simplex] infections A63 Other predominantly sexually transmitted diseases, not elsewhere class A64 Unspecified sexually transmitted diseases Other spirochaetal diseases (A65-A69) A65 Nonvenereal syphilis A66 Yaws A67 Pinta [carate] A68 Relapsing fevers	
A63 Other predominantly sexually transmitted diseases, not elsewhere class A64 Unspecified sexually transmitted diseases Other spirochaetal diseases (A65-A69) A65 Nonvenereal syphilis A66 Yaws A67 Pinta [carate] A68 Relapsing fevers	
A64 Unspecified sexually transmitted disease Other spirochaetal diseases (A65-A69) A65 Nonvenereal syphilis A66 Yaws A67 Pinta [carate] A68 Relapsing fevers	
Other spirochaetal diseases (A65-A69) A65 Nonvenereal syphilis A66 Yaws A67 Pinta [carate] A68 Relapsing fevers	sified
A65 Nonvenereal syphilis A66 Yaws A67 Pinta [carate] A68 Relapsing fevers	
A66 Yaws A67 Pinta [carate] A68 Relapsing fevers	
A67 Pinta [carate] A68 Relapsing fevers	
A68 Relapsing fevers	
A69 Other spirochaetal infections	
Other diseases caused by chlamydiae (A70-A74)	
A70 Chlamydia psittaci infection	
A71 Trachoma	

A71 A74

Other diseases caused by chlamydiae

Spotted fever [tick-borne rickettsioses]

Rickettsioses (A75-A79)

Q fever

Typhus fever

Other rickettsioses

A75

A77

A78 A79

Viral	infections of the central nervous system (A80-A89)
A80	Acute poliomyelitis
A81	Atypical virus infections of central nervous system
A82	Rabies
A83	Mosquito-borne viral encephalitis
A84	Tick-borne viral encephalitis
A85	Other viral encephalitis, not elsewhere classified
A86	Unspecified viral encephalitis
A87	Viral meningitis
A88	Other viral infections of the central nervous system, not elsewhere classified
A89	Unspecified viral infection of the central nervous system
Arthr	copod-borne viral fevers and viral haemorrhagic fevers (A90-A99)
A90	Dengue fever [classical dengue]
A91	Dengue haemorrhagic fever
A92	Other mosquito-borne viral fevers
A93	Other arthropod-borne viral fevers, not elsewhere classified
A94	Unspecified arthropod-borne viral fever
A95	Yellow fever
A96	Arenaviral haemorrhagic fever
A98	Other viral haemorrhagic fevers, not elsewhere classified
A99	Unspecified viral haemorrhagic fever
Viral	infections characterized by skin and mucous membrane lesions (B00-B09)
B00	Herpesviral [herpes simplex] infections
B01	Varicella [chickenpox]
B02	Zoster [herpes zoster]
B03	Smallpox
B04	Monkeypox
B05	Measles
B06	Rubella [German measles]
B07	Viral warts
B08	Other viral infections characterized by skin and mucous membrane lesions, not elsewhere classified
B09	Unspecified viral infection characterized by skin and mucous membrane lesions

Viral hepatitis (B15-B19)

- B15 Acute hepatitis A
- B16 Acute hepatitis B
- B17 Other acute viral hepatitis
- B18 Chronic viral hepatitis
- B19 Unspecified viral hepatitis

Human immunodeficiency virus [HIV] disease (B20-B24)

- B20 Human immunodeficiency virus [HIV] disease with infectious and parasitic diseases
- B21 Human immunodeficiency virus [HIV] disease with malignant neoplasms
- B22 Human immunodeficiency virus [HIV] disease with other specified diseases
- B23 Human immunodeficiency virus [HIV] disease with other conditions
- B24 Unspecified human immunodeficiency virus [HIV] disease

Other viral diseases (B25-B34)

- B25 Cytomegaloviral disease
- B26 Mumps
- B27 Infectious mononucleosis
- B30 Viral conjunctivitis
- B33 Other viral diseases, not elsewhere classified
- B34 Viral infection of unspecified site

Mycoses (B35-B49)

- B35 Dermatophytosis
- B36 Other superficial mycoses
- B37 Candidiasis
- B38 Coccidioidomycosis
- B39 Histoplasmosis
- B40 Blastomycosis
- B41 Paracoccidioidomycosis
- B42 Sporotrichosis
- B43 Chromomycosis and phaeomycotic abscess
- B44 Aspergillosis
- B45 Cryptococcosis
- B46 Zygomycosis
- B47 Mycetoma
- B48 Other mycoses, not elsewhere classified
- B49 Unspecified mycosis

Protoz	coal diseases (B50-B64)
B50	Plasmodium falciparum malaria
B51	Plasmodium vivax malaria
B52	Plasmodium malariae malaria
B53	Other parasitologically confirmed malaria
B54	Unspecified malaria
B55	Leishmaniasis
B56	African trypanosomiasis
B57	Chagas' disease
B58	Toxoplasmosis
B59	Pneumocystosis
B60	Other protozoal diseases, not elsewhere classified
B64	Unspecified protozoal disease
Helmi	nthiases (B65-B83)
B65	Schistosomiasis [bilharziasis]
B66	Other fluke infections
B67	Echinococcosis
B68	Taeniasis
B69	Cysticercosis
B70	Diphyllobothriasis and sparganosis
B71	Other cestode infections
B72	Dracunculiasis
B73	Onchocerciasis
B74	Filariasis
B75	Trichinellosis
B76	Hookworm diseases
B77	Ascariasis
B78	Strongyloidiasis
B79	Trichuriasis
B80	Enterobiasis
B81	Other intestinal helminthiases, not elsewhere classified
B82	Unspecified intestinal parasitism
B83	Other helminthiases
Pedicu	llosis, acariasis and other infestations (B85-B89)
B85	Pediculosis and phthiriasis
B86	Scabies
B87	Myiasis
B88	Other infestations

B89 Unspecified parasitic disease

Sequelae of infectious and parasitic diseases (B90-B94)

- B90 Sequelae of tuberculosis
- B91 Sequelae of poliomyelitis
- B92 Sequelae of leprosy
- B94 Sequelae of other and unspecified infectious and parasitic diseases

Bacterial, viral and other infectious agents (B95-B97)

- B95 Streptococcus and staphylococcus as the cause of diseases classified to other chapters
- B96 Other bacterial agents as the cause of diseases classified to other chapters
- B97 Viral agents as the cause of diseases classified to other chapters

Other infectious diseases (B99)

B99 Other and unspecified infectious diseases

Chapter II

Neoplasms

(C00-D48)

Malignant neoplasms (C00-C97)

Malignant neoplasms of lip, oral cavity and pharynx (C00-C14)

- C00 Malignant neoplasm of lip
- C01 Malignant neoplasm of base of tongue
- C02 Malignant neoplasm of other and unspecified parts of tongue
- C03 Malignant neoplasm of gum
- C04 Malignant neoplasm of floor of mouth
- C05 Malignant neoplasm of palate
- C06 Malignant neoplasm of other and unspecified parts of mouth
- C07 Malignant neoplasm of parotid gland
- C08 Malignant neoplasm of other and unspecified major salivary glands
- C09 Malignant neoplasm of tonsil
- C10 Malignant neoplasm of oropharynx
- C11 Malignant neoplasm of nasopharynx
- C12 Malignant neoplasm of pyriform sinus
- C13 Malignant neoplasm of hypopharynx
- C14 Malignant neoplasm of other and ill-defined sites in the lip, oral cavity and pharynx

Maligi	nant neoplasms of digestive organs (C15-C26)
C15	Malignant neoplasm of oesophagus
C16	Malignant neoplasm of stomach
C17	Malignant neoplasm of small intestine
C18	Malignant neoplasm of colon
C19	Malignant neoplasm of rectosigmoid junction
C20	Malignant neoplasm of rectum
C21	Malignant neoplasm of anus and anal canal
C22	Malignant neoplasm of liver and intrahepatic bile ducts
C23	Malignant neoplasm of gallbladder
C24	Malignant neoplasm of other and unspecified parts of biliary tract
C25	Malignant neoplasm of pancreas
C26	Malignant neoplasm of other and ill-defined digestive organs
Malig	nant neoplasms of respiratory and intrathoracic organs (C30-C39)
C30	Malignant neoplasm of nasal cavity and middle ear
C31	Malignant neoplasm of accessory sinuses
C32	Malignant neoplasm of larynx
C33	Malignant neoplasm of trachea
C34	Malignant neoplasm of bronchus and lung
C37	Malignant neoplasm of thymus
C38	Malignant neoplasm of heart, mediastinum and pleura
C39	Malignant neoplasm of other and ill-defined sites in the respiratory system and intrathoracic organs
Maligi	nant neoplasms of bone and articular cartilage (C40-C41)
C40	Malignant neoplasm of bone and articular cartilage of limbs
C41	Malignant neoplasm of bone and articular cartilage of other and unspecified sites
Melan	oma and other malignant neoplasms of skin (C43-C44)
C43	Malignant melanoma of skin
C44	Other malignant neoplasms of skin
Malig	nant neoplasms of mesothelial and soft tissue (C45-C49)
C45	Mesothelioma
C46	Kaposi's sarcoma
C47	Malignant neoplasm of peripheral nerves and autonomic nervous system
C48	Malignant neoplasm of retroperitoneum and peritoneum
C49	Malignant neoplasm of other connective and soft tissue

Malignant neoplasm of breast (C50)

C50 Malignant neoplasm of breast

Malignant neoplasms of female genital organs (C51-C58)

- C51 Malignant neoplasm of vulva
- C52 Malignant neoplasm of vagina
- C53 Malignant neoplasm of cervix uteri
- C54 Malignant neoplasm of corpus uteri
- C55 Malignant neoplasm of uterus, part unspecified
- C56 Malignant neoplasm of ovary
- C57 Malignant neoplasm of other and unspecified female genital organs
- C58 Malignant neoplasm of placenta

Malignant neoplasms of male genital organs (C60-C63)

- C60 Malignant neoplasm of penis
- C61 Malignant neoplasm of prostate
- C62 Malignant neoplasm of testis
- C63 Malignant neoplasm of other and unspecified male genital organs

Malignant neoplasms of urinary tract (C64-C68)

- C64 Malignant neoplasm of kidney, except renal pelvis
- C65 Malignant neoplasm of renal pelvis
- C66 Malignant neoplasm of ureter
- C67 Malignant neoplasm of bladder
- C68 Malignant neoplasm of other and unspecified urinary organs

Malignant neoplasms of eye, brain and other parts of central nervous system (C69-C72)

- C69 Malignant neoplasm of eye and adnexa
- C70 Malignant neoplasm of meninges
- C71 Malignant neoplasm of brain
- C72 Malignant neoplasm of spinal cord, cranial nerves and other parts of central nervous system

Malignant neoplasms of thyroid and other endocrine glands (C73-C75)

- C73 Malignant neoplasm of thyroid gland
- C74 Malignant neoplasm of adrenal gland
- C75 Malignant neoplasm of other endocrine glands and related structures

nant neoplasms of ill-defined, secondary and unspecified sites (C76-C80)
Malignant neoplasm of other and ill-defined sites
Secondary and unspecified malignant neoplasm of lymph nodes
Secondary malignant neoplasm of respiratory and digestive organs
Secondary malignant neoplasm of other sites
Malignant neoplasm without specification of site
nant neoplasms of lymphoid, haematopoietic and related tissue (C81-C96)
Hodgkin's disease
Follicular [nodular] non-Hodgkin's lymphoma
Diffuse non-Hodgkin's lymphoma
Peripheral and cutaneous T-cell lymphomas
Other and unspecified types of non-Hodgkin's lymphoma
Malignant immunoproliferative diseases
Multiple myeloma and malignant plasma cell neoplasms
Lymphoid leukaemia
Myeloid leukaemia
Monocytic leukaemia
Other leukaemias of specified cell type
Leukaemia of unspecified cell type
Other and unspecified malignant neoplasms of lymphoid, haematopoietic and related tissue

Malignant neoplasms of independent (primary) multiple sites (C97)

C97 Malignant neoplasms of independent (primary) multiple sites

In situ neoplasms (D00-D09)

III SILU	neopiasins (D00-D09)
D00	Carcinoma in situ of oral cavity, oesophagus and stomach
D01	Carcinoma in situ of other and unspecified digestive organs
D02	Carcinoma in situ of middle ear and respiratory system
D03	Melanoma in situ
D04	Carcinoma in situ of skin
D05	Carcinoma in situ of breast
D06	Carcinoma in situ of cervix uteri
D07	Carcinoma in situ of other and unspecified genital organs
D09	Carcinoma in situ of other and unspecified sites

THREE-CHARACTER CATEGORIES

Benign neoplasms (D10-D36)

- D10 Benign neoplasm of mouth and pharynx
- D11 Benign neoplasm of major salivary glands
- D12 Benign neoplasm of colon, rectum, anus and anal canal
- D13 Benign neoplasm of other and ill-defined parts of digestive system
- D14 Benign neoplasm of middle ear and respiratory system
- D15 Benign neoplasm of other and unspecified intrathoracic organs
- D16 Benign neoplasm of bone and articular cartilage
- D17 Benign lipomatous neoplasm
- D18 Haemangioma and lymphangioma, any site
- D19 Benign neoplasm of mesothelial tissue
- D20 Benign neoplasm of soft tissue of retroperitoneum and peritoneum
- D21 Other benign neoplasms of connective and other soft tissue
- D22 Melanocytic naevi
- D23 Other benign neoplasms of skin
- D24 Benign neoplasm of breast
- D25 Leiomyoma of uterus
- D26 Other benign neoplasms of uterus
- D27 Benign neoplasm of ovary
- D28 Benign neoplasm of other and unspecified female genital organs
- D29 Benign neoplasm of male genital organs
- D30 Benign neoplasm of urinary organs
- D31 Benign neoplasm of eye and adnexa
- D32 Benign neoplasm of meninges
- D33 Benign neoplasm of brain and other parts of central nervous system
- D34 Benign neoplasm of thyroid gland
- D35 Benign neoplasm of other and unspecified endocrine glands
- D36 Benign neoplasm of other and unspecified sites

Neoplasms of uncertain or unknown behaviour (D37-D48)

- D37 Neoplasm of uncertain or unknown behaviour of oral cavity and digestive organs
- D38 Neoplasm of uncertain or unknown behaviour of middle ear and respiratory and intrathoracic organs
- D39 Neoplasm of uncertain or unknown behaviour of female genital organs
- D40 Neoplasm of uncertain or unknown behaviour of male genital organs
- D41 Neoplasm of uncertain or unknown behaviour of urinary organs
- D42 Neoplasm of uncertain or unknown behaviour of meninges
- D43 Neoplasm of uncertain or unknown behaviour of brain and central nervous system
- D44 Neoplasm of uncertain or unknown behaviour of endocrine glands
- D45 Polycythaemia vera

D46	Myelodysplastic syndromes						
D47	related tissue						
D48							
Chapt							
	ses of blood and blood-forming organs and certain						
	lers involving the immune mechanisms						
(D50-)	D89)						
Nutri	tional anaemias (D50-D53)						
D50	Iron deficiency anaemia						
D51	Vitamin B ₁₂ deficiency anaemia						
D52	Folate deficiency anaemia						
D53	Other nutritional anaemias						
Haem	olytic anaemias (D55-D59)						
D55	Anaemia due to enzyme disorders						
D56	Thalassaemia						
D57	Sickle-cell disorders						
D58	Other hereditary haemolytic anaemias						
D59	Acquired haemolytic anaemia						
Aplas	tic and other anaemias (D60-D64)						
D60	Acquired pure red cell aplasia [erythroblastopenia]						
D61	Other aplastic anaemias						
D62	Acute posthaemorrhagic anaemia						
D63*	Anaemia in chronic diseases classified elsewhere						
D64	Other anaemias						
Coagu	ulation defects, purpura and other haemorrhagic conditions (D65-D69)						
D65	Disseminated intravascular coagulation [defibrination syndrome]						
D66	Hereditary factor VIII deficiency						
D67	Hereditary factor IX deficiency						
D68	Other coagulation defects						
D69	Purpura and other haemorrhagic conditions						

Other diseases of blood and blood-forming organs (D70-D77)

- D70 Agranulocytosis
- D71 Functional disorders of polymorphonuclear neutrophils
- D72 Other disorders of white blood cells
- D73 Diseases of spleen
- D74 Methaemoglobinaemia
- D75 Other diseases of blood and blood-forming organs
- D76 Certain diseases involving lymphoreticular tissue and reticulohistiocytic system
- D77* Other disorders of blood and blood-forming organs in diseases classified elsewhere

Certain disorders involving the immune mechanism (D80-D89)

- D80 Immunodeficiency with predominantly antibody defects
- D81 Combined immunodeficiencies
- D82 Immunodeficiency associated with other major defects
- D83 Common variable immunodeficiency
- D84 Other immunodeficiencies
- D86 Sarcoidosis
- D89 Other disorders involving the immune mechanism, not elsewhere classified

Chapter IV

Endocrine, nutritional and metabolic diseases (E00-E90)

Disorders of thyroid gland (E00-E07)

- E00 Congenital iodine-deficiency syndrome
- E01 Iodine-deficiency-related thyroid disorders and allied conditions
- E02 Subclinical iodine-deficiency hypothyroidism
- E03 Other hypothyroidism
- E04 Other nontoxic goitre
- E05 Thyrotoxicosis [hyperthyroidism]
- E06 Thyroiditis
- E07 Other disorders of thyroid

Diabetes mellitus (E10-E14)

- E10 Insulin-dependent diabetes mellitus
- E11 Non-insulin-dependent diabetes mellitus
- E12 Malnutrition-related diabetes mellitus
- E13 Other specified diabetes mellitus
- E14 Unspecified diabetes mellitus

Other disorders of glucose regulation and pancreatic internal secretion (E15-E16)

- E15 Nondiabetic hypoglycaemic coma
- E16 Other disorders of pancreatic internal secretion

Disorders of other endocrine glands (E20-E35)

- E20 Hypoparathyroidism
- E21 Hyperparathyroidism and other disorders of parathyroid gland
- E22 Hyperfunction of pituitary gland
- E23 Hypofunction and other disorders of pituitary gland
- E24 Cushing's syndrome
- E25 Adrenogenital disorders
- E26 Hyperaldosteronism
- E27 Other disorders of adrenal gland
- E28 Ovarian dysfunction
- E29 Testicular dysfunction
- E30 Disorders of puberty, not elsewhere classified
- E31 Polyglandular dysfunction
- E32 Diseases of thymus
- E34 Other endocrine disorders
- E35* Disorders of endocrine glands in diseases classified elsewhere

Malnutrition (E40-E46)

- E40 Kwashiorkor
- E41 Nutritional marasmus
- E42 Marasmic kwashiorkor
- E43 Unspecified severe protein-energy malnutrition
- E44 Protein-energy malnutrition of moderate and mild degree
- E45 Retarded development following protein-energy malnutrition
- E46 Unspecified protein-energy malnutrition

Other nutritional deficiencies (E50-E64)

- E50 Vitamin A deficiency
- E51 Thiamine deficiency
- E52 Niacin deficiency [pellagra]
- E53 Deficiency of other B group vitamins
- E54 Ascorbic acid deficiency
- E55 Vitamin D deficiency
- E56 Other vitamin deficiencies
- E58 Dietary calcium deficiency
- E59 Dietary selenium deficiency

THREE-CHARACTER CATEGORIES

E60	Dietary zinc deficiency
E61	Deficiency of other nutrient elements
E63	Other nutritional deficiencies
E64	Sequelae of malnutrition and other nutritional deficiencies
01 1	
	ty and other hyperalimentation (E65-E68)
E65	Localized adiposity
E66	Obesity
E67	Other hyperalimentation
E68	Sequelae of hyperalimentation
Metah	polic disorders (E70-E90)
E70	Disorders of aromatic amino-acid metabolism
E71	Disorders of branched-chain amino-acid metabolism and fatty-acid metabolism
E72	Other disorders of amino-acid metabolism
E73	Lactose intolerance
E74	Other disorders of carbohydrate metabolism
E75	Disorders of sphingolipid metabolism and other lipid storage disorders
E76	Disorders of glycosaminoglycan metabolism
E77	Disorders of glycoprotein metabolism
E78	Disorders of lipoprotein metabolism and other lipidaemias
E79	Disorders of purine and pyrimidine metabolism
E80	Disorders of porphyrin and bilirubin metabolism
E83	Disorders of mineral metabolism
E84	Cystic fibrosis
E85	Amyloidosis
E86	Volume depletion
E87	Other disorders of fluid, electrolyte and acid-base balance
E88	Other metabolic disorders
E89	Postprocedural endocrine and metabolic disorders, not elsewhere classified
E90*	Nutritional and metabolic disorders in diseases classified elsewhere

Chapter V Mental, behavioural disorders (F00-F99)

Organic, including symptomatic, mental disorders (F00-F09)

- F00* Dementia in Alzheimer's disease
- F01 Vascular dementia
- F02* Dementia in other diseases classified elsewhere
- F03 Unspecified dementia
- F04 Organic amnesic syndrome, not induced by alcohol and other psychoactive substances
- F05 Delirium, not induced by alcohol and other psychoactive substances
- F06 Other mental disorders due to brain damage and dysfunction and to physical disease
- F07 Personality and behavioural disorders due to brain disease, damage and dysfunction
- F09 Unspecified organic or symptomatic mental disorder

Mental and behavioural disorders due to psychoactive substance use (F10-F19)

- F10 Mental and behavioural disorders due to use of alcohol
- F11 Mental and behavioural disorders due to use of opioids
- F12 Mental and behavioural disorders due to use of cannabinoids
- F13 Mental and behavioural disorders due to use of sedatives or hypnotics
- F14 Mental and behavioural disorders due to use of cocaine
- F15 Mental and behavioural disorders due to use of other stimulants, including caffeine
- F16 Mental and behavioural disorders due to use of hallucinogens
- F17 Mental and behavioural disorders due to use of tobacco
- F18 Mental and behavioural disorders due to use of volatile solvents
- F19 Mental and behavioural disorders due to multiple drug use and use of other psychoactive substances

Schizophrenia, schizotypal and delusional disorders (F20-F29)

- F20 Schizophrenia
- F21 Schizotypal disorder
- F22 Persistent delusional disorders
- F23 Acute and transient psychotic disorders
- F24 Induced delusional disorder
- F25 Schizoaffective disorders
- F28 Other nonorganic psychotic disorders
- F29 Unspecified nonorganic psychosis

Mood [affective] disorders (F30-F39)

- F30 Manic episode
- F31 Bipolar affective disorder
- F32 Depressive episodes
- F33 Recurrent depressive disorder
- F34 Persistent mood [affective] disorders
- F38 Other mood [affective] disorders
- F39 Unspecified mood [affective] disorder

Neurotic, stress-related and somatoform disorders (F40-F48)

- F40 Phobic anxiety disorders
- F41 Other anxiety disorders
- F42 Obsessive-compulsive disorder
- F43 Reaction to severe stress, and adjustment disorders
- F44 Dissociative [conversion] disorders
- F45 Somatoform disorders
- F48 Other neurotic disorders

Behavioural syndromes associated with physiological disturbances and physical factors (F50-F59)

- F50 Eating disorders
- F51 Nonorganic sleep disorders
- F52 Sexual dysfunction, not caused by organic disorder or disease
- F53 Mental and behavioural disorders associated with the puerperium, not elsewhere classified
- F54 Psychological and behavioural factors associated with disorders or diseases classified elsewhere
- F55 Abuse of non-dependence-producing substances
- F59 Unspecified behavioural syndromes associated with physiological disturbances and physical factors

Disorders of adult personality and behaviour (F60-F69)

- F60 Specific personality disorders
- F61 Mixed and other personality disorders
- F62 Enduring personality changes, not attributable to brain damage and disease
- F63 Habit and impulse disorders
- F64 Gender identity disorders
- F65 Disorders of sexual preference
- F66 Psychological and behavioural disorders associated with sexual development and orientation
- F68 Other disorders of adult personality and behaviour
- F69 Unspecified disorder of adult personality and behaviour

Mental retardation (F70-F79)

- F70 Mild mental retardation
- F71 Moderate mental retardation
- F72 Severe mental retardation
- F73 Profound mental retardation
- F78 Other mental retardation
- F79 Unspecified mental retardation

Disorders of psychological development (F80-F89)

- F80 Specific developmental disorders of speech and language
- F81 Specific developmental disorders of scholastic skills
- F82 Specific developmental disorder of motor function
- F83 Mixed specific developmental disorders
- F84 Pervasive developmental disorders
- F88 Other disorders of psychological development
- F89 Unspecified disorder of psychological development

Behavioural and emotional disorders with onset usually occurring in childhood and adolescence (F90-F98)

- F90 Hyperkinetic disorders
- F91 Conduct disorders
- F92 Mixed disorders of conduct and emotions
- F93 Emotional disorders with onset specific to childhood
- F94 Disorders of social functioning with onset specific to childhood and adolescence
- F95 Tic disorders
- F98 Other behavioural and emotional disorders with onset usually occurring in childhood and adolescence

Unspecified mental disorder (F99)

F99 Mental disorder, not otherwise specified

Chapter VI Diseases of the nervous system (G00-G99)

Inflammatory diseases of the central nervous system (G00-G09)

- G00 Bacterial meningitis, not elsewhere classified
- G01* Meningitis in bacterial diseases classified elsewhere
- G02* Meningitis in other infectious and parasitic diseases classified elsewhere
- G03 Meningitis due to other and unspecified causes
- G04 Encephalitis, myelitis and encephalomyelitis
- G05* Encephalitis, myelitis and encephalomyelitis in diseases classified elsewhere
- G06 Intracranial and intraspinal abscess and granuloma
- G07* Intracranial and intraspinal abscess and granuloma in diseases classified elsewhere
- G08 Intracranial and intraspinal phlebitis and thrombophlebitis
- G09 Sequelae of inflammatory diseases of central nervous system

Systemic atrophies primarily affecting the central nervous system (G10-G13)

- G10 Huntington's disease
- G11 Hereditary ataxia
- G12 Spinal muscular atrophy and related syndromes
- G13* Systemic atrophies primarily affecting central nervous system in diseases classified elsewhere

Extrapyramidal and movement disorders (G20-G26)

- G20 Parkinson's disease
- G21 Secondary parkinsonism
- G22* Parkinsonism in diseases classified elsewhere
- G23 Other degenerative diseases of the basal ganglia
- G24 Dystonia
- G25 Other extrapyramidal and movement disorders
- G26* Extrapyramidal and movement disorders in diseases classified elsewhere

Other degenerative diseases of the nervous system (G30-G32)

- G30 Alzheimer's disease
- G31 Other degenerative diseases of nervous system, not elsewhere classified
- G32* Other degenerative disorders of nervous system in diseases classified elsewhere

Demyelinating diseases of the central nervous system (G35-G37)

- G35 Multiple sclerosis
- G36 Other acute disseminated demyelination
- G37 Other demyelinating diseases of central nervous system

Episod	lic and paroxysmal disorders (G40-G47)
G40	Epilepsy
G41	Status epilepticus
G43	Migraine
G44	Other headache syndromes
G45	Transient cerebral ischaemic attacks and related syndromes
G46*	Vascular syndromes of brain in cerebrovascular diseases
G47	Sleep disorders
Nerve,	nerve root and plexus disorders (G50-G59)
G50	Disorders of trigeminal nerve
G51	Facial nerve disorders
G52	Disorders of other cranial nerves
G53*	Cranial nerve disorders in diseases classified elsewhere
G54	Nerve root and plexus disorders
G55*	Nerve root and plexus compressions in diseases classified elsewhere
G56	Mononeuropathies of upper limb
G57	Mononeuropathies of lower limb
G58	Other mononeuropathies
G59*	Mononeuropathy in diseases classified elsewhere
Polyne	europathies and other disorders of the peripheral nervous system (G60-G64)
G60	Hereditary and idiopathic neuropathy
G61	Inflammatory polyneuropathy
G62	Other polyneuropathies
G63*	Polyneuropathy in diseases classified elsewhere
G64	Other disorders of peripheral nervous system
Diseas	es of myoneural junction and muscle (G70-G73)
G70	Myasthenia gravis and other myoneural disorders
G71	Primary disorders of muscles
G72	Other myopathies
G73*	Disorders of myoneural junction and muscle in diseases classified elsewhere
Cereb	ral palsy and other paralytic syndromes (G80-G83)
G80	Cerebral palsy
G81	Hemiplegia
G82	Paraplegia and tetraplegia
G83	Other paralytic syndromes

Other disorders of the nervous system (G90-G99)

- G90 Disorders of autonomic nervous system
- G91 Hydrocephalus
- G92 Toxic encephalopathy
- G93 Other disorders of brain
- G94* Other disorders of brain in diseases classified elsewhere
- G95 Other diseases of spinal cord
- G96 Other disorders of central nervous system
- G97 Postprocedural disorders of nervous system, not elsewhere classified
- G98 Other disorders of nervous system, not elsewhere classified
- G99* Other disorders of nervous system in diseases classified elsewhere

Chapter VII

Diseases of the eye and adnexa

(H00-H59)

Disorders of eyelid, lacrimal system and orbit (H00-H06)

- H00 Hordeolum and chalazion
- H01 Other inflammation of eyelid
- H02 Other disorders of eyelid
- H03* Disorders of eyelid in diseases classified elsewhere
- H04 Disorders of lacrimal system
- H05 Disorders of orbit
- H06* Disorders of lacrimal system and orbit in diseases classified elsewhere

Disorders of conjunctiva (H10-H13)

- H10 Conjunctivitis
- H11 Other disorders of conjunctiva
- H13* Disorders of conjunctiva in diseases classified elsewhere

Disorders of sclera, cornea, iris and ciliary body (H15-H22)

- H15 Disorders of sclera
- H16 Keratitis
- H17 Corneal scars and opacities
- H18 Other disorders of cornea
- H19* Disorders of sclera and cornea in diseases classified elsewhere
- H20 Iridocyclitis
- H21 Other disorders of iris and ciliary body
- H22* Disorders of iris and ciliary body in diseases classified elsewhere

Disorders of lens (H25-H28)

- H25 Senile cataract
- H26 Other cataract
- H27 Other disorders of lens
- H28* Cataract and other disorders of lens in diseases classified elsewhere

Disorders of choroid and retina (H30-H36)

- H30 Chorioretinal inflammation
- H31 Other disorders of choroid
- H32* Chorioretinal disorders in diseases classified elsewhere
- H33 Retinal detachments and breaks
- H34 Retinal vascular occlusions
- H35 Other retinal disorders
- H36* Retinal disorders in diseases classified elsewhere

Glaucoma (H40-H42)

- H40 Glaucoma
- H42* Glaucoma in diseases classified elsewhere

Disorders of vitreous body and globe (H43-H45)

- H43 Disorders of vitreous body
- H44 Disorders of globe
- H45* Disorders of vitreous body and globe in diseases classified elsewhere

Disorders of optic nerve and visual pathways (H46-H48)

- H46 Optic neuritis
- H47 Other disorders of optic [2nd] nerve and visual pathways
- H48* Disorders of optic [2nd] nerve and visual pathways in diseases classified elsewhere

Disorders of ocular muscles, binocular movement, accommodation and refraction (H49-H52)

- H49 Paralytic strabismus
- H50 Other strabismus
- H51 Other disorders of binocular movement
- H52 Disorders of refraction and accommodation

Visual disturbances and blindness (H53-H54)

- H53 Visual disturbances
- H54 Blindness and low vision

Other disorders of eye and adnexa (H55-H59)

- H55 Nystagmus and other irregular eye movements
- H57 Other disorders of eye and adnexa
- H58* Other disorders of eye and adnexa in diseases classified elsewhere
- H59 Postprocedural disorders of eye and adnexa, not elsewhere classified

Chapter VIII

Diseases of the ear and mastoid process

(H60-H95)

Diseases of external ear (H60-H62)

- H60 Otitis externa
- H61 Other disorders of external ear
- H62* Disorders of external ear in diseases classified elsewhere

Diseases of middle ear and mastoid (H65-H75)

- H65 Nonsuppurative otitis media
- H66 Suppurative and unspecified otitis media
- H67* Otitis media in diseases classified elsewhere
- H68 Eustachian salpingitis and obstruction
- H69 Other disorders of Eustachian tube
- H70 Mastoiditis and related conditions
- H71 Cholesteatoma of middle ear
- H72 Perforation of tympanic membrane
- H73 Other disorders of tympanic membrane
- H74 Other disorders of middle ear and mastoid
- H75* Other disorders of middle ear and mastoid in diseases classified elsewhere

Diseases of inner ear (H80-H83)

- H80 Otosclerosis
- H81 Disorders of vestibular function
- H82* Vertiginous syndromes in diseases classified elsewhere
- H83 Other diseases of inner ear

Other disorders of ear (H90-H95)

- H90 Conductive and sensorineural hearing loss
- H91 Other hearing loss
- H92 Otalgia and effusion of ear
- H93 Other disorders of ear, not elsewhere classified
- H94* Other disorders of ear in diseases classified elsewhere
- H95 Postprocedural disorders of ear and mastoid process, not elsewhere classified

Chapter IX

Diseases of the circulatory system

(100-199)

Acute rheumatic fever (I00-I02)

- IOO Rheumatic fever without mention of heart involvement
- I01 Rheumatic fever with heart involvement
- I02 Rheumatic chorea

Chronic rheumatic heart diseases (I05-I09)

- I05 Rheumatic mitral valve diseases
- I06 Rheumatic aortic valve diseases
- IO7 Rheumatic tricuspid valve diseases
- I08 Multiple valve diseases
- I09 Other rheumatic heart diseases

Hypertensive diseases (I10-I15)

- I10 Essential (primary) hypertension
- III Hypertensive heart disease
- I12 Hypertensive renal disease
- I13 Hypertensive heart and renal disease
- I15 Secondary hypertension

Ischaemic heart diseases (I20-I25)

- I20 Angina pectoris
- I21 Acute myocardial infarction
- I22 Subsequent myocardial infarction
- I23 Certain current complications following acute myocardial infarction
- I24 Other acute ischaemic heart diseases
- I25 Chronic ischaemic heart disease

Pulmonary heart disease and diseases of pulmonary circulation (I26-I28)

- I26 Pulmonary embolism
- I27 Other pulmonary heart diseases
- I28 Other diseases of pulmonary vessels

Other forms of heart disease (I30-I52)

- I30 Acute pericarditis
- I31 Other diseases of pericardium
- I32* Pericarditis in diseases classified elsewhere
- I33 Acute and subacute endocarditis
- I34 Nonrheumatic mitral valve disorders
- I35 Nonrheumatic aortic valve disorders
- I36 Nonrheumatic tricuspid valve disorders
- I37 Pulmonary valve disorders
- I38 Endocarditis, valve unspecified
- I39* Endocarditis and heart valve disorders in diseases classified elsewhere
- I40 Acute myocarditis
- I41* Myocarditis in diseases classified elsewhere
- I42 Cardiomyopathy
- I43* Cardiomyopathy in diseases classified elsewhere
- I44 Atrioventricular and left bundle-branch block
- I45 Other conduction disorders
- I46 Cardiac arrest
- I47 Paroxysmal tachycardia
- I48 Atrial fibrillation and flutter
- I49 Other cardiac arrhythmias
- I50 Heart failure
- I51 Complications and ill-defined descriptions of heart disease
- I52* Other heart disorders in diseases classified elsewhere

Cerebrovascular diseases (I60-I69)

- I60 Subarachnoid haemorrhage
- I61 Intracerebral haemorrhage
- I62 Other nontraumatic intracranial haemorrhage
- I63 Cerebral infarction
- I64 Stroke, not specified as haemorrhage or infarction
- I65 Occlusion and stenosis of precerebral arteries, not resulting in cerebral infarction
- I66 Occlusion and stenosis of cerebral arteries, not resulting in cerebral infarction
- I67 Other cerebrovascular diseases
- I68* Cerebrovascular disorders in diseases classified elsewhere
- I69 Sequelae of cerebrovascular disease

Diseases of arteries, arterioles and capillaries (I70-I79)

- I70 Atherosclerosis
- I71 Aortic aneurysm and dissection
- I72 Other aneurysm
- I73 Other peripheral vascular diseases
- I74 Arterial embolism and thrombosis
- I77 Other disorders of arteries and arterioles
- I78 Diseases of capillaries
- 179* Disorders of arteries, arterioles and capillaries in diseases classified elsewhere

Diseases of veins, lymphatic vessels and lymph nodes, not elsewhere classified (I80-I89)

- I80 Phlebitis and thrombophlebitis
- I81 Portal vein thrombosis
- I82 Other venous embolism and thrombosis
- I83 Varicose veins of lower extremities
- I84 Haemorrhoids
- I85 Oesophageal varices
- I86 Varicose veins of other sites
- I87 Other disorders of veins
- I88 Nonspecific lymphadenitis
- I89 Other noninfective disorders of lymphatic vessels and lymph nodes

Other and unspecified disorders of the circulatory system (I95-I99)

- I95 Hypotension
- 197 Postprocedural disorders of circulatory system, not elsewhere classified
- 198* Other disorders of circulatory system in diseases classified elsewhere
- I99 Other and unspecified disorders of circulatory system

Chapter X

Diseases of the respiratory system

(J00-J99)

Acute upper respiratory infections (J00-J06)

- J00 Acute nasopharyngitis [common cold]
- J01 Acute sinusitis
- J02 Acute pharyngitis
- J03 Acute tonsillitis
- J04 Acute laryngitis and tracheitis
- J05 Acute obstructive laryngitis [croup] and epiglottitis
- J06 Acute upper respiratory infections of multiple or unspecified sites

Influenza and pneumonia (J09-J18)

- J09 Influenza due to identified avian influenza virus
- J10 Influenza due to identified influenza virus
- J11 Influenza, virus not identified
- J12 Viral pneumonia, not elsewhere classified
- J13 Pneumonia due to Streptococcus pneumoniae
- J14 Pneumonia due to *Haemophilus influenzae*
- J15 Bacterial pneumonia, not elsewhere classified
- J16 Pneumonia due to other infectious organisms, not elsewhere classified
- J17* Pneumonia in diseases classified elsewhere
- J18 Pneumonia, organism unspecified

Other acute lower respiratory infections (J20-J22)

- J20 Acute bronchitis
- J21 Acute bronchiolitis
- J22 Unspecified acute lower respiratory infection

Other diseases of upper respiratory tract (J30-J39)

- J30 Vasomotor and allergic rhinitis
- J31 Chronic rhinitis, nasopharyngitis and pharyngitis
- J32 Chronic sinusitis
- J33 Nasal polyp
- J34 Other disorders of nose and nasal sinuses
- J35 Chronic diseases of tonsils and adenoids
- J36 Peritonsillar abscess
- J37 Chronic laryngitis and laryngotracheitis
- J38 Diseases of vocal cords and larynx, not elsewhere classified
- J39 Other diseases of upper respiratory tract

Chronic lower respiratory diseases (J40-J47)

- J40 Bronchitis, not specified as acute or chronic
- J41 Simple and mucopurulent chronic bronchitis
- J42 Unspecified chronic bronchitis
- J43 Emphysema
- J44 Other chronic obstructive pulmonary disease
- J45 Asthma
- J46 Status asthmaticus
- J47 Bronchiectasis

Lung diseases due to external agents (160-170)

Lung '	inscases and to external agents (000 070)
J60	Coalworker's pneumoconiosis
J61	Pneumoconiosis due to asbestos and other mineral fibres
J62	Pneumoconiosis due to dust containing silica
J63	Pneumoconiosis due to other inorganic dusts
J64	Unspecified pneumoconiosis
J65	Pneumoconiosis associated with tuberculosis
J66	Airway disease due to specific organic dust
J67	Hypersensitivity pneumonitis due to organic dust

Respiratory conditions due to inhalation of chemicals, gases, fumes and vapours

- J69 Pneumonitis due to solids and liquids
- J70 Respiratory conditions due to other external agents

Other respiratory diseases principally affecting the interstitium (J80-J84)

- J80 Adult respiratory distress syndrome
- J81 Pulmonary oedema
- J82 Pulmonary eosinophilia, not elsewhere classified
- J84 Other interstitial pulmonary diseases

Suppurative and necrotic conditions of lower respiratory tract (J85-J86)

- J85 Abscess of lung and mediastinum
- J86 Pyothorax

J68

Other diseases of pleura (J90-J94)

- J90 Pleural effusion, not elsewhere classified
- J91* Pleural effusion in conditions classified elsewhere
- J92 Pleural plaque
- J93 Pneumothorax
- J94 Other pleural conditions

Other diseases of the respiratory system (J95-J99)

- J95 Postprocedural respiratory disorders, not elsewhere classified
- J96 Respiratory failure, not elsewhere classified
- J98 Other respiratory disorders
- J99* Respiratory disorders in diseases classified elsewhere

Chapter XI Diseases of the digestive system (K00-K93)

Diseases of oral cavity, salivary glands and jaws (K00-K14)

- K00 Disorders of tooth development and eruption
- K01 Embedded and impacted teeth
- K02 Dental caries
- K03 Other diseases of hard tissues of teeth
- K04 Diseases of pulp and periapical tissues
- K05 Gingivitis and periodontal diseases
- K06 Other disorders of gingiva and edentulous alveolar ridge
- K07 Dentofacial anomalies [including malocclusion]
- K08 Other disorders of teeth and supporting structures
- K09 Cysts of oral region, not elsewhere classified
- K10 Other diseases of jaws
- K11 Diseases of salivary glands
- K12 Stomatitis and related lesions
- K13 Other diseases of lip and oral mucosa
- K14 Diseases of tongue

Diseases of oesophagus, stomach and duodenum (K20-K31)

- K20 Oesophagitis
- K21 Gastro-oesophageal reflux disease
- K22 Other diseases of oesophagus
- K23* Disorders of oesophagus in diseases classified elsewhere
- K25 Gastric ulcer
- K26 Duodenal ulcer
- K27 Peptic ulcer, site unspecified
- K28 Gastrojejunal ulcer
- K29 Gastritis and duodenitis
- K30 Dyspepsia
- K31 Other diseases of stomach and duodenum

Diseases of appendix (K35-K38)

- K35 Acute appendicitis
- K36 Other appendicitis
- K37 Unspecified appendicitis
- K38 Other diseases of appendix

Hernia (K40-K46)

- K40 Inguinal hernia
- K41 Femoral hernia
- K42 Umbilical hernia
- K43 Ventral hernia
- K44 Diaphragmatic hernia
- K45 Other abdominal hernia
- K46 Unspecified hernia of abdominal cavity

Noninfective enteritis and colitis (K50-K52)

- K50 Crohn's disease [regional enteritis]
- K51 Ulcerative colitis
- K52 Other noninfective gastroenteritis and colitis

Other diseases of intestines (K55-K63)

- K55 Vascular disorders of intestine
- K56 Paralytic ileus and intestinal obstruction without hernia
- K57 Diverticular disease of intestine
- K58 Irritable bowel syndrome
- K59 Other functional intestinal disorders
- K60 Fissure and fistula of anal and rectal regions
- K61 Abscess of anal and rectal regions
- K62 Other diseases of anus and rectum
- K63 Other diseases of intestine

Diseases of peritoneum (K65-K67)

- K65 Peritonitis
- K66 Other disorders of peritoneum
- K67* Disorders of peritoneum in infectious diseases classified elsewhere

Diseases of liver (K70-K77)

- K70 Alcoholic liver disease
- K71 Toxic liver disease
- K72 Hepatic failure, not elsewhere classified
- K73 Chronic hepatitis, not elsewhere classified
- K74 Fibrosis and cirrhosis of liver
- K75 Other inflammatory liver diseases
- K76 Other diseases of liver
- K77* Liver disorders in diseases classified elsewhere

Disorders of gallbladder, biliary tract and pancreas (K80-K87)

- K80 Cholelithiasis
- K81 Cholecystitis
- K82 Other diseases of gallbladder
- K83 Other diseases of biliary tract
- K85 Acute pancreatitis
- K86 Other diseases of pancreas
- K87* Disorders of gallbladder, biliary tract and pancreas in diseases classified elsewhere

Other diseases of the digestive system (K90-K93)

- K90 Intestinal malabsorption
- K91 Postprocedural disorders of digestive system, not elsewhere classified
- K92 Other diseases of digestive system
- K93* Disorders of other digestive organs in diseases classified elsewhere

Chapter XII

Diseases of the skin and subcutaneous tissue

(L00-L99)

Infections of the skin and subcutaneous tissue (L00-L08)

- L00 Staphylococcal scalded skin syndrome
- L01 Impetigo
- L02 Cutaneous abscess, furuncle and carbuncle
- L03 Cellulitis
- L04 Acute lymphadenitis
- L05 Pilonidal cyst
- L08 Other local infections of skin and subcutaneous tissue

Bullous disorders (L10-L14)

- L10 Pemphigus
- L11 Other acantholytic disorders
- L12 Pemphigoid
- L13 Other bullous disorders
- L14* Bullous disorders in diseases classified elsewhere

Dermatitis and eczema (L20-L30)

- L20 Atopic dermatitis
- L21 Seborrhoeic dermatitis
- L22 Diaper [napkin] dermatitis
- L23 Allergic contact dermatitis
- L24 Irritant contact dermatitis
- L25 Unspecified contact dermatitis
- L26 Exfoliative dermatitis
- L27 Dermatitis due to substances taken internally
- L28 Lichen simplex chronicus and prurigo
- L29 Pruritus
- L30 Other dermatitis

Papulosquamous disorders (L40-L45)

- L40 Psoriasis
- L41 Parapsoriasis
- L42 Pityriasis rosea
- L43 Lichen planus
- L44 Other papulosquamous disorders
- L45* Papulosquamous disorders in diseases classified elsewhere

Urticaria and erythema (L50-L54)

- L50 Urticaria
- L51 Erythema multiforme
- L52 Erythema nodosum
- L53 Other erythematous conditions
- L54* Erythema in diseases classified elsewhere

Radiation-related disorders of the skin and subcutaneous tissue (L55-L59)

- L55 Sunburn
- L56 Other acute skin changes due to ultraviolet radiation
- L57 Skin changes due to chronic exposure to nonionizing radiation
- L58 Radiodermatitis
- L59 Other disorders of skin and subcutaneous tissue related to radiation

Disorders of skin appendages (L60-L75)

- L60 Nail disorders
- L62* Nail disorders in diseases classified elsewhere
- L63 Alopecia areata
- L64 Androgenic alopecia
- L65 Other nonscarring hair loss
- L66 Cicatricial alopecia [scarring hair loss]
- L67 Hair colour and hair shaft abnormalities
- L68 Hypertrichosis
- L70 Acne
- L71 Rosacea
- L72 Follicular cysts of skin and subcutaneous tissue
- L73 Other follicular disorders
- L74 Eccrine sweat disorders
- L75 Apocrine sweat disorders

Other disorders of the skin and subcutaneous tissue (L80-L99)

- L80 Vitiligo
- L81 Other disorders of pigmentation
- L82 Seborrhoeic keratosis
- L83 Acanthosis nigricans
- L84 Corns and callosities
- L85 Other epidermal thickening
- L86* Keratoderma in diseases classified elsewhere
- L87 Transepidermal elimination disorders
- L88 Pyoderma gangrenosum
- L89 Decubitus ulcer
- L90 Atrophic disorders of skin
- L91 Hypertrophic disorders of skin
- L92 Granulomatous disorders of skin and subcutaneous tissue
- L93 Lupus erythematosus
- L94 Other localized connective tissue disorders
- L95 Vasculitis limited to skin, not elsewhere classified
- L97 Ulcer of lower limb, not elsewhere classified
- L98 Other disorders of skin and subcutaneous tissue, not elsewhere classified
- L99* Other disorders of skin and subcutaneous tissue in diseases classified elsewhere

Chapter XIII

Diseases of the musculoskeletal system and connective tissue (M00-M99)

Arthropathies (M00-M25)

- M00 Pyogenic arthritis
- M01* Direct infections of joint in infectious and parasitic diseases classified elsewhere
- M02 Reactive arthropathies
- M03* Postinfective and reactive arthropathies in diseases classified elsewhere

Inflammatory polyarthropathies (M05-M14)

- M05 Seropositive rheumatoid arthritis
- M06 Other rheumatoid arthritis
- M07* Psoriatic and enteropathic arthropathies
- M08 Juvenile arthritis
- M09* Juvenile arthritis in diseases classified elsewhere
- M10 Gout
- M11 Other crystal arthropathies
- M12 Other specific arthropathies
- M13 Other arthritis
- M14* Arthropathies in other diseases classified elsewhere

Arthrosis (M15-M19)

- M15 Polyarthrosis
- M16 Coxarthrosis [arthrosis of hip]
- M17 Gonarthrosis [arthrosis of knee]
- M18 Arthrosis of first carpometacarpal joint
- M19 Other arthrosis

Other joint disorders (M20-M25)

- M20 Acquired deformities of fingers and toes
- M21 Other acquired deformities of limbs
- M22 Disorders of patella
- M23 Internal derangement of knee
- M24 Other specific joint derangements
- M25 Other joint disorders, not elsewhere classified

Systemic connective tissue disorders (M30-M36)

- M30 Polyarteritis nodosa and related conditions
- M31 Other necrotizing vasculopathies
- M32 Systemic lupus erythematosus
- M33 Dermatopolymyositis
- M34 Systemic sclerosis
- M35 Other systemic involvement of connective tissue
- M36* Systemic disorders of connective tissue in diseases classified elsewhere

Dorsopathies (M40-M54)

Deforming dorsopathies (M40-M43)

- M40 Kyphosis and lordosis
- M41 Scoliosis
- M42 Spinal osteochondrosis
- M43 Other deforming dorsopathies

Spondylopathies (M45-M49)

- M45 Ankylosing spondylitis
- M46 Other inflammatory spondylopathies
- M47 Spondylosis
- M48 Other spondylopathies
- M49* Spondylopathies in diseases classified elsewhere

Other dorsopathies (M50-M54)

- M50 Cervical disc disorders
- M51 Other intervertebral disc disorders
- M53 Other dorsopathies, not elsewhere classified
- M54 Dorsalgia

Soft tissue disorders (M60-M79)

Disorders of muscles (M60-M63)

- M60 Myositis
- M61 Calcification and ossification of muscle
- M62 Other disorders of muscle
- M63* Disorders of muscle in diseases classified elsewhere

Disorders	of s	vnovium a	nd tend	lon (/ M65-M6 8)
2 150.00.5	·., ·	<i>J.</i>		٠.,	1,100 1,100,	,

- M65 Synovitis and tenosynovitis
- M66 Spontaneous rupture of synovium and tendon
- M67 Other disorders of synovium and tendon
- M68* Disorders of synovium and tendon in diseases classified elsewhere

Other soft tissue disorders (M70-M79)

- M70 Soft tissue disorders related to use, overuse and pressure
- M71 Other bursopathies
- M72 Fibroblastic disorders
- M73* Soft tissue disorders in diseases classifed elsewhere
- M75 Shoulder lesions
- M76 Enthesopathies of lower limb, excluding foot
- M77 Other enthesopathies
- M79 Other soft tissue disorders, not elsewhere classified

Osteopathies and chondropathies (M80-M94)

Disorders of bone density and structure (M80-M85)

- M80 Osteoporosis with pathological fracture
- M81 Osteoporosis without pathological fracture
- M82* Osteoporosis in diseases classified elsewhere
- M83 Adult osteomalacia
- M84 Disorders of continuity of bone
- M85 Other disorders of bone density and structure

Other osteopathies (M86-M90)

- M86 Osteomyelitis
- M87 Osteonecrosis
- M88 Paget's disease of bone [osteitis deformans]
- M89 Other disorders of bone
- M90* Osteopathies in diseases classified elsewhere

Chondropathies (M91-M94)

- M91 Juvenile osteochondrosis of hip and pelvis
- M92 Other juvenile osteochondrosis
- M93 Other osteochondropathies
- M94 Other disorders of cartilage

Other disorders of the musculoskeletal system and connective tissue (M95-M99)

- M95 Other acquired deformities of musculoskeletal system
- M96 Postprocedural muscoloskeletal disorders, not elsewhere classified
- M99 Biomechanical lesions, not elsewhere classified

Chapter XIV

Diseases of the genitourinary system

(N00-N99)

Glomerular diseases (N00-N08)

- N00 Acute nephritic syndrome
- N01 Rapidly progressive nephritic syndrome
- N02 Recurrent and persistent haematuria
- N03 Chronic nephritic syndrome
- N04 Nephrotic syndrome
- N05 Unspecified nephritic syndrome
- N06 Isolated proteinuria with specified morphological lesion
- N07 Hereditary nephropathy, not elsewhere classified
- N08* Glomerular disorders in diseases classified elsewhere

Renal tubulo-interstitial diseases (N10-N16)

- N10 Acute tubulo-interstitial nephritis
- N11 Chronic tubulo-interstitial nephritis
- N12 Tubulo-interstitial nephritis, not specified as acute or chronic
- N13 Obstructive and reflux uropathy
- N14 Drug- and heavy-metal-induced tubulo-interstitial and tubular conditions
- N15 Other renal tubulo-interstitial diseases
- N16* Renal tubulo-interstitial disorders in diseases classified elsewhere

Renal failure (N17-N19)

- N17 Acute renal failure
- N18 Chronic renal failure
- N19 Unspecified renal failure

Urolithiasis (N20-N23)

- N20 Calculus of kidney and ureter
- N21 Calculus of lower urinary tract
- N22* Calculus of urinary tract in diseases classified elsewhere
- N23 Unspecified renal colic

Other disorders of kidney and ureter (N25-N29)

- N25 Disorders resulting from impaired renal tubular function
- N26 Unspecified contracted kidney
- N27 Small kidney of unknown cause
- N28 Other disorders of kidney and ureter, not elsewhere classified
- N29* Other disorders of kidney and ureter in diseases classified elsewhere

Other diseases of urinary system (N30-N39)

- N30 Cystitis
- N31 Neuromuscular dysfunction of bladder, not elsewhere classified
- N32 Other disorders of bladder
- N33* Bladder disorders in diseases classified elsewhere
- N34 Urethritis and urethral syndrome
- N35 Urethral stricture
- N36 Other disorders of urethra
- N37* Urethral disorders in diseases classified elsewhere
- N39 Other disorders of urinary system

Diseases of male genital organs (N40-N51)

- N40 Hyperplasia of prostate
- N41 Inflammatory diseases of prostate
- N42 Other disorders of prostate
- N43 Hydrocele and spermatocele
- N44 Torsion of testis
- N45 Orchitis and epididymitis
- N46 Male infertility
- N47 Redundant prepuce, phimosis and paraphimosis
- N48 Other disorders of penis
- N49 Inflammatory disorders of male genital organs, not elsewhere classified
- N50 Other disorders of male genital organs
- N51* Disorders of male genital organs in diseases classified elsewhere

Disorders of breast (N60-N64)

- N60 Benign mammary dysplasia
- N61 Inflammatory disorders of breast
- N62 Hypertrophy of breast
- N63 Unspecified lump in breast
- N64 Other disorders of breast

Inflammatory diseases of female pelvic organs (N70-N77)

- N70 Salpingitis and oophoritis
- N71 Inflammatory disease of uterus, except cervix
- N72 Inflammatory disease of cervix uteri
- N73 Other female pelvic inflammatory diseases
- N74* Female pelvic inflammatory disorders in diseases classified elsewhere
- N75 Diseases of Bartholin's gland
- N76 Other inflammation of vagina and vulva
- N77* Vulvovaginal ulceration and inflammation in diseases classified elsewhere

Noninflammatory disorders of female genital tract (N80-N98)

- N80 Endometriosis
- N81 Female genital prolapse
- N82 Fistulae involving female genital tract
- N83 Noninflammatory disorders of ovary, fallopian tube and broad ligament
- N84 Polyp of female genital tract
- N85 Other noninflammatory disorders of uterus, except cervix
- N86 Erosion and ectropion of cervix uteri
- N87 Dysplasia of cervix uteri
- N88 Other noninflammatory disorders of cervix uteri
- N89 Other noninflammatory disorders of vagina
- N90 Other noninflammatory disorders of vulva and perineum
- N91 Absent, scanty and rare menstruation
- N92 Excessive, frequent and irregular menstruation
- N93 Other abnormal uterine and vaginal bleeding
- N94 Pain and other conditions associated with female genital organs and menstrual cycle
- N95 Menopausal and other perimenopausal disorders
- N96 Habitual aborter
- N97 Female infertility
- N98 Complications associated with artificial fertilization

Other disorders of the genitourinary tract (N99)

N99 Postprocedural disorders of the genitourinary system, not elsewhere classified

Chapter XV Pregnancy, childbirth and the puerperium (O00-O99)

Pregnancy with abortive outcome (O00-O08)

- O00 Ectopic pregnancy
- O01 Hydatidiform mole
- O02 Other abnormal products of conception
- O03 Spontaneous abortion
- O04 Medical abortion
- O05 Other abortion
- O06 Unspecified abortion
- O07 Failed attempted abortion
- O08 Complications following abortion and ectopic and molar pregnancy

Oedema, proteinuria and hypertensive disorders in pregnancy, childbirth and the puerperium (O10-O16)

- O10 Pre-existing hypertension complicating pregnancy, childbirth and the puerperium
- O11 Pre-existing hypertensive disorder with superimposed proteinuria
- O12 Gestational [pregnancy-induced] oedema and proteinuria without hypertension
- O13 Gestational [pregnancy-induced] hypertension without significant proteinuria
- O14 Gestational [pregnancy-induced] hypertension with significant proteinuria
- O15 Eclampsia
- O16 Unspecified maternal hypertension

Other maternal disorders predominantly related to pregnancy (O20-O29)

- O20 Haemorrhage in early pregnancy
- O21 Excessive vomiting in pregnancy
- O22 Venous complications in pregnancy
- O23 Infections of genitourinary tract in pregnancy
- O24 Diabetes mellitus in pregnancy
- O25 Malnutrition in pregnancy
- O26 Maternal care for other conditions predominantly related to pregnancy
- O28 Abnormal findings on antenatal screening of mother
- O29 Complications of anaesthesia during pregnancy

Maternal care related to fetus and amniotic cavity and possible delivery problems (O30-O48)

- O30 Multiple gestation
- O31 Complications specific to multiple gestation
- O32 Maternal care for known or suspected malpresentation of fetus
- O33 Maternal care for known or suspected disproportion
- O34 Maternal care for known or suspected abnormality of pelvic organs
- O35 Maternal care for known or suspected fetal abnormality and damage
- O36 Maternal care for other known or suspected fetal problems
- O40 Polyhydramnios
- O41 Other disorders of amniotic fluid and membranes
- O42 Premature rupture of membranes
- O43 Placental disorders
- O44 Placenta praevia
- O45 Premature separation of placenta [abruptio placentae]
- O46 Antepartum haemorrhage, not elsewhere classified
- O47 False labour
- O48 Prolonged pregnancy

Complications of labour and delivery (O60-O75)

- O60 Preterm labour
- O61 Failed induction of labour
- O62 Abnormalities of forces of labour
- O63 Long labour
- O64 Obstructed labour due to malposition and malpresentation of fetus
- O65 Obstructed labour due to maternal pelvic abnormality
- O66 Other obstructed labour
- O67 Labour and delivery complicated by intrapartum haemorrhage, not elsewhere classified
- O68 Labour and delivery complicated by fetal stress [distress]
- O69 Labour and delivery complicated by umbilical cord complications
- O70 Perineal laceration during delivery
- O71 Other obstetric trauma
- O72 Postpartum haemorrhage
- O73 Retained placenta and membranes, without haemorrhage
- O74 Complications of anaesthesia during labour and delivery
- O75 Other complications of labour and delivery, not elsewhere classified

Delivery (O80-O84)

- O80 Single spontaneous delivery
- O81 Single delivery by forceps and vacuum extractor
- O82 Single delivery by caesarean section
- O83 Other assisted single delivery
- O84 Multiple delivery

Complications predominantly related to the puerperium (O85-O92)

- O85 Puerperal sepsis
- O86 Other puerperal infections
- O87 Venous complications in the puerperium
- O88 Obstetric embolism
- O89 Complications of anaesthesia during the puerperium
- O90 Complications of the puerperium, not elsewhere classified
- O91 Infections of breast associated with childbirth
- O92 Other disorders of breast and lactation associated with childbirth

Other obstetric conditions, not elsewhere classified (O94-O99)

- O94 Sequelae of complication of pregnancy, childbirth and the puerperium
- O95 Obstetric death of unspecified cause
- O96 Death from any obstetric cause occurring more than 42 days but less than one year after delivery
- O97 Death from sequelae of direct obstetric causes
- O98 Maternal infectious and parasitic diseases classifiable elsewhere but complicating pregnancy, childbirth and the puerperium
- O99 Other maternal diseases classifiable elsewhere but complicating pregnancy, childbirth and the puerperium

Chapter XVI

Certain conditions originating in the perinatal period (P00-P96)

Fetus and newborn affected by maternal factors and by complications of pregnancy, labour and delivery (P00-P04)

- P00 Fetus and newborn affected by maternal conditions that may be unrelated to present pregnancy
- P01 Fetus and newborn affected by maternal complications of pregnancy
- P02 Fetus and newborn affected by complications of placenta, cord and membranes
- P03 Fetus and newborn affected by other complications of labour and delivery
- P04 Fetus and newborn affected by noxious influences transmitted via placenta or breast milk

Disorders related to length of gestation and fetal growth (P05-P08)

- P05 Slow fetal growth and fetal malnutrition
- P07 Disorders related to short gestation and low birth weight, not elsewhere classified
- P08 Disorders related to long gestation and high birth weight

Birth trauma (P10-P15)

- P10 Intracranial laceration and haemorrhage due to birth injury
- P11 Other birth injuries to central nervous system
- P12 Birth injury to scalp
- P13 Birth injury to skeleton
- P14 Birth injury to peripheral nervous system
- P15 Other birth injuries

Respiratory and cardiovascular disorders specific to the perinatal period (P20-P29)

- P20 Intrauterine hypoxia
- P21 Birth asphyxia
- P22 Respiratory distress of newborn
- P23 Congenital pneumonia
- P24 Neonatal aspiration syndromes
- P25 Interstitial emphysema and related conditions originating in the perinatal period
- P26 Pulmonary haemorrhage originating in the perinatal period
- P27 Chronic respiratory disease originating in the perinatal period
- P28 Other respiratory conditions originating in the perinatal period
- P29 Cardiovascular disorders originating in the perinatal period

Infections specific to the perinatal period (P35-P39)

- P35 Congenital viral diseases
- P36 Bacterial sepsis of newborn
- P37 Other congenital infectious and parasitic diseases
- P38 Omphalitis of newborn with or without mild haemorrhage
- P39 Other infections specific to the perinatal period

Haemorrhagic and haematological disorders of fetus and newborn (P50-P61)

- P50 Fetal blood loss
- P51 Umbilical haemorrhage of newborn
- P52 Intracranial nontraumatic haemorrhage of fetus and newborn
- P53 Haemorrhagic disease of fetus and newborn
- P54 Other neonatal haemorrhages
- P55 Haemolytic disease of fetus and newborn
- P56 Hydrops fetalis due to haemolytic disease

P57	Kernicterus
P58	Neonatal jaundice due to other excessive haemolysis
P59	Neonatal jaundice from other and unspecified causes
P60	Disseminated intravascular coagulation of fetus and newborn
P61	Other perinatal haematological disorders
Trans	itory endocrine and metabolic disorders specific to fetus and newborn (P70-P74)
P70	Transitory disorders of carbohydrate metabolism specific to fetus and newborn
P71	Transitory neonatal disorders of calcium and magnesium metabolism
P72	Other transitory neonatal endocrine disorders
P74	Other transitory neonatal electrolyte and metabolic disturbances
_	tive system disorders of fetus and newborn (P75-P78)
P75*	Meconium ileus
P76	Other intestinal obstruction of newborn
P77	Necrotizing enterocolitis of fetus and newborn
P78	Other perinatal digestive system disorders
	itions involving the integument and temperature regulation of fetus and newborn
(P80-l	P83)
P80	Hypothermia of newborn
P81	Other disturbances of temperature regulation of newborn
P83	Other conditions of integument specific to fetus and newborn
Other	disorders originating in the perinatal period (P90-P96)
P90	Convulsions of newborn
P91	Other disturbances of cerebral status of newborn
P92	Feeding problems of newborn
P93	Reactions and intoxications due to drugs administered to fetus and newborn
P94	Disorders of muscle tone of newborn
P95	Fetal death of unspecified cause
P96	Other conditions originating in the perinatal period

Chapter XVII

Congenital malformations, deformations and chromosomal abnormalities (Q00-Q99)

Congenital malformations of the nervous system (Q00-Q07)

- Q00 Anencephaly and similar malformations
- Q01 Encephalocele
- Q02 Microcephaly
- Q03 Congenital hydrocephalus
- Q04 Other congenital malformations of brain
- Q05 Spina bifida
- Q06 Other congenital malformations of spinal cord
- Q07 Other congenital malformations of nervous system

Congenital malformations of eye, ear, face and neck (Q10-Q18)

- Q10 Congenital malformations of eyelid, lacrimal apparatus and orbit
- Q11 Anophthalmos, microphthalmos and macrophthalmos
- Q12 Congenital lens malformations
- Q13 Congenital malformations of anterior segment of eye
- Q14 Congenital malformations of posterior segment of eye
- Q15 Other congenital malformations of eye
- Q16 Congenital malformations of ear causing impairment of hearing
- Q17 Other congenital malformations of ear
- Q18 Other congenital malformations of face and neck

Congenital malformations of the circulatory system (Q20-Q28)

- Q20 Congenital malformations of cardiac chambers and connections
- O21 Congenital malformations of cardiac septa
- Q22 Congenital malformations of pulmonary and tricuspid valves
- Q23 Congenital malformations of aortic and mitral valves
- O24 Other congenital malformations of the heart
- Q25 Congenital malformations of great arteries
- Q26 Congenital malformations of great veins
- Q27 Other congenital malformations of peripheral vascular system
- Q28 Other congenital malformations of circulatory system

Conge	enital malformations of the respiratory system (Q30-Q34)
Q30	Congenital malformations of nose
Q31	Congenital malformations of larynx
Q32	Congenital malformations of trachea and bronchus
Q33	Congenital malformations of lung
Q34	Other congenital malformations of respiratory system
O1 0. 1	
	lip and cleft palate (Q35-Q37)
Q35	Cleft palate
Q36	Cleft lip
Q37	Cleft palate with cleft lip
Other	congenital malformations of the digestive system (Q38-Q45)
Q38	Other congenital malformations of tongue, mouth and pharynx
Q36 Q39	Congenital malformations of oesophagus
Q39 Q40	Other congenital malformations of upper alimentary tract
Q40 Q41	Congenital absence, atresia and stenosis of small intestine
_	Congenital absence, atresia and stenosis of smart intestine Congenital absence, atresia and stenosis of large intestine
Q42	<u> </u>
Q43	Other congenital malformations of intestine
Q44	Congenital malformations of gallbladder, bile ducts and liver
Q45	Other congenital malformations of digestive system
Conge	enital malformations of genital organs (Q50-Q56)
Q50	Congenital malformations of ovaries, fallopian tubes and broad ligaments
Q51	Congenital malformations of uterus and cervix
Q52	Other congenital malformations of female genitalia
Q53	Undescended testicle
Q54	Hypospadias
Q55	Other congenital malformations of male genital organs

Congenital malformations of the urinary system (Q60-Q64)

Indeterminate sex and pseudohermaphroditism

- Q60 Renal agenesis and other reduction defects of kidney
 Q61 Cystic kidney disease
 Q62 Congenital obstructive defects of renal pelvis and congenital malformations of ureter
- Q63 Other congenital malformations of kidney

Q56

Q64 Other congenital malformations of urinary system

Congenital malformations and deformations of the musculoskeletal system (Q65-Q79)

- Q65 Congenital deformities of hip
- Q66 Congenital deformities of feet
- Q67 Congenital musculoskeletal deformities of head, face, spine and chest
- Q68 Other congenital musculoskeletal deformities
- Q69 Polydactyly
- O70 Syndactyly
- Q71 Reduction defects of upper limb
- Q72 Reduction defects of lower limb
- Q73 Reduction defects of unspecified limb
- Q74 Other congenital malformations of limb(s)
- Q75 Other congenital malformations of skull and face bones
- Q76 Congenital malformations of spine and bony thorax
- Q77 Osteochondrodysplasia with defects of growth of tubular bones and spine
- Q78 Other osteochondrodysplasias
- Q79 Congenital malformations of the musculoskeletal system, not elsewhere classified

Other congenital malformations (Q80-Q89)

- Q80 Congenital ichthyosis
- Q81 Epidermolysis bullosa
- Q82 Other congenital malformations of skin
- Q83 Congenital malformations of breast
- Q84 Other congenital malformations of integument
- O85 Phakomatoses, not elsewhere classified
- Q86 Congenital malformation syndromes due to known exogenous causes, not elsewhere classified
- Q87 Other specified congenital malformation syndromes affecting multiple systems
- Q89 Other congenital malformations, not elsewhere classified

Chromosomal abnormalities, not elsewhere classified (Q90-Q99)

- Q90 Down's syndrome
- O91 Edwards' syndrome and Patau's syndrome
- Q92 Other trisomies and partial trisomies of the autosomes, not elsewhere classified
- Q93 Monosomies and deletions from the autosomes, not elsewhere classified
- O95 Balanced rearrangements and structural markers, not elsewhere classified
- Q96 Turner's syndrome
- Q97 Other sex chromosome abnormalities, female phenotype, not elsewhere classified
- Q98 Other sex chromosome abnormalities, male phenotype, not elsewhere classified
- Q99 Other chromosome abnormalities, not elsewhere classified

Chapter XVIII

Symptoms, signs and abnormal clinical and laboratory findings, not elsewhere classified (R00-R99)

Symptoms and signs involving the circulatory and respiratory systems (R00-R09)

- R00 Abnormalities of heart beat
- R01 Cardiac murmurs and other cardiac sounds
- R02 Gangrene, not elsewhere classified
- R03 Abnormal blood-pressure reading, without diagnosis
- R04 Haemorrhage from respiratory passages
- R05 Cough
- R06 Abnormalities of breathing
- R07 Pain in throat and chest
- R09 Other symptoms and signs involving the circulatory and respiratory systems

Symptoms and signs involving the digestive system and abdomen (R10-R19)

- R10 Abdominal and pelvic pain
- R11 Nausea and vomiting
- R12 Heartburn
- R13 Dysphagia
- R14 Flatulence and related conditions
- R15 Faecal incontinence
- R16 Hepatomegaly and splenomegaly, not elsewhere classified
- R17 Unspecified jaundice
- R18 Ascites
- R19 Other symptoms and signs involving the digestive system and abdomen

Symptoms and signs involving the skin and subcutaneous tissue (R20-R23)

- R20 Disturbances of skin sensation
- R21 Rash and other nonspecific skin eruption
- R22 Localized swelling, mass and lump of skin and subcutaneous tissue
- R23 Other skin changes

Symptoms and signs involving the nervous and musculoskeletal systems (R25-R29)

- R25 Abnormal involuntary movements
- R26 Abnormalities of gait and mobility
- R27 Other lack of coordination
- R29 Other symptoms and signs involving the nervous and musculoskeletal systems

Symptoms and signs involving the urinary system (R30-R39)

- R30 Pain associated with micturition
- R31 Unspecified haematuria
- R32 Unspecified urinary incontinence
- R33 Retention of urine
- R34 Anuria and oliguria
- R35 Polyuria
- R36 Urethral discharge
- R39 Other symptoms and signs involving the urinary system

Symptoms and signs involving cognition, perception, emotional state and behaviour (R40-R46)

- R40 Somnolence, stupor and coma
- R41 Other symptoms and signs involving cognitive functions and awareness
- R42 Dizziness and giddiness
- R43 Disturbances of smell and taste
- R44 Other symptoms and signs involving general sensations and perceptions
- R45 Symptoms and signs involving emotional state
- R46 Symptoms and signs involving appearance and behaviour

Symptoms and signs involving speech and voice (R47-R49)

- R47 Speech disturbances, not elsewhere classified
- R48 Dyslexia and other symbolic dysfunctions, not elsewhere classified
- R49 Voice disturbances

General symptoms and signs (R50-R69)

- R50 Fever of other and unknown origin
- R51 Headache
- R52 Pain, not elsewhere classified
- R53 Malaise and fatigue
- R54 Senility
- R55 Syncope and collapse
- R56 Convulsions, not elsewhere classified
- R57 Shock, not elsewhere classified
- R58 Haemorrhage, not elsewhere classified
- R59 Enlarged lymph nodes
- R60 Oedema, not elsewhere classified
- R61 Hyperhidrosis
- R62 Lack of expected normal physiological development

R63	Symptoms and signs concerning food and fluid intake
R64	Cachexia
R68	Other general symptoms and signs
R69	Unknown and unspecified causes of morbidity
	rmal findings on examination of blood, without diagnosis (R70-R79)
R70	Elevated erythrocyte sedimentation rate and abnormality of plasma viscosity
R71	Abnormality of red blood cells
R72	Abnormality of white blood cells, not elsewhere classified
R73	Elevated blood glucose level
R74	Abnormal serum enzyme levels
R75	Laboratory evidence of human immunodeficiency virus [HIV]
R76	Other abnormal immunological findings in serum
R77	Other abnormalities of plasma proteins
R78	Findings of drugs and other substances, not normally found in blood
R79	Other abnormal findings of blood chemistry
Abnor	rmal findings on examination of urine, without diagnosis (R80-R82)
R80	Isolated proteinuria
R81	Glycosuria
R82	Other abnormal findings in urine
Abnor	rmal findings on examination of other body fluids, substances and tissues, without
diagno	osis (R83-R89)
R83	Abnormal findings in cerebrospinal fluid
R84	Abnormal findings in specimens from respiratory organs and thorax
R85	Abnormal findings in specimens from digestive organs and abdominal cavity
	Tronormal imanigo in specimens from argestive organis and accommand aviity
R86	Abnormal findings in specimens from male genital organs
R87	Abnormal findings in specimens from male genital organs Abnormal findings in specimens from female genital organs
	Abnormal findings in specimens from male genital organs
R87 R89	Abnormal findings in specimens from male genital organs Abnormal findings in specimens from female genital organs Abnormal findings in specimens from other organs, systems and tissues
R87 R89	Abnormal findings in specimens from male genital organs Abnormal findings in specimens from female genital organs Abnormal findings in specimens from other organs, systems and tissues rmal findings on diagnostic imaging and in function studies, without diagnosis
R87 R89	Abnormal findings in specimens from male genital organs Abnormal findings in specimens from female genital organs Abnormal findings in specimens from other organs, systems and tissues rmal findings on diagnostic imaging and in function studies, without diagnosis
R87 R89 Abnor (R90-1	Abnormal findings in specimens from male genital organs Abnormal findings in specimens from female genital organs Abnormal findings in specimens from other organs, systems and tissues rmal findings on diagnostic imaging and in function studies, without diagnosis R94)
R87 R89 Abnor (R90-1 R90	Abnormal findings in specimens from male genital organs Abnormal findings in specimens from female genital organs Abnormal findings in specimens from other organs, systems and tissues rmal findings on diagnostic imaging and in function studies, without diagnosis R94) Abnormal findings on diagnostic imaging of central nervous system
R87 R89 Abnor (R90-1 R90 R91	Abnormal findings in specimens from male genital organs Abnormal findings in specimens from female genital organs Abnormal findings in specimens from other organs, systems and tissues rmal findings on diagnostic imaging and in function studies, without diagnosis R94) Abnormal findings on diagnostic imaging of central nervous system Abnormal findings on diagnostic imaging of lung
R87 R89 Abnor (R90-J R90 R91 R92	Abnormal findings in specimens from male genital organs Abnormal findings in specimens from female genital organs Abnormal findings in specimens from other organs, systems and tissues rmal findings on diagnostic imaging and in function studies, without diagnosis R94) Abnormal findings on diagnostic imaging of central nervous system Abnormal findings on diagnostic imaging of lung Abnormal findings on diagnostic imaging of breast

Ill-defined and unknown causes of mortality (R95-R99)

- R95 Sudden infant death syndrome
- R96 Other sudden death, cause unknown
- R98 Unattended death
- R99 Other ill-defined and unspecified causes of mortality

Chapter XIX

Injury, poisoning and certain other consequences of external causes (S00-T98)

Injuries to the head (S00-S09)

- S00 Superficial injury of head
- S01 Open wound of head
- S02 Fracture of skull and facial bones
- S03 Dislocation, sprain and strain of joints and ligaments of head
- S04 Injury of cranial nerves
- S05 Injury of eye and orbit
- S06 Intracranial injury
- S07 Crushing injury of head
- S08 Traumatic amputation of part of head
- S09 Other and unspecified injuries of head

Injuries to the neck (S10-S19)

- S10 Superficial injury of neck
- S11 Open wound of neck
- S12 Fracture of neck
- S13 Dislocation, sprain and strain of joints and ligaments at neck level
- S14 Injury of nerves and spinal cord at neck level
- S15 Injury of blood vessels at neck level
- S16 Injury of muscle and tendon at neck level
- S17 Crushing injury of neck
- S18 Traumatic amputation at neck level
- S19 Other and unspecified injuries of neck

Injuri	tes to the thorax (S20-S29)
S20	Superficial injury of thorax
S21	Open wound of thorax
S22	Fracture of rib(s), sternum and thoracic spine
S23	Dislocation, sprain and strain of joints and ligaments of thorax
S24	Injury of nerves and spinal cord at thorax level
S25	Injury of blood vessels of thorax
S26	Injury of heart
S27	Injury of other and unspecified intrathoracic organs
S28	Crushing injury of thorax and traumatic amputation of part of thorax
S29	Other and unspecified injuries of thorax
Injuri	es to the abdomen, lower back, lumbar spine and pelvis (S30-S39)
S30	Superficial injury of abdomen, lower back and pelvis
S31	Open wound of abdomen, lower back and pelvis
S32	Fracture of lumbar spine and pelvis
S33	Dislocation, sprain and strain of joints and ligaments of lumbar spine and pelvis
S34	Injury of nerves and lumbar spinal cord at abdomen, lower back and pelvis level
S35	Injury of blood vessels at abdomen, lower back and pelvis level
S36	Injury of intra-abdominal organs
S37	Injury of urinary and pelvic organs
S38	Crushing injury and traumatic amputation of part of abdomen, lower back and pelvis
S39	Other and unspecified injuries of abdomen, lower back and pelvis
Injuri	es to the shoulder and upper arm (S40-S49)
S40	Superficial injury of shoulder and upper arm
S41	Open wound of shoulder and upper arm
S42	Fracture of shoulder and upper arm
S43	Dislocation, sprain and strain of joints and ligaments of shoulder girdle
S44	Injury of nerves at shoulder and upper arm level
S45	Injury of blood vessels at shoulder and upper arm level
S46	Injury of muscle and tendon at shoulder and upper arm level
S47	Crushing injury of shoulder and upper arm
S48	Traumatic amputation of shoulder and upper arm
S49	Other and unspecified injuries of shoulder and upper arm

Injuries to the elbow and forearm (S50-S59)

- S50 Superficial injury of forearm
- S51 Open wound of forearm
- S52 Fracture of forearm
- S53 Dislocation, sprain and strain of joints and ligaments of elbow
- S54 Injury of nerves at forearm level
- S55 Injury of blood vessels at forearm level
- S56 Injury of muscle and tendon at forearm level
- S57 Crushing injury of forearm
- S58 Traumatic amputation of forearm
- S59 Other and unspecified injuries of forearm

Injuries to the wrist and hand (S60-S69)

- S60 Superficial injury of wrist and hand
- S61 Open wound of wrist and hand
- S62 Fracture at wrist and hand level
- S63 Dislocation, sprain and strain of joints and ligaments at wrist and hand level
- S64 Injury of nerves at wrist and hand level
- S65 Injury of blood vessels at wrist and hand level
- S66 Injury of muscle and tendon at wrist and hand level
- S67 Crushing injury of wrist and hand
- S68 Traumatic amputation of wrist and hand
- S69 Other and unspecified injuries of wrist and hand

Injuries to the hip and thigh (S70-S79)

- S70 Superficial injury of hip and thigh
- S71 Open wound of hip and thigh
- S72 Fracture of femur
- S73 Dislocation, sprain and strain of joint and ligaments of hip
- S74 Injury of nerves at hip and thigh level
- S75 Injury of blood vessels at hip and thigh level
- S76 Injury of muscle and tendon at hip and thigh level
- S77 Crushing injury of hip and thigh
- S78 Traumatic amputation of hip and thigh
- S79 Other and unspecified injuries of hip and thigh

Injur	ries to the knee and lower leg (S80-S89)
S80	Superficial injury of lower leg
S81	Open wound of lower leg
S82	Fracture of lower leg, including ankle
S83	Dislocation, sprain and strain of joints and ligaments of knee
S84	Injury of nerves at lower leg level
S85	Injury of blood vessels at lower leg level
S86	Injury of muscle and tendon at lower leg level
S87	Crushing injury of lower leg
S88	Traumatic amputation of lower leg
S89	Other and unspecified injuries of lower leg
Injur	ries to the ankle and foot (S90-S99)
S90	Superficial injury of ankle and foot
S91	Open wound of ankle and foot
S92	Fracture of foot, except ankle
S93	Dislocation, sprain and strain of joints and ligaments at ankle and foot level
S94	Injury of nerves at ankle and foot level
S95	Injury of blood vessels at ankle and foot level
S96	Injury of muscle and tendon at ankle and foot level
S97	Crushing injuries of ankle and foot
S98	Traumatic amputation of ankle and foot
S99	Other and unspecified injuries of ankle and foot
Injur	ries involving multiple body regions (T00-T07)
T00	Superficial injuries involving multiple body regions
T01	Open wounds involving multiple body regions
T02	Fractures involving multiple body regions
T03	Dislocations, sprains and strains involving multiple body regions
T04	Crushing injuries involving multiple body regions
T05	Traumatic amputations involving multiple body regions
T06	Other injuries involving multiple body regions, not elsewhere classified
T07	Unspecified multiple injuries

Injuries to unspecified part of trunk, limb or body region (T08-T14)

- T08 Fracture of spine, level unspecified
- T09 Other injuries of spine and trunk, level unspecified
- T10 Fracture of upper limb, level unspecified
- T11 Other injuries of upper limb, level unspecified
- T12 Fracture of lower limb, level unspecified
- T13 Other injuries of lower limb, level unspecified
- T14 Injury of unspecified of body

Effects of foreign body entering through natural orifice (T15-T19)

- T15 Foreign body on external eye
- T16 Foreign body in ear
- T17 Foreign body in respiratory tract
- T18 Foreign body in alimentary tract
- T19 Foreign body in genitourinary tract

Burns and corrosions (T20-T32)

Burns and corrosions of external body surface, specified by site (T20-T25)

- T20 Burn and corrosion of head and neck
- T21 Burn and corrosion of trunk
- T22 Burn and corrosion of shoulder and upper limb, except wrist and hand
- T23 Burn and corrosion of wrist and hand
- T24 Burn and corrosion of hip and lower limb, except ankle and foot
- T25 Burn and corrosion of ankle and foot

Burns and corrosions confined to eye and internal organs (T26-T28)

- T26 Burn and corrosion confined to eye and adnexa
- T27 Burn and corrosion of respiratory tract
- T28 Burn and corrosion of other internal organs

Burns and corrosions of multiple and unspecified body regions (T29-T32)

- T29 Burns and corrosions of multiple body regions
- T30 Burn and corrosion, body region unspecified
- T31 Burns classified according to extent of body surface involved
- T32 Corrosions classified according to extent of body surface involved

Frostbite (T33-T35)

- T33 Superficial frostbite
- T34 Frostbite with tissue necrosis
- T35 Frostbite involving multiple body regions and unspecified frostbite

Poisoning by drugs, medicaments and biological substances (T36-T50)

- T36 Poisoning by systemic antibiotics
- T37 Poisoning by other systemic anti-infectives and antiparasitics
- T38 Poisoning by hormones and their synthetic substitutes and antagonists, not elsewhere classified
- T39 Poisoning by nonopioid analgesics, antipyretics and antirheumatics
- T40 Poisoning by narcotics and psychodysleptics [hallucinogens]
- T41 Poisoning by anaesthetics and therapeutic gases
- T42 Poisoning by antiepileptic, sedative-hypnotic and antiparkinsonism drugs
- T43 Poisoning by psychotropic drugs, not elsewhere classified
- T44 Poisoning by drugs primarily affecting the autonomic nervous system
- T45 Poisoning by primarily systemic and haematological agents, not elsewhere classified
- T46 Poisoning by agents primarily affecting the cardiovascular system
- T47 Poisoning by agents primarily affecting the gastrointestinal system
- T48 Poisoning by agents primarily acting on smooth and skeletal muscles and the respiratory system
- T49 Poisoning by topical agents primarily affecting skin and mucous membrane, and by ophthalmological, otorhinolaryngological and dental drugs
- T50 Poisoning by diuretics and other and unspecified drugs, medicaments and biological substances

Toxic effects of substances chiefly nonmedicinal as to source (T51-T65)

- T51 Toxic effect of alcohol
- T52 Toxic effect of organic solvents
- Toxic effect of halogen derivatives of aliphatic and aromatic hydrocarbons
- T54 Toxic effect of corrosive substances
- T55 Toxic effect of soaps and detergents
- T56 Toxic effect of metals
- T57 Toxic effect of other inorganic substances
- T58 Toxic effect of carbon monoxide
- T59 Toxic effect of other gases, fumes and vapours
- T60 Toxic effect of pesticides
- T61 Toxic effect of noxious substances eaten as seafood
- T62 Toxic effect of other noxious substances eaten as food
- T63 Toxic effect of contact with venomous animals

- Toxic effect of aflatoxin and other mycotoxin food contaminants
- T65 Toxic effect of other and unspecified substances

Other and unspecified effects of external causes (T66-T78)

- T66 Unspecified effects of radiation
- T67 Effects of heat and light
- T68 Hypothermia
- T69 Other effects of reduced temperature
- T70 Effects of air pressure and water pressure
- T71 Asphyxiation
- T73 Effects of other deprivation
- T74 Maltreatment syndromes
- T75 Effects of other external causes
- T78 Adverse effects, not elsewhere classified

Certain early complications of trauma (T79)

T79 Certain early complications of trauma, not elsewhere classified

Complications of surgical and medical care, not elsewhere classified (T80-T88)

- T80 Complications following infusion, transfusion and therapeutic injection
- T81 Complications of procedures, not elsewhere classified
- T82 Complications of cardiac and vascular prosthetic devices, implants and grafts
- T83 Complications of genitourinary devices, implants and grafts
- T84 Complications of internal orthopaedic prosthetic devices, implants and grafts
- T85 Complications of other internal prosthetic devices, implants and grafts
- T86 Failure and rejection of transplanted organs and tissues
- T87 Complications peculiar to reattachment and amputation
- T88 Other complications of surgical and medical care, not elsewhere classified

Sequelae of injuries, of poisoning and of other consequences of external causes (T90-T98)

- T90 Sequelae of injuries of head
- T91 Sequelae of injuries of neck and trunk
- T92 Sequelae of injuries of upper limb
- T93 Sequelae of injuries of lower limb
- T94 Sequelae of injuries involving multiple and unspecified body regions
- T95 Sequelae of burns, corrosions and frostbite
- T96 Sequelae of poisoning by drugs, medicaments and biological substances
- T97 Sequelae of toxic effects of substances chiefly nonmedicinal as to source
- T98 Sequelae of other and unspecified effects of external causes

Chapter XX External causes of morbidity and mortality (V01-Y98)

Transport accidents (VO1-V99)

Pedesi	trian injured in transport accident (V01-V09)
V01	Pedestrian injured in collision with pedal cycle
V02	Pedestrian injured in collision with two- or three-wheeled motor vehicle
V03	Pedestrian injured in collision with car, pick-up truck or van
V04	Pedestrian injured in collision with heavy transport vehicle or bus
V05	Pedestrian injured in collision with railway train or railway vehicle
V06	Pedestrian injured in collision with other nonmotor vehicle
V09	Pedestrian injured in other and unspecified transport accidents
Pedal	cyclist injured in transport accident (Vl0-Vl9)
V10	Pedal cyclist injured in collision with pedestrian or animal
V11	Pedal cyclist injured in collision with other pedal cycle
V12	Pedal cyclist injured in collision with two-or three-wheeled motor vehicle
V13	Pedal cyclist injured in collision with car, pick-up truck or van
V14	Pedal cyclist injured in collision with heavy transport vehicle or bus
V15	Pedal cyclist injured in collision with railway train or railway vehicle
V16	Pedal cyclist injured in collision with other nonmotor vehicle
V17	Pedal cyclist injured in collision with fixed or stationary object
V18	Pedal cyclist injured in noncollision transport accident
V19	Pedal cyclist injured in other and unspecified transport accidents
Motor	cycle rider injured in transport accident (V20-V29)
V20	Motorcyle rider injured in collision with pedestrian or animal
V21	Motorcyle rider injured in collision with pedal cycle
V22	Motorcyle rider injured in collision with two-or three-wheeled motor vehicle
V23	Motorcyle rider injured in collision with car, pick-up truck or van
V24	Motorcyle rider injured in collision with heavy transport vehicle or bus
V25	Motorcyle rider injured in collision with railway train or railway vehicle
V26	Motorcyle rider injured in collision with other nonmotor vehicle
V27	Motorcyle rider injured in collision with fixed or stationary object
V28	Motorcyle rider injured in noncollision transport accident
V29	Motorcyle rider injured in other and unspecified transport accidents

Occupant of three-wheeled motor vehicle injured in transport accident (V30-V39)

- V30 Occupant of three-wheeled motor vehicle injured in collision with pedestrian or animal
- V31 Occupant of three-wheeled motor vehicle injured in collision with pedal cycle
- V32 Occupant of three-wheeled motor vehicle injured in collision with two-or three-wheeled motor vehicle
- V33 Occupant of three-wheeled motor vehicle injured in collision with car, pick-up truck or van
- V34 Occupant of three-wheeled motor vehicle injured in collision with heavy transport vehicle or bus
- V35 Occupant of three-wheeled motor vehicle injured in collision with railway train or railway vehicle
- V36 Occupant of three-wheeled motor vehicle injured in collision with other nonmotor vehicle
- V37 Occupant of three-wheeled motor vehicle injured in collision with fixed or stationary object
- V38 Occupant of three-wheeled motor vehicle injured in noncollision transport accident
- V39 Occupant of three-wheeled motor vehicle injured in other and unspecified transport accidents

Car occupant injured in transport accident (V40-V49)

- V40 Car occupant injured in collision with pedestrian or animal
- V41 Car occupant injured in collision with pedal cycle
- V42 Car occupant injured in collision with two-or three-wheeled motor vehicle
- V43 Car occupant injured in collision with car, pick-up truck or van
- V44 Car occupant injured in collision with heavy transport vehicle or bus
- V45 Car occupant injured in collision with railway train or railway vehicle
- V46 Car occupant injured in collision with other nonmotor vehicle
- V47 Car occupant injured in collision with fixed or stationary object
- V48 Car occupant injured in noncollision transport accident
- V49 Car occupant injured in other and unspecified transport accidents

Occupant of pick-up truck or van injured in transport accident (V50-V59)

- V50 Occupant of pick-up truck or van injured in collision with pedestrian or animal
- V51 Occupant of pick-up truck or van injured in collision with pedal cycle
- V52 Occupant of pick-up truck or van injured in collision with two-or three-wheeled motor vehicle
- V53 Occupant of pick-up truck or van injured in collision with car, pick-up truck or van
- V54 Occupant of pick-up truck or van injured in collision with heavy transport vehicle or bus
- V55 Occupant of pick-up truck or van injured in collision with railway train or railway vehicle
- V56 Occupant of pick-up truck or van injured in collision with other nonmotor vehicle
- V57 Occupant of pick-up truck or van injured in collision with fixed or stationary object

- V58 Occupant of pick-up truck or van injured in noncollision transport accident
- V59 Occupant of pick-up truck or van injured in other and unspecified transport accidents

Occupant of heavy transport vehicle injured in transport accident (V60-V69)

- V60 Occupant of heavy transport vehicle injured in collision with pedestrian or animal
- V61 Occupant of heavy transport vehicle injured in collision with pedal cycle
- V62 Occupant of heavy transport vehicle injured in collision with two-or three-wheeled motor vehicle
- V63 Occupant of heavy transport vehicle injured in collision with car, pick-up truck or van
- V64 Occupant of heavy transport vehicle injured in collision with heavy transport vehicle or bus
- V65 Occupant of heavy transport vehicle injured in collision with railway train or railway vehicle
- V66 Occupant of heavy transport vehicle injured in collision with other nonmotor vehicle
- V67 Occupant of heavy transport vehicle injured in collision with fixed or stationary object
- V68 Occupant of heavy transport vehicle injured in noncollision transport accident
- V69 Occupant of heavy transport vehicle injured in other and unspecified transport accidents

Bus occupant injured in transport accident (V70-V79)

- V70 Bus occupant injured in collision with pedestrian or animal
- V71 Bus occupant injured in collision with pedal cycle
- V72 Bus occupant injured in collision with two-or three-wheeled motor vehicle
- V73 Bus occupant injured in collision with car, pick-up truck or van
- V74 Bus occupant injured in collision with heavy transport vehicle or bus
- V75 Bus occupant injured in collision with railway train or railway vehicle
- V76 Bus occupant injured in collision with other nonmotor vehicle
- V77 Bus occupant injured in collision with fixed or stationary object
- V78 Bus occupant injured in noncollision transport accident
- V79 Bus occupant injured in other and unspecified transport accidents

Other land transport accidents (V80-V89)

- V80 Animal-rider or occupant of animal-drawn vehicle injured in transport accident
- V81 Occupant of railway train or railway vehicle injured in transport accident
- V82 Occupant of streetcar injured in transport accident
- V83 Occupant of special vehicle mainly used on industrial premises injured in transport accident
- V84 Occupant of special vehicle mainly used in agriculture injured in transport accident
- V85 Occupant of special construction vehicle injured in transport accident
- V86 Occupant of special all-terrain or other motor vehicles designed primarily for off-road use, injured in transport accident

THREE-CHARACTER CATEGORIES

- V87 Traffic accident of specified type but victim's mode of transport unknown
- V88 Nontraffic accident of specified type but victim's mode of transport unknown
- V89 Motor-or nonmotor-vehicle accident, type of vehicle unspecified

Water transport accidents (V90-V94)

- V90 Accident to watercraft causing drowning and submersion
- V91 Accident to watercraft causing other injury
- V92 Water-transport-related drowning and submersion without accident to watercraft
- V93 Accident on board watercraft without accident to watercraft, not causing drowning and submersion
- V94 Other and unspecified water transport accidents

Air and space transport accidents (V95-V97)

- V95 Accident to powered aircraft causing injury to occupant
- V96 Accident to nonpowered aircraft causing injury to occupant
- V97 Other specified air transport accidents

Other and unspecified transport accidents (V98-V99)

- V98 Other specified transport accidents
- V99 Unspecified transport accident

Other external causes of accidental injury (W00-X59)

Falls (W00-W19)

- W00 Fall on same level involving ice and snow
- W01 Fall on same level from slipping, tripping and stumbling
- W02 Fall involving ice-skates, skis, roller-skates or skateboards
- W03 Other fall on same level due to collision with, or pushing by, another person
- W04 Fall while being carried or supported by other persons
- W05 Fall involving wheelchair
- W06 Fall involving bed
- W07 Fall involving chair
- W08 Fall involving other furniture
- W09 Fall involving playground equipment
- W10 Fall on and from stairs and steps
- W11 Fall on and from ladder
- W12 Fall on and from scaffolding
- W13 Fall from, out of or through building or structure
- W14 Fall from tree
- W15 Fall from cliff

Exposure to noise

Exposure to vibration

W42 W43

W44

W45

W46

W49

W16 Diving or jumping into water causing injury other than drowning or submersion W17 Other fall from one level to another W18 Other fall on same level W19 Unspecified fall Exposure to inanimate mechanical forces (W20-W49) Struck by thrown, projected or falling object W21 Striking against or struck by sports equipment W22 Striking against or struck by other objects W23 Caught, crushed, jammed or pinched in or between objects W24 Contact with lifting and transmission devices, not elsewhere classified W25 Contact with sharp glass W26 Contact with knife, sword or dagger W27 Contact with nonpowered hand tool W28 Contact with powered lawnmower W29 Contact with other powered hand tools and household machinery W30 Contact with agricultural machinery W31 Contact with other and unspecified machinery W32 Handgun discharge W33 Rifle, shotgun and larger firearm discharge W34 Discharge from other and unspecified firearms W35 Explosion and rupture of boiler W36 Explosion and rupture of gas cylinder Explosion and rupture of pressurized tire, pipe or hose W37 W38 Explosion and rupture of other specified pressurized devices W39 Discharge of firework W40 Explosion of other materials W41 Exposure to high-pressure jet

Foreign body entering into or through eye or natural orifice

Exposure to other and unspecified inanimate mechanical forces

Foreign body or object entering through skin

Contact with hypodermic needle

THREE-CHARACTER CATEGORIES

Exposure to animate mechanical forces (W50-W64)

- W50 Hit, struck, kicked, twisted, bitten or scratched by another person
- W51 Striking against or bumped into by another person
- W52 Crushed, pushed and stepped on by crowd or human stampede
- W53 Bitten by rat
- W54 Bitten or struck by dog
- W55 Bitten or struck by other mammals
- W56 Contact with marine animal
- W57 Bitten or stung by nonvenomous insects and other nonvenomous arthropods
- W58 Bitten or struck by crocodile or alligator
- W59 Bitten or crushed by other reptiles
- W60 Contact with plant thorns and spines and sharp leaves
- W64 Exposure to other and unspecified animate mechanical forces

Accidental drowning and submersion (W65-W74)

- W65 Drowning and submersion while in bath-tub
- W66 Drowning and submersion following fall into bath-tub
- W67 Drowning and submersion while in swimming-pool
- W68 Drowning and submersion following fall into swimming-pool
- W69 Drowning and submersion while in natural water
- W70 Drowning and submersion following fall into natural water
- W73 Other specified drowning and submersion
- W74 Unspecified drowning and submersion

Other accidental threats to breathing (W75-W84)

- W75 Accidental suffocation and strangulation in bed
- W76 Other accidental hanging and strangulation
- W77 Threat to breathing due to cave-in, falling earth and other substances
- W78 Inhalation of gastric contents
- W79 Inhalation and ingestion of food causing obstruction of respiratory tract
- W80 Inhalation and ingestion of other objects causing obstruction of respiratory tract
- W81 Confined to or trapped in a low oxygen-environment
- W83 Other specified threats to breathing
- W84 Unspecified threat to breathing

Exposure to electric current, radiation and extreme ambient air temperature and pressure (W85-W99)

- W85 Exposure to electric transmission lines
- W86 Exposure to other specified electric current
- W87 Exposure to unspecified electric current
- W88 Exposure to ionizing radiation
- W89 Exposure to man-made visible and ultraviolet light
- W90 Exposure to other nonionizing radiation
- W91 Exposure to unspecified type of radiation
- W92 Exposure to excessive heat of man-made origin
- W93 Exposure to excessive cold of man-made origin
- W94 Exposure to high and low air pressure and changes in air pressure
- W99 Exposure to other and unspecified man-made environmental factors

Exposure to smoke, fire and flames (X00-X09)

- X00 Exposure to uncontrolled fire in building or structure
- X01 Exposure to uncontrolled fire, not in building or structure
- X02 Exposure to controlled fire in building or structure
- X03 Exposure to controlled fire, not in building or structure
- X04 Exposure to ignition of highly flammable material
- X05 Exposure to ignition or melting of nightwear
- X06 Exposure to ignition or melting of other clothing and apparel
- X08 Exposure to other specified smoke, fire and flames
- X09 Exposure to unspecified smoke, fire and flames

Contact with heat and hot substances (X10-X19)

- X10 Contact with hot drinks, food, fats and cooking oils
- X11 Contact with hot tap-water
- X12 Contact with other hot fluids
- X13 Contact with steam and hot vapours
- X14 Contact with hot air and gases
- X15 Contact with hot household appliances
- X16 Contact with hot heating appliances, radiators and pipes
- X17 Contact with hot engines, machinery and tools
- X18 Contact with other hot metals
- X19 Contact with other and unspecified heat and hot substances

Contact with venomous animals and plants (X20-X29)

- X20 Contact with venomous snakes and lizards
- X21 Contact with venomous spiders
- X22 Contact with scorpions
- X23 Contact with hornets, wasps and bees
- X24 Contact with centipedes and venomous millipedes (tropical)
- X25 Contact with other venomous arthropods
- X26 Contact with venomous marine animals and plants
- X27 Contact with other specified venomous animals
- X28 Contact with other specified venomous plants
- X29 Contact with unspecified venomous animal or plant

Exposure to forces of nature (X30-X39)

- X30 Exposure to excessive natural heat
- X31 Exposure to excessive natural cold
- X32 Exposure to sunlight
- X33 Victim of lightning
- X34 Victim of earthquake
- X35 Victim of volcanic eruption
- X36 Victim of avalanche, landslide and other earth movements
- X37 Victim of cataclysmic storm
- X38 Victim of flood
- X39 Exposure to other and unspecified forces of nature

Accidental poisoning by and exposure to noxious substances (X40-X49)

- X40 Accidental poisoning by and exposure to nonopioid analgesics, antipyretics and antirheumatics
- X41 Accidental poisoning by and exposure to antiepileptic, sedative-hypnotic, antiparkinsonism and psychotropic drugs, not elsewhere classified
- X42 Accidental poisoning by and exposure to narcotics and psychodysleptics [hallucinogens], not elsewhere classified
- X43 Accidental poisoning by and exposure to other drugs acting on the autonomic nervous system
- X44 Accidental poisoning by and exposure to other and unspecified drugs, medicaments and biological substances
- X45 Accidental poisoning by and exposure to alcohol
- X46 Accidental poisoning by and exposure to organic solvents and halogenated hydrocarbons and their vapours
- X47 Accidental poisoning by and exposure to other gases and vapours
- X48 Accidental poisoning by and exposure to pesticides
- X49 Accidental poisoning by and exposure to other and unspecified chemicals and noxious substances

Overexertion, travel and privation (X50-X57)

- X50 Overexertion and strenuous or repetitive movements
- X51 Travel and motion
- X52 Prolonged stay in weightless environment
- X53 Lack of food
- X54 Lack of water
- X57 Unspecified privation

Accidental exposure to other and unspecified factors (X58-X59)

- X58 Exposure to other specified factors
- X59 Exposure to unspecified factor

Intentional self-harm (X60-X84)

- X60 Intentional self-poisoning by and exposure to nonopioid analgesics, antipyretics and antirheumatics
- X61 Intentional self-poisoning by and exposure to antiepileptic, sedative-hypnotic, antiparkinsonism and psychotropic drugs, not elsewhere classified
- X62 Intentional self-poisoning by and exposure to narcotics and psychodysleptics [hallucinogens], not elsewhere classified
- X63 Intentional self-poisoning by and exposure to other drugs acting on the autonomic nervous system
- X64 Intentional self-poisoning by and exposure to other and unspecified drugs, medicaments and biological substances
- X65 Intentional self-poisoning by and exposure to alcohol
- X66 Intentional self-poisoning by and exposure to organic solvents and halogenated hydrocarbons and their vapours
- X67 Intentional self-poisoning by and exposure to other gases and vapours
- X68 Intentional self-poisoning by and exposure to pesticides
- X69 Intentional self-poisoning by and exposure to other and unspecified chemicals and noxious substances
- X70 Intentional self-harm by hanging, strangulation and suffocation
- X71 Intentional self-harm by drowning and submersion
- X72 Intentional self-harm by handgun discharge
- X73 Intentional self-harm by rifle, shotgun and larger firearm discharge
- X74 Intentional self-harm by other and unspecified firearm discharge
- X75 Intentional self-harm by explosive material
- X76 Intentional self-harm by smoke, fire and flames
- X77 Intentional self-harm by steam, hot vapours and hot objects
- X78 Intentional self-harm by sharp object
- X79 Intentional self-harm by blunt object

THREE-CHARACTER CATEGORIES

X80 Intentional self-harm by jumping from a high place X81 Intentional self-harm by jumping or lying before moving object X82 Intentional self-harm by crashing of motor vehicle X83 Intentional self-harm by other specified means X84 Intentional self-harm by unspecified means **Assault (X85-Y09)** Assault by drugs, medicaments and biological substances X85 Assault by corrosive substance X86 X87 Assault by pesticides X88 Assault by gases and vapours X89 Assault by other specified chemicals and noxious substances X90 Assault by unspecified chemical or noxious substance X91 Assault by hanging, strangulation and suffocation X92 Assault by drowning and submersion X93 Assault by handgun discharge X94 Assault by rifle, shotgun and larger firearm discharge X95 Assault by other and unspecified firearm discharge X96 Assault by explosive material X97 Assault by fire and flames X98 Assault by steam, hot vapours and hot objects X99 Assault by sharp object Y00 Assault by blunt object Y01 Assault by pushing from high place Y02 Assault by pushing or placing victim before moving object Y03 Assault by crashing of motor vehicle Y04 Assault by bodily force Y05 Sexual assault by bodily force Neglect and abandonment Y06 Y07 Other maltreatment syndromes Y08 Assault by other specified means

Y09

Assault by unspecified means

Event of undetermined intent (Y10-Y34)

- Y10 Poisoning by and exposure to nonopioid analgesics, antipyretics and antirheumatics, undetermined intent
- Y11 Poisoning by and exposure to antiepileptic, sedative-hypnotic, antiparkinsonism and psychotropic drugs, not elsewhere classified, undetermined intent
- Y12 Poisoning by and exposure to narcotics and psychodysleptics [hallucinogens], not elsewhere classified, undetermined intent
- Y13 Poisoning by and exposure to other drugs acting on the autonomic nervous system, undetermined intent
- Y14 Poisoning by and exposure to other and unspecified drugs, medicaments and biological substances, undetermined intent
- Y15 Poisoning by and exposure to alcohol, undetermined intent
- Y16 Poisoning by and exposure to organic solvents and halogenated hydrocarbons and their vapours, undetermined intent
- Y17 Poisoning by and exposure to other gases and vapours, undetermined intent
- Y18 Poisoning by and exposure to pesticides, undetermined intent
- Y19 Poisoning by and exposure to other and unspecified chemicals and noxious substances, undetermined intent
- Y20 Hanging, strangulation and suffocation, undetermined intent
- Y21 Drowning and submersion, undetermined intent
- Y22 Handgun discharge, undetermined intent
- Y23 Rifle, shotgun and larger firearm discharge, undetermined intent
- Y24 Other and unspecified firearm discharge, undetermined intent
- Y25 Contact with explosive material, undetermined intent
- Y26 Exposure to smoke, fire and flames, undetermined intent
- Y27 Contact with steam, hot vapours and hot objects, undetermined intent
- Y28 Contact with sharp object, undetermined intent
- Y29 Contact with blunt object, undetermined intent
- Y30 Falling, jumping or pushed from a high place, undetermined intent
- Y31 Falling, lying or running before or into moving object, undetermined intent
- Y32 Crashing of motor vehicle, undetermined intent
- Y33 Other specified events, undetermined intent
- Y34 Unspecified event, undetermined intent

Legal intervention and operations of war (Y35-Y36)

- Y35 Legal intervention
- Y36 Operations of war

Complications of medical and surgical care (Y40-Y84)

Drugs, medicaments and biological substances causing adverse effects in therapeutic use (Y40-Y59)

- Y40 Systemic antibiotics
- Y41 Other systemic anti-infectives and antiparasitics
- Y42 Hormones, and their synthetic substitutes and antagonists, not elsewhere classified
- Y43 Primarily systemic agents
- Y44 Agents primarily affecting blood constituents
- Y45 Analgesics, antipyretics and anti-inflammatory drugs
- Y46 Antiepileptics and antiparkinsonism drugs
- Y47 Sedatives, hypnotics and antianxiety drugs
- Y48 Anaesthetics and therapeutic gases
- Y49 Psychotropic drugs, not elsewhere classified
- Y50 Central nervous system stimulants, not elsewhere classified
- Y51 Drugs primarily affecting the autonomic nervous system
- Y52 Agents primarily affecting the cardiovascular system
- Y53 Agents primarily affecting the gastrointestinal system
- Y54 Agents primarily affecting water-balance and mineral and uric acid metabolism
- Y55 Agents primarily acting on smooth and skeletal muscles and the respiratory system
- Y56 Topical agents primarily affecting skin and mucous membrane and ophthalmological, otorhinolaryngological and dental drugs
- Y57 Other and unspecified drugs and medicaments
- Y58 Bacterial vaccines
- Y59 Other and unspecified vaccines and biological substances

Misadventures to patients during surgical and medical care (Y60-Y69)

- Y60 Unintentional cut, puncture, perforation or haemorrhage during surgical and medical care
- Y61 Foreign object accidentally left in body during surgical and medical care
- Y62 Failure of sterile precautions during surgical and medical care
- Y63 Failure in dosage during surgical and medical care
- Y64 Contaminated medical or biological substances
- Y65 Other misadventures during surgical and medical care
- Y66 Nonadministration of surgical and medical care
- Y69 Unspecified misadventure during surgical and medical care

Medical devices associated with adverse incidents in diagnostic and therapeutic use (Y70-Y82)

- Y70 Anaesthesiology devices associated with adverse incidents
- Y71 Cardiovascular devices associated with adverse incidents
- Y72 Otorhinolaryngological devices associated with adverse incidents
- Y73 Gastroenterology and urology devices associated with adverse incidents
- Y74 General hospital and personal-use devices associated with adverse incidents
- Y75 Neurological devices associated with adverse incidents
- Y76 Obstetric and gynaecological devices associated with adverse incidents
- Y77 Ophthalmic devices associated with adverse incidents
- Y78 Radiological devices associated with adverse incidents
- Y79 Orthopaedic devices associated with adverse incidents
- Y80 Physical medicine devices associated with adverse incidents
- Y81 General-and plastic-surgery devices associated with adverse incidents
- Y82 Other and unspecified medical devices associated with adverse incidents

Surgical and other medical procedures as the cause of abnormal reaction of the patient, or of later complication, without mention of misadventure at the time of the procedure (Y83-Y84)

- Y83 Surgical operation and other surgical procedures as the cause of abnormal reaction of the patient, or of later complication, without mention of misadventure at the time of procedure
- Y84 Other medical procedures as the cause of abnormal reaction of the patient, or of later complication, without mention of misadventure at the time of the procedure

Sequelae of external causes of morbidity and mortality (Y85-Y89)

- Y85 Sequelae of transport accidents
- Y86 Sequelae of other accidents
- Y87 Sequelae of intentional self-harm, assault and events of undetermined intent
- Y88 Sequelae of surgical and medical care as external cause
- Y89 Sequelae of other external causes

Supplementary factors related to causes of morbidity and mortality classified elsewhere (Y90-Y98)

- Y90 Evidence of alcohol involvement determined by blood alcohol level
- Y91 Evidence of alcohol involvement determined by level of intoxication
- Y95 Nosocomial condition
- Y96 Work-related condition
- Y97 Environmental-pollution-related condition
- Y98 Lifestyle-related condition

Chapter XXI

Factors influencing health status and contact with health services (Z00-Z99)

Persons encountering health services for examination and investigation (Z00-Z13)

- Z00 General examination and investigation of persons without complaint and reported diagnosis
- Z01 Other special examinations and investigations of persons without complaint and reported diagnosis
- Z02 Examination and encounter for administrative purposes
- Z03 Medical observation and evaluation for suspected diseases and conditions
- Z04 Examination and observation for other reasons
- Z08 Follow-up examination after treatment for malignant neoplasms
- Z09 Follow-up examination after treatment for conditions other than malignant neoplasms
- Z10 Routine general health check-up of defined subpopulation
- Z11 Special screening examination for infectious and parasitic diseases
- Z12 Special screening examination for neoplasms
- Z13 Special screening examination for other diseases and disorders

Persons with potential health hazards related to communicable diseases (Z20-Z29)

- Z20 Contact with and exposure to communicable diseases
- Z21 Asymptomatic human immunodeficiency virus [HIV] infection status
- Z22 Carrier of infectious disease
- Z23 Need for immunization against single bacterial diseases
- Z24 Need for immunization against certain single viral diseases
- Z25 Need for immunization against other single viral diseases
- Z26 Need for immunization against other single infectious diseases
- Z27 Need for immunization against combinations of infectious diseases
- Z28 Immunization not carried out
- Z29 Need for other prophylactic measures

Persons encountering health services in circumstances related to reproduction (Z30-Z39)

- Z30 Contraceptive management
- Z31 Procreative management
- Z32 Pregnancy examination and test
- Z33 Pregnant state, incidental
- Z34 Supervision of normal pregnancy
- Z35 Supervision of high-risk pregnancy
- Z36 Antenatal screening

Z37	Outcome of delivery
Z38	Liveborn infants according to place of birth
Z39	Postpartum care and examination
Person	ns encountering health services for specific procedures and health care (Z40-Z54)
Z 40	Prophylactic surgery
Z 41	Procedures for purposes other than remedying health state
Z42	Follow-up care involving plastic surgery
Z43	Attention to artificial openings
Z44	Fitting and adjustment of external prosthetic device
Z45	Adjustment and management of implanted device
Z46	Fitting and adjustment of other devices
Z47	Other orthopaedic follow-up care
Z 48	Other surgical follow-up care
Z 49	Care involving dialysis
Z 50	Care involving use of rehabilitation procedures
Z 51	Other medical care
Z 52	Donors of organs and tissues
Z53	Persons encountering health services for specific procedures, not carried out
Z54	Convalescence
Person	ns with potential health hazards related to socioeconomic and psychosocial
circun	nstances (Z55-Z65)
Z55	Problems related to education and literacy
Z56	Problems related to employment and unemployment
Z 57	Occupational exposure to risk-factors
Z58	Problems related to physical environment
Z59	Problems related to housing and economic circumstances
Z 60	Problems related to social environment
Z61	Problems related to negative life events in childhood
Z62	Other problems related to upbringing
Z63	Other problems related to primary support group, including family circumstances
Z64	Problems related to certain psychosocial circumstances
Z65	Problems related to other psychosocial circumstances

Persons encountering health services in other circumstances (Z70-Z76)

- Z70 Counselling related to sexual attitude, behaviour and orientation
- Z71 Persons encountering health services for other counselling and medical advice, not elsewhere classified
- Z72 Problems related to lifestyle
- Z73 Problems related to life-management difficulty
- Z74 Problems related to care-provider dependency
- Z75 Problems related to medical facilities and other health care
- Z76 Persons encountering health services in other circumstances

Persons with potential health hazards related to family and personal history and certain conditions influencing health status (Z80-Z99)

- Z80 Family history of malignant neoplasm
- Z81 Family history of mental and behavioural disorders
- Z82 Family history of certain disabilities and chronic diseases leading to disablement
- Z83 Family history of other specific disorders
- Z84 Family history of other conditions
- Z85 Personal history of malignant neoplasm
- Z86 Personal history of certain other diseases
- Z87 Personal history of other diseases and conditions
- Z88 Personal history of allergy to drugs, medicaments and biological substances
- Z89 Acquired absence of limb
- Z90 Acquired absence of organs, not elsewhere classified
- Z91 Personal history of risk-factors, not elsewhere classified
- Z92 Personal history of medical treatment
- Z93 Artificial opening status
- Z94 Transplanted organ and tissue status
- Z95 Presence of cardiac and vascular implants and grafts
- Z96 Presence of other functional implants
- Z97 Presence of other devices
- Z98 Other postsurgical states
- Z99 Dependence on enabling machines and devices, not elsewhere classified

TABULAR LIST OF INCLUSIONS AND FOUR-CHARACTER SUBCATEGORIES

CHAPTER I

Certain infectious and parasitic diseases (A00-B99)

Includes: diseases generally recognized as communicable or transmissible

Excludes: carrier or suspected carrier of infectious disease (Z22.-)

certain localized infections - see body system-related chapters

infectious and parasitic diseases complicating pregnancy, childbirth and the puerperium [except obstetrical tetanus and human immunodeficiency virus

[HIV] disease] (O98.-)

infectious and parasitic diseases specific to the perinatal period [except tetanus neonatorum, congenital syphilis, perinatal gonococcal infection and perinatal

human immunodeficiency virus [HIV] disease] (P35-P39) influenza and other acute respiratory infections (J00-J22)

This chapter contains the following blocks:

A00-A09	Intestinal infectious diseases
A15-A19	Tuberculosis
A20-A28	Certain zoonotic bacterial diseases
A30-A49	Other bacterial diseases
A50-A64	Infections with a predominantly sexual mode of transmission
A65-A69	Other spirochaetal diseases
A70-A74	Other diseases caused by chlamydiae
A75-A79	Rickettsioses
A80-A89	Viral infections of the central nervous system
A90-A99	Arthropod-borne viral fevers and viral haemorrhagic fevers
B00-B09	Viral infections characterized by skin and mucous membrane lesions
B15-B19	Viral hepatitis
B20-B24	Human immunodeficiency virus [HIV] disease
B25-B34	Other viral diseases
B35-B49	Mycoses
B50-B64	Protozoal diseases
B65-B83	Helminthiases
B85-B89	Pediculosis, acariasis and other infestations
B90-B94	Sequelae of infectious and parasitic diseases
B95-B97	Bacterial, viral and other infectious agents
B99	Other infectious diseases

I-1

$\begin{array}{c} \textbf{Intestinal infectious diseases} \\ \textbf{(A00-A09)} \end{array}$

A00	Cholera
A00.0	Cholera due to Vibrio cholerae 01, biovar cholerae Classical cholera
A00.1	Cholera due to Vibrio cholerae 01, biovar eltor Cholera eltor
A00.9	Cholera, unspecified
A01	Typhoid and paratyphoid fevers
A01.0	Typhoid fever Infection due to <i>Salmonella typhi</i>
A01.1	Paratyphoid fever A
A01.2	Paratyphoid fever B
A01.3	Paratyphoid fever C
A01.4	Paratyphoid fever, unspecified Infection due to Salmonella paratyphi NOS
A02	Other salmonella infections Includes: infection or foodborne intoxication due to any Salmonella species other than S. typhi and S. paratyphi
A02.0	Salmonella enteritis Salmonellosis
A02.1	Salmonella septicaemia

A02.2	Localized salmonella infections Salmonella: • arthritis† (M01.3*) • meningitis† (G01*) • osteomyelitis† (M90.2*) • pneumonia† (J17.0*) • renal tubulo-interstitial disease† (N16.0*)
A02.8	Other specified salmonella infections
A02.9	Salmonella infection, unspecified
A03	Shigellosis
A03.0	Shigellosis due to Shigella dysenteriae Group A shigellosis [Shiga-Kruse dysentery]
A03.1	Shigellosis due to Shigella flexneri Group B shigellosis
A03.2	Shigellosis due to <i>Shigella boydii</i> Group C shigellosis
A03.3	Shigellosis due to Shigella sonnei Group D shigellosis
A03.8	Other shigellosis
A03.9	Shigellosis, unspecified Bacillary dysentery NOS
A04	Other bacterial intestinal infections Excludes: foodborne intoxications, elsewhere classified tuberculous enteritis (A18.3)
A04.0	Enteropathogenic Escherichia coli infection
A04.1	Enterotoxigenic Escherichia coli infection
A04.2	Enteroinvasive Escherichia coli infection

A04.3	Enterohaemorrhagic Escherichia coli infection
A04.4	Other intestinal <i>Escherichia coli</i> infections <i>Escherichia coli</i> enteritis NOS
A04.5	Campylobacter enteritis
A04.6	Enteritis due to Yersinia enterocolitica Excludes: extraintestinal yersiniosis (A28.2)
A04.7	Enterocolitis due to <i>Clostridium difficile</i> Foodborne intoxication by <i>Clostridium difficile</i> Pseudomembranous colitis
A04.8	Other specified bacterial intestinal infections
A04.9	Bacterial intestinal infection, unspecified Bacterial enteritis NOS
A05	Other bacterial foodborne intoxications, not elsewhere classified <i>Excludes:</i> Escherichia coli infection (A04.0-A04.4) listeriosis (A32) salmonella foodborne intoxication and infection (A02) toxic effect of noxious foodstuffs (T61-T62)
A05.0	Foodborne staphylococcal intoxication
A05.1	Botulism Classical foodborne intoxication due to <i>Clostridium botulinum</i>
A05.2	Foodborne Clostridium perfringens [Clostridium welchii] intoxication Enteritis necroticans Pig-bel
A05.3	Foodborne Vibrio parahaemolyticus intoxication
A05.4	Foodborne Bacillus cereus intoxication
A05.8	Other specified bacterial foodborne intoxications
A05.9	Bacterial foodborne intoxication, unspecified

Amoebiasis A06 Includes: infection due to Entamoeba histolytica **Excludes:** other protozoal intestinal diseases (A07.-) A06.0 Acute amoebic dysentery Acute amoebiasis Intestinal amoebiasis NOS A06.1 Chronic intestinal amoebiasis A06.2 Amoebic nondysenteric colitis A06.3 Amoeboma of intestine Amoeboma NOS A06.4 Amoebic liver abscess Hepatic amoebiasis Amoebic lung abscess (J99.8*) A06.5† Amoebic abscess of lung (and liver) A06.6† Amoebic brain abscess (G07*) Amoebic abscess of brain (and liver)(and lung) A06.7 **Cutaneous amoebiasis** A06.8 Amoebic infection of other sites Amoebic: appendicitis balanitis† (N51.2*) A06.9 Amoebiasis, unspecified Other protozoal intestinal diseases **A07** A07.0 **Balantidiasis** Balantidial dysentery A07.1 **Giardiasis** [lambliasis]

A07.2 Cryptosporidiosis

A07.3 Isosporiasis

Infection due to *Isospora belli* and *Isospora hominis* Intestinal coccidiosis

Isosporosis

A07.8 Other specified protozoal intestinal diseases

Intestinal trichomoniasis

Sarcocystosis Sarcosporidiosis

A07.9 Protozoal intestinal disease, unspecified

Flagellate diarrhoea

Protozoal:

- colitis
- diarrhoea
- dysentery

A08 Viral and other specified intestinal infections

Excludes: influenza with involvement of gastrointestinal tract (J09, J10.8, J11.8)

A08.0 Rotaviral enteritis

A08.1 Acute gastroenteropathy due to Norwalk agent

Small round structured virus enteritis

A08.2 Adenoviral enteritis

A08.3 Other viral enteritis

A08.4 Viral intestinal infection, unspecified

Viral:

- enteritis NOS
- gastroenteritis NOS
- gastroenteropathy NOS

A08.5 Other specified intestinal infections

A09

Other gastroenteritis and colitis of infectious and unspecified origin

Excludes: due to bacterial, protozoal, viral and other specified infectious agents (A00-A08)

noninfective (see noninfectious) diarrhoea (K52.9)

• neonatal (P78.3)

A09.0 Other and unspecified gastroenteritis and colitis of infectious origin

Catarrh, enteric or intestinal

Diarrhoea:

- acute bloody
- acute haemorrhagic
- acute watery
- dysenteric
- epidemic

Infectious or septic:

- colitis
- enteritis

NOS haemorrhagic

• gastroenteritis

Infectious diarrhoea NOS

A09.9 Gastroenteritis and colitis of unspecified origin

Tuberculosis (A15-A19)

Includes: infections due to *Mycobacterium tuberculosis* and *Mycobacterium bovis*

Excludes: congenital tuberculosis (P37.0)

pneumoconiosis associated with tuberculosis (J65)

sequelae of tuberculosis (B90.-)

silicotuberculosis (J65)

A15

Respiratory tuberculosis, bacteriologically and histologically confirmed

A15.0 Tuberculosis of lung, confirmed by sputum microscopy with or without culture

Tuberculous:

- bronchiectasis • fibrosis of lung confirmed by sputum microscopy with pneumonia
 - or without culture
- pneumothorax

A15.1 Tuberculosis of lung, confirmed by culture only

Conditions listed in A15.0, confirmed by culture only

A15.2 Tuberculosis of lung, confirmed histologically

Conditions listed in A15.0, confirmed histologically

Tuberculosis of lung, confirmed by unspecified means A15.3

Conditions listed in A15.0, confirmed but unspecified whether bacteriologically or histologically

A15.4 Tuberculosis of intrathoracic lymph nodes, confirmed bacteriologically and histologically

Tuberculosis of lymph nodes:

- hilar
- mediastinal

confirmed bacteriologically and

• tracheobronchial

Excludes: specified as primary (A15.7)

A15.5 Tuberculosis of larynx, trachea and bronchus, confirmed bacteriologically and histologically

Tuberculosis of:

• bronchus • glottis larynx • trachea

confirmed bacteriologically and

histologically

A15.6 Tuberculous pleurisy, confirmed bacteriologically and histologically

Tuberculosis of pleura \(\) confirmed bacteriologically and Tuberculous empyema histologically

Excludes: in primary respiratory tuberculosis, confirmed bacteriologically and histologically (A15.7)

- A15.7 Primary respiratory tuberculosis, confirmed bacteriologically and histologically
- A15.8 Other respiratory tuberculosis, confirmed bacteriologically and histologically

Mediastinal tuberculosis Nasopharyngeal tuberculosis Tuberculosis of:

confirmed bacteriologically and histologically

- nose
- sinus [any nasal]

A15.9 Respiratory tuberculosis unspecified, confirmed bacteriologically and histologically

A16 Respiratory tuberculosis, not confirmed bacteriologically or histologically

INCLUDES: 5TH DIGIT TO IDENTIFY TUBERCULOSIS NOT QUALIFIED AS RESPIRATORY OR PULMONARY

- A16.0 Tuberculosis of lung, bacteriologically and histologically negative Tuberculous:
 - bronchiectasis
 - fibrosis of lung
 - pneumonia
 - pneumothorax

bacteriologically and histologically negative

- A16.1 Tuberculosis of lung, bacteriological and histological examination not done Conditions listed in A16.0, bacteriological and histological examination not done
- A16.2 Tuberculosis of lung, without mention of bacteriological or histological confirmation

Tuberculosis of lung

Tuberculous:

- bronchiectasis
- fibrosis of lung
- pneumonia
- pneumothorax

NOS (without mention of bacteriological or histological confirmation)

A16.3 Tuberculosis of intrathoracic lymph nodes, without mention of bacteriological or histological confirmation

Tuberculosis of lymph nodes:

- hilarintrathoracicmediastinal
- tracheobronchial

NOS (without mention of bacteriological or histological confirmation)

Excludes: when specified as primary (A16.7)

A16.4 Tuberculosis of larynx, trachea and bronchus, without mention of bacteriological or histological confirmation

Tuberculosis of:

- bronchus
 glottis
 larynx
 trachea
 NOS (without mention of bacteriological or histological confirmation)
- A16.5 Tuberculous pleurisy, without mention of bacteriological or histological confirmation

Tuberculosis of pleura
Tuberculous:

• empyema
• pleurisy

NOS (without mention of bacteriological or histological confirmation)

Excludes: in primary respiratory tuberculosis (A16.7)

A16.7 Primary respiratory tuberculosis without mention of bacteriological or histological confirmation

Primary:

- respiratory tuberculosis NOS
- tuberculous complex

A16.8 Other respiratory tuberculosis, without mention of bacteriological or histological confirmation

Mediastinal tuberculosis Nasopharyngeal tuberculosis Tuberculosis of:

- nose
- sinus [any nasal]

NOS (without mention of bacteriological or histological confirmation)

A16.9 Respiratory tuberculosis unspecified, without mention of bacteriological or histological confirmation

Respiratory tuberculosis NOS

Tuberculosis NOS

A16.90 Tuberculosis NOS

A17† Tuberculosis of nervous system

A17.0† Tuberculous meningitis (G01*)

Tuberculosis of meninges (cerebral) (spinal)

Tuberculous leptomeningitis

A17.1† Meningeal tuberculoma (G07*)

Tuberculoma of meninges

A17.8† Other tuberculosis of nervous system

Tuberculoma
Tuberculosis

of brain (G07*)
spinal cord (G07*)

Tuberculous:

- abscess of brain (G07*)
- meningoencephalitis (G05.0*)
- myelitis (G05.0*)
- polyneuropathy (G63.0*)

A17.9† Tuberculosis of nervous system, unspecified (G99.8*)

A18 Tuberculosis of other organs

A18.0† Tuberculosis of bones and joints

Tuberculosis of:

- hip (M01.1*)
- knee (M01.1*)
- vertebral column (M49.0*)

Tuberculous:

- arthritis (M01.1*)
- mastoiditis (H75.0*)
- necrosis of bone (M90.0*)
- osteitis (M90.0*)
- osteomyelitis (M90.0*)
- synovitis (M68.0*)
- tenosynovitis (M68.0*)

A18.1 Tuberculosis of genitourinary system

Tuberculosis of:

- bladder† (N33.0*)
- cervix† (N74.0*)
- kidney† (N29.1*)
- male genital organs† (N51.-*)
- ureter† (N29.1*)

Tuberculous female pelvic inflammatory disease† (N74.1*)

A18.2 Tuberculous peripheral lymphadenopathy

Tuberculous adenitis

Excludes: tuberculosis of lymph nodes:

- intrathoracic (A15.4, A16.3)
- mesenteric and retroperitoneal (A18.3)

tuberculous tracheobronchial adenopathy (A15.4, A16.3)

A18.3 Tuberculosis of intestines, peritoneum and mesenteric glands

Tuberculosis (of):

- anus and rectum† (K93.0*)
- intestine (large) (small)† (K93.0*)
- retroperitoneal (lymph nodes)

Tuberculous:

- ascites
- enteritis† (K93.0*)
- peritonitis† (K67.3*)

A18.4 Tuberculosis of skin and subcutaneous tissue

Erythema induratum, tuberculous

Lupus:

- exedens
- vulgaris:
 - NOS
 - of eyelid† (H03.1*)

Scrofuloderma

Excludes: lupus erythematosus (L93.-)

• systemic (M32.-)

A18.5 Tuberculosis of eye

Tuberculous:

- chorioretinitis† (H32.0*)
- episcleritis† (H19.0*)
- interstitial keratitis† (H19.2*)
- iridocyclitis† (H22.0*)
- keratoconjunctivitis (interstitial) (phlyctenular)† (H19.2*)

Excludes: lupus vulgaris of eyelid (A18.4)

A18.6 Tuberculosis of ear

Tuberculous otitis media† (H67.0*)

Excludes: tuberculous mastoiditis (A18.0†)

A18.7† Tuberculosis of adrenal glands (E35.1*)

Addison's disease, tuberculous

A18.8 Tuberculosis of other specified organs

Tuberculosis of:

- endocardium† (I39.8*)
- myocardium† (I41.0*)
- oesophagus† (K23.0*)
- pericardium† (I32.0*)
- thyroid gland† (E35.0*)

Tuberculous cerebral arteritis† (I68.1*)

A19 Miliary tuberculosis

Includes: tuberculosis:

- disseminated
- generalized

tuberculous polyserositis

A19.0 Acute miliary tuberculosis of a single specified site

A19.1	Acute miliary tuberculosis of multiple sites
A19.2	Acute miliary tuberculosis, unspecified
A19.8	Other miliary tuberculosis
A19.9	Miliary tuberculosis, unspecified

Certain zoonotic bacterial diseases (A20-A28)

	,
A20	Plague Includes: infection due to Yersinia pestis
A20.0	Bubonic plague
A20.1	Cellulocutaneous plague
A20.2	Pneumonic plague
A20.3	Plague meningitis
A20.7	Septicaemic plague
A20.8	Other forms of plague Abortive plague Asymptomatic plague Pestis minor
A20.9	Plague, unspecified
A21	Tularaemia Includes: deer-fly fever infection due to Francisella tularensis rabbit fever
A21.0	Ulceroglandular tularaemia
A21.1	Oculoglandular tularaemia Ophthalmic tularaemia

A21.2	Pulmonary tularaemia
A21.3	Gastrointestinal tularaemia Abdominal tularaemia
A21.7	Generalized tularaemia
A21.8	Other forms of tularaemia
A21.9	Tularaemia, unspecified
A22	Anthrax <i>Includes:</i> infection due to <i>Bacillus anthracis</i>
A22.0	Cutaneous anthrax Malignant: • carbuncle • pustule
A22.1	Pulmonary anthrax Inhalation anthrax Ragpicker's disease Woolsorter's disease
A22.2	Gastrointestinal anthrax
A22.7	Anthrax septicaemia
A22.8	Other forms of anthrax Anthrax meningitis† (G01*)
A22.9	Anthrax, unspecified
A23	Brucellosis Includes: fever: • Malta • Mediterranean

• Undulant

A23.0	Brucellosis due to Brucella melitensis
A23.1	Brucellosis due to Brucella abortus
A23.2	Brucellosis due to Brucella suis
A23.3	Brucellosis due to Brucella canis
A23.8	Other brucellosis
A23.9	Brucellosis, unspecified
A24	Glanders and melioidosis
A24.0	Glanders Infection due to <i>Pseudomonas mallei</i> Malleus
A24.1	Acute and fulminating melioidosis Melioidosis: • pneumonia • septicaemia
A24.2	Subacute and chronic melioidosis
A24.3	Other melioidosis
A24.4	Melioidosis, unspecified Infection due to <i>Pseudomonas pseudomallei</i> NOS Whitmore's disease
A25	Rat-bite fevers
A25.0	Spirillosis Sodoku

A25.1	Streptobacillosis Epidemic arthritic erythema Haverhill fever Streptobacillary rat-bite fever
A25.9	Rat-bite fever, unspecified
A26	Erysipeloid
A26.0	Cutaneous erysipeloid Erythema migrans
A26.7	Erysipelothrix septicaemia
A26.8	Other forms of erysipeloid
A26.9	Erysipeloid, unspecified
A27	Leptospirosis
A27.0	Leptospirosis icterohaemorrhagica Leptospirosis due to <i>Leptospira interrogans</i> serovar icterohaemorrhagiae
A27.8	Other forms of leptospirosis
A27.9	Leptospirosis, unspecified
A28	Other zoonotic bacterial diseases, not elsewhere classified
A28.0	Pasteurellosis
A28.1	Cat-scratch disease Cat-scratch fever
A28.2	Extraintestinal yersiniosis Excludes: enteritis due to Yersinia enterocolitica (A04.6) plague (A20)
A28.8	Other specified zoonotic bacterial diseases, not elsewhere classified
A28.9	Zoonotic bacterial disease, unspecified

Other bacterial diseases (A30-A49)

A30	Leprosy [Hansen's disease]
	<i>Includes:</i> infection due to <i>Mycobacterium leprae</i>
	Excludes: sequelae of leprosy (B92)
A30.0	Indeterminate leprosy I leprosy
A30.1	Tuberculoid leprosy TT leprosy
A30.2	Borderline tuberculoid leprosy BT leprosy
A30.3	Borderline leprosy BB leprosy
A30.4	Borderline lepromatous leprosy BL leprosy
A30.5	Lepromatous leprosy LL leprosy
A30.8	Other forms of leprosy
A30.9	Leprosy, unspecified
A31	Infection due to other mycobacteria Excludes: leprosy (A30) tuberculosis (A15-A19)
A31.0	Pulmonary mycobacterial infection Infection due to <i>Mycobacterium</i> :

• intracellulare [Battey bacillus]

• kansasii

A31.1 Cutaneous mycobacterial infection

Buruli ulcer

Infection due to Mycobacterium:

- marinum
- ulcerans

A31.8 Other mycobacterial infections

A31.9 Mycobacterial infection, unspecified

Atypical mycobacterium infection NOS

Mycobacteriosis NOS

A32 Listeriosis

Includes: listerial foodborne infection

Excludes: neonatal (disseminated) listeriosis (P37.2)

A32.0 Cutaneous listeriosis

A32.1† Listerial meningitis and meningoencephalitis

Listerial:

- meningitis (G01*)
- meningoencephalitis (G05.0*)

A32.7 Listerial septicaemia

A32.8 Other forms of listeriosis

Listerial:

- cerebral arteritis† (I68.1*)
- endocarditis† (I39.8*)

Oculoglandular listeriosis

A32.9 Listeriosis, unspecified

Tetanus neonatorum

A34 Obstetrical tetanus

A35	Other tetanus Tetanus NOS
	Excludes: tetanus: • neonatorum (A33) • obstetrical (A34)
A36	Diphtheria
A36.0	Pharyngeal diphtheria Diphtheritic membranous angina Tonsillar diphtheria
A36.1	Nasopharyngeal diphtheria
A36.2	Laryngeal diphtheria Diphtheritic laryngotracheitis
A36.3	Cutaneous diphtheria Excludes: erythrasma (L08.1)
A36.8	Other diphtheria Diphtheritic: • conjunctivitis† (H13.1*) • myocarditis† (I41.0*) • polyneuritis† (G63.0*)
A36.9	Diphtheria, unspecified
A37	Whooping cough
A37.0	Whooping cough due to Bordetella pertussis
A37.1	Whooping cough due to Bordetella parapertussis
A37.8	Whooping cough due to other Bordetella species
A37.9	Whooping cough, unspecified

A38	Scarlet fever Scarlatina
	Excludes: streptococcal sore throat (J02.0)
A39	Meningococcal infection
A39.0†	Meningococcal meningitis (G01*)
A39.1†	Waterhouse-Friderichsen syndrome (E35.1*) Meningococcal haemorrhagic adrenalitis Meningococcic adrenal syndrome
A39.2	Acute meningococcaemia
A39.3	Chronic meningococcaemia
A39.4	Meningococcaemia, unspecified Meningococcal bacteraemia NOS
A39.5†	Meningococcal heart disease Meningococcal: • carditis NOS (I52.0*) • endocarditis (I39.8*) • myocarditis (I41.0*) • pericarditis (I32.0*)
A39.8	Other meningococcal infections Meningococcal: • arthritis† (M01.0*) • conjunctivitis† (H13.1*) • encephalitis† (G05.0*) • retrobulbar neuritis† (H48.1*) Postmeningococcal arthritis† (M03.0*)

Meningococcal infection, unspecified

Meningococcal disease NOS

A39.9

A40	Streptococcal septicaemia
	Excludes: during labour (O75.3)
	following:
	• abortion or ectopic or molar pregnancy (O03-O07, O08.0)
	• immunization (T88.0)
	• infusion, transfusion or therapeutic injection (T80.2)
	neonatal (P36.0-P36.1) postprocedural (T81.4)
	puerperal (O85)
	puolipolin (OSE)
A40.0	Septicaemia due to streptococcus, group A
A40.1	Septicaemia due to streptococcus, group B
A40.2	Septicaemia due to streptococcus, group D
A40.3	Septicaemia due to Streptococcus pneumoniae
	Pneumococcal septicaemia
A40.8	Other streptococcal septicaemia
A40.9	Streptococcal septicaemia, unspecified
	1 / 1

A41

Other septicaemia

Excludes: bacteraemia NOS (A49.9)

during labour (O75.3)

following:

- abortion or ectopic or molar pregnancy (O03-O07, O08.0)
- immunization (T88.0)
- infusion, transfusion or therapeutic injection (T80.2)

septicaemia (due to) (in):

- actinomycotic (A42.7)
- anthrax (A22.7)
- candidal (B37.7)
- Erysipelothrix (A26.7)
- extraintestinal yersiniosis (A28.2)
- gonococcal (A54.8)
- herpesviral (B00.7)
- listerial (A32.7)
- meningococcal (A39.2-A39.4)
- neonatal (P36.-)
- postprocedural (T81.4)
- puerperal (O85)
- streptococcal (A40.-)
- tularaemia (A21.7)

septicaemic:

- melioidosis (A24.1)
- plague (A20.7)

toxic shock syndrome (A48.3)

A41.0 Septicaemia due to Staphylococcus aureus

A41.1 Septicaemia due to other specified staphylococcus

Septicaemia due to coagulase-negative staphylococcus

A41.2 Septicaemia due to unspecified staphylococcus

A41.3 Septicaemia due to *Haemophilus influenzae*

A41.4 Septicaemia due to anaerobes

Excludes: gas gangrene (A48.0)

A41.5	Septicaemia due to other Gram-negative organisms Gram-negative septicaemia NOS
A41.8	Other specified septicaemia
A41.9	Septicaemia, unspecified Septic shock
A42	Actinomycosis Excludes: actinomycetoma (B47.1)
A42.0	Pulmonary actinomycosis
A42.1	Abdominal actinomycosis
A42.2	Cervicofacial actinomycosis
A42.7	Actinomycotic septicaemia
A42.8	Other forms of actinomycosis
A42.9	Actinomycosis, unspecified
A43	Nocardiosis
A43.0	Pulmonary nocardiosis
A43.1	Cutaneous nocardiosis
A43.8	Other forms of nocardiosis
A43.9	Nocardiosis, unspecified
A44	Bartonellosis
A44.0	Systemic bartonellosis Oroya fever
A44.1	Cutaneous and mucocutaneous bartonellosis Verruga peruana

A44.8	Other forms of bartonellosis
A44.9	Bartonellosis, unspecified
A46	Erysipelas Excludes: postpartum or puerperal erysipelas (O86.8)
A48	Other bacterial diseases, not elsewhere classified Excludes: actinomycetoma (B47.1)
A48.0	Gas gangrene Clostridial: • cellulitis • myonecrosis
A48.1	Legionnaires' disease
A48.2	Nonpneumonic Legionnaires' disease [Pontiac fever]
A48.3	Toxic shock syndrome Excludes: endotoxic shock NOS (R57.8) septicaemia NOS (A41.9)
A48.4	Brazilian purpuric fever Systemic Haemophilus aegyptius infection
A48.8	Other specified bacterial diseases
A49	Bacterial infection of unspecified site Excludes: bacterial agents as the cause of diseases classified to other chapters (B95-B96) chlamydial infection NOS (A74.9) meningococcal infection NOS (A39.9) rickettsial infection NOS (A79.9) spirochaetal infection NOS (A69.9)
A49.0	Staphylococcal infection, unspecified site
A49.1	Streptococcal infection, unspecified site

A49.2 Haemophilus influenzae infection, unspecified site

A49.3 Mycoplasma infection, unspecified site

A49.8 Other bacterial infections of unspecified site

A49.9 Bacterial infection, unspecified

Bacteraemia NOS

Infections with a predominantly sexual mode of transmission (A50-A64)

Excludes: human immunodeficiency virus [HIV] disease (B20-B24)

nonspecific and nongonococcal urethritis (N34.1)

Reiter's disease (M02.3)

A50 Congenital syphilis

A50.0 Early congenital syphilis, symptomatic

Any congenital syphilitic condition specified as early or manifest less than two years after birth.

Early congenital syphilis:

- cutaneous
- mucocutaneous
- visceral

Early congenital syphilitic:

- laryngitis
- oculopathy
- osteochondropathy
- pharyngitis
- pneumonia
- rhinitis

A50.1 Early congenital syphilis, latent

Congenital syphilis without clinical manifestations, with positive serological reaction and negative spinal fluid test, less than two years after birth.

A50.2 Early congenital syphilis, unspecified

Congenital syphilis NOS less than two years after birth.

A50.3 Late congenital syphilitic oculopathy

Late congenital syphilitic interstitial keratitis† (H19.2*) Late congenital syphilitic oculopathy NEC† (H58.8*)

Excludes: Hutchinson's triad (A50.5)

A50.4 Late congenital neurosyphilis [juvenile neurosyphilis]

Dementia paralytica juvenilis

Juvenile:

- general paresis
- tabes dorsalis
- taboparetic neurosyphilis

Late congenital syphilitic:

- encephalitis† (G05.0*)
- meningitis† (G01*)
- polyneuropathy† (G63.0*)

Use additional code, if desired, to identify any associated mental disorder.

Excludes: Hutchinson's triad (A50.5)

A50.5 Other late congenital syphilis, symptomatic

Any congenital syphilitic condition specified as late or manifest two years or more after birth.

Clutton's joints† (M03.1*)

Hutchinson's:

- teeth
- triad

Late congenital:

- cardiovascular syphilis† (I98.0*)
- syphilitic:
 - arthropathy† (M03.1*)
 - osteochondropathy† (M90.2*)

Syphilitic saddle nose

A50.6 Late congenital syphilis, latent

Congenital syphilis without clinical manifestations, with positive serological reaction and negative spinal fluid test, two years or more after birth.

A50.7 Late congenital syphilis, unspecified

Congenital syphilis NOS two years or more after birth.

A50.9 Congenital syphilis, unspecified

Early syphilis

A51.0 Primary genital syphilis

Syphilitic chancre NOS

A51.1 Primary anal syphilis

A51.2 Primary syphilis of other sites

A51.3 Secondary syphilis of skin and mucous membranes

Condyloma latum

Syphilitic:

- alopecia† (L99.8*)
- leukoderma† (L99.8*)
- mucous patch

A51.4 Other secondary syphilis

Secondary syphilitic:

- female pelvic inflammatory disease† (N74.2*)
- iridocyclitis† (H22.0*)
- lymphadenopathy
- meningitis† (G01*)
- myositis† (M63.0*)
- oculopathy NEC† (H58.8*)
- periostitis† (M90.1*)

A51.5 Early syphilis, latent

Syphilis (acquired) without clinical manifestations, with positive serological reaction and negative spinal fluid test, less than two years after infection.

A51.9 Early syphilis, unspecified

A52 Late syphilis

A52.0† Cardiovascular syphilis

Cardiovascular syphilis NOS (I98.0*) Syphilitic:

- aneurysm of aorta (I79.0*)
- aortic incompetence (I39.1*)
- aortitis (I79.1*)
- arteritis, cerebral (I68.1*)
- endocarditis NOS (I39.8*)
- myocarditis (I41.0*)
- pericarditis (I32.0*)
- pulmonary regurgitation (I39.3*)

A52.1 Symptomatic neurosyphilis

Charcot's arthropathy† (M14.6*)

Late syphilitic:

- acoustic neuritis† (H94.0*)
- encephalitis† (G05.0*)
- meningitis† (G01*)
- optic atrophy† (H48.0*)
- polyneuropathy† (G63.0*)
- retrobulbar neuritis† (H48.1*)

Syphilitic parkinsonism[†] (G22*)

Tabes dorsalis

A52.2 Asymptomatic neurosyphilis

A52.3 Neurosyphilis, unspecified

Gumma (syphilitic) Syphilis (late) Syphiloma

of central nervous system NOS

A52.7 Other symptomatic late syphilis

Glomerular disease in syphilis† (N08.0*)

Gumma (syphilitic) any sites, except those

Late or tertiary syphilis classified to A52.0-A52.3

Late syphilitic:

- bursitis† (M73.1*)
- chorioretinitis† (H32.0*)
- episcleritis† (H19.0*)
- female pelvic inflammatory disease† (N74.2*)
- leukoderma† (L99.8*)
- oculopathy NEC† (H58.8*)
- peritonitis† (K67.2*)

Syphilis [stage unspecified] of:

- bone† (M90.2*)
- liver† (K77.0*)
- lung† (J99.8*)
- muscle† (M63.0*)
- synovium† (M68.0*)

A52.8 Late syphilis, latent

Syphilis (acquired) without clinical manifestations, with positive serological reaction and negative spinal fluid test, two years or more after infection.

A52.9 Late syphilis, unspecified

Other and unspecified syphilis

A53.0 Latent syphilis, unspecified as early or late

Latent syphilis NOS

Positive serological reaction for syphilis

A53.9 Syphilis, unspecified

Infection due to *Treponema pallidum* NOS Syphilis (acquired) NOS

Excludes: syphilis NOS causing death under two years of age (A50.2)

A54 Gonococcal infection

A54.0 Gonococcal infection of lower genitourinary tract without periurethral or accessory gland abscess

Gonococcal:

- cervicitis NOS
- cystitis NOS
- urethritis NOS
- vulvovaginitis NOS

Excludes: with:

- genitourinary gland abscess (A54.1)
- periurethral abscess (A54.1)

A54.1 Gonococcal infection of lower genitourinary tract with periurethral and accessory gland abscess

Gonococcal Bartholin's gland abscess

A54.2 Gonococcal pelviperitonitis and other gonococcal genitourinary infections Gonococcal:

- epididymitis† (N51.1*)
- female pelvic inflammatory disease† (N74.3*)
- orchitis† (N51.1*)
- prostatitis† (N51.0*)

Excludes: gonococcal peritonitis (A54.8)

A54.3 Gonococcal infection of eye

Gonococcal:

- conjunctivitis† (H13.1*)
- iridocyclitis† (H22.0*)

Ophthalmia neonatorum due to gonococcus

A54.4† Gonococcal infection of musculoskeletal system

Gonococcal:

- arthritis (M01.3*)
- bursitis (M73.0*)
- osteomyelitis (M90.2*)
- synovitis (M68.0*)
- tenosynovitis (M68.0*)

A54.5 Gonococcal pharyngitis

A54.6 Gonococcal infection of anus and rectum

A54.8 Other gonococcal infections

Gonococcal:

- brain abscess† (G07*)
- endocarditis† (I39.8*)
- meningitis† (G01*)
- myocarditis† (I41.0*)
- pericarditis† (I32.0*)
- peritonitis† (K67.1*)
- pneumonia† (J17.0*)
- septicaemia
- skin lesions

Excludes: gonococcal pelviperitonitis (A54.2)

A54.9 Gonococcal infection, unspecified

A55 Chlamydial lymphogranuloma (venereum)

Climatic or tropical bubo

Durand-Nicolas-Favre disease

Esthiomene

Lymphogranuloma inguinale

A56 Other sexually transmitted chlamydial diseases

Includes: sexually transmitted diseases due to *Chlamydia trachomatis*

Excludes: chlamydial:

- lymphogranuloma (A55)
- neonatal:
 - conjunctivitis (P39.1)
 - pneumonia (P23.1)

conditions classified to A74.-

Chlamydial infection of lower genitourinary tract Chlamydial:
• cervicitis
• cystitis
• urethritis
 vulvovaginitis
Chlamydial infection of pelviperitoneum and other genitourinary organs
Chlamydial:
• epididymitis† (N51.1*)
• female pelvic inflammatory disease† (N74.4*)
• orchitis† (N51.1*)
Chlamydial infection of genitourinary tract, unspecified
Chlamydial infection of anus and rectum
Chlamydial infection of pharynx
Sexually transmitted chlamydial infection of other sites
Chancroid Ulcus molle
Granuloma inguinale
Donovanosis
Trichomoniasis
Excludes: intestinal trichomoniasis (A07.8)
Urogenital trichomoniasis
Leukorrhoea (vaginalis) Prostatitis† (N51.0*) due to <i>Trichomonas (vaginalis)</i>
Trichomoniasis of other sites
Trichomoniasis, unspecified

A60 Anogenital herpesviral [herpes simplex] infection

A60.0 Herpesviral infection of genitalia and urogenital tract

Herpesviral infection of genital tract:

• female† (N77.0-N77.1*)

• male† (N51.-*)

A60.1 Herpesviral infection of perianal skin and rectum

A60.9 Anogenital herpesviral infection, unspecified

A63 Other predominantly sexually transmitted diseases, not elsewhere classified

Excludes: molluscum contagiosum (B08.1)

papilloma of cervix (D26.0)

A63.0 Anogenital (venereal) warts

A63.8 Other specified predominantly sexually transmitted diseases

A64 Unspecified sexually transmitted disease

Venereal disease NOS

Other spirochaetal diseases

(A65-A69)

Excludes: leptospirosis (A27.-)

syphilis (A50-A53)

A65 Nonvenereal syphilis

Bejel

Endemic syphilis

Njovera

A66 Yaws

Includes: bouba

framboesia (tropica)

pian

A66.0 Initial lesions of yaws

Chancre of yaws

Framboesia, initial or primary

Initial framboesial ulcer

Mother yaw

A66.1 Multiple papillomata and wet crab yaws

Framboesioma

Pianoma

Plantar or palmar papilloma of yaws

A66.2 Other early skin lesions of yaws

Cutaneous yaws, less than five years after infection

Early yaws (cutaneous) (macular) (maculopapular) (micropapular) (papular)

Framboeside of early yaws

A66.3 Hyperkeratosis of yaws

Ghoul hand

Hyperkeratosis, palmar or plantar (early)(late) due to yaws

Worm-eaten soles

A66.4 Gummata and ulcers of yaws

Gummatous framboeside

Nodular late yaws (ulcerated)

A66.5 Gangosa

Rhinopharyngitis mutilans

A66.6 Bone and joint lesions of yaws

Ganglion
Hydrarthrosis
Osteitis
Periostitis (hypertrophic)
Goundou
Gumma, bone
Gummatous osteitis or periostitis

Of yaws (early) (late)
of yaws (late)

A66.7 Other manifestations of yaws

Juxta-articular nodules of yaws

Mucosal yaws

A66.8 Latent yaws

Yaws without clinical manifestations, with positive serology

A66.9 Yaws, unspecified

A67 Pinta [carate]

A67.0 Primary lesions of pinta

Chancre (primary)
Papule (primary) of pinta [carate]

A67.1 Intermediate lesions of pinta

Erythematous plaques
Hyperchromic lesions
Hyperkeratosis
Pintids

of pinta [carate]

A67.2 Late lesions of pinta

Cardiovascular lesions† (I98.1*)
Skin lesions:

• achromic

• cicatricial

• dyschromic

of pinta [carate]

A67.3 Mixed lesions of pinta

Achromic with hyperchromic skin lesions of pinta [carate]

A67.9 Pinta, unspecified

A68 Relapsing fevers

Includes: recurrent fever

Excludes: Lyme disease (A69.2)

A68.0 Louse-borne relapsing fever

Relapsing fever due to Borrelia recurrentis

A68.1 Tick-borne relapsing fever

Relapsing fever due to any Borrelia species other than Borrelia recurrentis

A68.9 Relapsing fever, unspecified

Other spirochaetal infections

A69.0 Necrotizing ulcerative stomatitis

Cancrum oris

Fusospirochaetal gangrene

Noma

Stomatitis gangrenosa

A69.1 Other Vincent's infections

Fusospirochaetal pharyngitis Necrotizing ulcerative (acute):

- gingivitis
- gingivostomatitis

Spirochaetal stomatitis

Trench mouth

Vincent's:

- angina
- gingivitis

A69.2 Lyme disease

Erythema chronicum migrans due to Borrelia burgdorferi

A69.8 Other specified spirochaetal infections

A69.9 Spirochaetal infection, unspecified

Other diseases caused by chlamydiae (A70-A74)

A70 Chlamydia psittaci infection

Ornithosis Parrot fever Psittacosis

A71 Trachoma

Excludes: sequelae of trachoma (B94.0)

A71.0 Initial stage of trachoma

Trachoma dubium

A71.1 Active stage of trachoma

Granular conjunctivitis (trachomatous)

Trachomatous:

- follicular conjunctivitis
- pannus

A71.9 Trachoma, unspecified

Others

Other diseases caused by chlamydiae

Excludes: chlamydial pneumonia (J16.0)

neonatal chlamydial:

- conjunctivitis (P39.1)
- pneumonia (P23.1)

sexually transmitted chlamydial diseases (A55-A56)

A74.0† Chlamydial conjunctivitis (H13.1*)

Paratrachoma

A74.8 Other chlamydial diseases

Chlamydial peritonitis† (K67.0*)

A74.9 Chlamydial infection, unspecified

Chlamydiosis NOS

Rickettsioses

(A75-A79)

A75 Typhus fever

Excludes: rickettsiosis due to Ehrlichia sennetsu (A79.8)

A75.0 Epidemic louse-borne typhus fever due to Rickettsia prowazekii

Classical typhus (fever)

Epidemic (louse-borne) typhus

A75.1 Recrudescent typhus [Brill's disease]

Brill-Zinsser disease

A75.2 Typhus fever due to Rickettsia typhi Murine (flea-borne) typhus A75.3 Typhus fever due to Rickettsia tsutsugamushi Scrub (mite-borne) typhus Tsutsugamushi fever A75.9 Typhus fever, unspecified Typhus (fever) NOS **Spotted fever [tick-borne rickettsioses]** A77.0 Spotted fever due to Rickettsia rickettsii Rocky Mountain spotted fever Sao Paulo fever A77.1 Spotted fever due to Rickettsia conorii African tick typhus Boutonneuse fever India tick typhus Kenya tick typhus Marseilles fever Mediterranean tick fever A77.2 Spotted fever due to Rickettsia sibirica North Asian tick fever Siberian tick typhus A77.3 Spotted fever due to Rickettsia australis Queensland tick typhus A77.8 Other spotted fevers A77.9 Spotted fever, unspecified Tick-borne typhus NOS Q fever A78 Infection due to Coxiella burnetii

> Nine Mile fever Quadrilateral fever

A79	Other rickettsioses
A79.0	Trench fever
	Quintan fever
	Wolhynian fever
A79.1	Rickettsialpox due to Rickettsia akari
	Kew Garden fever
	Vesicular rickettsiosis
A79.8	Other specified rickettsioses
	Rickettsiosis due to Ehrlichia sennetsu
A79.9	Rickettsiosis, unspecified
	Rickettsial infection NOS
Viral infect (A80-A89)	tions of the central nervous system
Excludes:	sequelae of:
	• poliomyelitis (B91)
	• viral encephalitis (B94.1)
	•
A80	Acute poliomyelitis
A80.0	Acute paralytic poliomyelitis, vaccine-associated
A80.1	Acute paralytic poliomyelitis, wild virus, imported
A80.2	Acute paralytic poliomyelitis, wild virus, indigenous
A80.3	Acute paralytic poliomyelitis, other and unspecified
1100.5	reduce paralytic ponomyeness, other and unspective
A80.4	Acute nonparalytic poliomyelitis
A80.9	Acute poliomyelitis, unspecified
A81	Atypical virus infections of central nervous system

Includes: prion diseases of the central nervous system

A81.0	Creutzfeldt-Jakob disease Subacute spongiform encephalopathy
A81.1	Subacute sclerosing panencephalitis Dawson's inclusion body encephalitis
	Van Bogaert's sclerosing leukoencephalopathy
A81.2	Progressive multifocal leukoencephalopathy Multifocal leukoencephalopathy NOS
A81.8	Other atypical virus infections of central nervous system Kuru
A81.9	Atypical virus infection of central nervous system, unspecified Prion disease of central nervous system NOS
A82	Rabies
A82.0	Sylvatic rabies
A82.1	Urban rabies
A82.9	Rabies, unspecified
A83	Mosquito-borne viral encephalitis Includes: mosquito-borne viral meningoencephalitis
	Excludes: Venezuelan equine encephalitis (A92.2)
A83.0	Japanese encephalitis
A83.1	Western equine encephalitis
A83.2	Eastern equine encephalitis
A83.3	St Louis encephalitis
A83.4	Australian encephalitis Kunjin virus disease

A83.5	California encephalitis California meningoencephalitis La Crosse encephalitis
A83.6	Rocio virus disease
A83.8	Other mosquito-borne viral encephalitis
A83.9	Mosquito-borne viral encephalitis, unspecified
A84	Tick-borne viral encephalitis Includes: tick-borne viral meningoencephalitis
A84.0	Far Eastern tick-borne encephalitis [Russian spring-summer encephalitis]
A84.1	Central European tick-borne encephalitis
A84.8	Other tick-borne viral encephalitis Louping ill Powassan virus disease
A84.9	Tick-borne viral encephalitis, unspecified
A85	Other viral encephalitis, not elsewhere classified Includes: specified viral: • encephalomyelitis NEC • meningoencephalitis NEC
	 Excludes: benign myalgic encephalomyelitis (G93.3) encephalitis due to: herpesvirus [herpes simplex] (B00.4) measles virus (B05.0) mumps virus (B26.2) poliomyelitis virus (A80) zoster (B02.0) lymphocytic choriomeningitis (A87.2)
A85.0†	Enteroviral encephalitis (G05.1*) Enteroviral encephalomyelitis

A85.1†	Adenoviral encephalitis (G05.1*) Adenoviral meningoencephalitis
A85.2	Arthropod-borne viral encephalitis, unspecified
A85.8	Other specified viral encephalitis Encephalitis lethargica
	Von Economo-Cruchet disease
A86	Unspecified viral encephalitis Viral:
	encephalomyelitis NOSmeningoencephalitis NOS
A87	Viral meningitis
	Excludes: meningitis due to:
	 herpesvirus [herpes simplex] (B00.3)
	• measles virus (B05.1)
	• mumps virus (B26.1)
	 poliomyelitis virus (A80)
	• zoster (B02.1)
A87.0†	Enteroviral meningitis (G02.0*)
	Coxsackievirus meningitis
	Echovirus meningitis
A87.1†	Adenoviral meningitis (G02.0*)
A87.2	Lymphocytic choriomeningitis
110712	Lymphocytic meningoencephalitis
A87.8	Other viral meningitis
A87.9	Viral meningitis, unspecified
A88	Other viral infections of central nervous system, not elsewhere classified
	Excludes: viral:
	• encephalitis NOS (A86)
	• meningitis NOS (A87.9)

A88.0	Enteroviral exanthematous fever [Boston exanthem]
A88.1	Epidemic vertigo
A88.8	Other specified viral infections of central nervous system
A89	Unspecified viral infection of central nervous system
Arthropo (A90-A99	od-borne viral fevers and viral haemorrhagic fevers
A90	Dengue fever [classical dengue] Excludes: dengue haemorrhagic fever (A91)
A91	Dengue haemorrhagic fever
A92	Other mosquito-borne viral fevers Excludes: Ross River disease (B33.1)
A92.0	Chikungunya virus disease Chikungunya (haemorrhagic) fever
A92.1	O'nyong-nyong fever
A92.2	 Venezuelan equine fever Venezuelan equine: encephalitis encephalomyelitis virus disease
A92.3	West Nile virus infection West Nile fever
A92.4	Rift Valley fever
A92.8	Other specified mosquito-borne viral fevers
A92.9	Mosquito-borne viral fever, unspecified
A93	Other arthropod-borne viral fevers, not elsewhere classified

A93.0	Oropouche virus disease
	Oropouche fever
A93.1	Sandfly fever
	Pappataci fever
	Phlebotomus fever
A93.2	Colorado tick fever
A93.8	Other specified arthropod-borne viral fevers
	Piry virus disease
	Vesicular stomatitis virus disease [Indiana fever
A94	Unspecified arthropod-borne viral fever
	Arboviral fever NOS
	Arbovirus infection NOS
A95	Yellow fever
A95.0	Sylvatic yellow fever
	Jungle yellow fever
A95.1	Urban yellow fever
A95.9	Yellow fever, unspecified
A96	Arenaviral haemorrhagic fever
A96.0	Junin haemorrhagic fever
A)0.0	Argentinian haemorrhagic fever
A96.1	Machupo haemorrhagic fever
	Bolivian haemorrhagic fever
A96.2	Lassa fever
A96.8	Other arenaviral haemorrhagic fevers
A96.9	Arenaviral haemorrhagic fever, unspecified

A98	Other viral haemorrhagic fevers, not elsewhere classified <i>Excludes:</i> chikungunya haemorrhagic fever (A92.0) dengue haemorrhagic fever (A91)
A98.0	Crimean-Congo haemorrhagic fever Central Asian haemorrhagic fever
A98.1	Omsk haemorrhagic fever
A98.2	Kyasanur Forest disease
A98.3	Marburg virus disease
A98.4	Ebola virus disease
A98.5	Haemorrhagic fever with renal syndrome Haemorrhagic fever: • epidemic • Korean • Russian Hantaan virus disease Hantavirus disease with renal manifestations Nephropathia epidemica Excludes: hantavirus (cardio)-pulmonary syndrome (B33.4† J17.1*)
A98.8	Other specified viral haemorrhagic fevers
A99	Unspecified viral haemorrhagic fever

Viral infections characterized by skin and mucous membrane lesions (B00-B09)

Herpesviral [herpes simplex] infections

Excludes: anogenital herpesviral infection (A60.-)

congenital herpesviral infection (P35.2)

gammaherpesviral mononucleosis (B27.0)

herpangina (B08.5)

B00.0 Eczema herpeticum

Kaposi's varicelliform eruption

B00.1 Herpesviral vesicular dermatitis

Herpes simplex:

- facialis
- labialis

Vesicular dermatitis of:

earlip

due to human (alpha) herpesvirus 2

B00.2 Herpesviral gingivostomatitis and pharyngotonsillitis

Herpesviral pharyngitis

B00.3† Herpesviral meningitis (G02.0*)

B00.4† Herpesviral encephalitis (G05.1*)

Herpesviral meningoencephalitis

Simian B disease

B00.5 Herpesviral ocular disease

Herpesviral:

- conjunctivitis† (H13.1*)
- dermatitis of eyelid† (H03.1*)
- iridocyclitis† (H22.0*)
- iritis† (H22.0*)
- keratitis† (H19.1*)
- keratoconjunctivitis† (H19.1*)
- uveitis, anterior† (H22.0*)

B00.7 Disseminated herpesviral disease

Herpesviral septicaemia

B00.8 Other forms of herpesviral infection

Herpesviral:

- hepatitis† (K77.0*)
- whitlow

B00.9 Herpesviral infection, unspecified

Herpes simplex infection NOS

B01	Varicella [chickenpox]
B01.0†	Varicella meningitis (G02.0*)
B01.1†	Varicella encephalitis (G05.1*) Postchickenpox encephalitis Varicella encephalomyelitis
B01.2†	Varicella pneumonia (J17.1*)
B01.8	Varicella with other complications
B01.9	Varicella without complication Varicella NOS
B02	Zoster [herpes zoster] Includes: shingles zona
B02.0†	Zoster encephalitis (G05.1*) Zoster meningoencephalitis
B02.1†	Zoster meningitis (G02.0*)
B02.2†	 Zoster with other nervous system involvement Postherpetic: geniculate ganglionitis (G53.0*) polyneuropathy (G63.0*) trigeminal neuralgia (G53.0*)
B02.3	Zoster ocular disease Zoster: • blepharitis† (H03.1*) • conjunctivitis† (H13.1*) • iridocyclitis† (H22.0*) • iritis† (H22.0*) • keratitis† (H19.2*)

• keratoconjunctivitis† (H19.2*)

• scleritis† (H19.0*)

B02.7 Disseminated zoster B02.8 **Zoster with other complications** B02.9 **Zoster without complication Zoster NOS** Smallpox 1 **B03** Monkeypox **B04** Measles Includes: morbilli **Excludes:** subacute sclerosing panencephalitis (A81.1) B05.0† Measles complicated by encephalitis (G05.1*) Postmeasles encephalitis B05.1† Measles complicated by meningitis (G02.0*) Postmeasles meningitis B05.2† Measles complicated by pneumonia (J17.1*) Postmeasles pneumonia B05.3† Measles complicated by otitis media (H67.1*) Postmeasles otitis media B05.4 Measles with intestinal complications **B05.8** Measles with other complications Measles keratitis and keratoconjunctivitis† (H19.2*) B05.9 Measles without complication Measles NOS

 $1\,$ In $1980\,$ the $33^{rd}\,$ World Health Assembly declared that smallpox had been eradicated. The classification is maintained for surveillance purposes.

Rubella [German measles]

Excludes: congenital rubella (P35.0)

B06.0[†] Rubella with neurological complications

Rubella:

• encephalitis (G05.1*)

- meningitis (G02.0*)
- meningoencephalitis (G05.1*)

B06.8 Rubella with other complications

Rubella:

- arthritis† (M01.4*)
- pneumonia† (J17.1*)

B06.9 Rubella without complication

Rubella NOS

B07 Viral warts

Verruca:

- simplex
- vulgaris

Excludes: anogenital (venereal) warts (A63.0)

papilloma of:

- bladder (D41.4)
- cervix (D26.0)
- larynx (D14.1)

Other viral infections characterized by skin and mucous membrane lesions, not elsewhere classified

Excludes: vesicular stomatitis virus disease (A93.8)

B08.0 Other orthopoxvirus infections

Cowpox

Orf virus disease

Pseudocowpox [milker's node]

Vaccinia

Excludes: monkeypox (B04)

B08

B08.1	Molluscum contagiosum
B08.2	Exanthema subitum [sixth disease]
B08.3	Erythema infectiosum [fifth disease]
B08.4	Enteroviral vesicular stomatitis with exanthem Hand, foot and mouth disease
B08.5	Enteroviral vesicular pharyngitis Herpangina
B08.8	Other specified viral infections characterized by skin and mucous membrane lesions Enteroviral lymphonodular pharyngitis Foot-and-mouth disease Tanapox virus disease Yaba pox virus disease
B09	Unspecified viral infection characterized by skin and mucous membrane lesions Viral: • enanthema NOS

• exanthema NOS

I-51

Viral hepatitis (B15-B19)

Excludes: cytomegaloviral hepatitis (B25.1) herpesviral [herpes simplex] hepatitis (B00.8) sequelae of viral hepatitis (B94.2) Acute hepatitis A **B15** B15.0 Hepatitis A with hepatic coma B15.9 Hepatitis A without hepatic coma Hepatitis A (acute)(viral) NOS Acute hepatitis B **B16 B16.0** Acute hepatitis B with delta-agent (coinfection) with hepatic coma Acute hepatitis B with delta-agent (coinfection) without hepatic coma **B16.1** B16.2 Acute hepatitis B without delta-agent with hepatic coma B16.9 Acute hepatitis B without delta-agent and without hepatic coma Hepatitis B (acute)(viral) NOS Other acute viral hepatitis **B17 B17.0** Acute delta-(super) infection of hepatitis B carrier **B17.1** Acute hepatitis C **B17.2** Acute hepatitis E **B17.8** Other specified acute viral hepatitis Hepatitis non-A non-B (acute)(viral) NEC Chronic viral hepatitis **B18** B18.0 Chronic viral hepatitis B with delta-agent

Chronic viral hepatitis B without delta-agent **B18.1** Chronic (viral) hepatitis B **B18.2** Chronic viral hepatitis C **B18.8** Other chronic viral hepatitis B18.9 Chronic viral hepatitis, unspecified **B19 Unspecified viral hepatitis B19.0** Unspecified viral hepatitis with hepatic coma Unspecified viral hepatitis without hepatic coma B19.9 Viral hepatitis NOS

Human immunodeficiency virus [HIV] disease (B20-B24)

Excludes: asymptomatic human immunodeficiency virus [HIV] infection status (721)

Excludes:	asymptomatic human immunodeficiency virus [HIV] infection status (Z21)
B20	Human immunodeficiency virus [HIV] disease with infectious and parasitic diseases Excludes: acute HIV infection syndrome (B23.0)
B20.0	HIV disease with mycobacterial infection HIV disease with tuberculosis
B20.1	HIV disease with other bacterial infections
B20.2	HIV disease with cytomegaloviral disease
B20.3	HIV disease with other viral infections
B20.4	HIV disease with candidiasis
B20.5	HIV disease with other mycoses
B20.6	HIV disease with <i>Pneumocystis carinii</i> pneumonia HIV disease resulting in <i>Pneumocystis carinii</i> pneumonia

B20.7	HIV disease with multiple infections
B20.8	HIV disease with other infectious and parasitic diseases
B20.9	HIV disease with unspecified infectious or parasitic disease HIV disease with infection NOS
B21	Human immunodeficiency virus [HIV] disease with malignant neoplasms
B21.0	HIV disease with Kaposi's sarcoma
B21.1	HIV disease with Burkitt's lymphoma
B21.2	HIV disease with other types of non-Hodgkin's lymphoma
B21.3	HIV disease with other malignant neoplasms of lymphoid, haematopoietic and related tissue
B21.7	HIV disease with multiple malignant neoplasms
B21.8	HIV disease with other malignant neoplasms
B21.9	HIV disease with unspecified malignant neoplasm
B22	Human immunodeficiency virus [HIV] disease with other specified diseases
B22.0	HIV disease with encephalopathy HIV dementia
B22.1	HIV disease with lymphoid interstitial pneumonitis
B22.2	HIV disease with wasting syndrome HIV disease with failure to thrive Slim disease
B22.7	HIV disease with multiple diseases classified elsewhere <i>Note:</i> For use of this category, reference should be made to the morbidity coding rules and guidelines in Volume 2 or mortality coding rules and guidelines in Part 2a Instruction Manual (NCHS).

B23	Human immunodeficiency virus [HIV] disease with other conditions
B23.0	Acute HIV infection syndrome
B23.1	HIV disease with (persistent) generalized lymphadenopathy
B23.2	HIV disease with haematological and immunological abnormalities, not elsewhere classified
B23.8	HIV disease with other specified conditions
B24	Unspecified human immunodeficiency virus [HIV] disease Acquired immunodeficiency syndrome [AIDS] NOS AIDS-related complex [ARC] NOS

Other viral diseases (B25-B34)

B25	Cytomegaloviral disease Excludes: congenital cytomegalovirus infection (P35.1) cytomegaloviral mononucleosis (B27.1)
B25.0†	Cytomegaloviral pneumonitis (J17.1*)
B25.1†	Cytomegaloviral hepatitis (K77.0*)
B25.2†	Cytomegaloviral pancreatitis (K87.1*)
B25.8	Other cytomegaloviral diseases
B25.9	Cytomegaloviral disease, unspecified
B26	Mumps Includes: parotitis:
B26.0†	Mumps orchitis (N51.1*)

B26.1†	Mumps meningitis (G02.0*)
B26.2†	Mumps encephalitis (G05.1*)
B26.3†	Mumps pancreatitis (K87.1*)
B26.8	Mumps with other complications Mumps: • arthritis† (M01.5*) • myocarditis† (I41.1*) • nephritis† (N08.0*) • polyneuropathy† (G63.0*)
B26.9	Mumps without complicationMumps:NOSparotitis NOS
B27	Infectious mononucleosis Includes: glandular fever monocytic angina Pfeiffer's disease
B27.0	Gammaherpesviral mononucleosis Mononucleosis due to Epstein-Barr virus
B27.1	Cytomegaloviral mononucleosis
B27.8	Other infectious mononucleosis
B27.9	Infectious mononucleosis, unspecified
B30	Viral conjunctivitis Excludes: ocular disease: • herpesviral [herpes simplex] (B00.5) • zoster (B02.3)

B30.0† **Keratoconjunctivitis due to adenovirus (H19.2*)** Epidemic keratoconjunctivitis Shipyard eye Conjunctivitis due to adenovirus (H13.1*) B30.1† Acute adenoviral follicular conjunctivitis Swimming-pool conjunctivitis **B30.2** Viral pharyngoconjunctivitis B30.3† Acute epidemic haemorrhagic conjunctivitis (enteroviral) (H13.1*) Conjunctivitis due to: • coxsackievirus 24 • enterovirus 70 Haemorrhagic conjunctivitis (acute)(epidemic) B30.8† Other viral conjunctivitis (H13.1*) Newcastle conjunctivitis **B30.9** Viral conjunctivitis, unspecified Other viral diseases, not elsewhere classified **B33 B33.0** Epidemic myalgia Bornholm disease Ross River disease **B33.1** Epidemic polyarthritis and exanthema

Retrovirus infections, not elsewhere classified

Ross River fever

Viral carditis

Retrovirus infection NOS

B33.2

B33.3

B33.4† Hantavirus (cardio)-pulmonary syndrome [HPS] [HCPS] (J17.1*)

Hantavirus disease with pulmonary manifestations

Sin Nombre virus disease

Use additional code (N17.9), if desired, to identify any renal failure associated with HPS caused by the Andes, Bayou and Black Creek Canal hantavirus aetiologies.

Excludes: haemorrhagic fever with renal manifestations (A98.5† N08.0*)

B33.8 Other specified viral diseases

Viral infection of unspecified site

Excludes: cytomegaloviral disease NOS (B25.9)

herpesvirus [herpes simplex] infection NOS (B00.9)

retrovirus infection NOS (B33.3)

viral agents as the cause of diseases classified to other chapters (B97.-)

B34.0 Adenovirus infection, unspecified site

B34.1 Enterovirus infection, unspecified site

Coxsackievirus infection NOS Echovirus infection NOS

B34.2 Coronavirus infection, unspecified site

B34.3 Parvovirus infection, unspecified site

B34.4 Papovavirus infection, unspecified site

B34.8 Other viral infections of unspecified site

B34.9 Viral infection, unspecified

Viraemia NOS

Mycoses (**B35-B49**)

Excludes: hypersensitivity pneumonitis due to organic dust (J67.-)

mycosis fungoides (C84.0)

B35 Dermatophytosis

Includes: favus

infections due to species of Epidermophyton, Microsporum and

Trichophyton

tinea, any type except those in B36.-

B35.0 Tinea barbae and tinea capitis

Beard ringworm

Kerion

Scalp ringworm Sycosis, mycotic

B35.1 Tinea unguium

Dermatophytic onychia Dermatophytosis of nail

Onychomycosis Ringworm of nails

B35.2 Tinea manuum

Dermatophytosis of hand

Hand ringworm

B35.3 Tinea pedis

Athlete's foot

Dermatophytosis of foot

Foot ringworm

B35.4 Tinea corporis

Ringworm of the body

B35.5 Tinea imbricata

Tokelau

B35.6 Tinea cruris

Dhobi itch

Groin ringworm

Jock itch

B35.8	Other dermatophytoses
	Dermatophytosis:
	disseminated
	 granulomatous
B35.9	Dermatophytosis, unspecified
	Ringworm NOS
B36	Other superficial mycoses
B36.0	Pityriasis versicolor
	Tinea:
	• flava
	 versicolor
B36.1	Tinea nigra
	Keratomycosis nigricans palmaris
	Microsporosis nigra
	Pityriasis nigra
B36.2	White piedra
	Tinea blanca
B36.3	Black piedra
B36.8	Other specified superficial mycoses
B36.9	Superficial mycosis, unspecified
B37	Candidiasis
	Includes: candidosis
	moniliasis
	Excludes: neonatal candidiasis (P37.5)
B37.0	Candidal stomatitis
	Oral thrush
B37.1	Pulmonary candidiasis

B37.2	Candidasis of skin and nail Candidal: onychia paronychia
	Excludes: diaper [napkin] dermatitis (L22)
В37.3†	Candidiasis of vulva and vagina (N77.1*) Candidal vulvovaginitis Monilial vulvovaginitis Vaginal thrush
B37.4	Candidasis of other urogenital sites Candidal: • balanitis† (N51.2*) • urethritis† (N37.0*)
B37.5†	Candidal meningitis (G02.1*)
B37.6†	Candidal endocarditis (I39.8*)
B37.7	Candidal septicaemia
B37.8	Candidasis of other sites Candidal: • cheilitis • enteritis
B37.9	Candidiasis, unspecified Thrush NOS
B38	Coccidioidomycosis
B38.0	Acute pulmonary coccidioidomycosis
B38.1	Chronic pulmonary coccidioidomycosis
B38.2	Pulmonary coccidioidomycosis, unspecified

B38.3	Cutaneous coccidioidomycosis
B38.4†	Coccidioidomycosis meningitis (G02.1*)
B38.7	Disseminated coccidioidomycosis Generalized coccidioidomycosis
B38.8	Other forms of coccidioidomycosis
B38.9	Coccidioidomycosis, unspecified
B39	Histoplasmosis
B39.0	Acute pulmonary histoplasmosis capsulati
B39.1	Chronic pulmonary histoplasmosis capsulati
B39.2	Pulmonary histoplasmosis capsulati, unspecified
B39.3	Disseminated histoplasmosis capsulati Generalized histoplasmosis capsulati
B39.4	Histoplasmosis capsulati, unspecified American histoplasmosis
B39.5	Histoplasmosis duboisii African histoplasmosis
B39.9	Histoplasmosis, unspecified
B40	Blastomycosis Excludes: Brazilian blastomycosis (B41) keloidal blastomycosis (B48.0)
B40.0	Acute pulmonary blastomycosis
B40.1	Chronic pulmonary blastomycosis

B40.2	Pulmonary blastomycosis, unspecified
B40.3	Cutaneous blastomycosis
B40.7	Disseminated blastomycosis Generalized blastomycosis
B40.8	Other forms of blastomycosis
B40.9	Blastomycosis, unspecified
B41	Paracoccidioidomycosis Includes: Brazilian blastomycosis Lutz' disease
B41.0	Pulmonary paracoccidioidomycosis
B41.7	Disseminated paracoccidioidomycosis Generalized paracoccidioidomycosis
B41.8	Other forms of paracoccidioidomycosis
B41.9	Paracoccidioidomycosis, unspecified
B42	Sporotrichosis
B42.0†	Pulmonary sporotrichosis (J99.8*)
B42.1	Lymphocutaneous sporotrichosis
B42.7	Disseminated sporotrichosis Generalized sporotrichosis
B42.8	Other forms of sporotrichosis
B42.9	Sporotrichosis, unspecified
B43	Chromomycosis and phaeomycotic abscess

B43.0	Cutaneous chromomycosis Dermatitis verrucosa
B43.1	Phaeomycotic brain abscess Cerebral chromomycosis
B43.2	Subcutaneous phaeomycotic abscess and cyst
B43.8	Other forms of chromomycosis
B43.9	Chromomycosis, unspecified
B44	Aspergillosis Includes: aspergilloma
B44.0	Invasive pulmonary aspergillosis
B44.1	Other pulmonary aspergillosis
B44.2	Tonsillar aspergillosis
B44.7	Disseminated aspergillosis Generalized aspergillosis
B44.8	Other forms of aspergillosis
B44.9	Aspergillosis, unspecified
B45	Cryptococcosis
B45.0	Pulmonary cryptococcosis
B45.1	Cerebral cryptococcosis Cryptococcal meningitis† (G02.1*) Cryptococcosis meningocerebralis
B45.2	Cutaneous cryptococcosis
B45.3	Osseous cryptococcosis

CERTAIN INFECTIOUS AND PARASITIC DISEASES

B45.7	Disseminated cryptococcosis
	Generalized cryptococcosis
B45.8	Other forms of cryptococcosis
B45.9	Cryptococcosis, unspecified
B46	Zygomycosis
B46.0	Pulmonary mucormycosis
B46.1	Rhinocerebral mucormycosis
B46.2	Gastrointestinal mucormycosis
B46.3	Cutaneous mucormycosis
	Subcutaneous mucormycosis
B46.4	Disseminated mucormycosis
	Generalized mucormycosis
B46.5	Mucormycosis, unspecified
B46.8	Other zygomycoses
	Entomophthoromycosis
B46.9	Zygomycosis, unspecified
	Phycomycosis NOS
B47	Mycetoma
B47.0	Eumycetoma
	Madura foot, mycotic
	Maduromycosis
B47.1	Actinomycetoma
B47.9	Mycetoma, unspecified
	Madura foot NOS

B48 Other mycoses, not elsewhere classified

B48.0 Lobomycosis

Keloidal blastomycosis

Lobo's disease

B48.1 Rhinosporidiosis

B48.2 Allescheriasis

Infection due to Pseudallescheria boydii

Excludes: eumycetoma (B47.0)

B48.3 Geotrichosis

Geotrichum stomatitis

B48.4 Penicillosis

B48.7 Opportunistic mycoses

Mycoses caused by fungi of low virulence that can establish an infection only as a consequence of factors such as the presence of debilitating disease or the administration of immunosuppressive and other therapeutic agents or radiation therapy. Most of the causal fungi are normally saprophytic in soil and decaying vegetation.

B48.8 Other specified mycoses

Adiaspiromycosis

B49 Unspecified mycosis

Fungaemia NOS

Protozoal diseases (B50-B64)

Excludes: amoebiasis (A06.-)

other protozoal intestinal diseases (A07.-)

B50 Plasmodium falciparum malaria

Includes: mixed infections of Plasmodium falciparum with any other

Pasmodium species

B50.0	Plasmodium falciparum malaria with cerebral complications Cerebral malaria NOS
B50.8	Other severe and complicated <i>Plasmodium falciparum</i> malaria Severe or complicated <i>Plasmodium falciparum</i> malaria NOS
B50.9	Plasmodium falciparum malaria, unspecified
B51	Plasmodium vivax malaria Includes: mixed infections of Plasmodium vivax with other Plasmodium species, except Plasmodium falciparum
	Excludes: when mixed with Plasmodium falciparum (B50)
B51.0	Plasmodium vivax malaria with rupture of spleen
B51.8	Plasmodium vivax malaria with other complications
B51.9	Plasmodium vivax malaria without complication Plasmodium vivax malaria NOS
B52	Plasmodium malariae malaria Includes: mixed infections of Plasmodium malariae with other Plasmodium species, except Plasmodium falciparum and Plasmodium vivax
	Excludes: when mixed with Plasmodium:falciparum (B50)vivax (B51)
B52.0	Plasmodium malariae malaria with nephropathy
B52.8	Plasmodium malariae malaria with other complications
B52.9	Plasmodium malariae malaria without complication Plasmodium malariae malaria NOS
B53	Other parasitologically confirmed malaria

B53.0 Plasmodium ovale malaria **Excludes:** when mixed with *Plasmodium*: • falciparum (B50.-) • *malariae* (B52.-) • *vivax* (B51.-) B53.1 Malaria due to simian plasmodia **Excludes:** when mixed with *Plasmodium*: • falciparum (B50.-) • *malariae* (B52.-) • *ovale* (B53.0) • *vivax* (B51.-) Other parasitologically confirmed malaria, not elsewhere classified **B53.8** Parasitologically confirmed malaria NOS **Unspecified malaria B54** Clinically diagnosed malaria without parasitological confirmation Leishmaniasis **B55** Visceral leishmaniasis B55.0 Kala-azar Post-kala-azar dermal leishmaniasis B55.1 **Cutaneous leishmaniasis** B55.2 **Mucocutaneous leishmaniasis** B55.9 Leishmaniasis, unspecified African trypanosomiasis **B56** B56.0 Gambiense trypanosomiasis Infection due to Trypanosoma brucei gambiense

West African sleeping sickness

B56.1 Rhodesiense trypanosomiasis

East African sleeping sickness

Infection due to Trypanosoma brucei rhodesiense

B56.9 African trypanosomiasis, unspecified

Sleeping sickness NOS

Trypanosomiasis NOS, in places where African trypanosomiasis is prevalent

B57 Chagas' disease

Includes: American trypanosomiasis

infection due to Trypanosoma cruzi

B57.0† Acute Chagas' disease with heart involvement (I41.2*, I98.1*)

Acute Chagas' disease with:

- cardiovascular involvement NEC (I98.1*)
- myocarditis (I41.2*)

B57.1 Acute Chagas' disease without heart involvement

Acute Chagas' disease NOS

B57.2 Chagas' disease (chronic) with heart involvement

American trypanosomiasis NOS

Chagas' disease (chronic) (with):

- NOS
- cardiovascular involvement NEC† (I98.1*)
- myocarditis† (I41.2*)

Trypanosomiasis NOS, in places where Chagas' disease is prevalent

- B57.3 Chagas' disease (chronic) with digestive system involvement
- B57.4 Chagas' disease (chronic) with nervous system involvement
- B57.5 Chagas' disease (chronic) with other organ involvement

B58 Toxoplasmosis

Includes: infection due to *Toxoplasma gondii*

Excludes: congenital toxoplasmosis (P37.1)

B58.0†	Toxoplasma oculopathy Toxoplasma chorioretinitis (H32.0*)
B58.1†	Toxoplasma hepatitis (K77.0*)
B58.2†	Toxoplasma meningoencephalitis (G05.2*)
B58.3†	Pulmonary toxoplasmosis (J17.3*)
B58.8	Toxoplasmosis with other organ involvement Toxoplasma: • myocarditis† (I41.2*) • myositis† (M63.1*)
B58.9	Toxoplasmosis, unspecified
B59†	Pneumocystosis (J17.3*) Pneumonia due to: • Pneumocystis carinii • Pneumocystis jirovecii
B60	Other protozoal diseases, not elsewhere classified <i>Excludes:</i> cryptosporidiosis (A07.2) intestinal microsporidiosis (A07.8) isosporiasis (A07.3)
B60.0	Babesiosis Piroplasmosis
B60.1	Acanthamoebiasis Conjunctivitis due to <i>Acanthamoeba</i> † (H13.1*) Keratoconjunctivitis due to <i>Acanthamoeba</i> † (H19.2*)
B60.2	Naegleriasis Primary amoebic meningoencephalitis† (G05.2*)
B60.8	Other specified protozoal diseases Microsporidiosis
B64	Unspecified protozoal disease

Helminthiases (B65-B83)

B65	Schistosomiasis [bilharziasis] Includes: snail fever
B65.0	Schistosomiasis due to Schistosoma haematobium [urinary schistosomiasis]
B65.1	Schistosomiasis due to Schistosoma mansoni [intestinal schistosomiasis]
B65.2	Schistosomiasis due to Schistosoma japonicum Asiatic schistosomiasis
B65.3	Cercarial dermatitis Swimmer's itch
B65.8	Other schistosomiases Infection due to Schistosoma: • intercalatum • mattheei • mekongi
B65.9	Schistosomiasis, unspecified
B66	Other fluke infections
B66.0	Opisthorchiasis Infection due to: • cat liver fluke • Opisthorchis (felineus) (viverrini)
B66.1	Clonorchiasis Chinese liver fluke disease Infection due to <i>Clonorchis sinensis</i> Oriental liver fluke disease
B66.2	Dicrocoeliasis Infection due to Dicrocoelium dendriticum

Lancet fluke infection

	Infection due to Fasciola: • gigantica
	• hepatica
	• indica
	Sheep liver fluke disease
B66.4	Paragonimiasis
D00.7	Infection due to <i>Paragonimus</i> species
	Lung fluke disease
	Pulmonary distomiasis
B66.5	Fasciolopsiasis
	Infection due to Fasciolopsis buski
	Intestinal distomiasis
B66.8	Other specified fluke infections
	Echinostomiasis
	Heterophyiasis
	Metagonimiasis
	Nanophyetiasis Watsoniasis
	watsomasis
B66.9	Fluke infection, unspecified
B66.9 B67	Fluke infection, unspecified Echinococcosis
	· •
	Echinococcosis
B67	Echinococcosis Includes: hydatidosis
B67.0	Echinococcosis Includes: hydatidosis Echinococcus granulosus infection of liver
B67.0 B67.1	Echinococcus granulosus infection of liver Echinococcus granulosus infection of lung
B67.0 B67.1 B67.2	Echinococcus granulosus infection of liver Echinococcus granulosus infection of lung Echinococcus granulosus infection of bone
B67.0 B67.1 B67.2 B67.3	Echinococcus granulosus infection of liver Echinococcus granulosus infection of lung Echinococcus granulosus infection of bone Echinococcus granulosus infection, other and multiple sites

B67.7 Echinococcus multilocularis infection, unspecified **B67.8** Echinococcosis, unspecified, of liver B67.9 Echinococcosis, other and unspecified Echinococcosis NOS **Taeniasis B68** Excludes: cysticercosis (B69.-) **B68.0** Taenia solium taeniasis Pork tapeworm (infection) B68.1 Taenia saginata taeniasis Beef tapeworm (infection) Infection due to adult tapeworm Taenia saginata B68.9 Taeniasis, unspecified **B69 Cysticercosis Includes:** cysticerciasis infection due to larval form of *Taenia solium* **B69.0** Cysticercosis of central nervous system B69.1 Cysticercosis of eye **B69.8 Cysticercosis of other sites** B69.9 Cysticercosis, unspecified Diphyllobothriasis and sparganosis **B70 B70.0 Diphyllobothriasis** Diphyllobothrium (adult) (latum) (pacificum) infection Fish tapeworm (infection) **Excludes:** larval diphyllobothriasis (B70.1)

B70.1 Sparganosis

Infection due to:

- Sparganum (mansoni) (proliferum)
- Spirometra larvae

Larval diphyllobothriasis

Spirometrosis

B71 Other cestode infections

B71.0 Hymenolepiasis

Dwarf tapeworm (infection) Rat tapeworm (infection)

B71.1 Dipylidiasis

Dog tapeworm (infection)

B71.8 Other specified cestode infections

Coenurosis

B71.9 Cestode infection, unspecified

Tapeworm (infection) NOS

B72 Dracunculiasis

Guinea worm infection

Infection due to Dracunculus medinensis

Onchocerciasis

Onchocerca volvulus infection

Onchocercosis River blindness

B74 Filariasis

Excludes: onchocerciasis (B73)

tropical (pulmonary) eosinophilia NOS (J82)

B74.0 Filariasis due to Wuchereria bancrofti

Bancroftian:

- elephantiasis
- filariasis

B74.1	Filariasis due to Brugia malayi
B74.2	Filariasis due to Brugia timori
B74.3	Loiasis Calabar swelling Eyeworm disease of Africa Loa loa infection
B74.4	 Mansonelliasis Infection due to Mansonella: ozzardi perstans streptocerca
B74.8	Other filariases Dirofilariasis
B74.9	Filariasis, unspecified
B75	Trichinellosis Infection due to <i>Trichinella</i> species Trichiniasis
B76	Hookworm diseases Includes: uncinariasis
B76.0	Ancylostomiasis Infection due to <i>Ancylostoma</i> species
B76.1	Necatoriasis Infection due to <i>Necator americanus</i>
B76.8	Other hookworm diseases
B76.9	Hookworm disease, unspecified Cutaneous larva migrans NOS
B77	Ascariasis Includes: ascaridiasis roundworm infection

B77.0 **Ascariasis with intestinal complications** B77.8 **Ascariasis with other complications** B77.9 Ascariasis, unspecified **B78 Strongyloidiasis** Excludes: trichostrongyliasis (B81.2) **B78.0 Intestinal strongyloidiasis** B78.1 **Cutaneous strongyloidiasis** B78.7 **Disseminated strongyloidiasis** B78.9 Strongyloidiasis, unspecified **Trichuriasis** B79 Trichocephaliasis Whipworm (disease) (infection) **B80 Enterobiasis** Oxyuriasis Pinworm infection Threadworm infection Other intestinal helminthiases, not elsewhere classified **B81 Excludes:** angiostrongyliasis due to Angiostrongylus cantonensis (B83.2) angiostrongyliasis due to *Parastrongylus cantonensis* (B83.2) B81.0 **Anisakiasis** Infection due to Anisakis larvae B81.1 **Intestinal capillariasis** Capillariasis NOS Infection due to Capillaria philippinensis Excludes: hepatic capillariasis (B83.8) B81.2 **Trichostrongyliasis**

B81.3 **Intestinal angiostrongyliasis**

Angiostrongyliasis due to Angiostrongylus costaricensis Angiostrongyliasis due to Parastrongylus costaricensis

B81.4 Mixed intestinal helminthiases

Infection due to intestinal helminths classifiable to more than one of the categories B65.0-B81.3 and B81.8

Mixed helminthiasis NOS

B81.8 Other specified intestinal helminthiases

Infection due to:

- *Oesophagostomum* species [oesophagostomiasis]
- Ternidens deminutus [ternidensiasis]
- Ternidens diminutus [ternidensiasis]

B82 Unspecified intestinal parasitism

B82.0 Intestinal helminthiasis, unspecified

B82.9 Intestinal parasitism, unspecified

Other helminthiases **B83**

Excludes: capillariasis:

- NOS (B81.1)
- intestinal (B81.1)

Visceral larva migrans B83.0

Toxocariasis

B83.1 **Gnathostomiasis**

Wandering swelling

B83.2 Angiostrongyliasis due to Parastrongylus cantonensis

Angiostrongyliasis due to Angiostrongylus cantonensis Eosinophilic meningoencephalitis† (G05.2*)

Excludes: intestinal angiostrongyliasis (B81.3)

B83.3 Syngamiasis

Syngamosis

B83.4 Internal hirudiniasis

Excludes: external hirudiniasis (B88.3)

B83.8 Other specified helminthiases

Acanthocephaliasis Gongylonemiasis Hepatic capillariasis Metastrongyliasis

Thelaziasis

B83.9 Helminthiasis, unspecified

Worms NOS

Excludes: intestinal helminthiasis NOS (B82.0)

Pediculosis, acariasis and other infestations (B85-B89)

Pediculosis and phthiriasis

B85.0 Pediculosis due to *Pediculus humanus capitis*

Head-louse infestation

B85.1 Pediculosis due to *Pediculus humanus corporis*

Body-louse infestation

B85.2 Pediculosis, unspecified

B85.3 Phthiriasis

Infestation by:

- crab-louse
- Phthirus pubis

B85.4 Mixed pediculosis and phthiriasis

Infestation classifiable to more than one of the categories B85.0-B85.3

B86 Scabies

Sarcoptic itch

B87 Myiasis

Includes: infestation by larvae of flies

B87.0 Cutaneous myiasis

Creeping myiasis

B87.1 Wound myiasis

Traumatic myiasis

B87.2 Ocular myiasis

B87.3 Nasopharyngeal myiasis

Laryngeal myiasis

B87.4 Aural myiasis

B87.8 Myiasis of other sites

Genitourinary myiasis Intestinal myiasis

B87.9 Myiasis, unspecified

Other infestations

B88.0 Other acariasis

Acarine dermatitis

Dermatitis due to:

- Demodex species
- Dermanyssus gallinae
- Liponyssoides sanguineus

Trombiculosis

Excludes: scabies (B86)

B88.1 Tungiasis [sandflea infestation]

B88.2 Other arthropod infestations

Scarabiasis

B88.3 External hirudiniasis

Leech infestation NOS

Excludes: internal hirudiniasis (B83.4)

B88.8 Other specified infestations

Ichthyoparasitism due to Vandellia cirrhosa

Linguatulosis Porocephaliasis

B88.9 Infestation, unspecified

Infestation (skin) NOS Infestation by mites NOS Skin parasites NOS

B89 Unspecified parasitic disease

Sequelae of infectious and parasitic diseases (B90-B94)

Note:

Categories B90-B94 are to be used to indicate conditions in categories A00-B89 as the cause of sequelae, which are themselves classified elsewhere. The "sequelae" include conditions specified as such; they also include late effects of diseases classifiable to the above categories if there is evidence that the disease itself is no longer present. For use of these categories, reference should be made to the morbidity coding rules and guidelines in Volume 2 or mortality coding rules and guidelines in Part 2a Instruction Manual (NCHS).

Not to be used for chronic infections. Code current infections to chronic or active infectious disease as appropriate.

Sequelae of tuberculosis

B90.0 Sequelae of central nervous system tuberculosis

B90.1 Sequelae of genitourinary tuberculosis

B90.2	Sequelae of tuberculosis of bones and joints	
B90.8	Sequelae of tuberculosis of other organs	
B90.9	Sequelae of respiratory and unspecified tuberculosis Sequelae of tuberculosis NOS	
B91	Sequelae of poliomyelitis	
B92	Sequelae of leprosy	
B94	Sequelae of other and unspecified infectious and parasitic diseases	
B94.0	Sequelae of trachoma	
B94.1	Sequelae of viral encephalitis	
B94.2	Sequelae of viral hepatitis	
B94.8	Sequelae of other specified infectious and parasitic diseases	
B94.9	Sequelae of unspecified infectious or parasitic disease	
Bacterial, viral and other infectious agents (B95-B97)		
Note:	These categories should never be used in primary coding. They are provided for use as supplementary or additional codes when it is desired to identify the infectious agent(s) in diseases classified elsewhere.	
B95	Streptococcus and staphylococcus as the cause of diseases classified to other chapters	
B95.0	Streptococcus, group A, as the cause of diseases classified to other chapters	
B95.1	Streptococcus, group B, as the cause of diseases classified to other chapters	
B95.2	Streptococcus, group D, as the cause of diseases classified to other chapters	

B95.4 Other streptococcus as the cause of diseases classified to othe B95.5 Unspecified streptococcus as the cause of diseases classified to	_
P05.5 Unspecified strentogogous as the gause of dispasse alassified to	o other chapters
D75.5 Onspectified streptococcus as the cause of diseases classified to	
B95.6 Staphylococcus aureus as the cause of diseases classified to other	her chapters
B95.7 Other staphylococcus as the cause of diseases classified to other	er chapters
B95.8 Unspecified staphylococcus as the cause of diseases classified chapters	to other
Other bacterial agents as the cause of diseases classified to ot	her chapters
B96.0 Mycoplasma pneumoniae [M. pneumoniae] as the cause of disc to other chapters Pleuro-pneumonia-like-organism [PPLO]	eases classified
B96.1 Klebsiella pneumoniae [K. pneumoniae] as the cause of disease other chapters	es classified to
B96.2 Escherichia coli [E. coli] as the cause of diseases classified to o	other chapters
B96.3 Haemophilus influenzae [H. influenzae] as the cause of disease other chapters	es classified to
B96.4 Proteus (mirabilis) (morganii) as the cause of diseases classifie chapters	ed to other
B96.5 Pseudomonas (aeruginosa) (mallei) (pseudomallei) as the caus classified to other chapters	e of diseases
B96.6 Bacillus fragilis [B. fragilis] as the cause of diseases classified chapters	to other
B96.7 Clostridium perfringens [C. perfringens] as the cause of diseas other chapters	ses classified to

B96.8	Other specified bacterial agents as the cause of diseases classified to other chapters
B97	Viral agents as the cause of diseases classified to other chapters
B97.0	Adenovirus as the cause of diseases classified to other chapters
B97.1	Enterovirus as the cause of diseases classified to other chapters Coxsackievirus Echovirus
B97.2	Coronavirus as the cause of diseases classified to other chapters
B97.3	Retrovirus as the cause of diseases classified to other chapters Lentivirus Oncovirus
B97.4	Respiratory syncytial virus as the cause of diseases classified to other chapters
B97.5	Reovirus as the cause of diseases classified to other chapters
B97.6	Parvovirus as the cause of diseases classified to other chapters
B97.7	Papillomavirus as the cause of diseases classified to other chapters
B97.8	Other viral agents as the cause of diseases classified to other chapters
Other inf (B99)	fectious diseases

Other and unspecified infectious diseases

Neoplasms (C00-D48)

This chapter contains the following broad groups of neoplasms:

C00-C97	Malignant ne	onlasms	
	Malignant neoplasms		
C00-C75	Malignant neoplasms, stated or presumed to be primary, of specified sites, except of		
	• •	ematopoietic and related tissue	
	C00-C14	Lip, oral cavity and pharynx	
	C15-C26	Digestive organs	
	C30-C39	Respiratory and intrathoracic organs	
	C40-C41	Bone and articular cartilage	
	C43-C44	Skin	
	C45-C49	Mesothelial and soft tissue	
	C50	Breast	
	C51-C58	Female genital organs	
	C60-C63	Male genital organs	
	C64-C68	Urinary tract	
	C69-C72	Eye, brain and other parts of central nervous	
		system	
	C73-C75	Thyroid and other endocrine glands	
C76-C80	Malignant neoplasms of ill-defined, secondary and unspecified sites		
C81-C96	Malignant n	neoplasms, stated or presumed to be primary, of lymphoid,	
	haematopoietic and related tissue		
C97	Malignant neoplasms of independent (primary) multiple sites		
D00-D09	In situ neoplasms		
D10-D36	Benign neop	lasms	
D37-D48	Neoplasms of uncertain or unknown behaviour [see note, page II-70]		

Notes

1. Primary, ill-defined, secondary and unspecified sites of malignant neoplasms

Categories C76-C80 include malignant neoplasms for which there is no clear indication of the original site of the cancer or the cancer is stated to be "disseminated", "scattered" or "spread" without mention of the primary site. In both cases the primary site is considered to be unknown.

2. Functional activity

All neoplasms are classified in this chapter, whether they are functionally active or not. An additional code from Chapter IV may be used, if desired, to identify functional activity associated with any neoplasm. For example, catecholamine-producing malignant phaeochromocytoma of adrenal gland should be coded to C74 with additional code E27.5; basophil adenoma of pituitary gland with Cushing's syndrome should be coded to D35.2 with additional code E24.0.

3. Morphology

There are a number of major morphological (histological) groups of malignant neoplasms: carcinomas including squamous (cell) and adeno-carcinomas; sarcomas; other soft tissue tumours including mesotheliomas; lymphomas (Hodgkin's and non-Hodgkin's); leukaemia; other specified and site-specific types; and unspecified cancers. Cancer is a generic term and may be used for any of the above groups, although it is rarely applied to the malignant neoplasms of lymphatic, haematopoietic and related tissue. "Carcinoma" is sometimes used incorrectly as a synonym for "cancer".

In Chapter II neoplasms are classified predominantly by site within broad groupings for behaviour. In a few exceptional cases morphology is indicated in the category and subcategory titles.

For those wishing to identify the histological type of neoplasm, comprehensive separate morphology codes are provided on pages Morphology 1-25. These morphology codes are derived from the second edition of International Classification of Diseases for Oncology (ICD-O), which is a dual-axis classification providing independent coding systems for topography and morphology. Morphology codes have six digits: the first four digits identify the histological type; the fifth digit is the behaviour code (malignant primary, malignant secondary (metastatic), in situ, benign, uncertain whether malignant or benign); and the sixth digit is a grading code (differentiation) for solid tumours, and is also used as a special code for lymphomas and leukaemias.

4. Use of subcategories in Chapter II

Attention is drawn to the special use of subcategory .8 in this chapter [see note 5]. Where it has been necessary to provide subcategories for "other", these have generally been designated as subcategory .7.

5. Malignant neoplasms overlapping site boundaries and the use of subcategory .8 (overlapping lesion)

Categories C00-C75 classify primary malignant neoplasms according to their point of origin. Many three-character categories are further divided into named parts or subcategories of the organ in question. A neoplasm that overlaps two or more contiguous sites within a three-character category and whose point of origin cannot be determined should be classified to the subcategory .8 ("overlapping lesion"), unless the combination is specifically indexed elsewhere.

For example, carcinoma of oesophagus and stomach is specifically indexed to C16.0 (cardia), while carcinoma of the tip and ventral surface of the tongue should be assigned to C02.8. On the other hand, carcinoma of the tip of the tongue extending to involve the ventral surface should be coded to C02.1 as the point of origin, the tip, is known. "Over-lapping" implies that the sites involved are contiguous (next to each other). Numerically consecutive subcategories are frequently anatomically contiguous, but this is not invariably so (e.g. bladder C67.-) and the coder may need to consult anatomical texts to determine the topographical relationships.

Sometimes a neoplasm overlaps the boundaries of three-character categories within certain systems. To take care of this the following subcategories have been designated:

C02.8	Overlapping lesion of tongue
C08.8	Overlapping lesion of major salivary glands
C14.8	Overlapping lesion of lip, oral cavity and pharynx
C21.8	Overlapping lesion of rectum, anus and anal canal
C24.8	Overlapping lesion of biliary tract
C26.8	Overlapping lesion of digestive system
C39.8	Overlapping lesion of respiratory and intrathoracic organs
C41.8	Overlapping lesion of bone and articular cartilage
C49.8	Overlapping lesion of connective and soft tissue
C57.8	Overlapping lesion of female genital organs
C63.8	Overlapping lesion of male genital organs
C68.8	Overlapping lesion of urinary organs
C72.8	Overlapping lesion of central nervous system

An example of this is a carcinoma of the stomach and small intestine, which should be coded to C26.8 (Overlapping lesion of digestive system).

6. Malignant neoplasms of ectopic tissue

Malignant neoplasms of ectopic tissue are to be coded to the site mentioned, e.g. ectopic pancreatic malignant neoplasms are coded to pancreas, unspecified (C25.9).

7. Use of the Alphabetical Index in coding neoplasms

In addition to site, morphology and behaviour must also be taken into consideration when coding neoplasms, and reference should always be made first to the Alphabetical Index entry for the morphological description.

The introductory pages of Volume 3 include general instructions about the correct use of the Alphabetical Index. The specific instructions and examples pertaining to neoplasms should be consulted to ensure correct use of the categories and subcategories in Chapter II.

8. Use of the second edition of International Classification of Diseases for Oncology (ICD-O)

For certain morphological types, Chapter II provides a rather restricted topographical classification, or none at all. The topography codes of ICD-O use for all neoplasms essentially the same three- and four-character categories that Chapter II uses for malignant neoplasms (C00-C77, C80), thus providing increased specificity of site for other neoplasms (malignant secondary (metastatic), benign, in situ and uncertain or unknown).

It is therefore recommended that agencies interested in identifying both the site and morphology of tumours, e.g. cancer registries, cancer hospitals, pathology departments and other agencies specializing in cancer, use ICD-O.

Malignant neoplasms

(C00-C97)

Malignant neoplasms of lip, oral cavity and pharynx (C00-C14)

C00

Malignant neoplasm of lip

Excludes: skin of lip (C43.0, C44.0)

C00.0 External upper lip

Upper lip:

- NOS
- lipstick area
- vermilion border

C00.1 External lower lip

Lower lip:

- NOS
- lipstick area
- vermilion border

C00.2 External lip, unspecified

Vermilion border NOS

C00.3 Upper lip, inner aspect

Upper lip:

- buccal aspect
- frenulum
- mucosa
- oral aspect

C00.4 Lower lip, inner aspect

Lower lip:

- buccal aspect
- frenulum
- mucosa
- oral aspect

C00.5 Lip, unspecified, inner aspect

Lip, not specified whether upper or lower:

- buccal aspect
- frenulum
- mucosa
- oral aspect

C00.6 Commissure of lip

C00.8 Overlapping lesion of lip

[See note 5 on page II-2]

C00.9 Lip, unspecified

C01 Malignant neoplasm of base of tongue

Dorsal surface of base of tongue Fixed part of tongue NOS Posterior third of tongue

Malignant neoplasm of other and unspecified parts of tongue

C02.0 Dorsal surface of tongue

Anterior two-thirds of tongue, dorsal surface

Excludes: dorsal surface of base of tongue (C01)

C02.1 Border of tongue

Tip of tongue

C02.2 Ventral surface of tongue

Anterior two-thirds of tongue, ventral surface

Frenulum linguae

C02.3 Anterior two-thirds of tongue, part unspecified

Middle third of tongue NOS Mobile part of tongue NOS

C02.4 Lingual tonsil

Excludes: tonsil NOS (C09.9)

C02.8 Overlapping lesion of tongue

[See note 5 on page II-2]

Malignant neoplasm of tongue whose point of origin cannot be classified to any one

of the categories C01-C02.4

C02.9 Tongue, unspecified

C03 Malignant neoplasm of gum

Includes: alveolar (ridge) mucosa

gingiva

Excludes: malignant odontogenic neoplasms (C41.0-C41.1)

C03.0 Upper gum

C03.1 Lower gum

C03.9 Gum, unspecified

C04 Malignant neoplasm of floor of mouth

C04.0 Anterior floor of mouth

Anterior to the premolar-canine junction

C04.1 Lateral floor of mouth

Overlapping lesion of floor of mouth C04.8 [See note 5 on page II-2] C04.9 Floor of mouth, unspecified Malignant neoplasm of palate C05Hard palate C05.0 C05.1 Soft palate Excludes: nasopharyngeal surface of soft palate (C11.3) C05.2 Uvula C05.8 Overlapping lesion of palate [See note 5 on page II-2] C05.9 Palate, unspecified Roof of mouth Malignant neoplasm of other and unspecified parts of mouth **C06** C06.0 Cheek mucosa Buccal mucosa NOS Internal cheek C06.1 Vestibule of mouth Buccal sulcus (upper)(lower) Labial sulcus (upper)(lower) C06.2 Retromolar area C06.8 Overlapping lesion of other and unspecified parts of mouth [See note 5 on page II-2] C06.9 Mouth, unspecified Minor salivary gland, unspecified site Oral cavity NOS Malignant neoplasm of parotid gland **C07**

C08 Malignant neoplasm of other and unspecified major salivary glands Excludes: malignant neoplasms of specified minor salivary which are classified according to their anatomical location malignant neoplasms of minor salivary glands NOS (C06.9) parotid gland (C07) C08.0 Submandibular gland Submaxillary gland C08.1 **Sublingual gland** C08.8 Overlapping lesion of major salivary glands [See note 5 on page II-2] Malignant neoplasm of major salivary glands whose point of origin cannot be classified to any one of the categories C07-C08.1 C08.9 Major salivary gland, unspecified Salivary gland (major) NOS Malignant neoplasm of tonsil **C09** Excludes: lingual tonsil (C02.4) pharyngeal tonsil (C11.1) Tonsillar fossa C09.0 C09.1 Tonsillar pillar (anterior)(posterior) C09.8 Overlapping lesion of tonsil [See note 5 on page II-2] C09.9 Tonsil, unspecified Tonsil: NOS faucial palatine C10 Malignant neoplasm of oropharynx Excludes: tonsil (C09.-) C10.0 Vallecula

C10.1 Anterior surface of epiglottis

Epiglottis, free border [margin]

Glossoepiglottic fold(s)

Excludes: epiglottis (suprahyoid portion) NOS (C32.1)

C10.2 Lateral wall of oropharynx

C10.3 Posterior wall of oropharynx

C10.4 Branchial cleft

Branchial cyst [site of neoplasm]

C10.8 Overlapping lesion of oropharynx

[See note 5 on page II-2]

Junctional region of oropharynx

C10.9 Oropharynx, unspecified

C11 Malignant neoplasm of nasopharynx

C11.0 Superior wall of nasopharynx

Roof of nasopharynx

C11.1 Posterior wall of nasopharynx

Adenoid

Pharyngeal tonsil

C11.2 Lateral wall of nasopharynx

Fossa of Rosenmüller

Opening of auditory tube

Pharyngeal recess

C11.3 Anterior wall of nasopharynx

Floor of nasopharynx

Nasopharyngeal (anterior) (posterior) surface of soft palate

Posterior margin of nasal:

- choana
- septum

C11.8	Overlapping lesion of nasopharynx [See note 5 on page II-2]
C11.9	Nasopharynx, unspecified Nasopharyngeal wall NOS
C12	Malignant neoplasm of pyriform sinus Pyriform fossa
C13	Malignant neoplasm of hypopharynx Excludes: pyriform sinus (C12)
C13.0	Postcricoid region
C13.1	 Aryepiglottic fold, hypopharyngeal aspect Aryepiglottic fold: NOS marginal zone
	Excludes: aryepiglottic fold, laryngeal aspect (C32.1)
C13.2	Posterior wall of hypopharynx
C13.8	Overlapping lesion of hypopharynx [See note 5 on page II-2]
C13.9	Hypopharynx, unspecified Hypopharyngeal wall NOS
C14	Malignant neoplasm of other and ill-defined sites in the lip, oral cavity and pharynx Excludes: oral cavity NOS (C06.9)
C14.0	Pharynx, unspecified
C14.2	Waldeyer's ring
C14.8	Overlapping lesion of lip, oral cavity and pharynx [See note 5 on page II-2] Malignant neoplasm of lip, oral cavity and pharynx whose point of origin cannot be classified to any one of the categories C00-C14.2

Malignant neoplasms of digestive organs (C15-C26)

C16.2	Body of stomach
C16.1	Fundus of stomach
C16.0	Cardia Cardiac orifice Cardio-oesophageal junction Gastro-oesophageal junction Oesophagus and stomach
C16	Malignant neoplasm of stomach
C15.9	Oesophagus, unspecified
C15.8	Overlapping lesion of oesophagus [See note 5 on page II-2]
C15.5	Lower third of oesophagus
C15.4	Middle third of oesophagus
C15.3	Upper third of oesophagus
C15.2	Abdominal part of oesophagus
C15.1	Thoracic part of oesophagus
C15.0	Cervical part of oesophagus
	Note: 1 Wo alternative subclassifications are given: .02 by anatomical description .35 by thirds This departure from the principle that categories should be mutually exclusive is deliberate, since both forms of terminology are in use but the resulting anatomical divisions are not analogous.
C15	Malignant neoplasm of oesophagus Note: Two alternative subclassifications are given:

C16.3	Pyloric antrum Gastric antrum
C16.4	Pylorus Pyloric canal
C16.5	Lesser curvature of stomach, unspecified Lesser curvature of stomach, not classifiable to C16.1-C16.4
C16.6	Greater curvature of stomach, unspecified Greater curvature of stomach, not classifiable to C16.0-C16.4
C16.8	Overlapping lesion of stomach [See note 5 on page II-2]
C16.9	Stomach, unspecified Gastric cancer NOS
C17	Malignant neoplasm of small intestine
C17.0	Duodenum
C17.1	Jejunum
C17.2	Ileum Excludes: ileocaecal valve (C18.0)
C17.3	Meckel's diverticulum
C17.8	Overlapping lesion of small intestine [See note 5 on page II-2]
C17.9	Small intestine, unspecified
C18	Malignant neoplasm of colon
C18.0	Caecum Heocaecal valve

C18.1	Appendix
C18.2	Ascending colon
C18.3	Hepatic flexure
C18.4	Transverse colon
C18.5	Splenic flexure
C18.6	Descending colon
C18.7	Sigmoid colon Sigmoid (flexure)
	Excludes: rectosigmoid junction (C19)
C18.8	Overlapping lesion of colon [See note 5 on page II-2]
C18.9	Colon, unspecified Large intestine NOS
C19	Malignant neoplasm of rectosigmoid junction Colon with rectum Rectosigmoid (colon)
C20	Malignant neoplasm of rectum Rectal ampulla
C21	Malignant neoplasm of anus and anal canal
C21.0	Anus, unspecified Excludes: anal: • margin (C43.5, C44.5) • skin (C43.5, C44.5) perianal skin (C43.5, C44.5)
C21.1	Anal canal Anal sphincter

C21.2	Cloacogenic zone
C21.8	Overlapping lesion of rectum, anus and anal canal [See note 5 on page II-2] Anorectal junction Anorectum Malignant neoplasm of rectum, anus and anal canal whose point of origin cannot be classified to any one of the categories C20-C21.2
C22	Malignant neoplasm of liver and intrahepatic bile ducts Excludes: biliary tract NOS (C24.9) secondary malignant neoplasm of liver (C78.7)
C22.0	Liver cell carcinoma Hepatocellular carcinoma Hepatoma
C22.1	Intrahepatic bile duct carcinoma Cholangiocarcinoma
C22.2	Hepatoblastoma
C22.3	Angiosarcoma of liver Kupffer cell sarcoma
C22.4	Other sarcomas of liver
C22.7	Other specified carcinomas of liver
C22.9	Liver, unspecified
C23	Malignant neoplasm of gallbladder

C24	Malignant neoplasm of other and unspecified parts of biliary tract <i>Excludes:</i> intrahepatic bile duct (C22.1)
C24.0	Extrahepatic bile duct Biliary duct or passage NOS Common bile duct Cystic duct Hepatic duct
C24.1	Ampulla of Vater
C24.8	Overlapping lesion of biliary tract [See note 5 on page II-2] Malignant neoplasm involving both intrahepatic and extrahepatic bile ducts Malignant neoplasm of biliary tract whose point of origin cannot be classified to any one of the categories C22.0-C24.1
C24.9	Biliary tract, unspecified
C25	Malignant neoplasm of pancreas
C25.0	Head of pancreas
C25.1	Body of pancreas
C25.2	Tail of pancreas
C25.3	Pancreatic duct
C25.4	Endocrine pancreas Islets of Langerhans
C25.7	Other parts of pancreas Neck of pancreas
C25.8	Overlapping lesion of pancreas [See note 5 on page II-2]
C25.9	Pancreas, unspecified

Malignant neoplasm of other and ill-defined digestive organs

Excludes: peritoneum and retroperitoneum (C48.-)

C26.0 Intestinal tract, part unspecified

Intestine NOS

C26.1 Spleen

Excludes: Hodgkin's disease (C81.-)

non-Hodgkin's lymphoma (C82-C85)

C26.8 Overlapping lesion of digestive system

[See note 5 on page II-2]

Malignant neoplasm of digestive organs whose point of origin cannot be classified

to any one of the categories C15-C26.1

Excludes: cardio-oesophageal junction (C16.0)

C26.9 Ill-defined sites within the digestive system

Alimentary canal or tract NOS Gastrointestinal tract NOS

Malignant neoplasms of respiratory and intrathoracic organs (C30-C39)

Includes: middle ear

Excludes: mesothelioma (C45.-)

C30 Malignant neoplasm of nasal cavity and middle ear

C30.0 Nasal cavity

Cartilage of nose Concha, nasal Internal nose Septum of nose Vestibule of nose

Excludes: nasal bone (C41.0)

nose NOS (C76.0) olfactory bulb (C72.2)

posterior margin of nasal septum and choana (C11.3)

skin of nose (C43.3, C44.3)

C30.1 Middle ear

Eustachian tube

Inner ear

Mastoid air cells

Excludes: auricular canal (external) (C43.2, C44.2)

bone of ear (meatus) (C41.0) cartilage of ear (C49.0)

skin of (external) ear (C43.2, C44.2)

Malignant neoplasm of accessory sinuses

C31.0 Maxillary sinus

Antrum (Highmore) (maxillary)

C31.1 Ethmoidal sinus

C31.2 Frontal sinus

C31.3 Sphenoidal sinus

C31.8 Overlapping lesion of accessory sinuses

[See note 5 on page II-2]

C31.9 Accessory sinus, unspecified

C32	Malignant neoplasm of larynx
C32.0	Glottis Intrinsic larynx Vocal cord (true) NOS
C32.1	Supraglottis Aryepiglottic fold, laryngeal aspect Epiglottis (suprahyoid portion) NOS Extrinsic larynx False vocal cord Posterior (laryngeal) surface of epiglottis Ventricular bands
	 Excludes: anterior surface of epiglottis (C10.1) aryepiglottic fold: NOS (C13.1) hypopharyngeal aspect (C13.1) marginal zone (C13.1)
C32.2	Subglottis
C32.3	Laryngeal cartilage
C32.8	Overlapping lesion of larynx [See note 5 on page II-2]
C32.9	Larynx, unspecified
C33	Malignant neoplasm of trachea
C34	Malignant neoplasm of bronchus and lung
C34.0	Main bronchus Carina Hilus (of lung)
C34.1	Upper lobe, bronchus or lung
C34.2	Middle lobe, bronchus or lung

C34.3	Lower lobe, bronchus or lung	
C34.8	Overlapping lesion of bronchus and lung [See note 5 on page II-2]	
C34.9	Bronchus or lung, unspecified	
C37	Malignant neoplasm of thymus	
C38	Malignant neoplasm of heart, mediastinum and pleura <i>Excludes:</i> mesothelioma (C45)	
C38.0	Heart Pericardium	
	Excludes: great vessels (C49.3)	
C38.1	Anterior mediastinum	
C38.2	Posterior mediastinum	
C38.3	Mediastinum, part unspecified	
C38.4	Pleura	
C38.8	Overlapping lesion of heart, mediastinum and pleura [See note 5 on page II-2]	

Malignant neoplasm of other and ill-defined sites in the respiratory system and intrathoracic organs

Excludes: intrathoracic NOS (C76.1) thoracic NOS (C76.1)

C39.0 Upper respiratory tract, part unspecified

C39.8 Overlapping lesion of respiratory and intrathoracic organs

[See note 5 on page II-2]

Malignant neoplasm of respiratory and intrathoracic organs whose point of origin

cannot be classified to any one of the categories C30-C39.0

C39.9 Ill-defined sites within the respiratory system

Respiratory tract NOS

Malignant neoplasms of bone and articular cartilage (C40-C41)

Excludes: bone marrow NOS (C96.7)

synovia (C49.-)

C40 Malignant neoplasm of bone and articular cartilage of limbs

C40.0 Scapula and long bones of upper limb

C40.1 Short bones of upper limb

C40.2 Long bones of lower limb

C40.3 Short bones of lower limb

C40.8 Overlapping lesion of bone and articular cartilage of limbs

[See note 5 on page II-2]

C40.9 Bone and articular cartilage of limb, unspecified

C41

Malignant neoplasm of bone and articular cartilage of other and unspecified sites

Excludes: bones of limbs (C40.-)

cartilage of:

- ear (C49.0)
- larynx (C32.3)
- limbs (C40.-)
- nose (C30.0)

C41.0 Bones of skull and face

Maxilla (superior)

Orbital bone

Excludes: carcinoma, any type except intraosseous or odontogenic of:

- maxillary sinus (C31.0)
- upper jaw (C03.0) jaw bone (lower) (C41.1)

C41.1 Mandible

Lower jaw bone

Excludes: carcinoma, any type except intraosseous or odontogenic of:

- jaw NOS (C03.9)
 - lower (C03.1)

upper jaw bone (C41.0)

C41.2 Vertebral column

Excludes: sacrum and coccyx (C41.4)

C41.3 Ribs, sternum and clavicle

C41.4 Pelvic bones, sacrum and coccyx

C41.8 Overlapping lesion of bone and articular cartilage

[See note 5 on page II-2]

Malignant neoplasm of bone and articular cartilage whose point of origin cannot be classified to any one of the categories C40-C41.4

C41.9 Bone and articular cartilage, unspecified

$\begin{tabular}{ll} Melanoma and other malignant neoplasms of skin \\ (C43-C44) \end{tabular}$

C43	Malignant melanoma of skin <i>Includes:</i> morphology codes M872-M879 with behaviour code /3	
	Excludes: malignant melanoma of skin of genital organs (C51-C52, C60, C63)	
C43.0	Malignant melanoma of lip Excludes: vermilion border of lip (C00.0-C00.2)	
C43.1	Malignant melanoma of eyelid, including canthus	
C43.2	Malignant melanoma of ear and external auricular canal	
C43.3	Malignant melanoma of other and unspecified parts of face	
C43.4	Malignant melanoma of scalp and neck	
C43.5	Malignant melanoma of trunk Anal: • margin • skin Perianal skin Skin of breast	
	Excludes: anus NOS (C21.0)	
C43.6	Malignant melanoma of upper limb, including shoulder	
C43.7	Malignant melanoma of lower limb, including hip	
C43.8	Overlapping malignant melanoma of skin [See note 5 on page II-2]	
C43.9	Malignant melanoma of skin, unspecified Melanoma (malignant) NOS	

C44	Other malignant neoplasms of skin Includes: malignant neoplasm of: • sebaceous glands • sweat glands
	Excludes: Kaposi's sarcoma (C46) malignant melanoma of skin (C43) skin of genital organs (C51-C52, C60, C63)
C44.0	Skin of lip Basal cell carcinoma of lip
	Excludes: malignant neoplasm of lip (C00)
C44.1	Skin of eyelid, including canthus <i>Excludes:</i> connective tissue of eyelid (C49.0)
C44.2	Skin of ear and external auricular canal <i>Excludes:</i> connective tissue of ear (C49.0)
C44.3	Skin of other and unspecified parts of face
C44.4	Skin of scalp and neck
C44.5	Skin of trunk Anal: • margin • skin Perianal skin Skin of breast
	Excludes: anus NOS (C21.0)
C44.6	Skin of upper limb, including shoulder
C44.7	Skin of lower limb, including hip
C44.8	Overlapping lesion of skin [See note 5 on page II-2]
C44.9	Malignant neoplasm of skin, unspecified

$\begin{tabular}{ll} Malignant neoplasms of mesothelial and soft tissue \\ (C45-C49) \end{tabular}$

C45	Mesothelioma <i>Includes:</i> morphology code M905 with behaviour code /3	
C45.0	Mesothelioma of pleura Excludes: other malignant neoplasms of pleura (C38.4)	
C45.1	Mesothelioma of peritoneum Mesentery Mesocolon Omentum Peritoneum (parietal) (pelvic)	
	Excludes: other malignant neoplasms of peritoneum (C48)	
C45.2	Mesothelioma of pericardium Excludes: other malignant neoplasms of pericardium (C38.0)	
C45.7	Mesothelioma of other sites	
C45.9	Mesothelioma, unspecified	
C46	Kaposi's sarcoma <i>Includes:</i> morphology code M9140 with behaviour code /3	
C46.0	Kaposi's sarcoma of skin	
C46.1	Kaposi's sarcoma of soft tissue	
C46.2	Kaposi's sarcoma of palate	
C46.3	Kaposi's sarcoma of lymph nodes	
C46.7	Kaposi's sarcoma of other sites	
C46.8	Kaposi's sarcoma of multiple organs	
C46.9	Kaposi's sarcoma, unspecified	

C47	Malignant neoplasm of peripheral nerves and autonomic nervous system <i>Includes:</i> sympathetic and parasympathetic nerves and ganglia	
C47.0	Peripheral nerves of head, face and neck <i>Excludes:</i> peripheral nerves of orbit (C69.6)	
C47.1	Peripheral nerves of upper limb, including shoulder	
C47.2	Peripheral nerves of lower limb, including hip	
C47.3	Peripheral nerves of thorax	
C47.4	Peripheral nerves of abdomen	
C47.5	Peripheral nerves of pelvis	
C47.6	Peripheral nerves of trunk, unspecified	
C47.8	Overlapping lesion of peripheral nerves and autonomic nervous system [See note 5 on page II-2]	
C47.9	Peripheral nerves and autonomic nervous system, unspecified	
C48	Malignant neoplasm of retroperitoneum and peritoneum Excludes: Kaposi's sarcoma (C46.1) mesothelioma (C45)	
C48.0	Retroperitoneum	
C48.1	Specified parts of peritoneum Mesentery Mesocolon Omentum Peritoneum: • parietal • pelvic	
C48.2	Peritoneum, unspecified	
C48.8	Overlapping lesion of retroperitoneum and peritoneum [See note 5 on page II-2]	

C49

Malignant neoplasm of other connective and soft tissue

Includes: blood vessel

bursa cartilage fascia fat

ligament, except uterine

lymphatic vessel

muscle synovia

tendon (sheath)

Excludes: cartilage (of):

- articular (C40-C41)
- larynx (C32.3)
- nose (C30.0)

connective tissue of breast (C50.-)

Kaposi's sarcoma (C46.-) mesothelioma (C45.-)

peripheral nerves and autonomic nervous system (C47.-)

peritoneum (C48.-) retroperitoneum (C48.0)

C49.0 Connective and soft tissue of head, face and neck

Connective tissue of:

- ear
- eyelid

Excludes: connective tissue of orbit (C69.6)

C49.1 Connective and soft tissue of upper limb, including shoulder

C49.2 Connective and soft tissue of lower limb, including hip

C49.3 Connective and soft tissue of thorax

Axilla

Diaphragm Great vessels

Excludes: breast (C50.-)

heart (C38.0)

mediastinum (C38.1-C38.3)

thymus (C37)

C49.4 Connective and soft tissue of abdomen

Abdominal wall Hypochondrium

C49.5 Connective and soft tissue of pelvis

Buttock Groin Perineum

C49.6 Connective and soft tissue of trunk, unspecified

Back NOS

C49.8 Overlapping lesion of connective and soft tissue

[See note 5 on page II-2]

Malignant neoplasm of connective and soft tissue whose point of origin cannot be classified to any one of the categories C47-C49.6

C49.9 Connective and soft tissue, unspecified

Malignant neoplasm of breast

(C50)

C50	Malignant neoplasm of breast <i>Includes:</i> connective tissue of breast
	Excludes: skin of breast (C43.5, C44.5)
C50.0	Nipple and areola
C50.1	Central portion of breast
C50.2	Upper-inner quadrant of breast
C50.3	Lower-inner quadrant of breast
C50.4	Upper-outer quadrant of breast
C50.5	Lower-outer quadrant of breast
C50.6	Axillary tail of breast
C50.8	Overlapping lesion of breast [See note 5 on page II-2]
C50.9	Breast, unspecified

Malignant neoplasms of female genital organs (C51-C58)

Includes: skin of female genital organs

C51 Malignant neoplasm of vulva

C51.0 Labium majus

Bartholin's [greater vestibular] gland

C51.1 Labium minus

C51.2	Clitoris
C51.8	Overlapping lesion of vulva [See note 5 on page II-2]
C51.9	Vulva, unspecified External female genitalia NOS Pudendum
C52	Malignant neoplasm of vagina
C53	Malignant neoplasm of cervix uteri
C53.0	Endocervix
C53.1	Exocervix
C53.8	Overlapping lesion of cervix uteri [See note 5 on page II-2]
C53.9	Cervix uteri, unspecified
C54	Malignant neoplasm of corpus uteri
C54.0	Isthmus uteri Lower uterine segment
C54.1	Endometrium
C54.2	Myometrium
C54.3	Fundus uteri
C54.8	Overlapping lesion of corpus uteri [See note 5 on page II-2]
C54.9	Corpus uteri, unspecified
C55	Malignant neoplasm of uterus, part unspecified

C56 Malignant neoplasm of ovary Malignant neoplasm of other and unspecified female genital organs C57.0 Fallopian tube Oviduct Uterine tube C57.1 **Broad ligament** C57.2 **Round ligament** Parametrium C57.3 Uterine ligament NOS C57.4 Uterine adnexa, unspecified C57.7 Other specified female genital organs Wolffian body or duct C57.8 Overlapping lesion of female genital organs [See note 5 on page II-2] Malignant neoplasm of female genital organs whose point of origin cannot be classified to any one of the categories C51-C57.7, C58 Tubo-ovarian Utero-ovarian C57.9 Female genital organ, unspecified Female genitourinary tract NOS Malignant neoplasm of placenta C58 Choriocarcinoma NOS Chorionepithelioma NOS

Excludes: chorioadenoma (destruens) (D39.2) hydatidiform mole:

- NOS (O01.9)
- invasive (D39.2)
- malignant (D39.2)

Malignant neoplasms of male genital organs (C60-C63)

Includes: skin of male genital organs

Foreskin

C60 Malignant neoplasm of penis
C60.0 Prepuce

C60.1 Glans penis

C60.2 Body of penis
Corpus cavernosum

C60.8 Overlapping lesion of penis [See note 5 on page II-2]

C60.9 Penis, unspecified Skin of penis NOS

C61 Malignant neoplasm of prostate

C62 Malignant neoplasm of testis

C62.0 Undescended testis

Ectopic testis [site of neoplasm] Retained testis [site of neoplasm]

C62.1 Descended testis

Scrotal testis

C62.9 Testis, unspecified

C63 Malignant neoplasm of other and unspecified male genital organs C63.0 **Epididymis** C63.1 Spermatic cord C63.2 **Scrotum** Skin of scrotum C63.7 Other specified male genital organs Seminal vesicle Tunica vaginalis C63.8 Overlapping lesion of male genital organs [See note 5 on page II-2] Malignant neoplasm of male genital organs whose point of origin cannot be

classified to any one of the categories C60-C63.7

C63.9 Male genital organ, unspecified

Male genitourinary tract NOS

Malignant neoplasms of urinary tract

(C64-C68)

Malignant neoplasm of kidney, except renal pelvis

Excludes: renal:

- calyces (C65)
- pelvis (C65)
- C65 Malignant neoplasm of renal pelvis

Pelviureteric junction

Renal calyces

C66 Malignant neoplasm of ureter

Excludes: ureteric orifice of bladder (C67.6)

C67	Malignant neoplasm of bladder
C67.0	Trigone of bladder
C67.1	Dome of bladder
C67.2	Lateral wall of bladder
C67.3	Anterior wall of bladder
C67.4	Posterior wall of bladder
C67.5	Bladder neck Internal urethral orifice
C67.6	Ureteric orifice
C67.7	Urachus
C67.8	Overlapping lesion of bladder [See note 5 on page II-2]
C67.9	Bladder, unspecified
C68	Malignant neoplasm of other and unspecified urinary organs Excludes: genitourinary tract NOS: • female (C57.9) • male (C63.9)
C68.0	Urethra Excludes: urethral orifice of bladder (C67.5)
C68.1	Paraurethral gland
C68.8	Overlapping lesion of urinary organs [See note 5 on page II-2]
	Malignant neoplasm of urinary organs whose point of origin cannot be classified to any one of the categories C64-C68.1

C68.9 Urinary organ, unspecified

Urinary system NOS

Malignant neoplasms of eye, brain and other parts of central nervous system (C69-C72)

Malignant neoplasm of eye and adnexa

Excludes: connective tissue of eyelid (C49.0)

eyelid (skin) (C43.1, C44.1)

optic nerve (C72.3)

C69.0 Conjunctiva

C69.1 Cornea

C69.2 Retina

C69.3 Choroid

C69.4 Ciliary body

Eyeball

C69.5 Lacrimal gland and duct

Lacrimal sac

Nasolacrimal duct

C69.6 Orbit

Connective tissue of orbit

Extraocular muscle

Peripheral nerves of orbit

Retrobulbar tissue

Retro-ocular tissue

Excludes: orbital bone (C41.0)

C69.8 Overlapping lesion of eye and adnexa

[See note 5 on page II-2]

C69.9 Eye, unspecified

C70	Malignant neoplasm of meninges
C70.0	Cerebral meninges
C70.1	Spinal meninges
C70.9	Meninges, unspecified
C71	Malignant neoplasm of brain Excludes: cranial nerves (C72.2-C72.5) retrobulbar tissue (C69.6)
C71.0	Cerebrum, except lobes and ventricles Supratentorial NOS
C71.1	Frontal lobe
C71.2	Temporal lobe
C71.3	Parietal lobe
C71.4	Occipital lobe
C71.5	Cerebral ventricle Excludes: fourth ventricle (C71.7)
C71.6	Cerebellum
C71.7	Brain stem Fourth ventricle Infratentorial NOS
C71.8	Overlapping lesion of brain [See note 5 on page II-2]
C71.9	Brain, unspecified

Malignant neoplasm of spinal cord, cranial nerves and other parts of central C72 nervous system Excludes: meninges (C70.-) peripheral nerves and autonomic nervous system (C47.-) C72.0 Spinal cord C72.1 Cauda equina C72.2 Olfactory nerve Olfactory bulb C72.3 **Optic nerve** C72.4 **Acoustic nerve** C72.5 Other and unspecified cranial nerves Cranial nerve NOS C72.8 Overlapping lesion of brain and other parts of central nervous system [See note 5 on page II-2] Malignant neoplasm of brain and other parts of central nervous system whose point of origin cannot be classified to any one of the categories C70-C72.5 C72.9 Central nervous system, unspecified Nervous system NOS

Malignant neoplasms of thyroid and other endocrine glands (C73-C75)

C73	Malignant neoplasm of thyroid gland
C74	Malignant neoplasm of adrenal gland
C74.0	Cortex of adrenal gland
C74.1	Medulla of adrenal gland
C74.9	Adrenal gland, unspecified

L /5

Malignant neoplasm of other endocrine glands and related structures

Excludes: adrenal gland (C74.-)

endocrine pancreas (C25.4)

ovary (C56) testis (C62.-) thymus (C37)

thyroid gland (C73)

C75.0 Parathyroid gland

C75.1 Pituitary gland

C75.2 Craniopharyngeal duct

C75.3 Pineal gland

C75.4 Carotid body

C75.5 Aortic body and other paraganglia

C75.8 Pluriglandular involvement, unspecified

Note: If the sites of multiple involvement are known, they should be coded

separately.

C75.9 Endocrine gland, unspecified

Malignant neoplasms of ill-defined, secondary and unspecified sites (C76-C80)



Malignant neoplasm of other and ill-defined sites

Excludes: malignant neoplasm of:

- genitourinary tract NOS:
 - female (C57.9)
 - male (C63.9)
- lymphoid, haematopoietic and related tissue (C81-C96)
- unspecified site (C80)

C76.0 Head, face and neck

Cheek NOS

Nose

C76.1	Thorax Axilla NOS Intrathoracic NOS Thoracic NOS
C76.2	Abdomen
C76.3	Pelvis Groin NOS Sites overlapping systems within the pelvis, such as: • rectovaginal (septum) • rectovesical (septum)
C76.4	Upper limb
C76.5	Lower limb
C76.7	Other ill-defined sites
C76.8	Overlapping lesion of other and ill-defined sites [See note 5 on page II-2]
C77	Secondary and unspecified malignant neoplasm of lymph nodes <i>Excludes:</i> malignant neoplasm of lymph nodes, specified as primary (C81-C87, C96)
C77.0	Lymph nodes of head, face and neck Supraclavicular lymph nodes
C77.1	Intrathoracic lymph nodes
C77.2	Intra-abdominal lymph nodes
C77.3	Axillary and upper limb lymph nodes Pectoral lymph nodes
C77.4	Inguinal and lower limb lymph nodes
C77.5	Intrapelvic lymph nodes

C77.8	Lymph nodes of multiple regions
C77.9	Lymph node, unspecified
C78	Secondary malignant neoplasm of respiratory and digestive organs
C78.0	Secondary malignant neoplasm of lung
C78.1	Secondary malignant neoplasm of mediastinum
C78.2	Secondary malignant neoplasm of pleura Malignant pleural effusion NOS
C78.3	Secondary malignant neoplasm of other and unspecified respiratory organs
C78.4	Secondary malignant neoplasm of small intestine
C78.5	Secondary malignant neoplasm of large intestine and rectum
C78.6	Secondary malignant neoplasm of retroperitoneum and peritoneum Malignant ascites NOS
C78.7	Secondary malignant neoplasm of liver
C78.8	Secondary malignant neoplasm of other and unspecified digestive organs
C79	Secondary malignant neoplasm of other sites
C79.0	Secondary malignant neoplasm of kidney and renal pelvis
C79.1	Secondary malignant neoplasm of bladder and other and unspecified urinary organs
C79.2	Secondary malignant neoplasm of skin
C79.3	Secondary malignant neoplasm of brain and cerebral meninges
C79.4	Secondary malignant neoplasm of other and unspecified parts of nervous system
C79.5	Secondary malignant neoplasm of bone and bone marrow

C79.6 Secondary malignant neoplasm of ovary

C79.7 Secondary malignant neoplasm of adrenal gland

C79.8 Secondary malignant neoplasm of other specified sites

C80 Malignant neoplasm without specification of site

Cancer Carcinoma Carcinomatosis Generalized:

unspecified site (primary) (secondary)

cancer

malignancy

Malignancy

Multiple cancer

Malignant cachexia

Primary site unknown

Malignant neoplasms of lymphoid, haematopoietic and related tissue (C81-C96)

Note: The terms used in categories C82-C85 for non-Hodgkin's lymphomas are those of the

Working Formulation, which attempted to find common ground among several major classification schemes. The terms used in these schemes are not given in the Tabular List but appear in the Alphabetical Index; exact equivalence with the terms appearing

in the Tabular List is not always possible.

Includes: morphology codes M959-M994 with behaviour code /3

Excludes: secondary and unspecified neoplasm of lymph nodes (C77.-)

C81 Hodgkin's disease

Includes: morphology codes M965-M966 with behaviour code /3

C81.0 Lymphocytic predominance

Lymphocytic-histiocytic predominance

C81.1 Nodular sclerosis

C81.2	Mixed cellularity
C81.3	Lymphocytic depletion
C81.7	Other Hodgkin's disease
C81.9	Hodgkin's disease, unspecified
C82	Follicular [nodular] non-Hodgkin's lymphoma Includes: follicular non-Hodgkin's lymphoma with or without diffuse areas morphology code M969 with behaviour code /3
C82.0	Small cleaved cell, follicular
C82.1	Mixed small cleaved and large cell, follicular
C82.2	Large cell, follicular
C82.7	Other types of follicular non-Hodgkin's lymphoma
C82.9	Follicular non-Hodgkin's lymphoma, unspecified Nodular non-Hodgkin's lymphoma NOS
C83	Diffuse non-Hodgkin's lymphoma <i>Includes:</i> morphology codes M9593, M9595, M967-M968 with behaviour code /3
C83.0	Small cell (diffuse)
C83.1	Small cleaved cell (diffuse)
C83.2	Mixed small and large cell (diffuse)
C83.3	Large cell (diffuse) Reticulum cell sarcoma
C83.4	Immunoblastic (diffuse)
C83.5	Lymphoblastic (diffuse)
C83.6	Undifferentiated (diffuse)

C83.7	Burkitt's tumour
C83.8	Other types of diffuse non-Hodgkin's lymphoma
C83.9	Diffuse non-Hodgkin's lymphoma, unspecified
C84	Peripheral and cutaneous T-cell lymphomas Includes: morphology code M970 with behaviour code /3
C84.0	Mycosis fungoides
C84.1	Sézary's disease
C84.2	T-zone lymphoma
C84.3	Lymphoepithelioid lymphoma Lennert's lymphoma
C84.4	Peripheral T-cell lymphoma
C84.5	Other and unspecified T-cell lymphomas Note: If T-cell lineage or involvement is mentioned in conjunction with a specific lymphoma, code to the more specific description.
C85	Other and unspecified types of non-Hodgkin's lymphoma Includes: morphology codes M9590-M9592, M9594, M971 with behaviour code /3
C85.0	Lymphosarcoma
C85.1	B-cell lymphoma, unspecifiedNote: If B-cell lineage or involvement is mentioned in conjunction with a specific lymphoma, code to the more specific description.
C85.7	Other specified types of non-Hodgkin's lymphoma Malignant: • reticuloendotheliosis • reticulosis Microglioma

C85.9 Non-Hodgkin's lymphoma, unspecified type Lymphoma NOS Malignant lymphoma NOS Non-Hodgkin's lymphoma NOS Malignant immunoproliferative diseases **C88** *Includes:* morphology code M976 with behaviour code /3 C88.0 Waldenström's macroglobulinaemia C88.1 Alpha heavy chain disease C88.2 Gamma heavy chain disease Franklin's disease C88.3 Immunoproliferative small intestinal disease Mediterranean disease C88.7 Other malignant immunoproliferative diseases C88.9 Malignant immunoproliferative disease, unspecified Immunoproliferative disease NOS Multiple myeloma and malignant plasma cell neoplasms C90 *Includes:* morphology codes M973, M9830 with behaviour code /3 C90.0 Multiple myeloma Kahler's disease Myelomatosis Excludes: solitary myeloma (C90.2) C90.1 Plasma cell leukaemia C90.2 Plasmacytoma, extramedullary Malignant plasma cell tumour NOS Plasmacytoma NOS Solitary myeloma

C91	Lymphoid leukaemia <i>Includes:</i> morphology codes M982, M9940-M9941 with behaviour code /3
C91.0	Acute lymphoblastic leukaemia Excludes: acute exacerbation of chronic lymphocytic leukaemia (C91.1)
C91.1	Chronic lymphocytic leukaemia
C91.2	Subacute lymphocytic leukaemia
C91.3	Prolymphocytic leukaemia
C91.4	Hairy-cell leukaemia Leukaemic reticuloendotheliosis
C91.5	Adult T-cell leukaemia
C91.7	Other lymphoid leukaemia
C91.9	Lymphoid leukaemia, unspecified
C92	Myeloid leukaemia Includes: leukaemia: • granulocytic • myelogenous morphology codes M986-M988, M9930 with behaviour code /3
C92.0	Acute myeloid leukaemia Excludes: acute exacerbation of chronic myeloid leukaemia (C92.1)
C92.1	Chronic myeloid leukaemia
C92.2	Subacute myeloid leukaemia
C92.3	Myeloid sarcoma Chloroma Granulocytic sarcoma
C92.4	Acute promyelocytic leukaemia

C92.5	Acute myelomonocytic leukaemia
C92.7	Other myeloid leukaemia
C92.9	Myeloid leukaemia, unspecified
C93	Monocytic leukaemia Includes: monocytoid leukaemia morphology code M989 with behaviour code /3
C93.0	Acute monocytic leukaemia Excludes: acute exacerbation of chronic monocytic leukaemia (C93.1)
C93.1	Chronic monocytic leukaemia
C93.2	Subacute monocytic leukaemia
C93.7	Other monocytic leukaemia
C93.9	Monocytic leukaemia, unspecified
C94	Other leukaemias of specified cell type Includes: morphology codes M984, M9850, M9900, M9910, M9931-M9932 with behaviour code /3
	Excludes: leukaemic reticuloendotheliosis (C91.4) plasma cell leukaemia (C90.1)
C94.0	Acute erythraemia and erythroleukaemia Acute erythraemic myelosis Di Guglielmo's disease
C94.1	Chronic erythraemia Heilmeyer-Schöner disease
C94.2	Acute megakaryoblastic leukaemia Leukaemia: • megakaryoblastic (acute) • megakaryocytic (acute)

C94.3	Mast cell leukaemia
C94.4	Acute panmyelosis
C94.5	Acute myelofibrosis
C94.7	Other specified leukaemias Lymphosarcoma cell leukaemia
C95	Leukaemia of unspecified cell type Includes: morphology code M980 with behaviour code /3
C95.0	Acute leukaemia of unspecified cell type Blast cell leukaemia Stem cell leukaemia
	Excludes: acute exacerbation of unspecified chronic leukaemia (C95.1)
C95.1	Chronic leukaemia of unspecified cell type
C95.2	Subacute leukaemia of unspecified cell type
C95.7	Other leukaemia of unspecified cell type
C95.9	Leukaemia, unspecified
C96	Other and unspecified malignant neoplasms of lymphoid, haematopoietic and related tissue Includes: morphology codes M972, M974 with behaviour code /3
C96.0	Letterer-Siwe disease Nonlipid: • reticuloendotheliosis • reticulosis
C96.1	Malignant histiocytosis Histiocytic medullary reticulosis

C96.2 Malignant mast cell tumour

Malignant:

- mastocytoma
- mastocytosis

Mast cell sarcoma

Excludes: mast cell leukaemia (C94.3)

mastocytosis (cutaneous) (Q82.2)

C96.3 True histiocytic lymphoma

C96.7 Other specified malignant neoplasms of lymphoid, haematopoietic and related

tissue

C96.9 Malignant neoplasm of lymphoid, haematopoietic and related tissue, unspecified

Malignant neoplasms of independent (primary) multiple sites (C97)

C97

Malignant neoplasms of independent (primary) multiple sites

Note: For use of this category, reference should be made to the mortality coding

rules and guidelines in Part 2a Instruction Manual (NCHS).

In situ neoplasms (D00-D09)

Note:

Many in situ neoplasms are regarded as being located within a continuum of morphological change between dysplasia and invasive cancer. For example, for cervical intraepithelial neoplasia (CIN) three grades are recognized, the third of which (CIN III) includes both severe dysplasia and carcinoma in situ. This system of grading has been extended to other organs, such as vulva and vagina. Descriptions of grade III intraepithelial neoplasia, with or without mention of severe dysplasia, are assigned to this section; grades I and II are classified as dysplasia of the organ system involved and should be coded to the relevant body system chapter.

Includes: Bowen's disease

erythroplasia

morphology codes with behaviour code /2

Queyrat's erythroplasia

D00

Carcinoma in situ of oral cavity, oesophagus and stomach

Excludes: melanoma in situ (D03.-)

D00.0 Lip, oral cavity and pharynx

Aryepiglottic fold:

- NOS
- hypopharyngeal aspect
- marginal zone

Vermilion border of lip

Excludes: aryepiglottic fold, laryngeal aspect (D02.0)

- epiglottis:
- NOS (D02.0)
- suprahyoid portion (D02.0) skin of lip (D03.0, D04.0)

D00.1 Oesophagus

D00.2 Stomach

D01 Carcinoma in situ of other and unspecified digestive organs

Excludes: melanoma in situ (D03.-)

D01.0 Colon

Excludes: rectosigmoid junction (D01.1)

D01.1 Rectosigmoid junction

D01.2 Rectum

D01.3 Anus and anal canal

Excludes: anal:

• margin (D03.5, D04.5)

• skin (D03.5, D04.5)

perianal skin (D03.5, D04.5)

D01.4 Other and unspecified parts of intestine

Excludes: ampulla of Vater (D01.5)

D01.5 Liver, gallbladder and bile ducts

Ampulla of Vater

D01.7 Other specified digestive organs

Pancreas

D01.9 Digestive organ, unspecified

D02 Carcinoma in situ of middle ear and respiratory system

Excludes: melanoma in situ (D03.-)

D02.0 Larynx

Aryepiglottic fold, laryngeal aspect Epiglottis (suprahyoid portion) *Excludes:* aryepiglottic fold:

• NOS (D00.0)

• hypopharyngeal aspect (D00.0)

• marginal zone (D00.0)

D02.1 Trachea

D02.2 Bronchus and lung

D02.3	Other parts of respiratory system Accessory sinuses Middle ear Nasal cavities
	Excludes: ear (external)(skin) (D03.2, D04.2) nose: • NOS (D09.7) • skin (D03.3, D04.3)
D02.4	Respiratory system, unspecified
D03	Melanoma in situ <i>Includes:</i> morphology codes M872-M879 with behaviour code /2
D03.0	Melanoma in situ of lip
D03.1	Melanoma in situ of eyelid, including canthus
D03.2	Melanoma in situ of ear and external auricular canal
D03.3	Melanoma in situ of other and unspecified parts of face
D03.4	Melanoma in situ of scalp and neck
D03.5	Melanoma in situ of trunk Anal: • margin • skin Breast (skin)(soft tissue) Perianal skin
D03.6	Melanoma in situ of upper limb, including shoulder
D03.7	Melanoma in situ of lower limb, including hip
D03.8	Melanoma in situ of other sites
D03.9	Melanoma in situ, unspecified

Carcinoma in situ of skin D04Excludes: erythroplasia of Queyrat (penis) NOS (D07.4) melanoma in situ (D03.-) **D04.0** Skin of lip **Excludes:** vermilion border of lip (D00.0) D04.1 Skin of eyelid, including canthus D04.2 Skin of ear and external auricular canal D04.3 Skin of other and unspecified parts of face D04.4 Skin of scalp and neck D04.5 Skin of trunk Anal: • margin • skin Perianal skin Skin of breast Excludes: anus NOS (D01.3) skin of genital organs (D07.-) **D04.6** Skin of upper limb, including shoulder **D04.7** Skin of lower limb, including hip Skin of other sites **D04.8** Skin, unspecified D04.9 Carcinoma in situ of breast D05Excludes: carcinoma in situ of skin of breast (D04.5) melanoma in situ of breast (skin) (D03.5) D05.0 Lobular carcinoma in situ D05.1 Intraductal carcinoma in situ

D05.7 Other carcinoma in situ of breast

D05.9 Carcinoma in situ of breast, unspecified

D06 Carcinoma in situ of cervix uteri

Includes: cervical intraepithelial neoplasia [CIN], grade III, with or without

mention of severe dysplasia

Excludes: melanoma in situ of cervix (D03.5)

severe dysplasia of cervix NOS (N87.2)

D06.0 Endocervix

D06.1 Exocervix

D06.7 Other parts of cervix

D06.9 Cervix, unspecified

D07 Carcinoma in situ of other and unspecified genital organs

Excludes: melanoma in situ (D03.5)

D07.0 Endometrium

D07.1 Vulva

Vulvar intraepithelial neoplasia [VIN], grade III, with or without mention of severe dysplasia

Excludes: severe dysplasia of vulva NOS (N90.2)

D07.2 Vagina

Vaginal intraepithelial neoplasia [VAIN], grade III, with or without mention of severe dysplasia

Excludes: severe dysplasia of vagina NOS (N89.2)

D07.3 Other and unspecified female genital organs

D07.4 Penis

Erythroplasia of Queyrat NOS

D07.5 Prostate

D07.6 Other and unspecified male genital organs

D09 Carcinoma in situ of other and unspecified sites

Excludes: melanoma in situ (D03.-)

D09.0 Bladder

D09.1 Other and unspecified urinary organs

D09.2 Eye

Excludes: skin of eyelid (D04.1)

D09.3 Thyroid and other endocrine glands

Excludes: endocrine pancreas (D01.7)

ovary (D07.3) testis (D07.6)

D09.7 Carcinoma in situ of other specified sites

D09.9 Carcinoma in situ, unspecified

Benign neoplasms

(D10-D36)

Includes: morphology codes with behaviour code /0

D10 Benign neoplasm of mouth and pharynx

D10.0 Lip

Lip (frenulum) (inner aspect) (mucosa) (vermilion border)

Excludes: skin of lip (D22.0, D23.0)

D10.1 Tongue

Lingual tonsil

D10.2 Floor of mouth

D10.3 Other and unspecified parts of mouth

Minor salivary gland NOS

Excludes: benign odontogenic neoplasms (D16.4-D16.5)

mucosa of lip (D10.0)

nasopharyngeal surface of soft palate (D10.6)

D10.4 Tonsil

Tonsil (faucial) (palatine)

Excludes: lingual tonsil (D10.1)

pharyngeal tonsil (D10.6)

tonsillar:

• fossa (D10.5)

• pillars (D10.5)

D10.5 Other parts of oropharynx

Epiglottis, anterior aspect

Tonsillar:

- fossa
- pillars

Vallecula

Excludes: epiglottis:

- NOS (D14.1)
- suprahyoid portion (D14.1)

D10.6 Nasopharynx

Pharyngeal tonsil

Posterior margin of septum and choanae

D10.7 Hypopharynx

D10.9 Pharynx, unspecified

D11	Benign neoplasm of major salivary glands Excludes: benign neoplasms of specified minor salivary glands which are classified according to their anatomical location benign neoplasms of minor salivary glands NOS (D10.3)
D11.0	Parotid gland
D11.7	Other major salivary glands Gland: • sublingual • submandibular
D11.9	Major salivary gland, unspecified
D12	Benign neoplasm of colon, rectum, anus and anal canal
D12.0	Caecum Ileocaecal valve
D12.1	Appendix
D12.2	Ascending colon
D12.3	Transverse colon Hepatic flexure Splenic flexure
D12.4	Descending colon
D12.5	Sigmoid colon
D12.6	Colon, unspecified Adenomatosis of colon Large intestine NOS Polyposis (hereditary) of colon
D12.7	Rectosigmoid junction

D12.8	Rectum
D12.9	Anus and anal canal Excludes: anal: • margin (D22.5, D23.5) • skin (D22.5, D23.5) perianal skin (D22.5, D23.5)
D13	Benign neoplasm of other and ill-defined parts of digestive system
D13.0	Oesophagus
D13.1	Stomach
D13.2	Duodenum
D13.3	Other and unspecified parts of small intestine
D13.4	Liver Intrahepatic bile ducts
D13.5	Extrahepatic bile ducts
D13.6	Pancreas Excludes: endocrine pancreas (D13.7)
D13.7	Endocrine pancreas Islet cell tumour Islets of Langerhans
D13.9	Ill-defined sites within the digestive system Digestive system NOS Intestine NOS Spleen

D14 Benign neoplasm of middle ear and respiratory system

D14.0 Middle ear, nasal cavity and accessory sinuses

Cartilage of nose

Excludes: auricular canal (external) (D22.2, D23.2)

bone of:

- ear (D16.4)
- nose (D16.4)

cartilage of ear (D21.0)

ear (external)(skin) (D22.2, D23.2)

nose:

- NOS (D36.7)
- skin (D22.3, D23.3) olfactory bulb (D33.3) polyp (of):
- accessory sinus (J33.8)
- ear (middle) (H74.4)
- nasal (cavity) (J33.-)

posterior margin of septum and choanae (D10.6)

D14.1 Larynx

Epiglottis (suprahyoid portion)

Excludes: epiglottis, anterior aspect (D10.5)

polyp of vocal cord and larynx (J38.1)

D14.2 Trachea

D14.3 Bronchus and lung

D14.4 Respiratory system, unspecified

D15 Benign neoplasm of other and unspecified intrathoracic organs

Excludes: mesothelial tissue (D19.-)

D15.0 Thymus

D15.1 Heart

Excludes: great vessels (D21.3)

D15.2	Mediastinum
D15.7	Other specified intrathoracic organs
D15.9	Intrathoracic organ, unspecified
D16	Benign neoplasm of bone and articular cartilage Excludes: connective tissue of: • ear (D21.0) • eyelid (D21.0) • larynx (D14.1) • nose (D14.0) synovia (D21)
D16.0	Scapula and long bones of upper limb
D16.1	Short bones of upper limb
D16.2	Long bones of lower limb
D16.3	Short bones of lower limb
D16.4	Bones of skull and face Maxilla (superior) Orbital bone Excludes: lower jaw bone (D16.5)
D16.5	Lower jaw bone
D16.6	Vertebral column Excludes: sacrum and coccyx (D16.8)
D16.7	Ribs, sternum and clavicle
D16.8	Pelvic bones, sacrum and coccyx
D16.9	Bone and articular cartilage, unspecified

D17	Benign lipomatous neoplasm Includes: morphology codes M885-M888 with behaviour code /0
D17.0	Benign lipomatous neoplasm of skin and subcutaneous tissue of head, face and neck
D17.1	Benign lipomatous neoplasm of skin and subcutaneous tissue of trunk
D17.2	Benign lipomatous neoplasm of skin and subcutaneous tissue of limbs
D17.3	Benign lipomatous neoplasm of skin and subcutaneous tissue of other and unspecified sites
D17.4	Benign lipomatous neoplasm of intrathoracic organs
D17.5	Benign lipomatous neoplasm of intra-abdominal organs <i>Excludes:</i> peritoneum and retroperitoneum (D17.7)
D17.6	Benign lipomatous neoplasm of spermatic cord
D17.7	Benign lipomatous neoplasm of other sites Peritoneum Retroperitoneum
D17.9	Benign lipomatous neoplasm, unspecified Lipoma NOS
D18	Haemangioma and lymphangioma, any site Includes: morphology codes M912-M917 with behaviour code /0
	Excludes: blue or pigmented naevus (D22)
D18.0	Haemangioma, any site Angioma NOS
D18.1	Lymphangioma, any site

D19	Benign neoplasm of mesothelial tissue <i>Includes:</i> morphology code M905 with behaviour code /0
D19.0	Mesothelial tissue of pleura
D19.1	Mesothelial tissue of peritoneum
D19.7	Mesothelial tissue of other sites
D19.9	Mesothelial tissue, unspecified Benign mesothelioma NOS
D20	Benign neoplasm of soft tissue of retroperitoneum and peritoneum Excludes: benign lipomatous neoplasm of peritoneum and retroperitoneum (D17.7) mesothelial tissue (D19)
D20.0	Retroperitoneum
D20.1	Peritoneum

D21

Other benign neoplasms of connective and other soft tissue

Includes: blood vessel

bursa cartilage fascia

fat

ligament, except uterine

lymphatic channel

muscle

synovia

tendon (sheath)

Excludes: cartilage:

- articular (D16.-)
- larynx (D14.1)
- nose (D14.0)

connective tissue of breast (D24)

haemangioma (D18.0)

lipomatous neoplasm (D17.-)

lymphangioma (D18.1)

peripheral nerves and autonomic nervous system (D36.1)

peritoneum (D20.1)

retroperitoneum (D20.0)

uterine:

- leiomyoma (D25.-)
- ligament, any (D28.2)

vascular tissue (D18.-)

D21.0 Connective and other soft tissue of head, face and neck

Connective tissue of:

- ear
- eyelid

Excludes: connective tissue of orbit (D31.6)

D21.1 Connective and other soft tissue of upper limb, including shoulder

D21.2 Connective and other soft tissue of lower limb, including hip

D21.3	Connective and other soft tissue of thorax Axilla Diaphragm Great vessels
	Excludes: heart (D15.1) mediastinum (D15.2) thymus (D15.0)
D21.4	Connective and other soft tissue of abdomen
D21.5	Connective and other soft tissue of pelvis Excludes: uterine: • leiomyoma (D25) • ligament, any (D28.2)
D21.6	Connective and other soft tissue of trunk, unspecified Back NOS
D21.9	Connective and other soft tissue, unspecified
D22	Melanocytic naevi Includes: morphology codes M872-M879 with behaviour code /0 naevus: NOS blue hairy pigmented
D22.0	Melanocytic naevi of lip
D22.1	Melanocytic naevi of eyelid, including canthus
D22.2	Melanocytic naevi of ear and external auricular canal
D22.3	Melanocytic naevi of other and unspecified parts of face
D22.4	Melanocytic naevi of scalp and neck

D22.5	Melanocytic naevi of trunk Anal: • margin • skin Perianal skin Skin of breast
D22.6	Melanocytic naevi of upper limb, including shoulder
D22.7	Melanocytic naevi of lower limb, including hip
D22.9	Melanocytic naevi, unspecified
D23	Other benign neoplasms of skin Includes: benign neoplasm of: • hair follicles • sebaceous glands • sweat glands Excludes: benign lipomatous neoplasms (D17.0-D17.3) melanocytic naevi (D22)
D23.0	Skin of lip Excludes: vermilion border of lip (D10.0)
D23.1	Skin of eyelid, including canthus
D23.2	Skin of ear and external auricular canal
D23.3	Skin of other and unspecified parts of face
D23.4	Skin of scalp and neck

D23.5	Skin of trunk
	Anal:
	• margin
	• skin
	Perianal skin
	Skin of breast
	Excludes: anus NOS (D12.9)
	skin of genital organs (D28-D29)
D23.6	Skin of upper limb, including shoulder
D23.7	Skin of lower limb, including hip
D23.9	Skin, unspecified
D24	Benign neoplasm of breast
	Breast:
	• connective tissue
	• soft parts
	Excludes: benign mammary dysplasia (N60)
	skin of breast (D22.5, D23.5)
D25	Leiomyoma of uterus
	<i>Includes:</i> benign neoplasms of uterus with morphology code M889 and behaviour
	code /0
	fibromyoma of uterus
D25.0	Submucous leiomyoma of uterus
D25.1	Intramural leiomyoma of uterus
D25.2	Subserosal leiomyoma of uterus
D25.9	Leiomyoma of uterus, unspecified

D26	Other benign neoplasms of uterus
D26.0	Cervix uteri
D26.1	Corpus uteri
D26.7	Other parts of uterus
D26.9	Uterus, unspecified
D27	Benign neoplasm of ovary
D28	Benign neoplasm of other and unspecified female genital organs Includes: adenomatous polyp skin of female genital organs
D28.0	Vulva
D28.1	Vagina
D28.2	Uterine tubes and ligaments Fallopian tube Uterine ligament (broad)(round)
D28.7	Other specified female genital organs
D28.9	Female genital organ, unspecified
D29	Benign neoplasm of male genital organs Includes: skin of male genital organs
D29.0	Penis
D29.1	Prostate Excludes: hyperplasia of prostate (adenomatous) (N40) prostatic: • adenoma (N40) • enlargement (N40) • hypertrophy (N40)

D29.2 **Testis** D29.3 **Epididymis** D29.4 **Scrotum** Skin of scrotum D29.7 Other male genital organs Seminal vesicle Spermatic cord Tunica vaginalis D29.9 Male genital organ, unspecified D30Benign neoplasm of urinary organs D30.0 **Kidney** Excludes: renal: • calyces (D30.1) • pelvis (D30.1) D30.1 Renal pelvis D30.2 Ureter **Excludes:** ureteric orifice of bladder (D30.3) D30.3 Bladder Orifice of bladder: • urethral ureteric D30.4 **Urethra** Excludes: urethral orifice of bladder (D30.3) D30.7 Other urinary organs Paraurethral glands D30.9 Urinary organ, unspecified Urinary system NOS

D31 Benign neoplasm of eye and adnexa Excludes: connective tissue of eyelid (D21.0) optic nerve (D33.3) skin of eyelid (D22.1, D23.1) D31.0 Conjunctiva D31.1 Cornea D31.2 Retina D31.3 Choroid D31.4 Ciliary body Eyeball D31.5 Lacrimal gland and duct Lacrimal sac Nasolacrimal duct D31.6 Orbit, unspecified Connective tissue of orbit Extraocular muscle Peripheral nerves of orbit Retrobulbar tissue Retro-ocular tissue Excludes: orbital bone (D16.4) Eye, unspecified D31.9 Benign neoplasm of meninges D32D32.0 **Cerebral meninges** D32.1 **Spinal meninges** D32.9 Meninges, unspecified Meningioma NOS

D33 Benign neoplasm of brain and other parts of central nervous system

Excludes: angioma (D18.0) meninges (D32.-)

peripheral nerves and autonomic nervous system (D36.1)

retro-ocular tissue (D31.6)

D33.0 Brain, supratentorial

Cerebral ventricle

Cerebrum

Frontal Occipital Parietal

Temporal

lobe

Excludes: fourth ventricle (D33.1)

D33.1 Brain, infratentorial

Brain stem Cerebellum Fourth ventricle

D33.2 Brain, unspecified

D33.3 Cranial nerves

Olfactory bulb

D33.4 Spinal cord

D33.7 Other specified parts of central nervous system

D33.9 Central nervous system, unspecified

Nervous system (central) NOS

D34 Benign neoplasm of thyroid gland

D35	Benign neoplasm of other and unspecified endocrine glands Excludes: endocrine pancreas (D13.7) ovary (D27) testis (D29.2) thymus (D15.0)
D35.0	Adrenal gland
D35.1	Parathyroid gland
D35.2	Pituitary gland
D35.3	Craniopharyngeal duct
D35.4	Pineal gland
D35.5	Carotid body
D35.6	Aortic body and other paraganglia
D35.7	Other specified endocrine glands
D35.8	Pluriglandular involvement
D35.9	Endocrine gland, unspecified
D36	Benign neoplasm of other and unspecified sites
D36.0	Lymph nodes
D36.1	Peripheral nerves and autonomic nervous system <i>Excludes:</i> peripheral nerves of orbit (D31.6)
D36.7	Other specified sites Nose NOS
D36.9	Benign neoplasm of unspecified site

Neoplasms of uncertain or unknown behaviour (D37-D48)

Note:

Categories D37-D48 classify by site neoplasms of uncertain or unknown behaviour, i.e., there is doubt whether the neoplasm is malignant or benign. Such neoplasms are assigned behaviour code /1 in the classification of the morphology of neoplasms.

D37

Neoplasm of uncertain or unknown behaviour of oral cavity and digestive organs

D37.0 Lip, oral cavity and pharynx

Aryepiglottic fold:

- NOS
- hypopharyngeal aspect
- marginal zone

Major and minor salivary glands

Vermilion border of lip

Excludes: aryepiglottic fold, laryngeal aspect (D38.0)

epiglottis:

- NOS (D38.0)
- suprahyoid portion (D38.0)

skin of lip (D48.5)

- D37.1 Stomach
- D37.2 Small intestine
- D37.3 Appendix
- D37.4 Colon
- D37.5 Rectum

Rectosigmoid junction

D37.6 Liver, gallbladder and bile ducts

Ampulla of Vater

D37.7 Other digestive organs

Anal:

- canal
- sphincter

Anus NOS

Intestine NOS

Oesophagus

Pancreas

Excludes: anal:

- margin (D48.5)
- skin (D48.5)

perianal skin (D48.5)

D37.9 Digestive organ, unspecified

Neoplasm of uncertain or unknown behaviour of middle ear and respiratory and intrathoracic organs

Excludes: heart (D48.7)

D38.0 Larynx

Aryepiglottic fold, laryngeal aspect Epiglottis (suprahyoid portion)

Excludes: aryepiglottic fold:

- NOS (D37.0)
- hypopharyngeal aspect (D37.0)
- marginal zone (D37.0)

D38.1 Trachea, bronchus and lung

D38.2 Pleura

D38.3 Mediastinum

D38.4 Thymus

D38.5 Other respiratory organs Accessory sinuses Cartilage of nose Middle ear Nasal cavities *Excludes:* ear (external)(skin) (D48.5) nose: • NOS (D48.7) • skin (D48.5) **D38.6** Respiratory organ, unspecified Neoplasm of uncertain or unknown behaviour of female genital organs **D39** D39.0 **Uterus** D39.1 **Ovary** D39.2 **Placenta** Chorioadenoma destruens Hydatidiform mole: • invasive • malignant Excludes: hydatidiform mole NOS (O01.9) D39.7 Other female genital organs Skin of female genital organs D39.9 Female genital organ, unspecified Neoplasm of uncertain or unknown behaviour of male genital organs $\mathbf{D40}$ **D40.0 Prostate D40.1 Testis**

D40.7	Other male genital organs Skin of male genital organs
D40.9	Male genital organ, unspecified
D41	Neoplasm of uncertain or unknown behaviour of urinary organs
D41.0	Kidney Excludes: renal pelvis (D41.1)
D41.1	Renal pelvis
D41.2	Ureter
D41.3	Urethra
D41.4	Bladder
D41.7	Other urinary organs
D41.9	Urinary organ, unspecified
D42	Neoplasm of uncertain or unknown behaviour of meninges
D42.0	Cerebral meninges
D42.1	Spinal meninges
D42.9	Meninges, unspecified

Neoplasm of uncertain or unknown behaviour of brain and central nervous

system

Excludes: peripheral nerves and autonomic nervous system (D48.2)

D43.0 Brain, supratentorial

Cerebral ventricle

Cerebrum

Frontal

Occipital Parietal

Temporal

lobe

Excludes: fourth ventricle (D43.1)

D43.1 Brain, infratentorial

Brain stem

Cerebellum

Fourth ventricle

D43.2 Brain, unspecified

D43.3 Cranial nerves

D43.4 Spinal cord

D43.7 Other parts of central nervous system

D43.9 Central nervous system, unspecified

Nervous system (central) NOS

Neoplasm of uncertain or unknown behaviour of endocrine glands

Excludes: endocrine pancreas (D37.7)

ovary (D39.1)

testis (D40.1)

thymus (D38.4)

D44.0 Thyroid gland

D44.1 Adrenal gland

D44.2	Parathyroid gland
D44.3	Pituitary gland
D44.4	Craniopharyngeal duct
D44.5	Pineal gland
D44.6	Carotid body
D44.7	Aortic body and other paraganglia
D44.8	Pluriglandular involvement Multiple endocrine adenomatosis
D44.9	Endocrine gland, unspecified
D45	Polycythaemia vera Morphology code M9950 with behaviour code /1
D46	Myelodysplastic syndromes Includes: morphology code M998 with behaviour code /1
D46.0	Refractory anaemia without sideroblasts, so stated
D46.1	Refractory anaemia with sideroblasts
D46.2	Refractory anaemia with excess of blasts
D46.3	Refractory anaemia with excess of blasts with transformation
D46.4	Refractory anaemia, unspecified
D46.7	Other myelodysplastic syndromes
D46.9	Myelodysplastic syndrome, unspecified Myelodysplasia NOS Preleukaemia (syndrome) NOS

Other neoplasms of uncertain or unknown behaviour of lymphoid,

haematopoietic and related tissue

Includes: morphology codes M974, M976, M996-M997 with behaviour code /1

D47.0 Histiocytic and mast cell tumours of uncertain and unknown behaviour

Mast cell tumour NOS Mastocytoma NOS

Excludes: mastocytosis (cutaneous) (Q82.2)

D47.1 Chronic myeloproliferative disease

Myelofibrosis (with myeloid metaplasia)
Myeloproliferative disease, unspecified

Myelosclerosis (megakaryocytic) with myeloid metaplasia

D47.2 Monoclonal gammopathy

D47.3 Essential (haemorrhagic) thrombocythaemia

Idiopathic haemorrhagic thrombocythaemia

D47.7 Other specified neoplasms of uncertain or unknown behaviour of lymphoid,

haematopoietic and related tissue

D47.9 Neoplasm of uncertain or unknown behaviour of lymphoid, haematopoietic and

related tissue, unspecified

Lymphoproliferative disease NOS

D48 Neoplasm of uncertain or unknown behaviour of other and unspecified sites

Excludes: neurofibromatosis (nonmalignant) (Q85.0)

D48.0 Bone and articular cartilage

Excludes: cartilage of:

- ear (D48.1)
- larynx (D38.0)
- nose (D38.5)

connective tissue of eyelid (D48.1)

synovia (D48.1)

D48.1 Connective and other soft tissue

Connective tissue of:

- ear
- eyelid

Excludes: cartilage (of):

- articular (D48.0)
- larynx (D38.0)
- nose (D38.5)

connective tissue of breast (D48.6)

D48.2 Peripheral nerves and autonomic nervous system

Excludes: peripheral nerves of orbit (D48.7)

D48.3 Retroperitoneum

D48.4 Peritoneum

D48.5 Skin

Anal:

- margin
- skin

Perianal skin Skin of breast

Excludes: anus NOS (D37.7)

skin of genital organs (D39.7, D40.7) vermilion border of lip (D37.0)

D48.6 Breast

Connective tissue of breast Cystosarcoma phyllodes

Excludes: skin of breast (D48.5)

D48.7 Other specified sites

Eye Heart

Peripheral nerves of orbit

Excludes: connective tissue (D48.1) skin of eyelid (D48.5)

D48.9 Neoplasm of uncertain or unknown behaviour, unspecified

"Growth" NOS Neoplasm NOS New growth NOS Tumour NOS

Diseases of the blood and blood-forming organs and certain disorders involving the immune mechanism (D50-D89)

Excludes: autoimmune disease (systemic) NOS (M35.9)

certain conditions originating in the perinatal period (P00-P96)

complications of pregnancy, childbirth and the puerperium (O00-O99) congenital malformations, deformations and chromosomal abnormalities

(Q00-Q99)

endocrine, nutritional and metabolic diseases (E00-E90) human immunodeficiency virus [HIV] disease (B20-B24)

injury, poisoning and certain other consequences of external causes (S00-T98)

neoplasms (C00-D48)

symptoms, signs and abnormal clinical and laboratory findings, not elsewhere

classified (R00-R99)

This chapter contains the following blocks:

D50-D53	Nutritional anaemias
D55-D59	Haemolytic anaemias
D60-D64	Aplastic and other anaemias
D65-D69	Coagulation defects, purpura and other haemorrhagic conditions
D70-D77	Other diseases of blood and blood-forming organs
D80-D89	Certain disorders involving the immune mechanism

Asterisk categories for this chapter are provided as follows:

D63*	Anaemia in chronic diseases classified elsewhere
D77*	Other disorders of blood and blood-forming organs in diseases classified
	elsewhere

Nutritional anaemias (D50-D53)

D50 Iron deficiency anaemia

Includes: anaemia:

- asiderotic
- hypochromic

D50.0 Iron deficiency anaemia secondary to blood loss (chronic)

Posthaemorrhagic anaemia (chronic)

Excludes: acute posthaemorrhagic anaemia (D62)

congenital anaemia from fetal blood loss (P61.3)

D50.1 Sideropenic dysphagia

Kelly-Paterson syndrome Plummer-Vinson syndrome

D50.8 Other iron deficiency anaemias

D50.9 Iron deficiency anaemia, unspecified

D51 Vitamin B₁₂ deficiency anaemia

Excludes: vitamin B₁₂ deficiency (E53.8)

D51.0 Vitamin B_{12} deficiency anaemia due to intrinsic factor deficiency

Anaemia:

- Addison
- Biermer
- pernicious (congenital)

Congenital intrinsic factor deficiency

D51.1 Vitamin B_{12} deficiency anaemia due to selective vitamin B_{12} malabsorption with proteinuria

Imerslund(-Gräsbeck) syndrome Megaloblastic hereditary anaemia

D51.2 Transcobalamin II deficiency

DISEASES OF THE BLOOD AND BLOOD-FORMING ORGANS

D51.3	Other dietary vitamin B_{12} deficiency anaemia Vegan anaemia
D51.8	Other vitamin B_{12} deficiency anaemias
D51.9	Vitamin B_{12} deficiency anaemia, unspecified
D52	Folate deficiency anaemia
D52.0	Dietary folate deficiency anaemia Nutritional megaloblastic anaemia
D52.1	Drug-induced folate deficiency anaemia Use additional external cause code (Chapter XX), if desired, to identify drug.
D52.8	Other folate deficiency anaemias
D52.9	Folate deficiency anaemia, unspecified Folic acid deficiency anaemia NOS
D53	Other nutritional anaemias $Includes:$ megaloblastic anaemia unresponsive to vitamin B_{12} or folate therapy
D53.0	Protein deficiency anaemia Amino-acid deficiency anaemia Orotaciduric anaemia
	Excludes: Lesch-Nyhan syndrome (E79.1)
D53.1	Other megaloblastic anaemias, not elsewhere classified Megaloblastic anaemia NOS
	Excludes: Di Guglielmo's disease (C94.0)
D53.2	Scorbutic anaemia Excludes: scurvy (E54)

D53.8 Other specified nutritional anaemias

Anaemia associated with deficiency of:

- copper
- molybdenum
- zinc

Excludes: nutritional deficiencies without mention of anaemia, such as:

- copper deficiency (E61.0)
- molybdenum deficiency (E61.5)
- zinc deficiency (E60)

D53.9 Nutritional anaemia, unspecified

Simple chronic anaemia

Excludes: anaemia NOS (D64.9)

Haemolytic anaemias (D55-D59)

D55

Anaemia due to enzyme disorders

Excludes: drug-induced enzyme deficiency anaemia (D59.2)

D55.0 Anaemia due to glucose-6-phosphate dehydrogenase [G6PD] deficiency

Favism

G6PD deficiency anaemia

D55.1 Anaemia due to other disorders of glutathione metabolism

Anaemia (due to):

- enzyme deficiencies, except G6PD, related to the hexose monophosphate [HMP] shunt pathway
- haemolytic nonspherocytic (hereditary), type I

D55.2 Anaemia due to disorders of glycolytic enzymes

Anaemia:

- haemolytic nonspherocytic (hereditary), type II
- hexokinase deficiency
- pyruvate kinase [PK] deficiency
- triose-phosphate isomerase deficiency

DISEASES OF THE BLOOD AND BLOOD-FORMING ORGANS

D55.3	Anaemia due to disorders of nucleotide metabolism
D55.8	Other anaemias due to enzyme disorders
D55.9	Anaemia due to enzyme disorder, unspecified
D56	Thalassaemia
D56.0	Alpha thalassaemia <i>Excludes:</i> hydrops fetalis due to haemolytic disease (P56)
D56.1	Beta thalassaemia Cooley's anaemia Severe beta thalassaemia Thalassaemia: • intermedia • major
D56.2	Delta-beta thalassaemia
D56.3	Thalassaemia trait
D56.4	Hereditary persistence of fetal haemoglobin [HPFH]
D56.8	Other thalassaemias
D56.9	Thalassaemia, unspecified Mediterranean anaemia (with other haemoglobinopathy) Thalassaemia (minor)(mixed)(with other haemoglobinopathy)
D57	Sickle-cell disorders Excludes: other haemoglobinopathies (D58)
D57.0	Sickle-cell anaemia with crisis Hb-SS disease with crisis

D57.1 Sickle-cell anaemia without crisis

Sickle-cell:

- anaemiadiseaseNOS
- disorder

D57.2 Double heterozygous sickling disorders

Disease:

- Hb-SC
- Hb-SD
- Hb-SE
- sickle-cell thalassaemia

D57.3 Sickle-cell trait

Hb-S trait

Heterozygous haemoglobin S [HbAS]

D57.8 Other sickle-cell disorders

Other hereditary haemolytic anaemias

D58.0 Hereditary spherocytosis

Acholuric (familial) jaundice

Congenital (spherocytic) haemolytic icterus

Minkowski-Chauffard syndrome

D58.1 Hereditary elliptocytosis

Elliptocytosis (congenital)

Ovalocytosis (congenital)(hereditary)

Other haemoglobinopathies

Abnormal haemoglobin NOS Congenital Heinz body anaemia

Disease:

- Hb-C
- Hb-D
- Hb-E

Haemoglobinopathy NOS

Unstable haemoglobin haemolytic disease

Excludes: familial polycythaemia (D75.0)

Hb-M disease (D74.0)

hereditary persistence of fetal haemoglobin [HPFH] (D56.4)

high-altitude polycythaemia (D75.1) methaemoglobinaemia (D74.-)

D58.8 Other specified hereditary haemolytic anaemias

Stomatocytosis

D58.9 Hereditary haemolytic anaemia, unspecified

D59 Acquired haemolytic anaemia

D59.0 Drug-induced autoimmune haemolytic anaemia

Use additional external cause code (Chapter XX), if desired, to identify drug.

D59.1 Other autoimmune haemolytic anaemias

Autoimmune haemolytic disease (cold type)(warm type)

Chronic cold haemagglutinin disease

Cold agglutinin:

- disease
- haemoglobinuria

Haemolytic anaemia:

- cold type (secondary)(symptomatic)
- warm type (secondary)(symptomatic)

Excludes: Evans' syndrome (D69.3)

haemolytic disease of fetus and newborn (P55.-)

paroxysmal cold haemoglobinuria (D59.6)

D59.2 Drug-induced nonautoimmune haemolytic anaemia

Drug-induced enzyme deficiency anaemia

Use additional external cause code (Chapter XX), if desired, to identify drug.

D59.3 Haemolytic-uraemic syndrome

D59.4 Other nonautoimmune haemolytic anaemias

Haemolytic anaemia:

- mechanical
- microangiopathic
- toxic

Use additional external cause code (Chapter XX), if desired, to identify cause.

D59.5 Paroxysmal nocturnal haemoglobinuria [Marchiafava-Micheli]

Excludes: haemoglobinuria NOS (R82.3)

D59.6 Haemoglobinuria due to haemolysis from other external causes

Haemoglobinuria:

- from exertion
- march
- paroxysmal cold

Use additional external cause code (Chapter XX), if desired, to identify cause.

Excludes: haemoglobinuria NOS (R82.3)

D59.8 Other acquired haemolytic anaemias

D59.9 Acquired haemolytic anaemia, unspecified

Idiopathic haemolytic anaemia, chronic

Aplastic and other anaemias (D60-D64)

D60	Acquired pure red cell aplasia [erythroblastopenia] Includes: red cell aplasia (acquired)(adult)(with thymoma)
D60.0	Chronic acquired pure red cell aplasia
D60.1	Transient acquired pure red cell aplasia
D60.8	Other acquired pure red cell aplasias
D60.9	Acquired pure red cell aplasia, unspecified
D61	Other aplastic anaemias Excludes: agranulocytosis (D70)
D61.0	Constitutional aplastic anaemia Aplasia, (pure) red cell (of): • congenital • infants • primary Blackfan-Diamond syndrome Familial hypoplastic anaemia Fanconi's anaemia Pancytopenia with malformations
D61.1	Drug-induced aplastic anaemia Use additional external cause code (Chapter XX), if desired, to identify drug.
D61.2	Aplastic anaemia due to other external agents Use additional external cause code (Chapter XX), if desired, to identify cause.
D61.3	Idiopathic aplastic anaemia
D61.8	Other specified aplastic anaemias
D61.9	Aplastic anaemia, unspecified Hypoplastic anaemia NOS Medullary hypoplasia Panmyelophthisis

D62 Acute posthaemorrhagic anaemia

Excludes: congenital anaemia from fetal blood loss (P61.3)

D63* Anaemia in chronic diseases classified elsewhere

D63.0* Anaemia in neoplastic disease (C00-D48†)

D63.8* Anaemia in other chronic diseases classified elsewhere

D64 Other anaemias

Excludes: refractory anaemia:

- NOS (D46.4)
- with excess of blasts (D46.2)
 - with transformation (D46.3)
- with sideroblasts (D46.1)
- without sideroblasts (D46.0)

D64.0 Hereditary sideroblastic anaemia

Sex-linked hypochromic sideroblastic anaemia

D64.1 Secondary sideroblastic anaemia due to disease

Use additional code, if desired, to identify disease.

D64.2 Secondary sideroblastic anaemia due to drugs and toxins

Use additional external cause code (Chapter XX), if desired, to identify cause.

D64.3 Other sideroblastic anaemias

Sideroblastic anaemia:

- NOS
- pyridoxine-responsive NEC

D64.4 Congenital dyserythropoietic anaemia

Dyshaematopoietic anaemia (congenital)

Excludes: Blackfan-Diamond syndrome (D61.0)

Di Guglielmo's disease (C94.0)

D64.8 Other specified anaemias

Infantile pseudoleukaemia Leukoerythroblastic anaemia

D64.9 Anaemia, unspecified

Coagulation defects, purpura and other haemorrhagic conditions (D65-D69)

D65

Disseminated intravascular coagulation [defibrination syndrome]

Afibrinogenaemia, acquired

Consumption coagulopathy

Diffuse or disseminated intravascular coagulation [DIC]

Fibrinolytic haemorrhage, acquired

Purpura:

- fibrinolytic
- fulminans

Excludes: that (complicating):

- abortion or ectopic or molar pregnancy (O00-O07, O08.1)
- in newborn (P60)
- pregnancy, childbirth and the puerperium (O45.0, O46.0, O67.0, O72.3)

D66

Hereditary factor VIII deficiency

Deficiency factor VIII (with functional defect)

Haemophilia:

- NOS
- A
- classical

Excludes: factor VIII deficiency with vascular defect (D68.0)

D67

Hereditary factor IX deficiency

Christmas disease

Deficiency:

- factor IX (with functional defect)
- plasma thromboplastin component [PTC]

Haemophilia B

D68

Other coagulation defects

Excludes: those complicating:

- abortion or ectopic or molar pregnancy (O00-O07, O08.1)
- pregnancy, childbirth and the puerperium (O45.0, O46.0, O67.0, O72.3)

D68.0 Von Willebrand's disease

Angiohaemophilia Factor VIII deficiency with vascular defect Vascular haemophilia

Excludes: capillary fragility (hereditary) (D69.8)

factor VIII deficiency:

- NOS (D66)
- with functional defect (D66)

D68.1 Hereditary factor XI deficiency

Haemophilia C

Plasma thromoplastin antecedent [PTA] deficiency

D68.2 Hereditary deficiency of other clotting factors

Congenital afibrinogenaemia

Deficiency:

- AC globulin
- proaccelerin

Deficiency of factor:

- I [fibrinogen]
- II [prothrombin]
- V [labile]
- VII [stable]
- X [Stuart-Prower]
- XII [Hageman]
- XIII [fibrin-stabilizing]

Dysfibrinogenaemia (congenital)

Hypoproconvertinaemia

Owren's disease

D68.3 Haemorrhagic disorder due to circulating anticoagulants

Haemorrhage during long term use of anticoagulants

Hyperheparinaemia

Increase in:

- antithrombin
- anti-VIIIa
- anti-IXa
- anti-Xa
- anti-XIa

Use additional external cause code (Chapter XX), if desired, to identify any administered anticoagulant.

Excludes: long term use of anticoagulants without haemorrhage (Z92.1)

D68.4 Acquired coagulation factor deficiency

Deficiency of coagulation factor due to:

- liver disease
- vitamin K deficiency

Excludes: vitamin K deficiency of newborn (P53)

D68.8 Other specified coagulation defects

Presence of systemic lupus erythematosus [SLE] inhibitor

D68.9 Coagulation defect, unspecified

D69 Purpura and other haemorrhagic conditions

Excludes: benign hypergammaglobulinaemic purpura (D89.0)

cryoglobulinaemic purpura (D89.1)

essential (haemorrhagic) thrombocythaemia (D47.3)

purpura fulminans (D65)

thrombotic thrombocytopenic purpura (M31.1)

D69.0 Allergic purpura

Purpura:

- anaphylactoid
- Henoch(-Schönlein)
- nonthrombocytopenic:
 - haemorrhagic
 - idiopathic
- vascular

Vasculitis, allergic

D69.1 Qualitative platelet defects

Bernard-Soulier [giant platelet] syndrome

Glanzmann's disease

Grey platelet syndrome

Thromboasthenia (haemorrhagic)(hereditary)

Thrombocytopathy

Excludes: von Willebrand's disease (D68.0)

D69.2 Other nonthrombocytopenic purpura

Purpura:

- NOS
- senile
- simplex

D69.3 Idiopathic thrombocytopenic purpura

Evans' syndrome

D69.4 Other primary thrombocytopenia

Excludes: thrombocytopenia with absent radius (Q87.2) transient neonatal thrombocytopenia (P61.0) Wiskott-Aldrich syndrome (D82.0)

D69.5 Secondary thrombocytopenia

Use additional external cause code (Chapter XX), if desired, to identify cause.

D69.6 Thrombocytopenia, unspecified

D69.8 Other specified haemorrhagic conditions

Capillary fragility (hereditary) Vascular pseudohaemophilia

D69.9 Haemorrhagic condition, unspecified

Other diseases of blood and blood-forming organs (D70-D77)

D70

Agranulocytosis

Agranulocytic angina Infantile genetic agranulocytosis Kostmann's disease Neutropenia:

- NOS
- congenital
- cyclic
- drug-induced
- periodic
- splenic (primary)
- toxic

Neutropenic splenomegaly

Use additional external cause code (Chapter XX), if desired, to identify drug, if drug-induced.

Excludes: transient neonatal neutropenia (P61.5)

D71 Functional disorders of polymorphonuclear neutrophils

Cell membrane receptor complex [CR3] defect Chronic (childhood) granulomatous disease Congenital dysphagocytosis Progressive septic granulomatosis

Other disorders of white blood cells

Excludes: basophilia (D75.8)

immunity disorders (D80-D89)

neutropenia (D70)

preleukaemia (syndrome) (D46.9)

D72.0 Genetic anomalies of leukocytes

Anomaly (granulation)(granulocyte) or syndrome:

- Alder
- May-Hegglin
- Pelger-Huët

Hereditary:

- leukocytic:
 - hypersegmentation
 - hyposegmentation
- leukomelanopathy

Excludes: Chediak(-Steinbrinck)-Higashi syndrome (E70.3)

D72.1 Eosinophilia

Eosinophilia:

- allergic
- hereditary

D72.8 Other specified disorders of white blood cells

Leukaemoid reaction:

- lymphocytic
- monocytic
- myelocytic

Leukocytosis

Lymphocytosis (symptomatic)

Lymphopenia

Monocytosis (symptomatic)

Plasmacytosis

D72.9 Disorder of white blood cells, unspecified

D73 Diseases of spleen

D73.0 Hyposplenism

Asplenia, postsurgical Atrophy of spleen

Excludes: asplenia (congenital) (Q89.0)

D73.1 Hypersplenism

Excludes: splenomegaly:

• NOS (R16.1)

• congenital (Q89.0)

D73.2 Chronic congestive splenomegaly

D73.3 Abscess of spleen

D73.4 Cyst of spleen

D73.5 Infarction of spleen

Splenic rupture, nontraumatic

Torsion of spleen

Excludes: traumatic rupture of spleen (S36.0)

D73.8 Other diseases of spleen

Fibrosis of spleen NOS

Perisplenitis Splenitis NOS

D73.9 Disease of spleen, unspecified

D74 Methaemoglobinaemia

D74.0 Congenital methaemoglobinaemia

Congenital NADH-methaemoglobin reductase deficiency

Haemoglobin-M [Hb-M] disease Methaemoglobinaemia, hereditary

D74.8 Other methaemoglobinaemias

Acquired methaemoglobinaemia (with sulfhaemoglobinaemia)

Toxic methaemoglobinaemia

Use additional external cause code (Chapter XX), if desired, to identify cause.

D74.9 Methaemoglobinaemia, unspecified

Other diseases of blood and blood-forming organs

Excludes: enlarged lymph nodes (R59.-)

hypergammaglobulinaemia NOS (D89.2)

lymphadenitis:

- NOS (I88.9)
- acute (L04.-)
- chronic (I88.1)
- mesenteric (acute)(chronic) (I88.0)

D75.0 Familial erythrocytosis

Polycythaemia:

- benign
- familial

Excludes: hereditary ovalocytosis (D58.1)

D75

D75.1 Secondary polycythaemia

Erythrocytosis NOS

Polycythaemia:

- acquired
- due to:
 - erythropoietin
 - fall in plasma volume
 - high altitude
 - stress
- emotional
- hypoxaemic
- nephrogenous
- relative

Excludes: polycythaemia:

- neonatorum (P61.1)
- vera (D45)

D75.2 Essential thrombocytosis

Excludes: essential (haemorrhagic) thrombocythaemia (D47.3)

D75.8 Other specified diseases of blood and blood-forming organs

Basophilia

D76

D75.9 Disease of blood and blood-forming organs, unspecified

Certain diseases involving lymphoreticular tissue and reticulohistiocytic system

Excludes: Letterer-Siwe disease (C96.0)

malignant histiocytosis (C96.1)

reticuloendotheliosis or reticulosis:

- histiocytic medullary (C96.1)
- leukaemic (C91.4)
- lipomelanotic (I89.8)
- malignant (C85.7)
- nonlipid (C96.0)

D76.0 Langerhans' cell histiocytosis, not elsewhere classified

Eosinophilic granuloma

Hand-Schüller-Christian disease

Histiocytosis X (chronic)

D76.1 Haemophagocytic lymphohistiocytosis

Familial haemophagocytic reticulosis

Histiocytoses of mononuclear phagocytes other than Langerhans' cells NOS

D76.2 Haemophagocytic syndrome, infection-associated

Use additional code, if desired, to identify infectious agent or disease.

D76.3 Other histiocytosis syndromes

Reticulohistiocytoma (giant-cell)

Sinus histiocytosis with massive lymphadenopathy

Xanthogranuloma

Other disorders of blood and blood-forming organs in diseases classified

elsewhere

D77*

Fibrosis of spleen in schistosomiasis [bilharziasis] (B65.-†)

Certain disorders involving the immune mechanism (D80-D89)

Includes: defects in the complement system

immunodeficiency disorders, except human immunodeficiency virus [HIV]

disease sarcoidosis

Excludes: autoimmune disease (systemic) NOS (M35.9)

functional disorders of polymorphonuclear neutrophils (D71) human immunodeficiency virus [HIV] disease (B20-B24)

D80 Immunodeficiency with predominantly antibody defects

D80.0 Hereditary hypogammaglobulinaemia

Autosomal recessive agammaglobulinaemia (Swiss type)

X-linked agammaglobulinaemia [Bruton] (with growth hormone deficiency)

D80.1 Nonfamilial hypogammaglobulinaemia

Agammaglobulinaemia with immunoglobulin-bearing B-lymphocytes

Common variable agammaglobulinaemia [CVAgamma]

Hypogammaglobulinaemia NOS

DISEASES OF THE BLOOD AND BLOOD-FORMING ORGANS

D80.2	Selective deficiency of immunoglobulin A [IgA]
D80.3	Selective deficiency of immunoglobulin G [IgG] subclasses
D80.4	Selective deficiency of immunoglobulin M [IgM]
D80.5	Immunodeficiency with increased immunoglobulin M [IgM]
D80.6	Antibody deficiency with near-normal immunoglobulins or with hyperimmunoglobulinaemia
D80.7	Transient hypogammaglobulinaemia of infancy
D80.8	Other immunodeficiencies with predominantly antibody defects Kappa light chain deficiency
D80.9	Immunodeficiency with predominantly antibody defects, unspecified
D81	Combined immunodeficiencies Excludes: autosomal recessive agammaglobulinaemia (Swiss type) (D80.0)
D81.0	Severe combined immunodeficiency [SCID] with reticular dysgenesis
D81.1	Severe combined immunodeficiency [SCID] with low T- and B-cell numbers
D81.2	Severe combined immunodeficiency [SCID] with low or normal B-cell numbers
D81.3	Adenosine deaminase [ADA] deficiency
D81.4	Nezelof's syndrome
D81.5	Purine nucleoside phosphorylase [PNP] deficiency
D81.6	Major histocompatibility complex class I deficiency Bare lymphocyte syndrome
D81.7	Major histocompatibility complex class II deficiency

D81.8	Other combined immunodeficiencies
	Biotin-dependent carboxylase deficiency
D81.9	Combined immunodeficiency, unspecified
	Severe combined immunodeficiency disorder [SCID] NOS
D82	Immunodeficiency associated with other major defects <i>Excludes:</i> ataxia telangiectasia [Louis-Bar] (G11.3)
D82.0	Wiskott-Aldrich syndrome
	Immunodeficiency with thrombocytopenia and eczema
D82.1	Di George's syndrome
	Pharyngeal pouch syndrome Thymic:
	alymphoplasia
	 aplasia or hypoplasia with immunodeficiency
D82.2	Immunodeficiency with short-limbed stature
D82.3	Immunodeficiency following hereditary defective response to Epstein-Barr
	virus
	X-linked lymphoproliferative disease
D82.4	Hyperimmunoglobulin E [IgE] syndrome
D82.8	Immunodeficiency associated with other specified major defects
D82.9	Immunodeficiency associated with major defect, unspecified
D83	Common variable immunodeficiency
D83.0	Common variable immunodeficiency with predominant abnormalities of B-cell numbers and function
D83.1	Common variable immunodeficiency with predominant immunoregulatory T-cell disorders
D83.2	Common variable immunodeficiency with autoantibodies to B- or T-cells

DISEASES OF THE BLOOD AND BLOOD-FORMING ORGANS

D83.8 Other common variable immunodeficiencies D83.9 Common variable immunodeficiency, unspecified Other immunodeficiencies **D84 D84.0** Lymphocyte function antigen-1 [LFA-1] defect D84.1 **Defects in the complement system** C1 esterase inhibitor [C1-INH] deficiency **D84.8** Other specified immunodeficiencies D84.9 Immunodeficiency, unspecified **Sarcoidosis D86** D86.0 Sarcoidosis of lung **D86.1** Sarcoidosis of lymph nodes D86.2 Sarcoidosis of lung with sarcoidosis of lymph nodes D86.3 Sarcoidosis of skin **D86.8** Sarcoidosis of other and combined sites Iridocyclitis in sarcoidosis† (H22.1*) Multiple cranial nerve palsies in sarcoidosis† (G53.2*) Sarcoid: • arthropathy† (M14.8*) • myocarditis† (I41.8*) • myositis† (M63.3*) Uveoparotid fever [Heerfordt] D86.9 Sarcoidosis, unspecified

D89

Other disorders involving the immune mechanism, not elsewhere classified

Excludes: hyperglobulinaemia NOS (R77.1) monoclonal gammopathy (D47.2) transplant failure and rejection (T86.-)

D89.0 Polyclonal hypergammaglobulinaemia

Benign hypergammaglobulinaemic purpura Polyclonal gammopathy NOS

D89.1 Cryoglobulinaemia

Cryoglobulinaemia:

- essential
- idiopathic
- mixed
- primary
- secondary

Cryoglobulinaemic:

- purpura
- vasculitis
- D89.2 Hypergammaglobulinaemia, unspecified
- D89.8 Other specified disorders involving the immune mechanism, not elsewhere classified
- D89.9 Disorder involving the immune mechanism, unspecified

Immune disease NOS

Endocrine, nutritional and metabolic diseases (E00-E90)

Note: All neoplasms, whether functionally active or not, are classified in Chapter II.

Appropriate codes in this chapter (i.e. E05.8, E07.0, E16-E31, E34.-) may be used, if desired, as additional codes to indicate either functional activity by neoplasms and ectopic endocrine tissue or hyperfunction and hypofunction of endocrine glands

associated with neoplasms and other conditions classified elsewhere.

Excludes: complications of pregnancy, childbirth and the puerperium (O00-O99)

symptoms, signs and abnormal clinical and laboratory findings, not elsewhere

classified (R00-R99)

transitory endocrine and metabolic disorders specific to fetus and newborn (P70-P74)

This chapter contains the following blocks:

E00-E07	Disorders of thyroid gland
E10-E14	Diabetes mellitus
E15-E16	Other disorders of glucose regulation and pancreatic internal secretion
E20-E35	Disorders of other endocrine glands
E40-E46	Malnutrition
E50-E64	Other nutritional deficiencies
E65-E68	Obesity and other hyperalimentation
E70-E90	Metabolic disorders

Asterisk categories for this chapter are provided as follows:

E35*	Disorders of endocrine glands in diseases classified elsewhere
E90*	Nutritional and metabolic disorders in diseases classified
	elsewhere

Disorders of thyroid gland (E00-E07)

E00

Congenital iodine-deficiency syndrome

Includes: endemic conditions associated with environmental iodine deficiency either directly or as a consequence of maternal iodine deficiency. Some of the conditions have no current hypothyroidism but are the consequence of inadequate thyroid hormone secretion in the developing fetus. Environmental goitrogens may be associated.

Use additional code (F70-F79), if desired, to identify associated mental retardation.

Excludes: subclinical iodine-deficiency hypothyroidism (E02)

E00.0 Congenital iodine-deficiency syndrome, neurological type

Endemic cretinism, neurological type

E00.1 Congenital iodine-deficiency syndrome, myxoedematous type

Endemic cretinism:

- hypothyroid
- myxoedematous type
- E00.2 Congenital iodine-deficiency syndrome, mixed type

Endemic cretinism, mixed type

E00.9 Congenital iodine-deficiency syndrome, unspecified

Congenital iodine-deficiency hypothyroidism NOS Endemic cretinism NOS

Endemic cretinism NOS

E01 Iodine-deficiency-related thyroid disorders and allied conditions

Excludes: congenital iodine-deficiency syndrome (E00.-) subclinical iodine-deficiency hypothyroidism (E02)

- E01.0 Iodine-deficiency-related diffuse (endemic) goitre
- E01.1 Iodine-deficiency-related multinodular (endemic) goitre
 Iodine-deficiency-related nodular goitre

E01.2 Iodine-deficiency-related (endemic) goitre, unspecified Endemic goitre NOS E01.8 Other iodine-deficiency-related thyroid disorders and allied conditions Acquired iodine-deficiency hypothyroidism NOS Subclinical iodine-deficiency hypothyroidism E02 Other hypothyroidism E03 **Excludes:** iodine-deficiency-related hypothyroidism (E00-E02) postprocedural hypothyroidism (E89.0) E03.0 Congenital hypothyroidism with diffuse goitre Goitre (nontoxic) congenital: NOS parenchymatous **Excludes:** transitory congenital goitre with normal function (P72.0) E03.1 Congenital hypothyroidism without goitre Aplasia of thyroid (with myxoedema) Congenital: • atrophy of thyroid hypothyroidism NOS E03.2 Hypothyroidism due to medicaments and other exogenous substances Use additional external cause code (Chapter XX), if desired, to identify cause. E03.3 Postinfectious hypothyroidism E03.4 **Atrophy of thyroid (acquired) Excludes:** congenital atrophy of thyroid (E03.1) E03.5 Myxoedema coma

E03.8 Other specified hypothyroidism

E03.9 Hypothyroidism, unspecified

Myxoedema NOS

E03.90 Advanced hypothyroidism Grave hypothyroidism

Severe hypothyroidism

E04 Other nontoxic goitre

Excludes: congenital goitre:

- NOSdiffuse
- noronohymotous
- parenchymatous

iodine-deficiency-related goitre (E00-E02)

(E03.0)

E04.0 Nontoxic diffuse goitre

Goitre, nontoxic:

- diffuse (colloid)
- simple

E04.1 Nontoxic single thyroid nodule

Colloid nodule (cystic)(thyroid) Nontoxic uninodular goitre Thyroid (cystic) nodule NOS

E04.2 Nontoxic multinodular goitre

Cystic goitre NOS

Multinodular (cystic) goitre NOS

E04.8 Other specified nontoxic goitre

E04.9 Nontoxic goitre, unspecified

Goitre NOS

Nodular goitre (nontoxic) NOS

Thyrotoxicosis [hyperthyroidism] E05**Excludes:** chronic thyroiditis with transient thyrotoxicosis (E06.2) neonatal thyrotoxicosis (P72.1) E05.0 Thyrotoxicosis with diffuse goitre Exophthalmic or toxic goitre NOS Graves' disease Toxic diffuse goitre E05.1 Thyrotoxicosis with toxic single thyroid nodule Thyrotoxicosis with toxic uninodular goitre E05.2 Thyrotoxicosis with toxic multinodular goitre Toxic nodular goitre NOS E05.3 Thyrotoxicosis from ectopic thyroid tissue E05.4 Thyrotoxicosis factitia E05.5 Thyroid crisis or storm E05.8 Other thyrotoxicosis Overproduction of thyroid-stimulating hormone Use additional external cause code (Chapter XX), if desired, to identify cause. E05.9 Thyrotoxicosis, unspecified Hyperthyroidism NOS Thyrotoxic heart disease† (I43.8*) **Thyroiditis E06 Excludes:** postpartum thyroiditis (O90.5) E06.0 **Acute thyroiditis** Abscess of thyroid

Use additional code (B95-B97), if desired, to identify infectious agent.

Thyroiditis:pyogenicsuppurative

E06.1 Subacute thyroiditis

Thyroiditis:

- de Quervain
- giant-cell
- granulomatous
- nonsuppurative

Excludes: autoimmune thyroiditis (E06.3)

E06.2 Chronic thyroiditis with transient thyrotoxicosis

Excludes: autoimmune thyroiditis (E06.3)

E06.3 Autoimmune thyroiditis

Hashimoto's thyroiditis Hashitoxicosis (transient) Lymphadenoid goitre Lymphocytic thyroiditis Struma lymphomatosa

E06.4 Drug-induced thyroiditis

Use additional external cause code (Chapter XX), if desired, to identify drug.

E06.5 Other chronic thyroiditis

Thyroiditis:

- chronic:
 - NOS
 - fibrous
- ligneous
- Riedel

E06.9 Thyroiditis, unspecified

E07 Other disorders of thyroid

E07.0 Hypersecretion of calcitonin

C-cell hyperplasia of thyroid Hypersecretion of thyrocalcitonin

E07.1 Dyshormogenetic goitre

Familial dyshormogenetic goitre

Pendred's syndrome

Excludes: transitory congenital goitre with normal function (P72.0)

E07.8 Other specified disorders of thyroid

Abnormality of thyroid-binding globulin

Haemorrhage Infarction } of thyroid

Sick-euthyroid syndrome

E07.9 Disorder of thyroid, unspecified

Diabetes mellitus (E10-E14)

Use additional external cause code (Chapter XX), if desired, to identify drug, if drug-induced.

The following fourth-character subdivisions are for use with categories E10-E14:

.0 With coma

Diabetic:

- coma with or without ketoacidosis
- hyperosmolar coma
- hypoglycaemic coma

Hyperglycaemic coma NOS

.1 With ketoacidosis

Diabetic:

- acididosis
- ketoacidosis

without mention of coma

.2† With renal complications

Diabetic nephropathy (N08.3*)

Intracapillary glomerulonephrosis (N08.3*)

Kimmelstiel-Wilson syndrome (N08.3*)

.3† With ophthalmic complications

Diabetic:

- cataract (H28.0*)
- retinopathy (H36.0*)

.4† With neurological complications

Diabetic:

- amyotrophy (G73.0*)
- autonomic neuropathy (G99.0*)
- mononeuropathy (G59.0*)
- polyneuropathy (G63.2*)
 - autonomic (G99.0*)

.5 With peripheral circulatory complications

Diabetic:

- gangrene
- peripheral angiopathy† (I79.2*)
- ulcer

.6 With other specified complications

Diabetic arthropathy† (M14.2*)

- neuropathic† (M14.6*)
- .7 With multiple complications
- .8 With unspecified complications
- .9 Without complications

E10

Insulin-dependent diabetes mellitus

[Pages IV-7—IV-8 for subdivisions]

Includes: diabetes (mellitus):

- brittle
- juvenile-onset
- ketosis-prone
- type I

Excludes: diabetes mellitus (in):

- malnutrition-related (E12.-)
- neonatal (P70.2)
- pregnancy, childbirth and the puerperium (O24.-) glycosuria:
- NOS (R81)
- renal (E74.8)

impaired glucose tolerance (R73.0) postsurgical hypoinsulinaemia (E89.1)

BIL

Non-insulin-dependent diabetes mellitus

[See pages IV-7—IV-8 for subdivisions]

Includes: diabetes (mellitus)(nonobese)(obese):

- adult-onset
- maturity-onset
- nonketotic
- stable
- type II

non-insulin-dependent diabetes of the young

Excludes: diabetes mellitus (in):

- malnutrition-related (E12.-)
- neonatal (P70.2)
- pregnancy, childbirth and the puerperium (O24.-) glycosuria:
- NOS (R81)
- renal (E74.8)

impaired glucose tolerance (R73.0) postsurgical hypoinsulinaemia (E89.1)

E12

Malnutrition-related diabetes mellitus

[See pages IV-7—IV-8 for subdivisions]

Includes: malnutrition-related diabetes mellitus:

- insulin-dependent
- non-insulin-dependent

Excludes: diabetes mellitus in pregnancy, childbirth and the puerperium (O24.-) glycosuria:

- NOS (R81)
- renal (E74.8)

impaired glucose tolerance (R73.0) neonatal diabetes mellitus (P70.2) postsurgical hypoinsulinaemia (E89.1)

E13

Other specified diabetes mellitus

[See pages IV-7—IV-8 for subdivisions]

Excludes: diabetes mellitus (in):

- insulin-dependent (E10.-)
- malnutrition-related (E12.-)
- neonatal (P70.2)
- non-insulin-dependent (E11.-)
- pregnancy, childbirth and the puerperium (O24.-) glycosuria:
- NOS (R81)
- renal (E74.8)

impaired glucose tolerance (R73.0) postsurgical hypoinsulinaemia (E89.1)

E14

Unspecified diabetes mellitus

[See pages IV-7—IV-8 for subdivisions]

Includes: diabetes NOS

Excludes: diabetes mellitus (in):

- insulin-dependent (E10.-)
- malnutrition-related (E12.-)
- neonatal (P70.2)
- non-insulin-dependent (E11.-)
- pregnancy, childbirth and the puerperium (O24.-) glycosuria:
- NOS (R81)
- renal (E74.8)

impaired glucose tolerance (R73.0) postsurgical hypoinsulinaemia (E89.1)

Other disorders of glucose regulation and pancreatic internal secretion (E15-E16)



Nondiabetic hypoglycaemic coma

Drug-induced insulin coma in nondiabetic Hyperinsulinism with hypoglycaemic coma Hypoglycaemic coma NOS

Use additional external cause code (Chapter XX), if desired, to identify drug, if drug-induced.

E16 Other disorders of pancreatic internal secretion

E16.0 Drug-induced hypoglycaemia without coma

Use additional external cause code (Chapter XX), if desired, to identify drug.

E16.1 Other hypoglycaemia

Functional nonhyperinsulinaemic hypoglycaemia Hyperinsulinism:

- NOS
- functional

Hyperplasia of pancreatic islet beta cells NOS Posthypoglycaemic coma encephalopathy

E16.2 Hypoglycaemia, unspecified

E16.3 Increased secretion of glucagon

Hyperplasia of pancreatic endocrine cells with glucagon excess

E16.4 Abnormal secretion of gastrin

Hypergastrinaemia

Zollinger-Ellison syndrome

E16.8 Other specified disorders of pancreatic internal secretion

Increased secretion from endocrine pancreas of:

- growth hormone-releasing hormone
- pancreatic polypeptide
- somatostatin
- vasoactive-intestinal polypeptide

E16.9 Disorder of pancreatic internal secretion, unspecified

Islet-cell hyperplasia NOS

Pancreatic endocrine cell hyperplasia NOS

Disorders of other endocrine glands (E20-E35)

Excludes: galactorrhoea (N64.3)

gynaecomastia (N62)

E20 Hypoparathyroidism

Excludes: Di George's syndrome (D82.1)

postprocedural hypoparathyroidism (E89.2)

tetany NOS (R29.0)

transitory neonatal hypoparathyroidism (P71.4)

E20.0 Idiopathic hypoparathyroidism

E20.1 Pseudohypoparathyroidism

E20.8 Other hypoparathyroidism

E20.9 Hypoparathyroidism, unspecified

Parathyroid tetany

E21 Hyperparathyroidism and other disorders of parathyroid gland

Excludes: osteomalacia:

- adult (M83.-)
- infantile and juvenile (E55.0)

E21.0 Primary hyperparathyroidism

Hyperplasia of parathyroid

Osteitis fibrosa cystica generalisata [von Recklinghausen's disease of bone]

E21.1 Secondary hyperparathyroidism, not elsewhere classified

Excludes: secondary hyperparathyroidism of renal origin (N25.8)

E21.2 Other hyperparathyroidism

Excludes: familial hypocalciuric hypercalcaemia (E83.5)

E21.3 Hyperparathyroidism, unspecified

E21.4 Other specified disorders of parathyroid gland

E21.5 Disorder of parathyroid gland, unspecified

E22 Hyperfunction of pituitary gland

Excludes: Cushing's syndrome (E24.-)

Nelson's syndrome (E24.1)

overproduction of:

- ACTH not associated with Cushing's disease (E27.0)
- pituitary ACTH (E24.0)
- thyroid-stimulating hormone (E05.8)

E22.0 Acromegaly and pituitary gigantism

Arthropathy associated with acromegaly† (M14.5*)

Overproduction of growth hormone

Excludes: constitutional:

- gigantism (E34.4)
- tall stature (E34.4)

increased secretion from endocrine pancreas of growth hormonereleasing hormone (E16.8)

E22.1 Hyperprolactinaemia

Use additional external cause code (Chapter XX), if desired, to identify drug, if drug-induced.

E22.2 Syndrome of inappropriate secretion of antidiuretic hormone

E22.8 Other hyperfunction of pituitary gland

Central precocious puberty

E22.9 Hyperfunction of pituitary gland, unspecified

Hypofunction and other disorders of pituitary gland

Includes: the listed conditions whether the disorder is in the pituitary or the hypothalamus

Excludes: postprocedural hypopituitarism (E89.3)

E23.0 Hypopituitarism

Fertile eunuch syndrome

Hypogonadotropic hypogonadism

Idiopathic growth hormone deficiency

Isolated deficiency of:

- gonadotropin
- growth hormone
- pituitary hormone

Kallmann's syndrome

Lorain-Levi short stature

Necrosis of pituitary gland (postpartum)

Panhypopituitarism

Pituitary:

- cachexia
- insufficiency NOS
- short stature

Sheehan's syndrome

Simmonds' disease

E23.1 Drug-induced hypopituitarism

Use additional external cause code (Chapter XX), if desired, to identify drug.

E23.2 Diabetes insipidus

Excludes: nephrogenic diabetes insipidus (N25.1)

E23.3 Hypothalamic dysfunction, not elsewhere classified

Excludes: Prader-Willi syndrome (Q87.1)

Russell-Silver syndrome (Q87.1)

E23.6 Other disorders of pituitary gland

Abscess of pituitary

Adiposogenital dystrophy

E23.7 Disorder of pituitary gland, unspecified

E24	Cushing's syndrome
E24.0	Pituitary-dependent Cushing's disease Overproduction of pituitary ACTH Pituitary-dependent hyperadrenocorticism
E24.1	Nelson's syndrome
E24.2	Drug-induced Cushing's syndrome Use additional external cause code (Chapter XX), if desired, to identify drug.
E24.3	Ectopic ACTH syndrome
E24.4	Alcohol-induced pseudo-Cushing's syndrome
E24.8	Other Cushing's syndrome
E24.9	Cushing's syndrome, unspecified
E25	Adrenogenital disorders Includes: adrenogenital syndromes, virilizing or feminizing, whether acquired or due to adrenal hyperplasia consequent on inborn enzyme defects in hormone synthesis female: • adrenal pseudohermaphroditism • heterosexual precocious pseudopuberty male: • isosexual precocious pseudopuberty • macrogenitosomia praecox • sexual precocity with adrenal hyperplasia virilization (female)
E25.0	Congenital adrenogenital disorders associated with enzyme deficiency Congenital adrenal hyperplasia 21-Hydroxylase deficiency Salt-losing congenital adrenal hyperplasia

E25.8 Other adrenogenital disorders

Idiopathic adrenogenital disorder

Use additional external cause code (Chapter XX), if desired, to identify drug, if drug-induced.

E25.9 Adrenogenital disorder, unspecified

Adrenogenital syndrome NOS

E26 Hyperaldosteronism

E26.0 Primary hyperaldosteronism

Conn's syndrome

Primary aldosteronism due to adrenal hyperplasia (bilateral)

E26.1 Secondary hyperaldosteronism

E26.8 Other hyperaldosteronism

Bartter's syndrome

E26.9 Hyperaldosteronism, unspecified

Other disorders of adrenal gland

E27.0 Other adrenocortical overactivity

Overproduction of ACTH, not associated with Cushing's disease

Premature adrenarche

Excludes: Cushing's syndrome (E24.-)

E27.1 Primary adrenocortical insufficiency

Addison's disease

Autoimmune adrenalitis

Excludes: amyloidosis (E85.-)

tuberculous Addison's disease (A18.7)

Waterhouse-Friderichsen syndrome (A39.1)

E27.2 Addisonian crisis

Adrenal crisis

Adrenocortical crisis

E27.3 Drug-induced adrenocortical insufficiency

Use additional external cause code (Chapter XX), if desired, to identify drug.

E27.4 Other and unspecified adrenocortical insufficiency

Adrenal:

- haemorrhage
- infarction

Adrenocortical insufficiency NOS

Hypoaldosteronism

Excludes: adrenoleukodystrophy [Addison-Schilder] (E71.3)

Waterhouse-Friderichsen syndrome (A39.1)

E27.5 Adrenomedullary hyperfunction

Adrenomedullary hyperplasia Catecholamine hypersecretion

E27.8 Other specified disorders of adrenal gland

Abnormality of cortisol-binding globulin

E27.9 Disorder of adrenal gland, unspecified

E28 Ovarian dysfunction

Excludes: isolated gonadotropin deficiency (E23.0) postprocedural ovarian failure (E89.4)

E28.0 Estrogen excess

Use additional external cause code (Chapter XX), if desired, to identify drug, if drug-induced.

E28.1 Androgen excess

Hypersecretion of ovarian androgens

Use additional external cause code (Chapter XX), if desired, to identify drug, if drug-induced.

E28.2 Polycystic ovarian syndrome

Sclerocystic ovary syndrome Stein-Leventhal syndrome

E28.3 Primary ovarian failure

Decreased estrogen Premature menopause NOS Resistant ovary syndrome

Excludes: menopausal and female climacteric states (N95.1)

pure gonadal dysgenesis (Q99.1) Turner's syndrome (Q96.-)

E28.8 Other ovarian dysfunction

Ovarian hyperfunction NOS

E28.9 Ovarian dysfunction, unspecified

E29 Testicular dysfunction

Excludes: androgen resistance syndrome (E34.5)

azoospermia or oligospermia NOS (N46) isolated gonadotropin deficiency (E23.0) Klinefelter's syndrome (Q98.0-Q98.2, Q98.4) postprocedural testicular hypofunction (E89.5) testicular feminization (syndrome) (E34.5)

E29.0 Testicular hyperfunction

Hypersecretion of testicular hormones

E29.1 Testicular hypofunction

Defective biosynthesis of testicular androgen NOS 5-α-Reductase deficiency (with male pseudohermaphroditism)

Testicular har a consider NOC

Testicular hypogonadism NOS

Use additional external cause code (Chapter XX), if desired, to identify drug, if drug-induced.

E29.8 Other testicular dysfunction

E29.9 Testicular dysfunction, unspecified

Disorders of puberty, not elsewhere classified E30 E30.0 **Delayed puberty** Constitutional delay of puberty Delayed sexual development E30.1 **Precocious puberty** Precocious menstruation Excludes: Albright(-McCune)(-Sternberg) syndrome (Q78.1) central precocious puberty (E22.8) congenital adrenal hyperplasia (E25.0) female heterosexual precocious pseudopuberty (E25.-) male isosexual precocious pseudopuberty (E25.-) E30.8 Other disorders of puberty Premature thelarche E30.9 Disorder of puberty, unspecified Polyglandular dysfunction **B31** Excludes: ataxia telangiectasia [Louis-Bar] (G11.3) dystrophia myotonica [Steinert] (G71.1) pseudohypoparathyroidism (E20.1) E31.0 Autoimmune polyglandular failure Schmidt's syndrome E31.1 Polyglandular hyperfunction **Excludes:** multiple endocrine adenomatosis (D44.8) E31.8 Other polyglandular dysfunction E31.9 Polyglandular dysfunction, unspecified

E32 Diseases of thymus

Excludes: aplasia or hypoplasia with immunodeficiency (D82.1) myasthenia gravis (G70.0)

myastnema gravis (G70.0)

E32.0 Persistent hyperplasia of thymus

Hypertrophy of thymus

E32.1 Abscess of thymus

E32.8 Other diseases of thymus

E32.9 Disease of thymus, unspecified

E34 Other endocrine disorders

Excludes: pseudohypoparathyroidism (E20.1)

E34.0 Carcinoid syndrome

Note: May be used as an additional code, if desired, to identify functional

activity associated with a carcinoid tumour.

E34.1 Other hypersecretion of intestinal hormones

E34.2 Ectopic hormone secretion, not elsewhere classified

E34.3 Short stature, not elsewhere classified

Short stature:

- NOS
- constitutional
- Laron-type
- psychosocial

Excludes: progeria (E34.8)

Russell-Silver syndrome (Q87.1)

short-limbed stature with immunodeficiency (D82.2)

short stature:

- achondroplastic (Q77.4)
- hypochondroplastic (Q77.4)
- in specific dysmorphic syndromes code to syndrome see Alphabetical Index
- nutritional (E45)
- pituitary (E23.0)
- renal (N25.0)

E34.4 Constitutional tall stature

Constitutional gigantism

E34.5 Androgen resistance syndrome

Male pseudohermaphroditism with androgen resistance

Peripheral hormonal receptor disorder

Reifenstein's syndrome

Testicular feminization (syndrome)

E34.8 Other specified endocrine disorders

Pineal gland dysfunction

Progeria

E34.9 Endocrine disorder, unspecified

Disturbance:

- endocrine NOS
- hormone NOS

E35* Disorders of endocrine glands in diseases classified elsewhere

E35.0* Disorders of thyroid gland in diseases classified elsewhere

Tuberculosis of thyroid gland (A18.8†)

E35.1* Disorders of adrenal glands in diseases classified elsewhere

Tuberculous Addison's disease (A18.7†)

Waterhouse-Friderichsen syndrome (meningococcal) (A39.1†)

E35.8* Disorders of other endocrine glands in diseases classified elsewhere

Malnutrition (E40-E46)

Note:

The degree of malnutrition is usually measured in terms of weight, expressed in standard deviations from the mean of the relevant reference population. When one or more previous measurements are available, lack of weight gain in children, or evidence of weight loss in children or adults, is usually indicative of malnutrition. When only one measurement is available, the diagnosis is based on probabilities and is not definitive without other clinical or laboratory tests. In the exceptional circumstances that no measurement of weight is available, reliance should be placed on clinical evidence.

If an observed weight is below the mean value of the reference population, there is a high probability of severe malnutrition if there is an observed value situated 3 or more standard deviations below the mean value of the reference population; a high probability of moderate malnutrition for an observed value located between 2 and less than 3 standard deviations below this mean; and a high probability of mild malnutrition for an observed value located between 1 and less than 2 standard deviations below this mean.

Excludes:

intestinal malabsorption (K90.-) nutritional anaemias (D50-D53)

sequelae of protein-energy malnutrition (E64.0)

slim disease (B22.2) starvation (T73.0)

E40

Kwashiorkor

Severe malnutrition with nutritional oedema with dyspigmentation of skin and hair.

Excludes: marasmic kwashiorkor (E42)

E41

Nutritional marasmus

Severe malnutrition with marasmus

Excludes: marasmic kwashiorkor (E42)

E42

Marasmic kwashiorkor

Severe protein-energy malnutrition [as in E43]:

- intermediate form
- with signs of both kwashiorkor and marasmus

E43

Unspecified severe protein-energy malnutrition

Severe loss of weight [wasting] in children or adults, or lack of weight gain in children leading to an observed weight that is at least 3 standard deviations below the mean value for the reference population (or a similar loss expressed through other statistical approaches). When only one measurement is available, there is a high probability of severe wasting when the observed weight is 3 or more standard deviations below the mean of the reference population.

Starvation oedema

E44

Protein-energy malnutrition of moderate and mild degree

E44.0 Moderate protein-energy malnutrition

Weight loss in children or adults, or lack of weight gain in children leading to an observed weight that is 2 or more but less than 3 standard deviations below the mean value for the reference population (or a similar loss expressed through other statistical approaches). When only one measurement is available, there is a high probability of moderate protein-energy malnutrition when the observed weight is 2 or more but less than 3 standard deviations below the mean of the reference population.

E44.1 Mild protein-energy malnutrition

Weight loss in children or adults, or lack of weight gain in children leading to an observed weight that is 1 or more but less than 2 standard deviations below the mean value for the reference population (or a similar loss expressed through other statistical approaches). When only one measurement is available, there is a high probability of mild protein-energy malnutrition when the observed weight is 1 or more but less than 2 standard deviations below the mean of the reference population.

E45

Retarded development following protein-energy malnutrition

Nutritional:

- short stature
- stunting

Physical retardation due to malnutrition

E46

Unspecified protein-energy malnutrition

Malnutrition NOS

Protein-energy imbalance NOS

Other nutritional deficiencies (E50-E64)

Excludes: nutritional anaemias (D50-D53)

E50 Vitamin A deficiency

Excludes: sequelae of vitamin A deficiency (E64.1)

E50.0 Vitamin A deficiency with conjunctival xerosis

E50.1 Vitamin A deficiency with Bitot's spot and conjunctival xerosis

Bitot's spot in the young child

E50.2 Vitamin A deficiency with corneal xerosis

E50.3 Vitamin A deficiency with corneal ulceration and xerosis

E50.4 Vitamin A deficiency with keratomalacia

E50.5 Vitamin A deficiency with night blindness

E50.6 Vitamin A deficiency with xerophthalmic scars of cornea

E50.7 Other ocular manifestations of vitamin A deficiency

Xerophthalmia NOS

E50.8 Other manifestations of vitamin A deficiency

Follicular keratosis \(\) due to vitamin A

Xeroderma deficiency† (L86.*)

E50.9 Vitamin A deficiency, unspecified

Hypovitaminosis A NOS

E51 Thiamine deficiency

Excludes: sequelae of thiamine deficiency (E64.8)

E51.1 Beriberi

Beriberi:

- dry
- wet† (I98.8*)
- E51.2 Wernicke's encephalopathy
- E51.8 Other manifestations of thiamine deficiency
- E51.9 Thiamine deficiency, unspecified
- Niacin deficiency [pellagra]

Deficiency:

- niacin(-tryptophan)
- nicotinamide

Pellagra (alcoholic)

Excludes: sequelae of niacin deficiency (E64.8)

E53 Deficiency of other B group vitamins

Excludes: sequelae of vitamin B deficiency (E64.8)

vitamin B₁₂ deficiency anaemia (D51.-)

E53.0 Riboflavin deficiency

Ariboflavinosis

E53.1 Pyridoxine deficiency

Vitamin B₆ deficiency

Excludes: pyridoxine-responsive sideroblastic anaemia (D64.3)

E53.8 Deficiency of other specified B group vitamins

Deficiency:

- biotin
- cyanocobalamin
- folate
- folic acid
- pantothenic acid
- vitamin B₁₂

E53.9 Vitamin B deficiency, unspecified

Ascorbic acid deficiency

Deficiency of vitamin C Scurvy

Excludes: scorbutic anaemia (D53.2)

sequelae of vitamin C deficiency (E64.2)

E55 Vitamin D deficiency

Excludes: adult osteomalacia (M83.-)

osteoporosis (M80-M81) sequelae of rickets (E64.3)

E55.0 Rickets, active

Osteomalacia:

- infantile
- juvenile

Excludes: rickets:

- coeliac (K90.0)
- Crohn's (K50.-)
- inactive (E64.3)
- renal (N25.0)
- vitamin-D-resistant (E83.3)

E55.9 Vitamin D deficiency, unspecified

Avitaminosis D

E56 Other vitamin deficiencies

Excludes: sequelae of other vitamin deficiencies (E64.8)

E56.0	Deficiency of vitamin E
E56.1	Deficiency of vitamin K Excludes: deficiency of coagulation factor due to vitamin K deficiency (D68.4 vitamin K deficiency of newborn (P53)
E56.8	Deficiency of other vitamins
E56.9	Vitamin deficiency, unspecified
E58	Dietary calcium deficiency Excludes: disorder of calcium metabolism (E83.5) sequelae of calcium deficiency (E64.8)
E59	Dietary selenium deficiency Keshan disease
	Excludes: sequelae of selenium deficiency (E64.8)
E60	Dietary zinc deficiency
E61	Deficiency of other nutrient elements Use additional external cause code (Chapter XX), if desired, to identify drug, if drug-induced.
	Excludes: disorders of mineral metabolism (E83) iodine-deficiency-related thyroid disorders (E00-E02) sequelae of malnutrition and other nutritional deficiencies (E64)
E61.0	Copper deficiency
E61.1	Iron deficiency Excludes: iron deficiency anaemia (D50)
E61.2	Magnesium deficiency
E61.3	Manganese deficiency
E61.4	Chromium deficiency
E61.5	Molybdenum deficiency

E61.6	Vanadium deficiency
E61.7	Deficiency of multiple nutrient elements
E61.8	Deficiency of other specified nutrient elements
E61.9	Deficiency of nutrient element, unspecified
E63	Other nutritional deficiencies Excludes: dehydration (E86) failure to thrive (R62.8) feeding problems in newborn (P92) sequelae of malnutrition and other nutritional deficiencies (E64)
E63.0	Essential fatty acid [EFA] deficiency
E63.1	Imbalance of constituents of food intake
E63.8	Other specified nutritional deficiencies
E63.9	Nutritional deficiency, unspecified Nutritional cardiomyopathy NOS† (I43.2*)
E64	Sequelae of malnutrition and other nutritional deficiencies
	<i>Note:</i> Not to be used for chronic malnutrition or nutritional deficiency. Code these to current malnutrition or nutritional deficiency.
E64.0	Sequelae of protein-energy malnutrition Excludes: retarded development following protein-energy malnutrition (E45)
E64.1	Sequelae of vitamin A deficiency
E64.2	Sequelae of vitamin C deficiency
E64.3	Sequelae of rickets Use additional code (M40.1, M41.5) if desired, to identify spinal deformity.
E64.8	Sequelae of other nutritional deficiencies
E64.9	Sequelae of unspecified nutritional deficiency

Obesity and other hyperalimentation (E65-E68)

Fat pad
Obesity Excludes: adiposogenital dystrophy (E23.6) lipomatosis: • NOS (E88.2) • dolorosa [Dercum] (E88.2) Prader-Willi syndrome (Q87.1)
Obesity due to excess calories
Drug-induced obesity Use additional external cause code (Chapter XX), if desired, to identify drug.
Extreme obesity with alveolar hypoventilation Pickwickian syndrome
Other obesity Morbid obesity
Obesity, unspecified Simple obesity NOS
Other hyperalimentation Excludes: hyperalimentation NOS (R63.2) sequelae of hyperalimentation (E68)
Hypervitaminosis A
Hypercarotenaemia
Megavitamin-B ₆ syndrome
Hypervitaminosis D

E67.8 Other specified hyperalimentation

E68 Sequelae of hyperalimentation

Note: Not to be used for chronic hyperalimentation. Code these to current

hyperalimentation.

Metabolic disorders (E70-E90)

Excludes: androgen resistance syndrome (E34.5)

congenital adrenal hyperplasia (E25.0) Ehlers-Danlos syndrome (Q79.6)

haemolytic anaemias due to enzyme disorders (D55.-)

Marfan's syndrome (Q87.4) 5-α-reductase deficiency (E29.1)

E70 Disorders of aromatic amino-acid metabolism

E70.0 Classical phenylketonuria

E70.1 Other hyperphenylalaninaemias

E70.2 Disorders of tyrosine metabolism

Alkaptonuria

Hypertyrosinaemia

Ochronosis Tyrosinaemia Tyrosinosis

E70.3 Albinism

Albinism:

- ocular
- oculocutaneous

Syndrome:

- Chediak(-Steinbrinck)-Higashi
- Cross
- Hermansky-Pudlak

E70.8 Other disorders of aromatic amino-acid metabolism

Disorders of:

- histidine metabolism
- tryptophan metabolism

E70.9 Disorder of aromatic amino-acid metabolism, unspecified

Disorders of branched-chain amino-acid metabolism and fatty-acid metabolism

E71.0 Maple-syrup-urine disease

E71.1 Other disorders of branched-chain amino-acid metabolism

Hyperleucine-isoleucinaemia

Hypervalinaemia

Isovaleric acidaemia

Methylmalonic acidaemia

Propionic acidaemia

E71.2 Disorder of branched-chain amino-acid metabolism, unspecified

E71.3 Disorders of fatty-acid metabolism

Adrenoleukodystrophy [Addison-Schilder] Muscle carnitine palmityltransferase deficiency

Excludes: Schilder's disease (G37.0)

Other disorders of amino-acid metabolism

Excludes: abnormal findings without manifest disease (R70-R89) disorders of:

- aromatic amino-acid metabolism (E70.-)
- branched-chain amino-acid metabolism (E71.0-E71.2)
- fatty-acid metabolism (E71.3)
- purine and pyrimidine metabolism (E79.-)

gout (M10.-)

E72.0 Disorders of amino-acid transport

Cystinuria Cystinuria

Fanconi(-de Toni)(-Debré) syndrome

Hartnup's disease Lowe's syndrome

Excludes: disorders of tryptophan metabolism (E70.8)

E72.1 Disorders of sulfur-bearing amino-acid metabolism

Cystathioninuria Homocystinuria Methioninaemia

Sulfite oxidase deficiency

Excludes: transcobalamin II deficiency (D51.2)

E72.2 Disorders of urea cycle metabolism

Argininaemia

Argininosuccinic aciduria

Citrullinaemia

Hyperammonaemia

Excludes: disorders of ornithine metabolism (E72.4)

E72.3 Disorders of lysine and hydroxylysine metabolism

Glutaric aciduria Hydroxylysinaemia Hyperlysinaemia

Excludes: Refsum's disease (G60.1)

Zellweger's syndrome (Q87.8)

E72.4 Disorders of ornithine metabolism

Ornithinaemia (types I, II)

E72.5 Disorders of glycine metabolism

Hyperhydroxyprolinaemia Hyperprolinaemia (types I, II) Non-ketotic hyperglycinaemia

Sarcosinaemia

E72.8	Other specified disorders of amino-acid metabolis Disorders of:
	 β-amino-acid metabolism
	 γ-glutamyl cycle
E72.9	Disorder of amino-acid metabolism, unspecified
E73	Lactose intolerance
E73.0	Congenital lactase deficiency
E73.1	Secondary lactase deficiency
E73.8	Other lactose intolerance
E73.9	Lactose intolerance, unspecified
E74	Other disorders of carbohydrate metabolism Excludes: increased secretion of glucagon (E16.3) diabetes mellitus (E10-E14) hypoglycaemia NOS (E16.2) mucopolysaccharidosis (E76.0-E76.3)
E74.0	Glycogen storage disease
	Cardiac glycogenosis Disease:
	Andersen
	• Cori
	▼ C011

ForbesHersMcArdlePompeTaruiTauri

• von Gierke

Liver phosphorylase deficiency

ENDOCRINE, NUTRITIONAL AND METABOLIC DISEASES

E74.1 Disorders of fructose metabolism

Essential fructosuria

Fructose-1,6-diphosphatase deficiency

Hereditary fructose intolerance

E74.2 Disorders of galactose metabolism

Galactokinase deficiency

Galactosaemia

E74.3 Other disorders of intestinal carbohydrate absorption

Glucose-galactose malabsorption

Sucrase deficiency

Excludes: lactose intolerance (E73.-)

E74.4 Disorders of pyruvate metabolism and gluconeogenesis

Deficiency of:

- phosphoenolpyruvate carboxykinase
- pyruvate:
 - carboxylase
 - dehydrogenase

Excludes: with anaemia (D55.-)

E74.8 Other specified disorders of carbohydrate metabolism

Essential pentosuria

Oxalosis

Oxaluria

Renal glycosuria

E74.9 Disorder of carbohydrate metabolism, unspecified

E75

Disorders of sphingolipid metabolism and other lipid storage disorders

Excludes: mucolipidosis, types I-III (E77.0-E77.1)

Refsum's disease (G60.1)

E75.0 GM_2 gangliosidosis

Disease:

- Sandhoff
- Tay-Sachs

GM₂ gangliosidosis:

- NOS
- adult
- juvenile

E75.1 Other gangliosidosis

Gangliosidosis:

- NOS
- GM₁
- GM₃

Mucolipidosis IV

E75.2 Other sphingolipidosis

Disease:

- Fabry(-Anderson)
- Gaucher
- Krabbe
- Niemann-Pick

Faber's syndrome

Metachromatic leukodystrophy

Sulfatase deficiency

Excludes: adrenoleukodystrophy [Addison-Schilder] (E71.3)

E75.3 Sphingolipidosis, unspecified

E75.4 Neuronal ceroid lipofuscinosis

Disease:

- Batten
- Bielschowsky-Jansky
- Kufs
- Spielmeyer-Vogt

ENDOCRINE, NUTRITIONAL AND METABOLIC DISEASES

Cerebrotendinous cholesterosis [van Bogaert-Scherer-Epstein] Wolman's disease E75.6 Lipid storage disorder, unspecified Disorders of glycosaminoglycan metabolism **E76** E76.0 Mucopolysaccharidosis, type I Syndrome: Hurler • Hurler-Scheie Scheie E76.1 Mucopolysaccharidosis, type II Hunter's syndrome E76.2 Other mucopolysaccharidoses β-Glucuronidase deficiency Mucopolysaccharidosis, types III, IV, VI, VII Syndrome: • Maroteaux-Lamy (mild) (severe) • Morquio(-like) (classic) • Sanfilippo (type B) (type C) (type D) E76.3 Mucopolysaccharidosis, unspecified E76.8 Other disorders of glucosaminoglycan metabolism E76.9 Disorder of glucosaminoglycan metabolism, unspecified Disorders of glycoprotein metabolism E77 E77.0 Defects in post-translational modification of lysosomal enzymes Mucolipidosis II [I-cell disease] Mucolipidosis III [pseudo-Hurler polydystrophy]

Other lipid storage disorders

E75.5

E77.1 Defects in glycoprotein degradation

Aspartylglucosaminuria

Fucosidosis

Mannosidosis

Sialidosis [mucolipidosis I]

E77.8 Other disorders of glycoprotein metabolism

E77.9 Disorder of glycoprotein metabolism, unspecified

E78 Disorders of lipoprotein metabolism and other lipidaemias

Excludes: sphingolipidosis (E75.0-E75.3)

E78.0 Pure hypercholesterolaemia

Familial hypercholesterolaemia

Fredrickson's hyperlipoproteinaemia, type IIa

Hyperbetalipoproteinaemia Hyperlipidaemia, group A

Low-density-lipoprotein-type [LDL] hyperlipoproteinaemia

E78.1 Pure hyperglyceridaemia

Endogenous hyperglyceridaemia

Fredrickson's hyperlipoproteinaemia, type IV

Hyperlipidaemia, group B

Hyperprebetalipoproteinaemia

Very-low-density-lipoprotein-type [VLDL] hyperlipoproteinaemia

E78.2 Mixed hyperlipidaemia

Broad- or floating-betalipoproteinaemia

Fredrickson's hyperlipoproteinaemia, type IIb or III

Hyperbetalipoproteinaemia with prebetalipoproteinaemia

Hypercholesterolaemia with endogenous hyperglyceridaemia

Hyperlipidaemia, group C

Tubero-eruptive xanthoma

Xanthoma tuberosum

Excludes: cerebrotendinous cholesterosis [van Bogaert-Scherer-Epstein] (E75.5)

ENDOCRINE, NUTRITIONAL AND METABOLIC DISEASES

E78.3 Hyperchylomicronaemia

Fredrickson's hyperlipoproteinaemia, type I or V

Hyperlipidaemia, group D Mixed hyperglyceridaemia

E78.4 Other hyperlipidaemia

Familial combined hyperlipidaemia

E78.5 Hyperlipidaemia, unspecified

E78.6 Lipoprotein deficiency

Abetalipoproteinaemia

High-density lipoprotein deficiency

Hypoalphalipoproteinaemia

Hypobetalipoproteinaemia (familial)

Lecithin cholesterol acyltransferase deficiency

Tangier disease

E78.8 Other disorders of lipoprotein metabolism

E78.9 Disorder of lipoprotein metabolism, unspecified

E79 Disorders of purine and pyrimidine metabolism

Excludes: calculus of kidney (N20.0)

combined immunodeficiency disorders (D81.-)

gout (M10.-)

orotaciduric anaemia (D53.0) xeroderma pigmentosum (Q82.1)

E79.0 Hyperuricaemia without signs of inflammatory arthritis and tophaceous

disease

Asymptomatic hyperuricaemia

E79.1 Lesch-Nyhan syndrome

E79.8 Other disorders of purine and pyrimidine metabolism

Hereditary xanthinuria

INTERNATIONAL CLASSIFICATION OF DISEASES

E79.9 Disorder of purine and pyrimidine metabolism, unspecified

E80 Disorders of porphyrin and bilirubin metabolism

Includes: defects of catalase and peroxidase

E80.0 Hereditary erythropoietic porphyria

Congenital erythropoietic porphyria Erythropoietic protoporphyria

E80.1 Porphyria cutanea tarda

E80.2 Other porphyria

Hereditary coproporphyria Porphyria:

- NOS
- acute intermittent (hepatic)

Use additional external cause code (Chapter XX), if desired, to identify cause.

E80.3 Defects of catalase and peroxidase

Acatalasia [Takahara]

E80.4 Gilbert's syndrome

E80.5 Crigler-Najjar syndrome

E80.6 Other disorders of bilirubin metabolism

Dubin-Johnson syndrome

Rotor's syndrome

E80.7 Disorder of bilirubin metabolism, unspecified

E83 Disorders of mineral metabolism

Excludes: dietary mineral deficiency (E58-E61) parathyroid disorders (E20-E21) vitamin D deficiency (E55.-)

E83.0 Disorders of copper metabolism

Menkes' (kinky hair)(steely hair) disease

Wilson's disease

ENDOCRINE, NUTRITIONAL AND METABOLIC DISEASES

E83.1 Disorders of iron metabolism

Haemochromatosis

Excludes: anaemia:

- iron deficiency (D50.-)
- sideroblastic (D64.0-D64.3)

E83.2 Disorders of zinc metabolism

Acrodermatitis enteropathica

E83.3 Disorders of phosphorus metabolism

Acid phosphatase deficiency Familial hypophosphataemia Hypophosphatasia Vitamin-D-resistant:

- osteomalacia
- rickets

Excludes: adult osteomalacia (M83.-) osteoporosis (M80-M81)

E83.4 Disorders of magnesium metabolism

Hypermagnesaemia Hypomagnesaemia

E83.5 Disorders of calcium metabolism

Familial hypocalciuric hypercalcaemia Idiopathic hypercalciuria

Excludes: chondrocalcinosis (M11.1-M11.2) hyperparathyroidism (E21.0-E21.3)

INTERNATIONAL CLASSIFICATION OF DISEASES

E83.8	Other disorders of mineral metabolism
E83.9	Disorder of mineral metabolism, unspecified
E84	Cystic fibrosis Includes: mucoviscidosis
E84.0	Cystic fibrosis with pulmonary manifestations
E84.1	Cystic fibrosis with intestinal manifestations Meconium ileus† (P75*)
	<i>Excludes:</i> meconium obstruction in cases where cystic fibrosis is known not to be present (P76.0)
E84.8	Cystic fibrosis with other manifestations Cystic fibrosis with combined manifestations
E84.9	Cystic fibrosis, unspecified
E85	Amyloidosis Excludes: Alzheimer's disease (G30)
E85.0	Non-neuropathic heredofamilial amyloidosis Familial Mediterranean fever Hereditary amyloid nephropathy
E85.1	Neuropathic heredofamilial amyloidosis Amyloid polyneuropathy (Portuguese)
E85.2	Heredofamilial amyloidosis, unspecified
E85.3	Secondary systemic amyloidosis Haemodialysis-associated amyloidosis
E85.4	Organ-limited amyloidosis Localized amyloidosis
E85.8	Other amyloidosis
E85.9	Amyloidosis, unspecified

ENDOCRINE, NUTRITIONAL AND METABOLIC DISEASES

E86 Volume depletion

Dehydration

Depletion of volume of plasma or extracellular fluid

Hypovolaemia

Excludes: dehydration of newborn (P74.1)

hypovolaemic shock:

- NOS (R57.1)
- postoperative (T81.1)
- traumatic (T79.4)

Other disorders of fluid, electrolyte and acid-base balance

E87.0 Hyperosmolality and hypernatraemia

Sodium [Na] excess Sodium [Na] overload

E87.1 Hypo-osmolality and hyponatraemia

Sodium [Na] deficiency

Excludes: Syndrome of inappropriate secretion of antidiuretic hormone (E22.2)

E87.2 Acidosis

Acidosis:

- NOS
- lactic
- metabolic
- respiratory

Excludes: diabetic acidosis (E10-E14 with common fourth character .1)

E87.3 Alkalosis

Alkalosis:

- NOS
- metabolic
- respiratory

E87.4 Mixed disorder of acid-base balance

INTERNATIONAL CLASSIFICATION OF DISEASES

E87.5 Hyperkalaemia

Potassium [K] excess Potassium [K] overload

E87.6 Hypokalaemia

Potassium [K] deficiency

E87.7 Fluid overload

Excludes: oedema (R60.-)

E87.8 Other disorders of electrolyte and fluid balance, not elsewhere classified

Electrolyte imbalance NOS

Hyperchloraemia Hypochloraemia

E88 Other metabolic disorders

Excludes: histiocytosis X (chronic) (D76.0)

Use additional external cause code (Chapter XX), if desired, to identify drug, if drug-induced.

E88.0 Disorders of plasma-protein metabolism, not elsewhere classified

 α -1-Antitrypsin deficiency

Bisalbuminaemia

Excludes: disorder of lipoprotein metabolism (E78.-)

monoclonal gammopathy (D47.2)

polyclonal hypergammaglobulinaemia (D89.0) Waldenström's macroglobulinaemia (C88.0)

E88.1 Lipodystrophy, not elsewhere classified

Lipodystrophy NOS

Excludes: Whipple's disease (K90.8)

E88.2 Lipomatosis, not elsewhere classified

Lipomatosis:

- NOS
- dolorosa [Dercum]

ENDOCRINE, NUTRITIONAL AND METABOLIC DISEASES

E88.8	Other specified metabolic disorders Launois-Bensaude adenolipomatosis Trimethylaminuria		
E88.9	Metabolic disorder, unspecified		
E89	Postprocedural endocrine and metabolic disorders, not elsewhere classified		
E89.0	Postprocedural hypothyroidism Postirradiation hypothyroidism Postsurgical hypothyroidism		
E89.1	Postprocedural hypoinsulinaemia Postpancreatectomy hyperglycaemia Postsurgical hypoinsulinaemia		
E89.2	Postprocedural hypoparathyroidism Parathyroprival tetany		
E89.3	Postprocedural hypopituitarism Postirradiation hypopituitarism		
E89.4	Postprocedural ovarian failure		
E89.5	Postprocedural testicular hypofunction		
E89.6	Postprocedural adrenocortical(-medullary) hypofunction		
E89.8	Other postprocedural endocrine and metabolic disorders		
E89.9	Postprocedural endocrine and metabolic disorder, unspecified		
E90*	Nutritional and metabolic disorders in diseases classified elsewhere		

CHAPTER V

Mental and behavioural disorders (F00-F99)

Includes: disorders of psychological development

Excludes: symptoms, signs and abnormal clinical laboratory findings, not elsewhere classified

(R00-R99)

This chapter contains the following blocks:

F00-F09	Organic, including symptomatic, mental disorders
F10-F19	Mental and behavioural disorders due to psychoactive substance use
F20-F29	Schizophrenia, schizotypal and delusional disorders
F30-F39	Mood [affective] disorders
F40-F48	Neurotic, stress-related and somatoform disorders
F50-F59	Behavioural syndromes associated with physiological disturbances and physical
	factors
F60-F69	Disorders of adult personality and behaviour
F70-F79	Mental retardation
F80-F89	Disorders of psychological development
F90-F98	Behavioural and emotional disorders with onset usually occurring in childhood and
	adolescence
F99	Unspecified mental disorder

Asterisk categories for this chapter are provided as follows:

F00*	Dementia in Alzheimer's disease
F02*	Dementia in other diseases classified elsewhere

Organic, including symptomatic, mental disorders (F00-F09)

This block comprises a range of mental disorders grouped together on the basis of their having in common a demonstrable etiology in cerebral disease, brain injury, or other insult leading to cerebral dysfunction. The dysfunction may be primary, as in diseases, injuries, and insults that affect the brain directly and selectively; or secondary, as in systemic diseases and disorders that attack the brain only as one of the multiple organs or systems of the body that are involved.

Dementia (F00-F03) is a syndrome due to disease of the brain, usually of a chronic or progressive nature, in which there is disturbance of multiple higher cortical functions, including memory, thinking, orientation, comprehension, calculation, learning capacity, language, and judgement. Consciousness is not clouded. The impairments of cognitive function are commonly accompanied, and occasionally preceded, by deterioration in emotional control, social behaviour, or motivation. This syndrome occurs in Alzheimer's disease, in cerebrovascular disease, and in other conditions primarily or secondarily affecting the brain.

Use additional code, if desired, to identify the underlying disease.



Dementia in Alzheimer's disease (G30.-†)

Alzheimer's disease is a primary degenerative cerebral disease of unknown etiology with characteristic neuropathological and neurochemical features. The disorder is usually insidious in onset and develops slowly but steadily over a period of several years.

F00.0* Dementia in Alzheimer's disease with early onset (G30.0†)

Dementia in Alzheimer's disease with onset before the age of 65, with a relatively rapid deteriorating course and with marked multiple disorders of the higher cortical functions.

Alzheimer's disease, type 2 Presenile dementia, Alzheimer's type Primary degenerative dementia of the Alzheimer's type, presenile onset

F00.1* Dementia in Alzheimer's disease with late onset (G30.1†)

Dementia in Alzheimer's disease with onset after the age of 65, usually in the late 70s or thereafter, with a slow progression, and with memory impairment as the principal feature.

Alzheimer's disease, type 1

Primary degenerative dementia of the Alzheimer's type, senile onset Senile dementia, Alzheimer's type

F00.2* Dementia in Alzheimer's disease, atypical or mixed type (G30.8†)

Atypical dementia, Alzheimer's type

F00.9* Dementia in Alzheimer's disease, unspecified (G30.9†)

F01 Vascular dementia

Vascular dementia is the result of infarction of the brain due to vascular disease, including hypertensive cerebrovascular disease. The infarcts are usually small but cumulative in their effect. Onset is usually in later life.

Includes: arteriosclerotic dementia

F01.0 Vascular dementia of acute onset

Usually develops rapidly after a succession of strokes from cerebrovascular thrombosis, embolism or haemorrhage. In rare cases, a single large infarcation may be the cause.

F01.1 Multi-infarct dementia

Gradual in onset, following a number of transient ischaemic episodes which produce an accumulation of infarcts in the cerebral parenchyma.

Predominantly cortical dementia

F01.2 Subcortical vascular dementia

Includes cases with a history of hypertension and foci of ischaemic destruction in the deep white matter of the cerebral hemispheres. The cerebral cortex is usually preserved and this contrasts with the clinical picture which may closely resemble that of dementia in Alzheimer's disease.

F01.3 Mixed cortical and subcortical vascular dementia

F01.8 Other vascular dementia

F01.9 Vascular dementia, unspecified

F02*

Dementia in other diseases classified elsewhere

Cases of dementia due, or presumed to be due, to causes other than Alzheimer's disease or cerebrovascular disease. Onset may be at any time in life, though rarely in old age.

F02.0* Dementia in Pick's disease (G31.0†)

A progressive dementia, commencing in middle age, characterized by early, slowly progressing changes of character and social deterioration, followed by impairment of intellect, memory, and language functions, with apathy, euphoria and, occasionally, extrapyramidal phenomena.

F02.1* Dementia in Creutzfeldt-Jakob disease (A81.0†)

A progressive dementia with extensive neurological signs, due to specific neuropathological changes that are presumed to be caused by a transmissible agent. Onset is usually in middle or later life, but may be at any adult age. The course is subacute, leading to death within one to two years.

F02.2* Dementia in Huntington's disease (G10†)

A dementia occurring as part of a widespread degeneration of the brain. The disorder is transmitted by a single autosomal dominant gene. Symptoms typically emerge in the third and fourth decade. Progression is slow, leading to death usually within 10 to 15 years.

Dementia in Huntington's chorea

F02.3* Dementia in Parkinson's disease (G20†)

A dementia developing in the course of established Parkinson's disease. No particular distinguishing clinical features have yet been demonstrated.

Dementia in:

- paralysis agitans
- parkinsonism

F02.4* Dementia in human immunodeficiency virus [HIV] disease (B22.0†)

Dementia developing in the course of HIV disease, in the absence of a concurrent illness or condition other than HIV infection that could explain the clinical features.

F02.8* Dementia in other specified diseases classified elsewhere

Dementia in:

- cerebral lipidosis (E75.-†)
- epilepsy (G40.-†)
- hepatolenticular degeneration (E83.0†)
- hypercalcaemia (E83.5†)
- hypothyroidism, acquired (E01.-†, E03.-†)
- intoxications (T36-T65†)
- multiple sclerosis (G35†)
- neurosyphilis (A52.1†)
- niacin deficiency [pellagra] (E52†)
- polyarteritis nodosa (M30.0†)
- systemic lupus erythematosus (M32.-†)
- trypanosomiasis (B56.-†, B57.-†)
- vitamin B₁₂ deficiency (E53.8†)

F03 Unspecified dementia

Includes: Presenile:

- dementia NOS
- psychosis NOS

Senile:

- dementia:
 - NOS
 - depressed or paranoid type
- psychosis NOS

Excludes: senile dementia with delirium or acute confusional state (F05.1) senility NOS (R54)

F04

Organic amnesic syndrome, not induced by alcohol and other psychoactive substances

A syndrome of prominent impairment of recent and remote memory while immediate recall is preserved, with reduced ability to learn new material and disorientation in time. Confabulation may be a marked feature, but perception and other cognitive functions, including the intellect, are usually intact. The prognosis depends on the course of the underlying lesion.

Korsakov's psychosis or syndrome, nonalcoholic

Excludes: amnesia:

- NOS (R41.3)
- anterograde (R41.1)
- dissociative (F44.0)
- retrograde (R41.2)

Korsakov's syndrome:

- alcohol-induced or unspecified (F10.6)
- induced by other psychoactive substances (F11-F19 with common fourth character .6)

F05

Delirium, not induced by alcohol and other psychoactive substances

An etiologically nonspecific organic cerebral syndrome characterized by concurrent disturbances of consciousness and attention, perception, thinking, memory, psychomotor behaviour, emotion, and the sleep-wake schedule. The duration is variable and the degree of severity ranges from mild to very severe.

Includes: acute or subacute:

- brain syndrome
- confusional state (nonalcoholic)
- infective psychosis
- organic reaction
- psycho-organic syndrome

Excludes: delirium tremens, alcohol-induced or unspecified (F10.4)

F05.0 Delirium not superimposed on dementia, so described

F05.1 Delirium superimposed on dementia

Conditions meeting the above criteria but developing in the course of a dementia (F00-F03)

F05.8 Other delirium

Delirium of mixed origin

F05.9 Delirium, unspecified

F06

Other mental disorders due to brain damage and dysfunction and to physical disease

Includes miscellaneous conditions causally related to brain disorder due to primary cerebral disease, to systemic disease affecting the brain secondarily, to exogenous toxic substances or hormones, to endocrine disorders, or to other somatic illnesses.

Excludes: associ

associated with:

- delirium (F05.-)
- dementia as classified in F00-F03 resulting from use of alcohol and other psychoactive substances (F10-F19)

F06.0 Organic hallucinosis

A disorder of persistent or recurrent hallucinations, usually visual or auditory, that occur in clear consciousness and may or may not be recognized by the subject as such. Delusional elaboration of the hallucinations may occur, but delusions do not dominate the clinical picture; insight may be preserved.

Organic hallucinatory state (nonalcoholic)

Excludes: alcoholic hallucinosis (F10.5)

schizophrenia (F20.-)

F06.1 Organic catatonic disorder

A disorder of diminished (stupor) or increased (excitement) psychomotor activity associated with catatonic symptoms. The extremes of psychomotor disturbance may alternate.

Excludes: catatonic schizophrenia (F20.2)

stupor:

- NOS (R40.1)
- dissociative (F44.2)

F06.2 Organic delusional [schizophrenia-like] disorder

A disorder in which persistent or recurrent delusions dominate the clinical picture. The delusions may be accompanied by hallucinations. Some features suggestive of schizophrenia, such as bizarre hallucinations or thought disorder, may be present.

Paranoid and paranoid-hallucinatory organic states Schizophrenia-like psychosis in epilepsy

Excludes: disorder:

- acute and transient psychotic (F23.-)
- persistent delusional (F22.-)
- psychotic drug-induced (F11-F19 with common fourth character .5) schizophrenia (F20.-)

F06.3 Organic mood [affective] disorders

Disorders characterized by a change in mood or affect, usually accompanied by a change in the overall level of activity, depressive, hypomanic, manic or bipolar (see F30-F38), but arising as a consequence of an organic disorder.

Excludes: mood disorders, nonorganic or unspecified (F30-F39)

F06.4 Organic anxiety disorder

A disorder characterized by the essential descriptive features of a generalized anxiety disorder (F41.1), a panic disorder (F41.0), or a combination of both, but arising as a consequence of an organic disorder.

Excludes: anxiety disorders, nonorganic or unspecified (F41.-)

F06.5 Organic dissociative disorder

A disorder characterized by a partial or complete loss of the normal integration between memories of the past, awareness of identity and immediate sensations, and control of bodily movements (see F44.-), but arising as a consequence of an organic disorder.

Excludes: dissociative [conversion] disorders, nonorganic or unspecified (F44.-)

F06.6 Organic emotionally labile [asthenic] disorder

A disorder characterized by emotional incontinence or lability, fatigability, and a variety of unpleasant physical sensations (e.g. dizziness) and pains, but arising as a consequence of an organic disorder.

Excludes: somatoform disorders, nonorganic or unspecified (F45.-)

F06.7 Mild cognitive disorder

A disorder characterized by impairment of memory, learning difficulties, and reduced ability to concentrate on a task for more than brief periods. There is often a marked feeling of mental fatigue when mental tasks are attempted, and new learning is found to be subjectively difficult even when objectively successful. None of these symptoms is so severe that a diagnosis of either dementia (F00-F03) or delirium (F05.-) can be made. This diagnosis should be made only in association with a specified physical disorder, and should not be made in the presence of any of the mental or behavioural disorders classified to F10-F99. The disorder may precede, accompany, or follow a wide variety of infections and physical disorders, both cerebral and systemic, but direct evidence of cerebral involvement is not necessarily present. It can be differentiated from postencephalitic syndrome (F07.1) and postconcussional syndrome (F07.2) by its different etiology, more restricted range of generally milder symptoms, and usually shorter duration.

F06.8 Other specified mental disorders due to brain damage and dysfunction and to physical disease

Epileptic psychosis NOS

F06.9 Unspecified mental disorder due to brain damage and dysfunction and to physical disease

Organic:

F07

- brain syndrome NOS
- mental disorder NOS

Personality and behavioural disorders due to brain disease, damage and dysfunction

Alteration of personality and behaviour can be a residual or concomitant disorder of brain disease, damage or dysfunction.

F07.0 Organic personality disorder

A disorder characterized by a significant alteration of the habitual patterns of behaviour displayed by the subject premorbidly, involving the expression of emotions, needs and impulses. Impairment of cognitive and thought functions, and altered sexuality may also be part of the clinical picture.

Organic:

- pseudopsychopathic personality
- pseudoretarded personality

Syndrome:

- frontal lobe
- limbic epilepsy personality
- lobotomy
- postleucotomy

Excludes:

enduring personality change after:

- catastrophic experience (F62.0)
- psychiatric illness (F62.1) postconcussional syndrome (F07.2) postencephalitic syndrome (F07.1) specific personality disorder (F60.-)

F07.1 Postencephalitic syndrome

Residual nonspecific and variable behavioural change following recovery from either viral or bacterial encephalitis. The principal difference between this disorder and the organic personality disorders is that it is reversible.

Excludes: organic personality disorder (F07.0)

F07.2 Postconcussional syndrome

A syndrome that occurs following head trauma (usually sufficiently severe to result in loss of consciousness) and includes a number of disparate symptoms such as headache, dizziness, fatigue, irritability, difficulty in concentration and performing mental tasks, impairment of memory, insomnia, and reduced tolerance to stress, emotional excitement, or alcohol.

Postcontusional syndrome (encephalopathy) Post-traumatic brain syndrome, nonpsychotic F07.8 Other organic personality and behavioural disorders due to brain disease,

damage and dysfunction

Right hemispheric organic affective disorder

F07.9 Unspecified organic personality and behavioural disorder due to brain disease,

damage and dysfunction

Organic psychosyndrome

Unspecified organic or symptomatic mental disorder

Psychosis:

F09

• organic NOS

• symptomatic NOS

Excludes: psychosis NOS (F29)

Mental and behavioural disorders due to psychoactive substance use (F10-F19)

This block contains a wide variety of disorders that differ in severity and clinical form but that are all attributable to the use of one or more psychoactive substances, which may or may not have been medically prescribed. The third character of the code identifies the substance involved, and the fourth character specifies the clinical state. The codes should be used, as required, for each substance specified, but it should be noted that not all fourth-character codes are applicable to all substances.

Identification of the psychoactive substance should be based on as many sources of information as possible. These include self-report data, analysis of blood and other body fluids, characteristic physical and psychological symptoms, clinical signs and behaviour, and other evidence such as a drug being in the patient's possession or reports from informed third parties. Many drug users take more than one type of psychoactive substance. The main diagnosis should be classified, whenever possible, according to the substance or class of substances that has caused or contributed most to the presenting clinical syndrome. Other diagnoses should be coded when other psychoactive substances have been taken in intoxicating amounts (common fourth character .0) or to the extent of causing harm (common fourth character .1), dependence (common fourth character .2) or other disorders (common fourth character .3-.9).

Only in cases in which patterns of psychoactive substance-taking are chaotic and indiscriminate, or in which the contributions of different psychoactive substances are inextricably mixed, should the diagnosis of disorders resulting from multiple drug use (F19.-) be used.

Excludes: abuse of non-dependence-producing substances (F55)

The following fourth-character subdivisions are for use with categories F10-F19:

.0 Acute intoxication

A condition that follows the administration of a psychoactive substance resulting in disturbances in level of consciousness, cognition, perception, affect or behaviour, or other psycho-physiological functions and responses. The disturbances are directly related to the acute pharmacological effects of the substance and resolve with time, with complete recovery, except where tissue damage or other complications have arisen. Complications may include trauma, inhalation of vomitus, delirium, coma, convulsions, and other medical complications. The nature of these complications depends on the pharmacological class of substance and mode of administration.

Acute drunkenness in alcoholism

"Bad trips" (drugs)

Drunkenness NOS

DUI

DWI

Excess, excessive

Hangover

Inebriated

Influence of (alcohol)

Intemperence

Intoxication

Pathological intoxication

Trance and possession disorders in psychoactive substance intoxication

Excludes: intoxication meaning poisoning (T36-T50)

.1 Harmful use

A pattern of psychoactive substance use that is causing damage to health. The damage may be physical (as in cases of hepatitis from the self-administration of injected psychoactive substances) or mental (e.g. episodes of depressive disorder secondary to heavy consumption of alcohol).

Abuse

Chronic use

Heavy intake

Misuse

Over indulgence

Overdose

Problem

Psychoactive substance abuse

.2 Dependence syndrome

A cluster of behavioural, cognitive, and physiological phenomena that develop after repeated substance use and that typically include a strong desire to take the drug, difficulties in controlling its use, persisting in its use despite harmful consequences, a higher priority given to drug use than to other activities and obligations, increased tolerance, and sometimes a physical withdrawal state.

The dependence syndrome may be present for a specific psychoactive substance (e.g. tobacco, alcohol, or diazepam), for a class of substances (e.g. opioid drugs), or for a wider range of pharmacologically different psychoactive substances.

Absinthemia

Absinthism

Addiction

Alcoholism

Chronic alcoholism

Chronic drunkenness

Continual excessive drinking

Dependence

Dipsomania

Drug addiction

Habit

Narcotism

Smoker's syndrome

Tobaccoism

.3 Withdrawal state

A group of symptoms of variable clustering and severity occurring on absolute or relative withdrawal of a psychoactive substance after persistent use of that substance. The onset and course of the withdrawal state are time-limited and are related to the type of psychoactive substance and dose being used immediately before cessation or reduction of use. The withdrawal state may be complicated by convulsions.

.4 Withdrawal state with delirium

A condition where the withdrawal state as defined in the common fourth character .3 is complicated by delirium as defined in F05.-. Convulsions may also occur. When organic factors are also considered to play a role in the etiology, the condition should be classified to F05.8.

Delirium tremens (alcohol-induced)

.5 Psychotic disorder

A cluster of psychotic phenomena that occur during or following psychoactive substance use but that are not explained on the basis of acute intoxication alone and do not form part of a withdrawal state. The disorder is characterized by hallucinations (typically auditory, but often in more than one sensory modality), perceptual distortions, delusions (often of a paranoid or persecutory nature), psychomotor disturbances (excitement or stupor), and an abnormal affect, which may range from intense fear to ecstasy. The sensorium is usually clear but some degree of clouding of consciousness, though not severe confusion, may be present.

Alcoholic:

- hallucinosis
- jealousy
- paranoia
- psychosis NOS

Excludes: alcohol- or other psychoactive substance-induced residual and late-onset psychotic disorder (F10-F19 with common fourth character .7)

.6 Amnesic syndrome

A syndrome associated with chronic prominent impairment of recent and remote memory. Immediate recall is usually preserved and recent memory is characteristically more disturbed than remote memory. Disturbances of time sense and ordering of events are usually evident, as are difficulties in learning new material. Confabulation may be marked but is not invariably present. Other cognitive functions are usually relatively well preserved and amnesic defects are out of proportion to other disturbances.

Amnestic disorder, alcohol- or drug-induced Korsakov's psychosis or syndrome, alcohol- or other psychoactive substance-induced or unspecified

Excludes: nonalcoholic Korsakov's psychosis or syndrome (F04)

.7 Residual and late-onset psychotic disorder

A disorder in which alcohol- or psychoactive substance-induced changes of cognition, affect, personality, or behaviour persist beyond the period during which a direct psychoactive substance-related effect might reasonably be assumed to be operating. Onset of the disorder should be directly related to the use of the psychoactive substance. Cases in which initial onset of the state occurs later than episode(s) of such substance use should be coded here only where clear and strong evidence is available to attribute the state to the residual effect of the psychoactive substance. Flashbacks may be distinguished from psychotic state partly by their episodic nature, frequently of very short duration, and by their duplication of previous alcoholor other psychoactive substance-related experiences.

Alcoholic dementia NOS

Chronic alcoholic brain syndrome

Dementia and other milder forms of persisting impairment of cognitive functions

Flashbacks

Late-onset psychoactive substance-induced psychotic disorder

Posthallucinogen perception disorder

Residual:

- affective disorder
- disorder of personality and behaviour

Excludes: alcohol- or psychoactive substance-induced:

- Korsakov's syndrome (F10-F19 with common fourth character .6)
- psychotic state (F10-F19 with common fourth character .5)

.8 Other mental and behavioural disorders

.9 Unspecified mental and behavioural disorder

Consumption Drinking NOS

Ingested, Ingestion

Intake

Smoking (chain)(former)(life long)(packs per day)

Use, user, usage

INTERNATIONAL CLASSIFICATION OF DISEASES

Mental and behavioural disorders due to use of alcohol F10.-[See pages V-12—V-15 for subdivisions] Mental and behavioural disorders due to use of opioids [See pages V-12—V-15 for subdivisions] Mental and behavioural disorders due to use of cannabinoids [See pages V-12—V-15 for subdivisions] Mental and behavioural disorders due to use of sedatives or hypnotics [See pages V-12—V-15 for subdivisions] Mental and behavioural disorders due to use of cocaine [See pages V-12—V-15 for subdivisions] Mental and behavioural disorders due to use of other stimulants, including caffeine [See pages V-12—V-15 for subdivisions]

Mental and behavioural disorders due to use of hallucinogens F16.-[See pages V-12—V-15 for subdivisions]

Mental and behavioural disorders due to use of tobacco [See pages V-12—V-15 for subdivisions]

Mental and behavioural disorders due to use of volatile solvents [See pages V-12—V-15 for subdivisions]

Mental and behavioural disorders due to multiple drug use and use of other psychoactive substances

[See pages V-12—V-15 for subdivisions]

This category should be used when two or more psychoactive substances are known to be involved, but it is impossible to assess which substance is contributing most to the disorders. It should also be used when the exact identity of some or even all the psychoactive substances being used is uncertain or unknown, since many multiple drug users themselves often do not know the details of what they are taking.

Includes: misuse of drugs NOS

Schizophrenia, schizotypal and delusional disorders (F20-F29)

This block brings together schizophrenia, as the most important member of the group, schizotypal disorder, persistent delusional disorders, and a larger group of acute and transient psychotic disorders. Schizoaffective disorders have been retained here in spite of their controversial nature.

F20

Schizophrenia

The schizophrenic disorders are characterized in general by fundamental and characteristic distortions of thinking and perception, and affects that are inappropriate or blunted. Clear consciousness and intellectual capacity are usually maintained although certain cognitive deficits may evolve in the course of time. The most important psychopathological phenomena include thought echo; thought insertion or withdrawal; thought broadcasting; delusional perception and delusions of control; influence or passivity; hallucinatory voices commenting or discussing the patient in the third person; thought disorders and negative symptoms.

The course of schizophrenic disorders can be either continuous, or episodic with progressive or stable deficit, or there can be one or more episodes with complete or incomplete remission. The diagnosis of schizophrenia should not be made in the presence of extensive depressive or manic symptoms unless it is clear that schizophrenic symptoms antedate the affective disturbance. Nor should schizophrenia be diagnosed in the presence of overt brain disease or during states of drug intoxication or withdrawal. Similar disorders developing in the presence of epilepsy or other brain disease should be classified under F06.2, and those induced by psychoactive substances under F10-F19 with common fourth character .5.

Excludes:

schizophrenia:

- acute (undifferentiated) (F23.2)
- cyclic (F25.2)

schizophrenic reaction (F23.2) schizotypal disorder (F21)

F20.0 Paranoid schizophrenia

Paranoid schizophrenia is dominated by relatively stable, often paranoid delusions, usually accompanied by hallucinations, particularly of the auditory variety, and perceptual disturbances. Disturbances of affect, volition and speech, and catatonic symptoms, are either absent or relatively inconspicuous.

Paraphrenic schizophrenia

Excludes: involutional paranoid state (F22.8)

paranoia (F22.0)

F20.1 Hebephrenic schizophrenia

A form of schizophrenia in which affective changes are prominent, delusions and hallucinations fleeting and fragmentary, behaviour irresponsible and unpredictable, and mannerisms common. The mood is shallow and inappropriate, thought is disorganized, and speech is incoherent. There is a tendency to social isolation. Usually the prognosis is poor because of the rapid development of "negative" symptoms, particularly flattening of affect and loss of volition. Hebephrenia should normally be diagnosed only in adolescents or young adults.

Disorganized schizophrenia Hebephrenia

F20.2 Catatonic schizophrenia

Catatonic schizophrenia is dominated by prominent psychomotor disturbances that may alternate between extremes such as hyperkinesis and stupor, or automatic obedience and negativism. Constrained attitudes and postures may be maintained for long periods. Episodes of violent excitement may be a striking feature of the condition. The catatonic phenomena may be combined with a dream-like (oneiroid) state with vivid scenic hallucinations.

Catatonic stupor Schizophrenic:

- catalepsy
- catatonia
- flexibilitas cerea

F20.3 Undifferentiated schizophrenia

Psychotic conditions meeting the general diagnostic criteria for schizophrenia but not conforming to any of the subtypes in F20.0-F20.2, or exhibiting the features of more than one of them without a clear predominance of a particular set of diagnostic characteristics.

Atypical schizophrenia

Excludes: acute schizophrenia-like psychotic disorder (F23.2)

chronic undifferentiated schizophrenia (F20.5)

post-schizophrenic depression (F20.4)

F20.4 Post-schizophrenic depression

A depressive episode, which may be prolonged, arising in the aftermath of a schizophrenic illness. Some schizophrenic symptoms, either "positive" or "negative", must still be present but they no longer dominate the clinical picture. These depressive states are associated with an increased risk of suicide. If the patient no longer has any schizophrenic symptoms, a depressive episode should be diagnosed (F32.-). If schizophrenic symptoms are still florid and prominent, the diagnosis should remain that of the appropriate schizophrenic subtype (F20.0-F20.3).

F20.5 Residual schizophrenia

A chronic stage in the development of a schizophrenic illness in which there has been a clear progression from an early stage to a later stage characterized by long-term, though not necessarily irreversible, "negative" symptoms, e.g. psychomotor slowing; underactivity; blunting of affect; passivity and lack of initiative; poverty of quantity or content of speech; poor nonverbal communication by facial expression, eye contact, voice modulation and posture; poor self-care and social performance.

Chronic undifferentiated schizophrenia Restzustand (schizophrenic) Schizophrenic residual state

F20.6 Simple schizophrenia

A disorder in which there is an insidious but progressive development of oddities of conduct, inability to meet the demands of society, and decline in total performance. The characteristic negative features of residual schizophrenia (e.g. blunting of affect and loss of volition) develop without being preceded by any overt psychotic symptoms.

F20.8 Other schizophrenia

Cenesthopathic schizophrenia

Schizophreniform:

- disorder NOS
- psychosis NOS

Excludes: brief schizophreniform disorders (F23.2)

F20.9 Schizophrenia, unspecified

F21 Schizotypal disorder

A disorder characterized by eccentric behaviour and anomalies of thinking and affect which resemble those seen in schizophrenia, though no definite and characteristic schizophrenic anomalies occur at any stage. The symptoms may include a cold or inappropriate affect; anhedonia; odd or eccentric behaviour; a tendency to social withdrawal; paranoid or bizarre ideas not amounting to true delusions; obsessive ruminations; thought disorder and perceptual disturbances; occasional transient quasi-psychotic episodes with intense illusions, auditory or other hallucinations, and delusion-like ideas, usually occurring without external provocation. There is no definite onset and evolution and course are usually those of a personality disorder.

Latent schizophrenic reaction

Schizophrenia:

- borderline
- latent
- prepsychotic
- prodromal
- pseudoneurotic
- pseudopsychopathic

Schizotypal personality disorder

Excludes: Asperger's syndrome (F84.5)

schizoid personality disorder (F60.1)

F22 Persistent delusional disorders

Includes a variety of disorders in which long-standing delusions constitute the only, or the most conspicuous, clinical characteristic and which cannot be classified as organic, schizophrenic or affective. Delusional disorders that have lasted for less than a few months should be classified, at least temporarily, under F23.-.

F22.0 Delusional disorder

A disorder characterized by the development either of a single delusion or of a set of related delusions that are usually persistent and sometimes lifelong. The content of the delusion or delusions is very variable. Clear and persistent auditory hallucinations (voices), schizophrenic symptoms such as delusions of control and marked blunting of affect, and definite evidence of brain disease are all incompatible with this diagnosis. However, the presence of occasional or transitory auditory hallucinations, particularly in elderly patients, does not rule out this diagnosis, provided that they are not typically schizophrenic and form only a small part of the overall clinical picture.

Paranoia

Paranoid:

- psychosis
- state

Paraphrenia (late)

Sensitiver Beziehungswahn

Excludes: paranoid:

- personality disorder (F60.0)
- psychosis, psychogenic (F23.3)
- reaction (F23.3)
- schizophrenia (F20.0)

F22.8 Other persistent delusional disorders

Disorders in which the delusion or delusions are accompanied by persistent hallucinatory voices or by schizophrenic symptoms that do not justify a diagnosis of schizophrenia (F20.-).

Delusional dysmorphophobia Involutional paranoid state Paranoia querulans

F22.9 Persistent delusional disorder, unspecified

F23

Acute and transient psychotic disorders

A heterogeneous group of disorders characterized by the acute onset of psychotic symptoms such as delusions, hallucinations, and perceptual disturbances, and by the severe disruption of ordinary behaviour. Acute onset is defined as a crescendo development of a clearly abnormal clinical picture in about two weeks or less. For these disorders there is no evidence of organic causation. Perplexity and puzzlement are often present but disorientation for time, place and person is not persistent or severe enough to justify a diagnosis of organically caused delirium (F05.-). Complete recovery usually occurs within a few months, often within a few weeks or even days. If the disorder persists, a change in classification will be necessary. The disorder may or may not be associated with acute stress, defined as usually stressful events preceding the onset by one to two weeks.

F23.0 Acute polymorphic psychotic disorder without symptoms of schizophrenia

An acute psychotic disorder in which hallucinations, delusions or perceptual disturbances are obvious but markedly variable, changing from day to day or even from hour to hour. Emotional turmoil with intense transient feelings of happiness or ecstasy, or anxiety and irritability, is also frequently present. The polymorphism and instability are characteristic for the overall clinical picture and the psychotic features do not justify a diagnosis of schizophrenia (F20.-). These disorders often have an abrupt onset, developing rapidly within a few days, and they frequently show a rapid resolution of symptoms with no recurrence. If the symptoms persist the diagnosis should be changed to persistent delusional disorder (F22.-).

Bouffée délirante without symptoms of schizophrenia or unspecified Cycloid psychosis without symptoms of schizophrenia or unspecified

F23.1 Acute polymorphic psychotic disorder with symptoms of schizophrenia

An acute psychotic disorder in which the polymorphic and unstable clinical picture is present, as described in F23.0; despite this instability, however, some symptoms typical of schizophrenia are also in evidence for the majority of the time. If the schizophrenic symptoms persist the diagnosis should be changed to schizophrenia (F20.-).

Bouffée délirante with symptoms of schizophrenia Cycloid psychosis with symptoms of schizophrenia

F23.2 Acute schizophrenia-like psychotic disorder

An acute psychotic disorder in which the psychotic symptoms are comparatively stable and justify a diagnosis of schizophrenia, but have lasted for less than about one month; the polymorphic unstable features, as described in F23.0, are absent. If the schizophrenic symptoms persist the diagnosis should be changed to schizophrenia (F20.-).

Acute (undifferentiated) schizophrenia Brief schizophreniform:

- disorder
- psychosis

Oneirophrenia

Schizophrenic reaction

Excludes: organic delusional [schizophrenia-like] disorder (F06.2)

schizophreniform disorders NOS (F20.8)

F23.3 Other acute predominantly delusional psychotic disorders

Acute psychotic disorders in which comparatively stable delusions or hallucinations are the main clinical features, but do not justify a diagnosis of schizophrenia (F20.-). If the delusions persist the diagnosis should be changed to persistent delusional disorder (F22.-).

Paranoid reaction

Psychogenic paranoid psychosis

F23.8 Other acute and transient psychotic disorders

Any other specified acute psychotic disorders for which there is no evidence of organic causation and which do not justify classification to F23.0-F23.3.

F23.9 Acute and transient psychotic disorder, unspecified

Brief reactive psychosis NOS Reactive psychosis **F24**

Induced delusional disorder

A delusional disorder shared by two or more people with close emotional links. Only one of the people suffers from a genuine psychotic disorder; the delusions are induced in the other(s) and usually disappear when the people are separated.

Folie à deux

Induced:

- paranoid disorder
- psychotic disorder

F25

Schizoaffective disorders

Episodic disorders in which both affective and schizophrenic symptoms are prominent but which do not justify a diagnosis of either schizophrenia or depressive or manic episodes. Other conditions in which affective symptoms are superimposed on a pre-existing schizophrenic illness, or co-exist or alternate with persistent delusional disorders of other kinds, are classified under F20-F29. Mood-incongruent psychotic symptoms in affective disorders do not justify a diagnosis of schizoaffective disorder.

F25.0 Schizoaffective disorder, manic type

A disorder in which both schizophrenic and manic symptoms are prominent so that the episode of illness does not justify a diagnosis of either schizophrenia or a manic episode. This category should be used for both a single episode and a recurrent disorder in which the majority of episodes are schizoaffective, manic type.

Schizoaffective psychosis, manic type Schizophreniform psychosis, manic type

F25.1 Schizoaffective disorder, depressive type

A disorder in which both schizophrenic and depressive symptoms are prominent so that the episode of illness does not justify a diagnosis of either schizophrenia or a depressive episode. This category should be used for both a single episode and a recurrent disorder in which the majority of episodes are schizoaffective, depressive type.

Schizoaffective psychosis, depressive type Schizophreniform psychosis, depressive type F25.2 Schizoaffective disorder, mixed type

Cyclic schizophrenia

Mixed schizophrenic and affective psychosis

F25.8 Other schizoaffective disorders

F25.9 Schizoaffective disorder, unspecified

Schizoaffective psychosis NOS

F28 Other nonorganic psychotic disorders

Delusional or hallucinatory disorders that do not justify a diagnosis of schizophrenia (F20.-), persistent delusional disorders (F22.-), acute and transient psychotic disorders (F23.-), psychotic types of manic episode (F30.2), or severe depressive episode (F32.3).

Chronic hallucinatory psychosis

F29 Unspecified nonorganic psychosis

Psychosis NOS

Excludes: mental disorder NOS (F99)

organic or symptomatic psychosis NOS (F09)

Mood [affective] disorders (F30-F39)

This block contains disorders in which the fundamental disturbance is a change in affect or mood to depression (with or without associated anxiety) or to elation. The mood change is usually accompanied by a change in the overall level of activity; most of the other symptoms are either secondary to, or easily understood in the context of, the change in mood and activity. Most of these disorders tend to be recurrent and the onset of individual episodes can often be related to stressful events or situations.

F30

Manic episode

All the subdivisions of this category should be used only for a single episode. Hypomanic or manic episodes in individuals who have had one or more previous affective episodes (depressive, hypomanic, manic, or mixed) should be coded as bipolar affective disorder (F31.-).

Includes: bipolar disorder, single manic episode

F30.0 Hypomania

A disorder characterized by a persistent mild elevation of mood, increased energy and activity, and usually marked feelings of well-being and both physical and mental efficiency. Increased sociability, talkativeness, over-familiarity, increased sexual energy, and a decreased need for sleep are often present but not to the extent that they lead to severe disruption of work or result in social rejection. Irritability, conceit, and boorish behaviour may take the place of the more usual euphoric sociability. The disturbances of mood and behaviour are not accompanied by hallucinations or delusions.

F30.1 Mania without psychotic symptoms

Mood is elevated out of keeping with the patient's circumstances and may vary from carefree joviality to almost uncontrollable excitement. Elation is accompanied by increased energy, resulting in overactivity, pressure of speech, and a decreased need for sleep. Attention cannot be sustained, and there is often marked distractibility. Self-esteem is often inflated with grandiose ideas and overconfidence. Loss of normal social inhibitions may result in behaviour that is reckless, foolhardy, or inappropriate to the circumstances, and out of character.

F30.2 Mania with psychotic symptoms

In addition to the clinical picture described in F30.1, delusions (usually grandiose) or hallucinations (usually of voices speaking directly to the patient) are present, or the excitement, excessive motor activity, and flight of ideas are so extreme that the subject is incomprehensible or inaccessible to ordinary communication.

Mania with:

- mood-congruent psychotic symptoms
- mood-incongruent psychotic symptoms

Manic stupor

F30.8 Other manic episodes

F30.9 Manic episode, unspecified

Mania NOS

F31 Bipolar affective disorder

A disorder characterized by two or more episodes in which the patient's mood and activity levels are significantly disturbed, this disturbance consisting on some occasions of an elevation of mood and increased energy and activity (hypomania or mania) and on others of a lowering of mood and decreased energy and activity (depression). Repeated episodes of hypomania or mania only are classified as bipolar.

Includes: manic-depressive:

- illness
- psychosis
- reaction

Excludes: bipolar disorder, single manic episode (F30.-)

cyclothymia (F34.0)

F31.0 Bipolar affective disorder, current episode hypomanic

The patient is currently hypomanic, and has had at least one other affective episode (hypomanic, manic, depressive, or mixed) in the past.

F31.1 Bipolar affective disorder, current episode manic without psychotic symptoms The patient is currently manic, without psychotic symptoms (as in F30.1), and has

had at least one other affective episode (hypomanic, manic, depressive, or mixed) in the past.

F31.2 Bipolar affective disorder, current episode manic with psychotic symptoms

The patient is currently manic, with psychotic symptoms (as in F30.2), and has had at least one other affective episode (hypomanic, manic, depressive, or mixed) in the past.

F31.3 Bipolar affective disorder, current episode mild or moderate depression

The patient is currently depressed, as in a depressive episode of either mild or moderate severity (F32.0 or F32.1), and has had at least one authenticated hypomanic, manic, or mixed affective episode in the past.

F31.4 Bipolar affective disorder, current episode severe depression without psychotic symptoms

The patient is currently depressed, as in severe depressive episode without psychotic symptoms (F32.2), and has had at least one authenticated hypomanic, manic, or mixed affective episode in the past.

F31.5 Bipolar affective disorder, current episode severe depression with psychotic symptoms

The patient is currently depressed, as in severe depressive episode with psychotic symptoms (F32.3), and has had at least one authenticated hypomanic, manic, or mixed affective episode in the past.

F31.6 Bipolar affective disorder, current episode mixed

The patient has had at least one authenticated hypomanic, manic, depressive, or mixed affective episode in the past, and currently exhibits either a mixture or a rapid alteration of manic and depressive symptoms.

Excludes: single mixed affective episode (F38.0)

F31.7 Bipolar affective disorder, currently in remission

The patient has had at least one authenticated hypomanic, manic, or mixed affective episode in the past, and at least one other affective episode (hypomanic, manic, depressive, or mixed) in addition, but is not currently suffering from any significant mood disturbance, and has not done so for several months. Periods of remission during prophylactic treatment should be coded here.

F31.8 Other bipolar affective disorders

Bipolar II disorder Recurrent manic episodes NOS

F31.9 Bipolar affective disorder, unspecified

F32

Depressive episode

In typical mild, moderate, or severe depressive episodes, the patient suffers from lowering of mood, reduction of energy, and decrease in activity. Capacity for enjoyment, interest, and concentration is reduced, and marked tiredness after even minimum effort is common. Sleep is usually disturbed and appetite diminished. Self-esteem and self-confidence are almost always reduced and, even in the mild form, some ideas of guilt or worthlessness are often present. The lowered mood varies little from day to day, is unresponsive to circumstances and may be accompanied by so-called "somatic" symptoms, such as loss of interest and pleasurable feelings, waking in the morning several hours before the usual time, depression worst in the morning, marked psychomotor retardation, agitation, loss of appetite, weight loss, and loss of libido. Depending upon the number and severity of the symptoms, a depressive episode may be specified as mild, moderate or severe.

Includes: single episodes of:

- depressive reaction
- psychogenic depression
- reactive depression

Excludes: adjustment disorder (F43.2)

recurrent depressive disorder (F33.-)

when associated with conduct disorders in F91.- (F92.0)

F32.0 Mild depressive episode

Two or three of the above symptoms are usually present. The patient is usually distressed by these but will probably be able to continue with most activities.

F32.1 Moderate depressive episode

Four or more of the above symptoms are usually present and the patient is likely to have great difficulty in continuing with ordinary activities.

F32.2 Severe depressive episode without psychotic symptoms

An episode of depression in which several of the above symptoms are marked and distressing, typically loss of self-esteem and ideas of worthlessness or guilt. Suicidal thoughts and acts are common and a number of "somatic" symptoms are usually present.

Agitated depression Major depression Vital depression

single episode without psychotic symptoms

F32.3 Severe depressive episode with psychotic symptoms

An episode of depression as described in F32.2, but with the presence of hallucinations, delusions, psychomotor retardation, or stupor so severe that ordinary social activities are impossible; there may be danger to life from suicide, dehydration, or starvation. The hallucinations and delusions may or may not be mood-congruent.

Single episodes of:

- major depression with psychotic symptoms
- psychogenic depressive psychosis
- psychotic depression
- reactive depressive psychosis

F32.8 Other depressive episodes

Atypical depression

Single episodes of "masked" depression NOS

F32.9 Depressive episode, unspecified

Depression NOS

Depressive disorder NOS

F33 Recurrent depressive disorder

A disorder characterized by repeated episodes of depression as described for depressive episode (F32.-), without any history of independent episodes of mood elevation and increased energy (mania). There may, however, be brief episodes of mild mood elevation and overactivity (hypomania) immediately after a depressive episode, sometimes precipitated by antidepressant treatment. The more severe forms of recurrent depressive disorder (F33.2 and F33.3) have much in common with earlier concepts such as manic-depressive depression, melancholia, vital depression and endogenous depression. The first episode may occur at any age from childhood to old age, the onset may be either acute or insidious, and the duration varies from a few weeks to many months. The risk that a patient with recurrent depressive disorder will have an episode of mania never disappears completely, however many depressive episodes have been experienced. If such an episode does occur, the diagnosis should be changed to bipolar affective disorder (F31.-).

Includes: recurrent episodes of:

- · depressive reaction
- psychogenic depression
- reactive depression

seasonal depressive disorder

Excludes: recurrent brief depressive episodes (F38.1)

F33.0 Recurrent depressive disorder, current episode mild

A disorder characterized by repeated episodes of depression, the current episode being mild, as in F32.0, and without any history of mania.

F33.1 Recurrent depressive disorder, current episode moderate

A disorder characterized by repeated episodes of depression, the current episode being of moderate severity, as in F32.1, and without any history of mania.

F33.2 Recurrent depressive disorder, current episode severe without psychotic symptoms

A disorder characterized by repeated episodes of depression, the current episode being severe without psychotic symptoms, as in F32.2, and without any history of mania.

Endogenous depression without psychotic symptoms
Major depression, recurrent without psychotic symptoms
Manic-depressive psychosis, depressed type without psychotic symptoms
Vital depression, recurrent without psychotic symptoms

F33.3 Recurrent depressive disorder, current episode severe with psychotic symptoms

A disorder characterized by repeated episodes of depression, the current episode being severe with psychotic symptoms, as in F32.3, and with no previous episodes of mania.

Endogenous depression with psychotic symptoms Manic-depressive psychosis, depressed type with psychotic symptoms Recurrent severe episodes of:

- major depression with psychotic symptoms
- psychogenic depressive psychosis
- psychotic depression
- reactive depressive psychosis

F33.4 Recurrent depressive disorder, currently in remission

The patient has had two or more depressive episodes as described in F33.0-F33.3, in the past, but has been free from depressive symptoms for several months.

F33.8 Other recurrent depressive disorders

F33.9 Recurrent depressive disorder, unspecified

Monopolar depression NOS

F34

Persistent mood [affective] disorders

Persistent and usually fluctuating disorders of mood in which the majority of the individual episodes are not sufficiently severe to warrant being described as hypomanic or mild depressive episodes. Because they last for many years, and sometimes for the greater part of the patient's adult life, they involve considerable distress and disability. In some instances, recurrent or single manic or depressive episodes may become superimposed on a persistent affective disorder.

F34.0 Cyclothymia

A persistent instability of mood involving numerous periods of depression and mild elation, none of which is sufficiently severe or prolonged to justify a diagnosis of bipolar affective disorder (F31.-) or recurrent depressive disorder (F33.-). This disorder is frequently found in the relatives of patients with bipolar affective disorder. Some patients with cyclothymia eventually develop bipolar affective disorder.

Affective personality disorder Cycloid personality Cyclothymic personality

F34.1 Dysthymia

A chronic depression of mood, lasting at least several years, which is not sufficiently severe, or in which individual episodes are not sufficiently prolonged, to justify a diagnosis of severe, moderate, or mild recurrent depressive disorder (F33.-).

Depressive:

- neurosis
- personality disorder

Neurotic depression

Persistent anxiety depression

Excludes: anxiety depression (mild or not persistent) (F41.2)

F34.8 Other persistent mood [affective] disorders

F34.9 Persistent mood [affective] disorder, unspecified

F38 Other mood [affective] disorders

Any other mood disorders that do not justify classification to F30-F34, because they are not of sufficient severity or duration.

F38.0 Other single mood [affective] disorders

Mixed affective episode

F38.1 Other recurrent mood [affective] disorders

Recurrent brief depressive episodes

F38.8 Other specified mood [affective] disorders

Unspecified mood [affective] disorder

Affective psychosis NOS

Neurotic, stress-related and somatoform disorders (F40-F48)

Excludes: when associated with conduct disorder in F91.- (F92.8)

F40 Phobic anxiety disorders

A group of disorders in which anxiety is evoked only, or predominantly, in certain well-defined situations that are not currently dangerous. As a result these situations are characteristically avoided or endured with dread. The patient's concern may be focused on individual symptoms like palpitations or feeling faint and is often associated with secondary fears of dying, losing control, or going mad. Contemplating entry to the phobic situation usually generates anticipatory anxiety. Phobic anxiety and depression often coexist. Whether two diagnoses, phobic anxiety and depressive episode, are needed, or only one, is determined by the time course of the two conditions and by therapeutic considerations at the time of consultation.

F40.0 Agoraphobia

A fairly well-defined cluster of phobias embracing fears of leaving home, entering shops, crowds and public places, or traveling alone in trains, buses or planes. Panic disorder is a frequent feature of both present and past episodes. Depressive and obsessional symptoms and social phobias are also commonly present as subsidiary features. Avoidance of the phobic situation is often prominent, and some agoraphobics experience little anxiety because they are able to avoid their phobic situations.

Agoraphobia without history of panic disorder Panic disorder with agoraphobia

F40.1 Social phobias

Fear of scrutiny by other people leading to avoidance of social situations. More pervasive social phobias are usually associated with low self-esteem and fear of criticism. They may present as a complaint of blushing, hand tremor, nausea, or urgency of micturition, the patient sometimes being convinced that one of these secondary manifestations of their anxiety is the primary problem. Symptoms may progress to panic attacks.

Anthropophobia Social neurosis

F40.2 Specific (isolated) phobias

Phobias restricted to highly specific situations such as proximity to particular animals, heights, thunder, darkness, flying, closed spaces, urinating or defecating in public toilets, eating certain foods, dentistry, or the sight of blood or injury. Though the triggering situation is discrete, contact with it can evoke panic as in agoraphobia or social phobia.

Acrophobia Animal phobias Claustrophobia Simple phobia

Excludes: dysmorphophobia (nondelusional) (F45.2)

nosophobia (F45.2)

F40.8 Other phobic anxiety disorders

F40.9 Phobic anxiety disorder, unspecified

Phobia NOS
Phobic state NOS

F41 Other anxiety disorders

Disorders in which manifestation of anxiety is the major symptom and is not restricted to any particular environmental situation. Depressive and obsessional symptoms, and even some elements of phobic anxiety, may also be present, provided that they are clearly secondary or less severe.

F41.0 Panic disorder [episodic paroxysmal anxiety]

The essential feature is recurrent attacks of severe anxiety (panic), which are not restricted to any particular situation or set of circumstances and are therefore unpredictable. As with other anxiety disorders, the dominant symptoms include sudden onset of palpitations, chest pain, choking sensations, dizziness, and feelings of unreality (depersonalization or derealization). There is often also a secondary fear of dying, losing control, or going mad. Panic disorder should not be given as the main diagnosis if the patient has a depressive disorder at the time the attacks start; in these circumstances the panic attacks are probably secondary to depression.

Panic:

- attack
- state

Excludes: panic disorder with agoraphobia (F40.0)

F41.1 Generalized anxiety disorder

Anxiety that is generalized and persistent but not restricted to, or even strongly predominating in, any particular environmental circumstances (i.e. it is "free-floating"). The dominant symptoms are variable but include complaints of persistent nervousness, trembling, muscular tensions, sweating, lightheadedness, palpitations, dizziness, and epigastric discomfort. Fears that the patient or a relative will shortly become ill or have an accident are often expressed.

Anxiety:

- neurosis
- reaction
- state

Excludes: neurasthenia (F48.0)

F41.2 Mixed anxiety and depressive disorder

This category should be used when symptoms of anxiety and depression are both present, but neither is clearly predominant, and neither type of symptom is present to the extent that justifies a diagnosis if considered separately. When both anxiety and depressive symptoms are present and severe enough to justify individual diagnoses, both diagnoses should be recorded and this category should not be used.

Anxiety depression (mild or not persistent)

F41.3 Other mixed anxiety disorders

Symptoms of anxiety mixed with features of other disorders in F42-F48. Neither type of symptom is severe enough to justify a diagnosis if considered separately.

F41.8 Other specified anxiety disorders

Anxiety hysteria

F41.9 Anxiety disorder, unspecified

Anxiety NOS

F42 Obsessive-compulsive disorder

The essential feature is recurrent obsessional thoughts or compulsive acts. Obsessional thoughts are ideas, images, or impulses that enter the patient's mind again and again in a stereotyped form. They are almost invariably distressing and the patient often tries, unsuccessfully, to resist them. They are, however, recognized as his or her own thoughts, even though they are involuntary and often repugnant. Compulsive acts or rituals are stereotyped behaviours that are repeated again and again. They are not inherently enjoyable, nor do they result in the completion of inherently useful tasks. Their function is to prevent some objectively unlikely event, often involving harm to or caused by the patient, which he or she fears might otherwise occur. Usually, this behaviour is recognized by the patient as pointless or ineffectual and repeated attempts are made to resist. Anxiety is almost invariably present. If compulsive acts are resisted the anxiety gets worse.

Includes: anankastic neurosis

obsessive-compulsive neurosis

Excludes: obsessive-compulsive personality (disorder) (F60.5)

F42.0 Predominantly obsessional thoughts or ruminations

These may take the form of ideas, mental images, or impulses to act, which are nearly always distressing to the subject. Sometimes the ideas are an indecisive, endless consideration of alternatives, associated with an inability to make trivial but necessary decisions in day-to-day living. The relationship between obsessional ruminations and depression is particularly close and a diagnosis of obsessive-compulsive disorder should be preferred only if ruminations arise or persist in the absence of a depressive episode.

F42.1 Predominantly compulsive acts [obsessional rituals]

The majority of compulsive acts are concerned with cleaning (particularly handwashing), repeated checking to ensure that a potentially dangerous situation has not been allowed to develop, or orderliness and tidiness. Underlying the overt behaviour is a fear, usually of danger either to or caused by the patient, and the ritual is an ineffectual or symbolic attempt to avert that danger.

- F42.2 Mixed obsessional thoughts and acts
- F42.8 Other obsessive-compulsive disorders
- F42.9 Obsessive-compulsive disorder, unspecified

F43 Reaction to severe stress, and adjustment disorders

This category differs from others in that it includes disorders identifiable on the basis of not only symptoms and course but also the existence of one or other of two causative influences: an exceptionally stressful life event producing an acute stress reaction, or a significant life change leading to continued unpleasant circumstances that result in an adjustment disorder. Although less severe psychosocial stress ("life events") may precipitate the onset or contribute to the presentation of a very wide range of disorders classified elsewhere in this chapter, its etiological importance is not always clear and in each case will be found to depend on individual, often idiosyncratic, vulnerability, i.e. the life events are neither necessary nor sufficient to explain the occurrence and form of the disorder. In contrast, the disorders brought together here are thought to arise always as a direct consequence of acute severe stress or continued trauma. The stressful events or the continuing unpleasant circumstances are the primary and overriding causal factor and the disorder would not have occurred without their impact. The disorders in this section can thus be regarded as maladaptive responses to severe or continued stress, in that they interfere with successful coping mechanisms and therefore lead to problems of social functioning.

F43.0 Acute stress reaction

A transient disorder that develops in an individual without any other apparent mental disorder in response to exceptional physical and mental stress and that usually subsides within hours or days. Individual vulnerability and coping capacity play a role in the occurrence and severity of acute stress reactions. The symptoms show a typically mixed and changing picture and include an initial state of "daze" with some constriction of the field of consciousness and narrowing of attention, inability to comprehend stimuli, and disorientation. This state may be followed either by further withdrawal from the surrounding situation (to the extent of a dissociative stupor-F44.2), or by agitation and over-activity (flight reaction or fugue). Autonomic signs of panic anxiety (tachycardia, sweating, flushing) are commonly present. The symptoms usually appear within minutes of the impact of the stressful stimulus or event, and disappear within two to three days (often within hours). Partial or complete amnesia (F44.0) for the episode may be present. If the symptoms persist, a change in diagnosis should be considered.

Acute:

- crisis reaction
- reaction to stress

Combat fatigue

Crisis state

Psychic shock

F43.1 Post-traumatic stress disorder

Arises as a delayed or protracted response to a stressful event or situation (of either brief or long duration) of an exceptionally threatening or catastrophic nature, which is likely to cause pervasive distress in almost anyone. Predisposing factors, such as personality traits (e.g. compulsive, asthenic) or previous history of neurotic illness, may lower the threshold for the development of the syndrome or aggravate its course, but they are neither necessary nor sufficient to explain its occurrence. Typical features include episodes of repeated reliving of the trauma in intrusive memories ("flashbacks"), dreams or nightmares, occurring against the persisting background of a sense of "numbness" and emotional blunting, detachment from other people, unresponsiveness to surroundings, anhedonia, and avoidance of activities and situations reminiscent of the trauma. There is usually a state of autonomic hyperarousal with hypervigilance, an enhanced startle reaction, and insomnia. Anxiety and depression are commonly associated with the above symptoms and signs, and suicidal ideation is not infrequent. The onset follows the trauma with a latency period that may range from a few weeks to months. The course is fluctuating but recovery can be expected in the majority of cases. In a small proportion of cases the condition may follow a chronic course over many years, with eventual transition to an enduring personality change (F62.0).

Traumatic neurosis

F43.2 Adjustment disorders

States of subjective distress and emotional disturbance, usually interfering with social functioning and performance, arising in the period of adaptation to a significant life change or a stressful life event. The stressor may have affected the integrity of an individual's social network (bereavement, separation experiences) or the wider system of social supports and values (migration, refugee status), or represented a major developmental transition or crisis (going to school, becoming a parent, failure to attain a cherished personal goal, retirement). Individual predisposition or vulnerability plays an important role in the risk of occurrence and the shaping of the manifestations of adjustment disorders, but it is nevertheless assumed that the condition would not have arisen without the stressor. The manifestations vary and include depressed mood, anxiety or worry (or mixture of these), a feeling of inability to cope, plan ahead, or continue in the present situation, as well as some degree of disability in the performance of daily routine. Conduct disorders may be an associated feature, particularly in adolescents. The predominant feature may be a brief or prolonged depressive reaction, or a disturbance of other emotions and conduct.

Culture shock Grief reaction Hospitalism in children

Excludes: separation anxiety disorder of childhood (F93.0)

F43.8 Other reactions to severe stress

F43.9 Reaction to severe stress, unspecified

F44

Dissociative [conversion] disorders

The common themes that are shared by dissociative or conversion disorders are a partial or complete loss of the normal integration between memories of the past, awareness of identity and immediate sensations, and control of bodily movements. All types of dissociative disorders tend to remit after a few weeks or months, particularly if their onset is associated with a traumatic life event. More chronic disorders, particularly paralyses and anaesthesias, may develop if the onset is associated with insoluble problems or interpersonal difficulties. These disorders have previously been classified as various types of "conversion hysteria". They are presumed to be psychogenic in origin, being associated closely in time with traumatic events, insoluble and intolerable problems, or disturbed relationships. The symptoms often represent the patient's concept of how a physical illness would be manifest. Medical examination and investigation do not reveal the presence of any known physical or neurological disorder. In addition, there is evidence that the loss of function is an expression of emotional conflicts or needs. The symptoms may develop in close relationship to psychological stress, and often appear suddenly. Only disorders of physical functions normally under voluntary control and loss of sensations are included here. Disorders involving pain and other complex physical sensations mediated by the autonomic nervous system are classified under somatization disorder (F45.0). The possibility of the later appearance of serious physical or psychiatric disorders should always be kept in mind.

Includes: conversion:

• hysteria

• reaction hysteria

hysterical psychosis

Excludes: malingering [conscious simulation] (Z76.5)

F44.0 Dissociative amnesia

The main feature is loss of memory, usually of important recent events, that is not due to organic mental disorder, and is too great to be explained by ordinary forgetfulness or fatigue. The amnesia is usually centred on traumatic events, such as accidents or unexpected bereavements, and is usually partial and selective. Complete and generalized amnesia is rare, and is usually part of a fugue (F44.1). If this is the case, the disorder should be classified as such. The diagnosis should not be made in the presence of organic brain disorders, intoxication, or excessive fatigue.

Excludes:

alcohol- or other psychoactive substance-induced amnesic disorder (F10-F19 with common fourth character .6) amnesia:

- NOS (R41.3)
- anterograde (R41.1)
- retrograde (R41.2) nonalcoholic organic amnesic syndrome (F04)

postictal amnesia in epilepsy (G40.-)

F44.1 Dissociative fugue

Dissociative fugue has all the features of dissociative amnesia, plus purposeful travel beyond the usual everyday range. Although there is amnesia for the period of the fugue, the patient's behaviour during this time may appear completely normal to independent observers.

Excludes: postictal fugue in epilepsy (G40.-)

F44.2 Dissociative stupor

Dissociative stupor is diagnosed on the basis of a profound diminution or absence of voluntary movement and normal responsiveness to external stimuli such as light, noise, and touch, but examination and investigation reveal no evidence of a physical cause. In addition, there is positive evidence of psychogenic causation in the form of recent stressful events or problems.

Excludes: organic catatonic disorder (F06.1)

stupor:

- NOS (R40.1)
- catatonic (F20.2)
- depressive (F31-F33)
- manic (F30.2)

F44.3 Trance and possession disorders

Disorders in which there is a temporary loss of the sense of personal identity and full awareness of the surroundings. Include here only trance states that are involuntary or unwanted, occurring outside religious or culturally accepted situations.

Excludes: states associated with:

- acute and transient psychotic disorders (F23.-)
- organic personality disorder (F07.0)
- postconcussional syndrome (F07.2)
- psychoactive substance intoxication (F10-F19 with common fourth character .0)
- schizophrenia (F20.-)

F44.4 Dissociative motor disorders

In the commonest varieties there is loss of ability to move the whole or a part of a limb or limbs. There may be close resemblance to almost any variety of ataxia, apraxia, akinesia, aphonia, dysarthria, dyskinesia, seizures, or paralysis.

Psychogenic:

- aphonia
- dysphonia

F44.5 Dissociative convulsions

Dissociative convulsions may mimic epileptic seizures very closely in terms of movements, but tongue-biting, bruising due to falling, and incontinence of urine are rare, and consciousness is maintained or replaced by a state of stupor or trance.

F44.6 Dissociative anaesthesia and sensory loss

Anaesthetic areas of skin often have boundaries that make it clear that they are associated with the patient's ideas about bodily functions, rather than medical knowledge. There may be differential loss between the sensory modalities which cannot be due to a neurological lesion. Sensory loss may be accompanied by complaints of paraesthesia. Loss of vision and hearing are rarely total in dissociative disorders.

Psychogenic deafness

F44.7 Mixed dissociative [conversion] disorders

Combination of disorders specified in F44.0-F44.6

F44.8 Other dissociative [conversion] disorders

Ganser's syndrome Multiple personality Psychogenic:

- confusion
- twilight state

F44.9 Dissociative [conversion] disorder, unspecified

Somatoform disorders

The main feature is repeated presentation of physical symptoms together with persistent requests for medical investigations, in spite of repeated negative findings and reassurances by doctors that the symptoms have no physical basis. If any physical disorders are present, they do not explain the nature and extent of the symptoms or the distress and preoccupation of the patient.

Excludes: dissociative disorders (F44.-)

hair-plucking (F98.4)

lalling (F80.0) lisping (F80.8) nail-biting (F98.8)

psychological or behavioural factors associated with disorders or diseases classified elsewhere (F54)

sexual dysfunction, not caused by organic disorder or disease (F52.-)

thumb-sucking (F98.8)

tic disorders (in childhood and adolescence) (F95.-)

Tourette's syndrome (F95.2) trichotillomania (F63.3)

F45.0 Somatization disorder

The main features are multiple, recurrent and frequently changing physical symptoms of at least two years' duration. Most patients have a long and complicated history of contact with both primary and specialist medical care services, during which many negative investigations or fruitless exploratory operations may have been carried out. Symptoms may be referred to any part or system of the body. The course of the disorder is chronic and fluctuating, and is often associated with disruption of social, interpersonal, and family behaviour. Short-lived (less than two years) and less striking symptom patterns should be classified under undifferentiated somatoform disorder (F45.1).

Briquet's disorder Multiple psychosomatic disorder

Excludes: malingering [conscious simulation] (Z76.5)

F45.1 Undifferentiated somatoform disorder

When somatoform complaints are multiple, varying and persistent, but the complete and typical clinical picture of somatization disorder is not fulfilled, the diagnosis of undifferentiated somatoform disorder should be considered.

Undifferentiated psychosomatic disorder

F45.2 Hypochondriacal disorder

The essential feature is a persistent preoccupation with the possibility of having one or more serious and progressive physical disorders. Patients manifest persistent somatic complaints or a persistent preoccupation with their physical appearance. Normal or commonplace sensations and appearances are often interpreted by patients as abnormal and distressing, and attention is usually focused upon only one or two organs or systems of the body. Marked depression and anxiety are often present, and may justify additional diagnoses.

Body dysmorphic disorder Dysmorphophobia (nondelusional) Hypochondriacal neurosis Hypochondriasis Nosophobia

Excludes: delusional dysmorphophobia (F22.8)

fixed delusions about bodily functions or shape (F22.-)

F45.3 Somatoform autonomic dysfunction

Symptoms are presented by the patient as if they were due to a physical disorder of a system or organ that is largely or completely under autonomic innervation and control, i.e. the cardiovascular, gastrointestinal, respiratory and urogenital systems. The symptoms are usually of two types, neither of which indicates a physical disorder of the organ or system concerned. First, there are complaints based upon objective signs of autonomic arousal, such as palpitations, sweating, flushing, tremor, and expression of fear and distress about the possibility of a physical disorder. Second, there are subjective complaints of a nonspecific or changing nature such as fleeting aches and pains, sensations of burning, heaviness, tightness, and feelings of being bloated or distended, which are referred by the patient to a specific organ or system.

Cardiac neurosis
Da Costa's syndrome
Gastric neurosis
Neurocirculatory asthenia
Psychogenic forms of:

- aerophagy
- cough
- diarrhoea
- dyspepsia
- dysuria
- flatulence
- hiccough
- hyperventilation
- increased frequency of micturition
- irritable bowel syndrome
- pylorospasm

Excludes: psychological and behavioural factors associated with disorders or diseases classified elsewhere (F54)

F45.4 Persistent somatoform pain disorder

The predominant complaint is of persistent, severe, and distressing pain, which cannot be explained fully by a physiological process or a physical disorder, and which occurs in association with emotional conflict or psychosocial problems that are sufficient to allow the conclusion that they are the main causative influences. The result is usually a marked increase in support and attention, either personal or medical. Pain presumed to be of psychogenic origin occurring during the course of depressive disorders or schizophrenia should not be included here.

Psychalgia

Psychogenic:

- backache
- headache

Somatoform pain disorder

Excludes: backache NOS (M54.9)

pain:

- NOS (R52.9)
- acute (R52.0)
- chronic (R52.2)
- intractable (R52.1)

tension headache (G44.2)

F45.8 Other somatoform disorders

Any other disorders of sensation, function and behaviour, not due to physical disorders, which are not mediated through the autonomic nervous system, which are limited to specific systems or parts of the body, and which are closely associated in time with stressful events or problems.

Psychogenic:

- dysmenorrhoea
- dysphagia, including "globus hystericus"
- pruritus
- torticollis

Teeth-grinding

F45.9 Somatoform disorder, unspecified

Psychosomatic disorder NOS

F48

Other neurotic disorders

F48.0 Neurasthenia

Considerable cultural variations occur in the presentation of this disorder, and two main types occur, with substantial overlap. In one type, the main feature is a complaint of increased fatigue after mental effort, often associated with some decrease in occupational performance or coping efficiency in daily tasks. The mental fatiguability is typically described as an unpleasant intrusion of distracting associations or recollections, difficulty in concentrating, and generally inefficient thinking. In the other type, the emphasis is on feelings of bodily or physical weakness and exhaustion after only minimal effort, accompanied by a feeling of muscular aches and pains and inability to relax. In both types a variety of other unpleasant physical feelings is common, such as dizziness, tension headaches, and feelings of general instability. Worry about decreasing mental and bodily well-being, irritability, anhedonia, and varying minor degrees of both depression and anxiety are all common. Sleep is often disturbed in its initial and middle phases but hypersomnia may also be prominent.

Fatigue syndrome

Use additional code, if desired, to identify previous physical illness.

Excludes: asthenia NOS (R53)

burn-out (Z73.0)

malaise and fatigue (R53)

postviral fatigue syndrome (G93.3)

psychasthenia (F48.8)

F48.1 Depersonalization-derealization syndrome

A rare disorder in which the patient complains spontaneously that his or her mental activity, body, and surroundings are changed in their quality, so as to be unreal, remote, or automatized. Among the varied phenomena of the syndrome, patients complain most frequently of loss of emotions and feelings of estrangement or detachment from their thinking, their body, or the real world. In spite of the dramatic nature of the experience, the patient is aware of the unreality of the change. The sensorium is normal and the capacity for emotional expression intact. Depersonalization-derealization symptoms may occur as part of a diagnosable schizophrenic, depressive, phobic, or obsessive-compulsive disorder. In such cases the diagnosis should be that of the main disorder.

F48.8 Other specified neurotic disorders

Dhat syndrome

Occupational neurosis, including writer's cramp

Psychasthenia

Psychasthenic neurosis

Psychogenic syncope

F48.9 Neurotic disorder, unspecified

Neurosis NOS

Behavioural syndromes associated with physiological disturbances and physical factors (F50-F59)

F50

Eating disorders

Excludes: anorexia NOS (R63.0)

feeding:

- difficulties and mismanagement (R63.3)
- disorder of infancy or childhood (F98.2)

polyphagia (R63.2)

F50.0 Anorexia nervosa

A disorder characterized by deliberate weight loss, induced and sustained by the patient. It occurs most commonly in adolescent girls and young women, but adolescent boys and young men may also be affected, as may children approaching puberty and older women up to the menopause. The disorder is associated with a specific psychopathology whereby a dread of fatness and flabbiness of body contour persists as an intrusive overvalued idea, and the patients impose a low weight threshold on themselves. There is usually undernutrition of varying severity with secondary endocrine and metabolic changes and disturbances of bodily function. The symptoms include restricted dietary choice, excessive exercise, induced vomiting and purgation, and use of appetite suppressants and diuretics.

Excludes: loss of appetite (R63.0)

• psychogenic (F50.8)

F50.1 Atypical anorexia nervosa

Disorders that fulfill some of the features of anorexia nervosa but in which the overall clinical picture does not justify that diagnosis. For instance, one of the key symptoms, such as amenorrhoea or marked dread of being fat, may be absent in the presence of marked weight loss and weight-reducing behaviour. This diagnosis should not be made in the presence of known physical disorders associated with weight loss.

F50.2 Bulimia nervosa

A syndrome characterized by repeated bouts of overeating and an excessive preoccupation with the control of body weight, leading to a pattern of overeating followed by vomiting or use of purgatives. This disorder shares many psychological features with anorexia nervosa, including an over concern with body shape and weight. Repeated vomiting is likely to give rise to disturbances of body electrolytes and physical complications. There is often, but not always, a history of an earlier episode of anorexia nervosa, the interval ranging from a few months to several years.

Bulimia NOS Hyperorexia nervosa

F50.3 Atypical bulimia nervosa

Disorders that fulfill some of the features of bulimia nervosa, but in which the overall clinical picture does not justify that diagnosis. For instance, there may be recurrent bouts of overeating and overuse of purgatives without significant weight change, or the typical over concern about body shape and weight may be absent.

F50.4 Overeating associated with other psychological disturbances

Overeating due to stressful events, such as bereavement, accident, childbirth, etc.

Psychogenic overeating

Excludes: obesity (E66.-)

F50.5 Vomiting associated with other psychological disturbances

Repeated vomiting that occurs in dissociative disorders (F44.-) and hypochondriacal disorder (F45.2), and that is not solely due to conditions classified outside this chapter. This subcategory may also be used in addition to O21.- (excessive vomiting in pregnancy) when emotional factors are predominant in the causation of recurrent nausea and vomiting in pregnancy.

Psychogenic vomiting

Excludes: nausea (R11)

vomiting NOS (R11)

F50.8 Other eating disorders

Pica in adults

Psychogenic loss of appetite

Excludes: pica of infancy and childhood (F98.3)

F50.9 Eating disorder, unspecified

Nonorganic sleep disorders

In many cases, a disturbance of sleep is one of the symptoms of another disorder, either mental or physical. Whether a sleep disorder in a given patient is an independent condition or simply one of the features of another disorder classified elsewhere, either in this chapter or in others, should be determined on the basis of its clinical presentation and course as well as on the therapeutic considerations and priorities at the time of the consultation. Generally, if the sleep disorder is one of the major complaints and is perceived as a condition in itself, the present code should be used along with other pertinent diagnoses describing the psychopathology and pathophysiology involved in a given case. This category includes only those sleep disorders in which emotional causes are considered to be a primary factor, and which are not due to identifiable physical disorders classified elsewhere.

Excludes: sleep disorders (organic) (G47.-)

F51.0 Nonorganic insomnia

A condition of unsatisfactory quantity and/or quality of sleep, which persists for a considerable period of time, including difficulty falling asleep, difficulty staying asleep, or early final wakening. Insomnia is a common symptom of many mental and physical disorders, and should be classified here in addition to the basic disorder only if it dominates the clinical picture.

Excludes: insomnia (organic) (G47.0)

F51.1 Nonorganic hypersomnia

Hypersomnia is defined as a condition of either excessive daytime sleepiness and sleep attacks (not accounted for by an inadequate amount of sleep) or prolonged transition to the fully aroused state upon awakening. In the absence of an organic factor for the occurrence of hypersomnia, this condition is usually associated with mental disorders.

Excludes: hypersomnia (organic) (G47.1) narcolepsy (G47.4)

F51.2 Nonorganic disorder of the sleep-wake schedule

A lack of synchrony between the sleep-wake schedule and the desired sleep-wake schedule for the individual's environment, resulting in a complaint of either insomnia or hypersomnia.

Psychogenic inversion of:

circadiannyctohemeralsleep

Excludes: disorders of the sleep-wake schedule (organic) (G47.2)

F51.3 Sleepwalking [somnambulism]

A state of altered consciousness in which phenomena of sleep and wakefulness are combined. During a sleepwalking episode the individual arises from bed, usually during the first third of nocturnal sleep, and walks about, exhibiting low levels of awareness, reactivity, and motor skill. Upon awakening, there is usually no recall of the event.

F51.4 Sleep terrors [night terrors]

Nocturnal episodes of extreme terror and panic associated with intense vocalization, motility, and high levels of autonomic discharge. The individual sits up or gets up, usually during the first third of nocturnal sleep, with a panicky scream. Quite often he or she rushes to the door as if trying to escape, although very seldom leaves the room. Recall of the event, if any, is very limited (usually to one or two fragmentary mental images).

F51.5 Nightmares

F52

Dream experiences loaded with anxiety or fear. There is very detailed recall of the dream content. The dream experience is very vivid and usually includes themes involving threats to survival, security, or self-esteem. Quite often there is a recurrence of the same or similar frightening nightmare themes. During a typical episode there is a degree of autonomic discharge but no appreciable vocalization or body motility. Upon awakening the individual rapidly becomes alert and oriented.

Dream anxiety disorder

F51.8 Other nonorganic sleep disorders

F51.9 Nonorganic sleep disorder, unspecified

Emotional sleep disorder NOS

Sexual dysfunction, not caused by organic disorder or disease

Sexual dysfunction covers the various ways in which an individual is unable to participate in a sexual relationship as he or she would wish. Sexual response is a psychosomatic process and both psychological and somatic processes are usually involved in the causation of sexual dysfunction.

Excludes: Dhat syndrome (F48.8)

F52.0 Lack or loss of sexual desire

Loss of sexual desire is the principal problem and is not secondary to other sexual difficulties, such as erectile failure or dyspareunia.

Frigidity

Hypoactive sexual desire disorder

F52.1 Sexual aversion and lack of sexual enjoyment

Either the prospect of sexual interaction produces sufficient fear or anxiety that sexual activity is avoided (sexual aversion) or sexual responses occur normally and orgasm is experienced but there is a lack of appropriate pleasure (lack of sexual enjoyment).

Anhedonia (sexual)

F52.2 Failure of genital response

The principal problem in men is erectile dysfunction (difficulty in developing or maintaining an erection suitable for satisfactory intercourse). In women, the principal problem is vaginal dryness or failure of lubrication.

Female sexual arousal disorder Male erectile disorder Psychogenic impotence

Excludes: impotence of organic origin (N48.4)

F52.3 Orgasmic dysfunction

Orgasm either does not occur or is markedly delayed.

Inhibited orgasm (male)(female) Psychogenic anorgasmy

F52.4 Premature ejaculation

The inability to control ejaculation sufficiently for both partners to enjoy sexual interaction.

F52.5 Nonorganic vaginismus

Spasm of the pelvic floor muscles that surround the vagina, causing occlusion of the vaginal opening. Penile entry is either impossible or painful.

Psychogenic vaginismus

Excludes: vaginismus (organic) (N94.2)

F52.6 Nonorganic dyspareunia

Dyspareunia (or pain during sexual intercourse) occurs in both women and men. It can often be attributed to local pathology and should then properly be categorized under the pathological condition. This category is to be used only if there is no primary nonorganic sexual dysfunction (e.g. vaginismus or vaginal dryness).

Psychogenic dyspareunia

Excludes: dyspareunia (organic) (N94.1)

F52.7 Excessive sexual drive

Nymphomania Satyriasis

- F52.8 Other sexual dysfunction, not caused by organic disorder or disease
- F52.9 Unspecified sexual dysfunction, not caused by organic disorder or disease

Mental and behavioural disorders associated with the puerperium, not elsewhere classified

This category includes only mental disorders associated with the puerperium (commencing within six weeks of delivery) that do not meet the criteria for disorders classified elsewhere in this chapter, either because insufficient information is available, or because it is considered that special additional clinical features are present that make their classification elsewhere inappropriate.

F53.0 Mild mental and behavioural disorders associated with the puerperium, not elsewhere classified

Depression:

- postnatal NOS
- postpartum NOS

F53.1 Severe mental and behavioural disorders associated with the puerperium, not elsewhere classified

Puerperal psychosis NOS

F53.8 Other mental and behavioural disorders associated with the puerperium, not elsewhere classified

F53.9 Puerperal mental disorder, unspecified

F54

Psychological and behavioural factors associated with disorders or diseases classified elsewhere

This category should be used to record the presence of psychological or behavioural influences thought to have played a major part in the etiology of physical disorders which can be classified to other chapters. Any resulting mental disturbances are usually mild, and often prolonged (such as worry, emotional conflict, apprehension) and do not of themselves justify the use of any of the categories in this chapter.

Psychological factors affecting physical conditions Examples of the use of this category are:

- asthma F54 and J45.-
- dermatitis F54 and L23-L25
- gastric ulcer F54 and K25.-
- mucous colitis F54 and K58.-
- ulcerative colitis F54 and K51.-
- urticaria F54 and L50.-

Use additional code, if desired, to identify the associated physical disorder.

Excludes: tension-type headache (G44.2)

F55

Abuse of non-dependence-producing substances

A wide variety of medicaments and folk remedies may be involved, but the particularly important groups are: (a) psychotropic drugs that do not produce dependence, such as antidepressants, (b) laxatives, and (c) analgesics that may be purchased without medical prescription, such as aspirin and paracetamol.

Persistent use of these substances often involves unnecessary contacts with medical professionals or supporting staff, and is sometimes accompanied by harmful physical effects of the substances. Attempts to dissuade or forbid the use of the substance are often met with resistance; for laxatives and analgesics this may be in spite of warnings about (or even the development of) physical harm such as renal dysfunction or electrolyte disturbances. Although it is usually clear that the patient has a strong motivation to take the substance, dependence or withdrawal symptoms do not develop as in the case of the psychoactive substances specified in F10-F19.

Abuse of:

- antacids
- herbal or folk remedies
- steroids or hormones
- vitamins

Laxative habit

Excludes: abuse of psychoactive substances (F10-F19)

F59

Unspecified behavioural syndromes associated with physiological disturbances and physical factors

Psychogenic physiological dysfunction NOS

Disorders of adult personality and behaviour (F60-F69)

This block includes a variety of conditions and behaviour patterns of clinical significance which tend to be persistent and appear to be the expression of the individual's characteristic lifestyle and mode of relating to himself or herself and others. Some of these conditions and patterns of behaviour emerge early in the course of individual development, as a result of both constitutional factors and social experience, while others are acquired later in life. Specific personality disorders (F60.-), mixed and other personality disorders (F61.-), and enduring personality changes (F62.-) are deeply ingrained and enduring behaviour patterns, manifesting as inflexible responses to a broad range of personal and social situations. They represent extreme or significant deviations from the way in which the average individual in a given culture perceives, thinks, feels and, particularly, relates to others. Such behaviour patterns tend to be stable and to encompass multiple domains of behaviour and psychological functioning. They are frequently, but not always, associated with various degrees of subjective distress and problems of social performance.

F60

Specific personality disorders

These are severe disturbances in the personality and behavioural tendencies of the individual; not directly resulting from disease, damage, or other insult to the brain, or from another psychiatric disorder; usually involving several areas of the personality; nearly always associated with considerable personal distress and social disruption; and usually manifest since childhood or adolescence and continuing throughout adulthood.

F60.0 Paranoid personality disorder

Personality disorder characterized by excessive sensitivity to setbacks, unforgiveness of insults; suspiciousness and a tendency to distort experience by misconstruing the neutral or friendly actions of others as hostile or contemptuous; recurrent suspicions, without justification, regarding the sexual fidelity of the spouse or sexual partner; and a combative and tenacious sense of personal rights. There may be excessive self-importance, and there is often excessive self-reference.

Personality (disorder):

- expansive paranoid
- fanatic
- querulant
- paranoid
- sensitive paranoid

Excludes: paranoia (F22.0)

• querulans (F22.8)

paranoid:

- psychosis (F22.0)
- schizophrenia (F20.0)
- state (F22.0)

F60.1 Schizoid personality disorder

Personality disorder characterized by withdrawal from affectional, social and other contacts with preference for fantasy, solitary activities, and introspection. There is a limited capacity to express feelings and to experience pleasure.

Excludes: Asperger's syndrome (F84.5)

delusional disorder (F22.0)

schizoid disorder of childhood (F84.5)

schizophrenia (F20.-) schizotypal disorder (F21)

F60.2 Dissocial personality disorder

Personality disorder characterized by disregard for social obligations, and callous unconcern for the feelings of others. There is gross disparity between behaviour and the prevailing social norms. Behaviour is not readily modifiable by adverse experience, including punishment. There is a low tolerance to frustration and a low threshold for discharge of aggression, including violence; there is a tendency to blame others, or to offer plausible rationalizations for the behaviour bringing the patient into conflict with society.

Personality (disorder):

- amoral
- antisocial
- asocial
- psychopathic
- sociopathic

Excludes: conduct disorders (F91.-)

emotionally unstable personality disorder (F60.3)

F60.3 Emotionally unstable personality disorder

Personality disorder characterized by a definite tendency to act impulsively and without consideration of the consequences; the mood is unpredictable and capricious. There is a liability to outbursts of emotion and an incapacity to control the behavioural explosions. There is a tendency to quarrelsome behaviour and to conflicts with others, especially when impulsive acts are thwarted or censored. Two types may be distinguished: the impulsive type, characterized predominantly by emotional instability and lack of impulse control, and the borderline type, characterized in addition by disturbances in self-image, aims, and internal preferences, by chronic feelings of emptiness, by intense and unstable interpersonal relationships, and by a tendency to self-destructive behaviour, including suicide gestures and attempts.

Personality (disorder):

- aggressive
- borderline
- explosive

Excludes: dissocial personality disorder (F60.2)

F60.4 Histrionic personality disorder

Personality disorder characterized by shallow and labile affectivity, self-dramatization, theatricality, exaggerated expression of emotions, suggestibility, egocentricity, self-indulgence, lack of consideration for others, easily hurt feelings, and continuous seeking for appreciation, excitement and attention.

Personality (disorder):

- hysterical
- psychoinfantile

F60.5 Anankastic personality disorder

Personality disorder characterized by feelings of doubt, perfectionism, excessive conscientiousness, checking and preoccupation with details, stubbornness, caution, and rigidity. There may be insistent and unwelcome thoughts or impulses that do not attain the severity of an obsessive-compulsive disorder.

Personality (disorder):

- compulsive
- obsessional
- obsessive-compulsive

Excludes: obsessive-compulsive disorder (F42.-)

F60.6 Anxious [avoidant] personality disorder

Personality disorder characterized by feelings of tension and apprehension, insecurity and inferiority. There is a continuous yearning to be liked and accepted, a hypersensitivity to rejection and criticism with restricted personal attachments, and a tendency to avoid certain activities by habitual exaggeration of the potential dangers or risks in everyday situations.

F60.7 Dependent personality disorder

Personality disorder characterized by pervasive passive reliance on other people to make one's major and minor life decisions, great fear of abandonment, feelings of helplessness and incompetence, passive compliance with the wishes of elders and others, and a weak response to the demands of daily life. Lack of vigour may show itself in the intellectual or emotional spheres; there is often a tendency to transfer responsibility to others.

Personality (disorder):

- asthenic
- inadequate
- passive
- self-defeating

F60.8 Other specific personality disorders

Personality (disorder):

- eccentric
- "haltlose" type
- immature
- narcissistic
- passive-aggressive
- psychoneurotic

F60.9 Personality disorder, unspecified

Character neurosis NOS Pathological personality NOS

F61 Mixed and other personality disorders

This category is intended for personality disorders that are often troublesome but do not demonstrate the specific pattern of symptoms that characterize the disorders described in F60.-. As a result they are often more difficult to diagnose than the disorders in F60.-.

Examples include:

- mixed personality disorders with features of several of the disorders in F60.- but without a predominant set of symptoms that would allow a more specific diagnosis
- troublesome personality changes, not classifiable to F60.- or F62.-, and regarded as secondary to a main diagnosis of a coexisting affective or anxiety disorder.

Excludes: accentuated personality traits (Z73.1)

Enduring personality changes, not attributable to brain damage and disease

Disorders of adult personality and behaviour that have developed in persons with no previous personality disorder following exposure to catastrophic or excessive prolonged stress, or following a severe psychiatric illness. These diagnoses should be made only when there is evidence of a definite and enduring change in a person's pattern of perceiving, relating to, or thinking about the environment and himself or herself. The personality change should be significant and be associated with inflexible and maladaptive behaviour not present before the pathogenic experience. The change should not be a direct manifestation of another mental disorder or a residual symptom of any antecedent mental disorder.

Excludes: personality and behavioural disorder due to brain disease, damage and dysfunction (F07.-)

F62.0 Enduring personality change after catastrophic experience

Enduring personality change, present for at least two years, following exposure to catastrophic stress. The stress must be so extreme that it is not necessary to consider personal vulnerability in order to explain its profound effect on the personality. The disorder is characterized by a hostile or distrustful attitude toward the world, social withdrawal, feelings of emptiness or hopelessness, a chronic feeling of "being on edge" as if constantly threatened, and estrangement. Post-traumatic stress disorder (F43.1) may precede this type of personality change.

Personality change after:

- concentration camp experiences
- disasters
- prolonged:
 - captivity with an imminent possibility of being killed
 - exposure to life-threatening situations such as being a victim of terrorism
- torture

Excludes: post-traumatic stress disorder (F43.1)

F62.1 Enduring personality change after psychiatric illness

Personality change, persisting for at least two years, attributable to the traumatic experience of suffering from a severe psychiatric illness. The change cannot be explained by a previous personality disorder and should be differentiated from residual schizophrenia and other states of incomplete recovery from an antecedent mental disorder. This disorder is characterized by an excessive dependence on and a demanding attitude towards others; conviction of being changed or stigmatized by the illness, leading to an inability to form and maintain close and confiding personal relationships and to social isolation; passivity, reduced interests, and diminished involvement in leisure activities; persistent complaints of being ill, which may be associated with hypochondriacal claims and illness behaviour; dysphoric or labile mood, not due to the presence of a current mental disorder or antecedent mental disorder with residual affective symptoms; and longstanding problems in social and occupational functioning.

F62.8 Other enduring personality changes

Chronic pain personality syndrome

F62.9 Enduring personality change, unspecified

F63

Habit and impulse disorders

This category includes certain disorders of behaviour that are not classifiable under other categories. They are characterized by repeated acts that have no clear rational motivation, cannot be controlled, and generally harm the patient's own interests and those of other people. The patient reports that the behaviour is associated with impulses to action. The cause of these disorders is not understood and they are grouped together because of broad descriptive similarities, not because they are known to share any other important features.

Excludes: habitual excessive use of alcohol or psychoactive substances (F10-F19) impulse and habit disorders involving sexual behaviour (F65.-)

F63.0 Pathological gambling

The disorder consists of frequent, repeated episodes of gambling that dominate the patient's life to the detriment of social, occupational, material, and family values and commitments.

Compulsive gambling

Excludes: excessive gambling by manic patients (F30.-)

gambling and betting NOS (Z72.6)

gambling in dissocial personality disorder (F60.2)

F63.1 Pathological fire-setting [pyromania]

Disorder characterized by multiple acts of, or attempts at, setting fire to property or other objects, without apparent motive, and by a persistent preoccupation with subjects related to fire and burning. This behaviour is often associated with feelings of increasing tension before the act, and intense excitement immediately afterwards.

Excludes: fire-setting (by)(in):

- adult with dissocial personality disorder (F60.2)
- alcohol or psychoactive substance intoxication (F10-F19, with common fourth character .0)
- as the reason for observation for suspected mental disorder (Z03.2)
- conduct disorders (F91.-)
- organic mental disorders (F00-F09)
- schizophrenia (F20.-)

F63.2 Pathological stealing [kleptomania]

Disorder characterized by repeated failure to resist impulses to steal objects that are not acquired for personal use or monetary gain. The objects may instead be discarded, given away, or hoarded. This behaviour is usually accompanied by an increasing sense of tension before, and a sense of gratification during and immediately after, the act.

Excludes: depressive disorder with stealing (F31-F33)

organic mental disorders (F00-F09)

shoplifting as the reason for observation for suspected mental disorder

(Z03.2)

F63.3 Trichotillomania

A disorder characterized by noticeable hair-loss due to a recurrent failure to resist impulses to pull out hairs. The hair-pulling is usually preceded by mounting tension and is followed by a sense of relief or gratification. This diagnosis should not be made if there is a pre-existing inflammation of the skin, or if the hair-pulling is in response to a delusion or a hallucination.

Excludes: stereotyped movement disorder with hair-plucking (F98.4)

F63.8 Other habit and impulse disorders

Other kinds of persistently repeated maladaptive behaviour that are not secondary to a recognized psychiatric syndrome, and in which it appears that the patient is repeatedly failing to resist impulses to carry out the behaviour. There is a prodromal period of tension with a feeling of release at the time of the act.

Intermittent explosive disorder

F63.9 Habit and impulse disorder, unspecified

Gender identity disorders

F64.0 Transsexualism

A desire to live and be accepted as a member of the opposite sex, usually accompanied by a sense of discomfort with, or inappropriateness of, one's anatomic sex, and a wish to have surgery and hormonal treatment to make one's body as congruent as possible with one's preferred sex.

F64.1 Dual-role transvestism

The wearing of clothes of the opposite sex for part of the individual's existence in order to enjoy the temporary experience of membership of the opposite sex, but without any desire for a more permanent sex change or associated surgical reassignment, and without sexual excitement accompanying the cross-dressing.

Gender identity disorder of adolescence or adulthood, nontranssexual type

Excludes: fetishistic transvestism (F65.1)

F64.2 Gender identity disorder of childhood

A disorder, usually first manifest during early childhood (and always well before puberty), characterized by a persistent and intense distress about assigned sex, together with a desire to be (or insistence that one is) of the other sex. There is a persistent preoccupation with the dress and activities of the opposite sex and repudiation of the individual's own sex. The diagnosis requires a profound disturbance of the normal gender identity; mere tomboyishness in girls or girlish behaviour in boys is not sufficient. Gender identity disorders in individuals who have reached or are entering puberty should not be classified here but in F66.-.

Excludes: egodystonic sexual orientation (F66.1) sexual maturation disorder (F66.0)

F64.8 Other gender identity disorders

F64.9 Gender identity disorder, unspecified

Gender-role disorder NOS

F65 Disorders of sexual preference

Includes: paraphilias

F65.0 Fetishism

Reliance on some non-living object as a stimulus for sexual arousal and sexual gratification. Many fetishes are extensions of the human body, such as articles of clothing or footwear. Other common examples are characterized by some particular texture such as rubber, plastic or leather. Fetish objects vary in their importance to the individual. In some cases they simply serve to enhance sexual excitement achieved in ordinary ways (e.g. having the partner wear a particular garment).

F65.1 Fetishistic transvestism

The wearing of clothes of the opposite sex principally to obtain sexual excitement and to create the appearance of a person of the opposite sex. Fetishistic transvestism is distinguished from transsexual transvestism by its clear association with sexual arousal and the strong desire to remove the clothing once orgasm occurs and sexual arousal declines. It can occur as an earlier phase in the development of transsexualism.

Transvestic fetishism

F65.2 Exhibitionism

A recurrent or persistent tendency to expose the genitalia to strangers (usually of the opposite sex) or to people in public places, without inviting or intending closer contact. There is usually, but not invariably, sexual excitement at the time of the exposure and the act is commonly followed by masturbation.

F65.3 Voveurism

A recurrent or persistent tendency to look at people engaging in sexual or intimate behaviour such as undressing. This is carried out without the observed people being aware, and usually leads to sexual excitement and masturbation.

F65.4 Paedophilia

A sexual preference for children, boys or girls or both, usually of prepubertal or early pubertal age.

F65.5 Sadomasochism

A preference for sexual activity which involves the infliction of pain or humiliation, or bondage. If the subject prefers to be the recipient of such stimulation this is called masochism; if the provider, sadism. Often an individual obtains sexual excitement from both sadistic and masochistic activities.

Masochism Sadism

F65.6 Multiple disorders of sexual preference

Sometimes more than one abnormal sexual preference occurs in one person and there is none of first rank. The most common combination is fetishism, transvestism and sadomasochism.

F65.8 Other disorders of sexual preference

A variety of other patterns of sexual preference and activity, including making obscene telephone calls, rubbing up against people for sexual stimulation in crowded public places, sexual activity with animals, and use of strangulation or anoxia for intensifying sexual excitement.

Frotteurism Necrophilia

F65.9 Disorder of sexual preference, unspecified

Sexual deviation NOS

Psychological and behavioural disorders associated with sexual development and orientation

Note: Sexual orientation by itself is not to be regarded as a disorder.

F66.0 Sexual maturation disorder

The patient suffers from uncertainty about his or her gender identity or sexual orientation, which causes anxiety or depression. Most commonly this occurs in adolescents who are not certain whether they are homosexual, heterosexual or bisexual in orientation, or in individuals who, after a period of apparently stable sexual orientation (often within a longstanding relationship), find that their sexual orientation is changing.

F66

F66.1 Egodystonic sexual orientation

The gender identity or sexual preference (heterosexual, homosexual, bisexual, or prepubertal) is not in doubt, but the individual wishes it were different because of associated psychological and behavioural disorders, and may seek treatment in order to change it.

F66.2 Sexual relationship disorder

The gender identity or sexual orientation (heterosexual, homosexual, or bisexual) is responsible for difficulties in forming or maintaining a relationship with a sexual partner.

F66.8 Other psychosexual development disorders

F66.9 Psychosexual development disorder, unspecified

F68 Other disorders of adult personality and behaviour

F68.0 Elaboration of physical symptoms for psychological reasons

Physical symptoms compatible with and originally due to a confirmed physical disorder, disease or disability become exaggerated or prolonged due to the psychological state of the patient. The patient is commonly distressed by this pain or disability, and is often preoccupied with worries, which may be justified, of the possibility of prolonged or progressive disability or pain.

Compensation neurosis

F68.1 Intentional production or feigning of symptoms or disabilities, either physical or psychological [factitious disorder]

The patient feigns symptoms repeatedly for no obvious reason and may even inflict self-harm in order to produce symptoms or signs. The motivation is obscure and presumably internal with the aim of adopting the sick role. The disorder is often combined with marked disorders of personality and relationships.

Hospital hopper syndrome Münchhausen's syndrome Peregrinating patient

Excludes: factitial dermatitis (L98.1)

person feigning illness (with obvious motivation) (Z76.5)

F68.8 Other specified disorders of adult personality and behaviour

Character disorder NOS Relationship disorder NOS

F69

Unspecified disorder of adult personality and behaviour

Mental retardation (F70-F79)

A condition of arrested or incomplete development of the mind, which is especially characterized by impairment of skills manifested during the developmental period, skills which contribute to the overall level of intelligence, i.e. cognitive, language, motor, and social abilities. Retardation can occur with or without any other mental or physical condition.

Degrees of mental retardation are conventionally estimated by standardized intelligence tests. These can be supplemented by scales assessing social adaptation in a given environment. These measures provide an approximate indication of the degree of mental retardation. The diagnosis will also depend on the overall assessment of intellectual functioning by a skilled diagnostician.

Intellectual abilities and social adaptation may change over time, and, however poor, may improve as a result of training and rehabilitation. Diagnosis should be based on the current levels of functioning.

The following fourth-character subdivisions are for use with categories F70-F79 to identify the extent of impairment of behaviour:

- .0 With the statement of no, or minimal, impairment of behaviour
- .1 Significant impairment of behaviour requiring attention or treatment
- .8 Other impairments of behaviour
- .9 Without mention of impairment of behaviour

Use additional code, if desired, to identify associated conditions such as autism, other developmental disorders, epilepsy, conduct disorders, or severe physical handicap.

F70 Mild mental retardation

Approximate IQ range of 50 to 69 (in adults, mental age from 9 to under 12 years). Likely to result in some learning difficulties in school. Many adults will be able to work and maintain good social relationships and contribute to society.

Includes: feeble-mindedness

mild mental subnormality

Moderate mental retardation

Approximate IQ range of 35 to 49 (in adults, mental age from 6 to under 9 years). Likely to result in marked developmental delays in childhood but most can learn to develop some degree of independence in self-care and acquire adequate communication and academic skills. Adults will need varying degrees of support to live and work in the community.

Includes: moderate mental subnormality

Severe mental retardation

Approximate IQ range of 20 to 34 (in adults, mental age from 3 to under 6 years). Likely to result in continuous need of support.

Includes: severe mental subnormality

F73 Profound mental retardation

IQ under 20 (in adults, mental age below 3 years). Results in severe limitation in self-care, continence, communication and mobility.

Includes: profound mental subnormality

Other mental retardation

79 Unspecified mental retardation

Includes: mental:

- deficiency NOS
- subnormality NOS

Disorders of psychological development (F80-F89)

The disorders included in this block have in common: (a) onset invariably during infancy or childhood; (b) impairment or delay in development of functions that are strongly related to biological maturation of the central nervous system; and (c) a steady course without remissions and relapses. In most cases, the functions affected include language, visuo-spatial skills, and motor coordination. Usually, the delay or impairment has been present from as early as it could be detected reliably and will diminish progressively as the child grows older, although milder deficits often remain in adult life.

F80

Specific developmental disorders of speech and language

Disorders in which normal patterns of language acquisition are disturbed from the early stages of development. The conditions are not directly attributable to neurological or speech mechanism abnormalities, sensory impairments, mental retardation, or environmental factors. Specific developmental disorders of speech and language are often followed by associated problems, such as difficulties in reading and spelling, abnormalities in interpersonal relationships, and emotional and behavioural disorders.

F80.0 Specific speech articulation disorder

A specific developmental disorder in which the child's use of speech sounds is below the appropriate level for its mental age, but in which there is a normal level of language skills.

Developmental:

- phonological disorder
- speech articulation disorder

Dyslalia

Functional speech articulation disorder

Lalling

Excludes: speech articulation impairment (due to):

- aphasia NOS (R47.0)
- apraxia (R48.2)
- hearing loss (H90-H91)
- mental retardation (F70-F79)
- with language developmental disorder:
 - expressive (F80.1)
 - receptive (F80.2)

F80.1 Expressive language disorder

A specific developmental disorder in which the child's ability to use expressive spoken language is markedly below the appropriate level for its mental age, but in which language comprehension is within normal limits. There may or may not be abnormalities in articulation.

Developmental dysphasia or aphasia, expressive type

Excludes: acquired aphasia with epilepsy [Landau-Kleffner] (F80.3)

dysphasia and aphasia:

• NOS (R47.0)

• developmental, receptive type (F80.2)

elective mutism (F94.0) mental retardation (F70-F79)

pervasive developmental disorders (F84.-)

F80.2 Receptive language disorder

A specific developmental disorder in which the child's understanding of language is below the appropriate level for its mental age. In virtually all cases expressive language will also be markedly affected and abnormalities in word-sound production are common.

Congenital auditory imperception

Developmental:

- dysphasia or aphasia, receptive type
- Wernicke's aphasia

Word deafness

Excludes: acquired aphasia with epilepsy [Landau-Kleffner] (F80.3)

autism (F84.0-F84.1) dysphasia and aphasia:

• NOS (R47.0)

• developmental, expressive type (F80.1)

elective mutism (F94.0)

language delay due to deafness (H90-H91)

mental retardation (F70-F79)

F80.3 Acquired aphasia with epilepsy [Landau-Kleffner]

A disorder in which the child, having previously made normal progress in language development, loses both receptive and expressive language skills but retains general intelligence; the onset of the disorder is accompanied by paroxysmal abnormalities on the EEG, and in the majority of cases also by epileptic seizures. Usually the onset is between the ages of three and seven years, with skills being lost over days or weeks. The temporal association between the onset of seizures and loss of language is variable, with one preceding the other (either way round) by a few months to two years. An inflammatory encephalitic process has been suggested as a possible cause of this disorder. About two-thirds of patients are left with a more or less severe receptive language deficit.

Excludes: aphasia (due to):

- NOS (R47.0)
- autism (F84.0-F84.1)
- disintegrative disorders of childhood (F84.2-F84.3)

F80.8 Other developmental disorders of speech and language

Lisping

F80.9 Developmental disorder of speech and language, unspecified

Language disorder NOS

Specific developmental disorders of scholastic skills

Disorders in which the normal patterns of skill acquisition are disturbed from the early stages of development. This is not simply a consequence of a lack of opportunity to learn, it is not solely a result of mental retardation, and it is not due to any form of acquired brain trauma or disease.

F81

F81.0 Specific reading disorder

The main feature is a specific and significant impairment in the development of reading skills that is not solely accounted for by mental age, visual acuity problems, or inadequate schooling. Reading comprehension skill, reading word recognition, oral reading skill, and performance of tasks requiring reading may all be affected. Spelling difficulties are frequently associated with specific reading disorder and often remain into adolescence even after some progress in reading has been made. Specific developmental disorders of reading are commonly preceded by a history of disorders in speech or language development. Associated emotional and behavioural disturbances are common during the school age period.

"Backward reading"
Developmental dyslexia
Specific reading retardation

Excludes: alexia NOS (R48.0)

dyslexia NOS (R48.0)

reading difficulties secondary to emotional disorders (F93.-)

F81.1 Specific spelling disorder

The main feature is a specific and significant impairment in the development of spelling skills in the absence of a history of specific reading disorder, which is not solely accounted for by low mental age, visual acuity problems, or inadequate schooling. The ability to spell orally and to write out words correctly are both affected.

Specific spelling retardation (without reading disorder)

Excludes: agraphia NOS (R48.8)

spelling difficulties:

- associated with a reading disorder (F81.0)
- due to inadequate teaching (Z55.8)

F81.2 Specific disorder of arithmetical skills

Involves a specific impairment in arithmetical skills that is not solely explicable on the basis of general mental retardation or of inadequate schooling. The deficit concerns mastery of basic computational skills of addition, subtraction, multiplication, and division rather than of the more abstract mathematical skills involved in algebra, trigonometry, geometry, or calculus.

Developmental:

- acalculia
- arithmetical disorder
- Gerstmann's syndrome

Excludes: acalculia NOS (R48.8)

arithmetical difficulties:

- associated with a reading or spelling disorder (F81.3)
- due to inadequate teaching (Z55.8)

F81.3 Mixed disorder of scholastic skills

An ill-defined residual category of disorders in which both arithmetical and reading or spelling skills are significantly impaired, but in which the disorder is not solely explicable in terms of general mental retardation or of inadequate schooling. It should be used for disorders meeting the criteria for both F81.2 and either F81.0 or F81.1.

Excludes: specific:

- disorder of arithmetical skills (F81.2)
- reading disorder (F81.0)
- spelling disorder (F81.1)

F81.8 Other developmental disorders of scholastic skills

Developmental expressive writing disorder

F81.9 Developmental disorder of scholastic skills, unspecified

Knowledge acquisition disability NOS

Learning:

- disability NOS
- disorder NOS

Specific developmental disorder of motor function

A disorder in which the main feature is a serious impairment in the development of motor coordination that is not solely explicable in terms of general intellectual retardation or of any specific congenital or acquired neurological disorder. Nevertheless, in most cases a careful clinical examination shows marked neurodevelopmental immaturities such as choreiform movements of unsupported limbs or mirror movements and other associated motor features, as well as signs of impaired fine and gross motor coordination.

Clumsy child syndrome Developmental:

- coordination disorder
- dyspraxia

Excludes: abnormalities of gait and mobility (R26.-)

lack of coordination (R27.-)

• secondary to mental retardation (F70-F79)

F83

Mixed specific developmental disorders

A residual category for disorders in which there is some admixture of specific developmental disorders of speech and language, of scholastic skills, and of motor function, but in which none predominates sufficiently to constitute the prime diagnosis. This mixed category should be used only when there is a major overlap between each of these specific developmental disorders. The disorders are usually, but not always, associated with some degree of general impairment of cognitive functions. Thus, the category should be used when there are dysfunctions meeting the criteria for two or more of F80.-, F81.- and F82.

Pervasive developmental disorders

A group of disorders characterized by qualitative abnormalities in reciprocal social interactions and in patterns of communication, and by a restricted, stereotyped, repetitive repertoire of interests and activities. These qualitative abnormalities are a pervasive feature of the individual's functioning in all situations.

Use additional code, if desired, to identify any associated medical condition and mental retardation.

F84.0 Childhood autism

A type of pervasive developmental disorder that is defined by: (a) the presence of abnormal or impaired development that is manifest before the age of three years, and (b) the characteristic type of abnormal functioning in all the three areas of psychopathology: reciprocal social interaction, communication, and restricted, stereotyped, repetitive behaviour. In addition to these specific diagnostic features, a range of other nonspecific problems are common, such as phobias, sleeping and eating disturbances, temper tantrums, and (self-directed) aggression.

Autistic disorder

Infantile:

- autism
- psychosis

Kanner's syndrome

Excludes: autistic psychopathy (F84.5)

F84.1 Atypical autism

A type of pervasive developmental disorder that differs from childhood autism either in age of onset or in failing to fulfill all three sets of diagnostic criteria. This subcategory should be used when there is abnormal and impaired development that is present only after age three years, and a lack of sufficient demonstrable abnormalities in one or two of the three areas of psychopathology required for the diagnosis of autism (namely, reciprocal social interactions, communication, and restricted, stereotyped, repetitive behaviour) in spite of characteristic abnormalities in the other area(s). Atypical autism arises most often in profoundly retarded individuals and in individuals with a severe specific developmental disorder of receptive language.

Atypical childhood psychosis Mental retardation with autistic features

Use additional code (F70-F79), if desired, to identify mental retardation.

F84.2 Rett's syndrome

A condition, so far found only in girls, in which apparently normal early development is followed by partial or complete loss of speech and of skills in locomotion and use of hands, together with deceleration in head growth, usually with an onset between seven and 24 months of age. Loss of purposive hand movements, hand-wringing stereotypies, and hyperventilation are characteristic. Social and play development are arrested but social interest tends to be maintained. Trunk ataxia and apraxia start to develop by age four years and choreoathetoid movements frequently follow. Severe mental retardation almost invariably results.

F84.3 Other childhood disintegrative disorder

A type of pervasive developmental disorder that is defined by a period of entirely normal development before the onset of the disorder, followed by a definite loss of previously acquired skills in several areas of development over the course of a few months. Typically, this is accompanied by a general loss of interest in the environment, by stereotyped, repetitive motor mannerisms, and by autistic-like abnormalities in social interaction and communication. In some cases the disorder can be shown to be due to some associated encephalopathy but the diagnosis should be made on the behavioural features.

Dementia infantilis Disintegrative psychosis Heller's syndrome Symbiotic psychosis

Use additional code, if desired, to identify any associated neurological condition.

Excludes: Rett's syndrome (F84.2)

F84.4 Overactive disorder associated with mental retardation and stereotyped movements

An ill-defined disorder of uncertain nosological validity. The category is designed to include a group of children with severe mental retardation (IQ below 34) who show major problems in hyperactivity and in attention, as well as stereotyped behaviours. They tend not to benefit from stimulant drugs (unlike those with an IQ in the normal range) and may exhibit a severe dysphoric reaction (sometimes with psychomotor retardation) when given stimulants. In adolescence, the overactivity tends to be replaced by underactivity (a pattern that is not usual in hyperkinetic children with normal intelligence). This syndrome is also often associated with a variety of developmental delays, either specific or global. The extent to which the behavioural pattern is a function of low IQ or of organic brain damage is not known.

F84.5 Asperger's syndrome

A disorder of uncertain nosological validity, characterized by the same type of qualitative abnormalities of reciprocal social interaction that typify autism, together with a restricted, stereotyped, repetitive repertoire of interests and activities. It differs from autism primarily in the fact that there is no general delay or retardation in language or in cognitive development. This disorder is often associated with marked clumsiness. There is a strong tendency for the abnormalities to persist into adolescence and adult life. Psychotic episodes occasionally occur in early adult life.

Autistic psychopathy Schizoid disorder of childhood

F84.8 Other pervasive developmental disorders

F84.9 Pervasive developmental disorder, unspecified

F88 Other disorders of psychological development

Developmental agnosia

Unspecified disorder of psychological development

Developmental disorder NOS

Behavioural and emotional disorders with onset usually occurring in childhood and adolescence (F90-F98)

F90

Hyperkinetic disorders

A group of disorders characterized by an early onset (usually in the first five years of life), lack of persistence in activities that require cognitive involvement, and a tendency to move from one activity to another without completing any one, together with disorganized, ill-regulated, and excessive activity. Several other abnormalities may be associated. Hyperkinetic children are often reckless and impulsive, prone to accidents, and find themselves in disciplinary trouble because of unthinking breaches of rules rather than deliberate defiance. Their relationships with adults are often socially disinhibited, with a lack of normal caution and reserve. They are unpopular with other children and may become isolated. Impairment of cognitive functions is common, and specific delays in motor and language development are disproportionately frequent. Secondary complications include dissocial behaviour and low self-esteem.

Excludes: anxiety disorders (F41.-)

mood [affective] disorders (F30-F39) pervasive developmental disorders (F84.-)

schizophrenia (F20.-)

F90.0 Disturbance of activity and attention

Attention deficit:

- disorder with hyperactivity
- hyperactivity disorder
- syndrome with hyperactivity

Excludes: hyperkinetic disorder associated with conduct disorder (F90.1)

F90.1 Hyperkinetic conduct disorder

Hyperkinetic disorder associated with conduct disorder

F90.8 Other hyperkinetic disorders

F90.9 Hyperkinetic disorder, unspecified

Hyperkinetic reaction of childhood or adolescence NOS

Hyperkinetic syndrome NOS

Conduct disorders

Disorders characterized by a repetitive and persistent pattern of dissocial, aggressive, or defiant conduct. Such behaviour should amount to major violations of age-appropriate social expectations; it should therefore be more severe than ordinary childish mischief or adolescent rebelliousness and should imply an enduring pattern of behaviour (six months or longer). Features of conduct disorder can also be symptomatic of other psychiatric conditions, in which case the underlying diagnosis should be preferred.

Examples of the behaviours on which the diagnosis is based include excessive levels of fighting or bullying, cruelty to other people or animals, severe destructiveness to property, fire-setting, stealing, repeated lying, truancy from school and running away from home, unusually frequent and severe temper tantrums, and disobedience. Any one of these behaviours, if marked, is sufficient for the diagnosis, but isolated dissocial acts are not.

Excludes:

mood [affective] (F30-F39)

pervasive developmental disorders (F84.-)

schizophrenia (F20.-) when associated with:

- emotional disorders (F92.-)
- hyperkinetic disorders (F90.1)

F91.0 Conduct disorder confined to the family context

Conduct disorder involving dissocial or aggressive behaviour (and not merely oppositional, defiant, disruptive behaviour), in which the abnormal behaviour is entirely, or almost entirely, confined to the home and to interactions with members of the nuclear family or immediate household. The disorder requires that the overall criteria for F91.- be met; even severely disturbed parent-child relationships are not of themselves sufficient for diagnosis.

F91.1 Unsocialized conduct disorder

Disorder characterized by the combination of persistent dissocial or aggressive behaviour (meeting the overall criteria for F91.- and not merely comprising oppositional, defiant, disruptive behaviour) with significant pervasive abnormalities in the individual's relationships with other children.

Conduct disorder, solitary aggressive type Unsocialized aggressive disorder

F91.2 Socialized conduct disorder

Disorder involving persistent dissocial or aggressive behaviour (meeting the overall criteria for F91.- and not merely comprising oppositional, defiant, disruptive behaviour) occurring in individuals who are generally well integrated into their peer group.

Conduct disorder, group type Group delinquency Offences in the context of gang membership Stealing in company with others Truancy from school

F91.3 Oppositional defiant disorder

Conduct disorder, usually occurring in younger children, primarily characterized by markedly defiant, disobedient, disruptive behaviour that does not include delinquent acts or the more extreme forms of aggressive or dissocial behaviour. The disorder requires that the overall criteria for F91.- be met; even severely mischievous or naughty behaviour is not in itself sufficient for diagnosis. Caution should be employed before using this category, especially with older children, because clinically significant conduct disorder will usually be accompanied by dissocial or aggressive behaviour that goes beyond mere defiance, disobedience, or disruptiveness.

F91.8 Other conduct disorders

F91.9 Conduct disorder, unspecified

Childhood:

- behavioural disorder NOS
- conduct disorder NOS

Mixed disorders of conduct and emotions

A group of disorders characterized by the combination of persistently aggressive, dissocial or defiant behaviour with overt and marked symptoms of depression, anxiety or other emotional upsets. The criteria for both conduct disorders of childhood (F91.-) and emotional disorders of childhood (F93.-) or an adult-type neurotic diagnosis (F40-F48) or a mood disorder (F30-F39) must be met.

F92.0 Depressive conduct disorder

This category requires the combination of conduct disorder (F91.-) with persistent and marked depression of mood (F32.-), as demonstrated by symptoms such as excessive misery, loss of interest and pleasure in usual activities, self-blame, and hopelessness; disturbances of sleep or appetite may also be present.

Conduct disorder in F91.- associated with depressive disorder in F32.-

F92.8 Other mixed disorders of conduct and emotions

This category requires the combination of conduct disorder (F91.-) with persistent and marked emotional symptoms such as anxiety, obsessions or compulsions, depersonalization or derealization, phobias, or hypochondriasis.

Conduct disorder in F91.- associated with:

- emotional disorder in F93.-
- neurotic disorder in F40-F48

F92.9 Mixed disorder of conduct and emotions, unspecified

Emotional disorders with onset specific to childhood

Mainly exaggerations of normal developmental trends rather than phenomena that are qualitatively abnormal in themselves. Developmental appropriateness is used as the key diagnostic feature in defining the difference between these emotional disorders, with onset specific to childhood, and the neurotic disorders (F40-F48).

Excludes: when associated with conduct disorder (F92.-)

F93.0 Separation anxiety disorder of childhood

Should be diagnosed when fear of separation constitutes the focus of the anxiety and when such anxiety first arose during the early years of childhood. It is differentiated from normal separation anxiety when it is of a degree (severity) that is statistically unusual (including an abnormal persistence beyond the usual age period), and when it is associated with significant problems in social functioning.

Excludes: mood [affective] disorders (F30-F39)

neurotic disorders (F40-F48)

phobic anxiety disorder of childhood (F93.1) social anxiety disorder of childhood (F93.2)

F93.1 Phobic anxiety disorder of childhood

Fears in childhood that show a marked developmental phase specificity and arise (to some extent) in a majority of children, but that are abnormal in degree. Other fears that arise in childhood but that are not a normal part of psychosocial development (for example agoraphobia) should be coded under the appropriate category in section F40-F48.

Excludes: generalized anxiety disorder (F41.1)

F93.2 Social anxiety disorder of childhood

In this disorder there is a wariness of strangers and social apprehension or anxiety when encountering new, strange, or socially threatening situations. This category should be used only where such fears arise during the early years, and are both unusual in degree and accompanied by problems in social functioning.

Avoidant disorder of childhood or adolescence

F93.3 Sibling rivalry disorder

Some degree of emotional disturbance usually following the birth of an immediately younger sibling is shown by a majority of young children. A sibling rivalry disorder should be diagnosed only if the degree or persistence of the disturbance is both statistically unusual and associated with abnormalities of social interaction.

Sibling jealousy

F93.8 Other childhood emotional disorders

Identity disorder Overanxious disorder

Excludes: gender identity disorder of childhood (F64.2)

F93.9 Childhood emotional disorder, unspecified

F94

Disorders of social functioning with onset specific to childhood and adolescence

A somewhat heterogeneous group of disorders that have in common abnormalities in social functioning which begin during the developmental period, but which (unlike the pervasive developmental disorders) are not primarily characterized by an apparently constitutional social incapacity or deficit that pervades all areas of functioning. In many instances, serious environmental distortions or privations probably play a crucial role in etiology.

F94.0 Elective mutism

Characterized by a marked, emotionally determined selectivity in speaking, such that the child demonstrates a language competence in some situations but fails to speak in other (definable) situations. The disorder is usually associated with marked personality features involving social anxiety, withdrawal, sensitivity, or resistance.

Selective mutism

Excludes: pervasive developmental disorders (F84.-)

schizophrenia (F20.-)

specific developmental disorders of speech and language (F80.-) transient mutism as part of separation anxiety in young children (F93.0)

F94.1 Reactive attachment disorder of childhood

Starts in the first five years of life and is characterized by persistent abnormalities in the child's pattern of social relationships that are associated with emotional disturbance and are reactive to changes in environmental circumstances (e.g. fearfulness and hypervigilance, poor social interaction with peers, aggression towards self and others, misery, and growth failure in some cases). The syndrome probably occurs as a direct result of severe parental neglect, abuse, or serious mishandling.

Use additional code, if desired, to identify any associated failure to thrive or growth retardation.

Excludes: Asperger's syndrome (F84.5)

disinhibited attachment disorder of childhood (F94.2)

maltreatment syndromes (T74.-)

normal variation in pattern of selective attachment

sexual or physical abuse in childhood, resulting in psychosocial

problems (Z61.4-Z61.6)

F94.2 Disinhibited attachment disorder of childhood

A particular pattern of abnormal social functioning that arises during the first five years of life and that tends to persist despite marked changes in environmental circumstances, e.g. diffuse, nonselectively focused attachment behaviour, attention-seeking and indiscriminately friendly behaviour, poorly modulated peer interactions; depending on circumstances there may also be associated emotional or behavioural disturbance.

Affectionless psychopathy Institutional syndrome

Excludes: Asperger's syndrome (F84.5)

hospitalism in children (F43.2) hyperkinetic disorders (F90.-)

reactive attachment disorder of childhood (F94.1)

F94.8 Other childhood disorders of social functioning

F94.9 Childhood disorder of social functioning, unspecified

Tic disorders

Syndromes in which the predominant manifestation is some form of tic. A tic is an involuntary, rapid, recurrent, nonrhythmic motor movement (usually involving circumscribed muscle groups) or vocal production that is of sudden onset and that serves no apparent purpose. Tics tend to be experienced as irresistible but usually they can be suppressed for varying periods of time, are exacerbated by stress, and disappear during sleep. Common simple motor tics include only eye-blinking, neck-jerking, shoulder-shrugging, and facial grimacing. Common simple vocal tics include throat-clearing, barking, sniffing, and hissing. Common complex tics include hitting oneself, jumping, and hopping. Common complex vocal tics include the repetition of particular words, and sometimes the use of socially unacceptable (often obscene) words (coprolalia), and the repetition of one's own sounds or words (palilalia).

F95.0 Transient tic disorder

Meets the general criteria for a tic disorder but the tics do not persist longer than 12 months. The tics usually take the form of eye-blinking, facial grimacing, or headjerking.

F95.1 Chronic motor or vocal tic disorder

Meets the general criteria for a tic disorder, in which there are motor or vocal tics (but not both), that may be either single or multiple (but usually multiple), and last for more than a year.

F95.2 Combined vocal and multiple motor tic disorder [de la Tourette]

A form of tic disorder in which there are, or have been, multiple motor tics and one or more vocal tics, although these need not have occurred concurrently. The disorder usually worsens during adolescence and tends to persist into adult life. The vocal tics are often multiple with explosive repetitive vocalizations, throat-clearing, and grunting, and there may be the use of obscene words or phrases. Sometimes there is associated gestural echopraxia which may also be of an obscene nature (copropraxia).

F95.8 Other tic disorders

F95.9 Tic disorder, unspecified

Tic NOS

Other behavioural and emotional disorders with onset usually occurring in childhood and adolescence

A heterogeneous group of disorders that share the characteristic of an onset in childhood but otherwise differ in many respects. Some of the conditions represent well-defined syndromes but others are no more than symptom complexes that need inclusion because of their frequency and association with psychosocial problems, and because they cannot be incorporated into other syndromes.

Excludes: breath-holding spells (R06.8)

gender identity disorder of childhood (F64.2)

Kleine-Levin syndrome (G47.8) obsessive-compulsive disorder (F42.-)

sleep disorders due to emotional causes (F51.-)

F98.0 Nonorganic enuresis

A disorder characterized by involuntary voiding of urine, by day and by night, which is abnormal in relation to the individual's mental age, and which is not a consequence of a lack of bladder control due to any neurological disorder, to epileptic attacks, or to any structural abnormality of the urinary tract. The enuresis may have been present from birth or it may have arisen following a period of acquired bladder control. The enuresis may or may not be associated with a more widespread emotional or behavioural disorder.

Enuresis (primary)(secondary) of nonorganic origin Functional enuresis Psychogenic enuresis Urinary incontinence of nonorganic origin

Excludes: enuresis NOS (R32)

F98.1 Nonorganic encopresis

Repeated, voluntary or involuntary passage of faeces, usually of normal or nearnormal consistency, in places not appropriate for that purpose in the individual's own sociocultural setting. The condition may represent an abnormal continuation of normal infantile incontinence, it may involve a loss of continence following the acquisition of bowel control, or it may involve the deliberate deposition of faeces in inappropriate places in spite of normal physiological bowel control. The condition may occur as a monosymptomatic disorder, or it may form part of a wider disorder, especially an emotional disorder (F93.-) or a conduct disorder (F91.-).

Functional encopresis Incontinence of faeces of nonorganic origin Psychogenic encopresis

Use additional code, if desired, to identify the cause of any coexisting constipation.

Excludes: encopresis NOS (R15)

F98.2 Feeding disorder of infancy and childhood

A feeding disorder of varying manifestations usually specific to infancy and early childhood. It generally involves food refusal and extreme faddiness in the presence of an adequate food supply, a reasonably competent caregiver, and the absence of organic disease. There may or may not be associated rumination (repeated regurgitation without nausea or gastrointestinal illness).

Rumination disorder of infancy

Excludes: anorexia nervosa and other eating disorders (F50.-) feeding:

- difficulties and mismanagement (R63.3)
- problems of newborn (P92.-) pica of infancy or childhood (F98.3)

F98.3 Pica of infancy and childhood

Persistent eating of non-nutritive substances (such as soil, paint chippings, etc.). It may occur as one of many symptoms that are part of a more widespread psychiatric disorder (such as autism), or as a relatively isolated psychopathological behaviour; only the latter is classified here. The phenomenon is most common in mentally retarded children and, if mental retardation is also present, F70-F79 should be selected as the main diagnosis.

F98.4 Stereotyped movement disorders

Voluntary, repetitive, stereotyped, nonfunctional (and often rhythmic) movements that do not form part of any recognized psychiatric or neurological condition. When such movements occur as symptoms of some other disorder, only the overall disorder should be recorded. The movements that are of a non self-injurious variety include: head-rocking, hair-plucking, hair-twisting, body-rocking, finger-flicking mannerisms, and hand-flapping. Stereotyped self-injurious behaviour includes repetitive head-banging, face-slapping, eye-poking, and biting of hands, lips or other body parts. All the stereotyped movement disorders occur most frequently in association with mental retardation (when this is the case, both should be recorded). If eye-poking occurs in a child with visual impairment, both should be coded: eyepoking under this category and the visual condition under the appropriate somatic disorder code.

Stereotype/habit disorder

Excludes: abnormal involuntary movements (R25.-)

movement disorders of organic origin (G20-G25)

nail-biting (F98.8) nose-picking (F98.8)

stereotypies that are part of a broader psychiatric condition (F00-F95)

thumb-sucking (F98.8) tic disorders (F95.-) trichotillomania (F63.3)

F98.5 Stuttering [stammering]

Speech that is characterized by frequent repetition or prolongation of sounds or syllables or words, or by frequent hesitations or pauses that disrupt the rhythmic flow of speech. It should be classified as a disorder only if its severity is such as to markedly disturb the fluency of speech.

Excludes: cluttering (F98.6)

tic disorders (F95.-)

F98.6 Cluttering

A rapid rate of speech with breakdown in fluency, but no repetitions or hesitations, of a severity to give rise to diminished speech intelligibility. Speech is erratic and dysrhythmic, with rapid jerky spurts that usually involve faulty phrasing patterns.

Excludes: stuttering (F98.5)

tic disorders (F95.-)

F98.8 Other specified behavioural and emotional disorders with onset usually occurring in childhood and adolescence

Attention deficit disorder without hyperactivity

Excessive masturbation

Nail-biting Nose-picking Thumb-sucking

F98.9 Unspecified behavioural and emotional disorders with onset usually occurring in childhood and adolescence

Unspecified mental disorder (F99)

F99

Mental disorder, not otherwise specified

Mental illness NOS

Excludes: organic mental disorder NOS (F06.9)

Diseases of the nervous system (G00-G99)

Excludes: certain conditions originating in the perinatal period (P00-P96)

certain infectious and parasitic diseases (A00-B99)

complications of pregnancy, childbirth and the puerperium (000-099)

congenital malformations, deformations and chromosomal abnormalities (Q00-Q99)

endocrine, nutritional and metabolic diseases (E00-E90)

injury, poisoning and certain other consequences of external causes (S00-T98)

neoplasms (C00-D48)

symptoms, signs and abnormal clinical and laboratory findings, not elsewhere

classified (R00-R99)

This chapter contains the following blocks:

G00-G09	Inflammatory diseases of the central nervous system
G10-G13	Systemic atrophies primarily affecting the central nervous system
G20-G26	Extrapyramidal and movement disorders
G30-G32	Other degenerative diseases of the nervous system
G35-G37	Demyelinating diseases of the central nervous system
G40-G47	Episodic and paroxysmal disorders
G50-G59	Nerve, nerve root and plexus disorders
G60-G64	Polyneuropathies and other disorders of the peripheral nervous system
G70-G73	Diseases of myoneural junction and muscle
G80-G83	Cerebral palsy and other paralytic syndromes
G90-G99	Other disorders of the nervous system

Asterisk categories for this chapter are provided as follows:

G01*	Meningitis in bacterial diseases classified elsewhere
G02*	Meningitis in other infectious and parasitic diseases classified elsewhere
G05*	Encephalitis, myelitis and encephalomyelitis in diseases classified elsewhere
G07*	Intracranial and intraspinal abscess and granuloma in diseases classified elsewhere
G13*	Systemic atrophies primarily affecting central nervous system in diseases classified elsewhere
G22*	Parkinsonism in diseases classified elsewhere
G26*	Extrapyramidal and movement disorders in diseases classified elsewhere
G32*	Other degenerative disorders of nervous system in diseases classified elsewhere
G46*	Vascular syndromes of brain in cerebrovascular diseases
G53*	Cranial nerve disorders in diseases classified elsewhere
G55*	Nerve root and plexus compressions in diseases classified elsewhere
G59*	Mononeuropathy in diseases classified elsewhere

INTERNATIONAL CLASSIFICATION OF DISEASES

G63*	Polyneuropathy in diseases classified elsewhere
G73*	Disorders of myoneural junction and muscle in diseases classified elsewhere
G94*	Other disorders of brain in diseases classified elsewhere
G99*	Other disorders of nervous system in diseases classified elsewhere

Inflammatory diseases of the central nervous system (G00-G09)

G00

Bacterial meningitis, not elsewhere classified

Includes: arachnoiditis leptomeningitis

meningitis

pachymeningitis

bacterial

Excludes: bacterial:

- meningoencephalitis (G04.2)
- meningomyelitis (G04.2)

G00.0 Haemophilus meningitis

Meningitis due to *Haemophilus influenzae*

- **G00.1** Pneumococcal meningitis
- **G00.2** Streptococcal meningitis
- G00.3 Staphylococcal meningitis

G00.8 Other bacterial meningitis

Meningitis due to:

- Escherichia coli
- Friedländer bacillus
- Klebsiella

G00.9 Bacterial meningitis, unspecified

Meningitis:

- purulent NOS
- pyogenic NOS
- suppurative NOS

G01*

Meningitis in bacterial diseases classified elsewhere

Meningitis (in):

- anthrax (A22.8)
- gonococcal (A54.8†)
- leptospirosis (A27.-†)
- listerial (A32.1†)
- Lyme disease (A69.2†)
- meningococcal (A39.0†)
- neurosyphilis (A52.1†)
- salmonella infection (A02.2†)
- syphilis:
 - congenital (A50.4†)
 - secondary (A51.4†)
- tuberculous (A17.0†)
- typhoid fever (A01.0†)

Excludes: meningoencephalitis and meningomyelitis in bacterial diseases classified elsewhere (G05.0*)

G02*

Meningitis in other infectious and parasitic diseases classified elsewhere

Excludes: meningoencephalitis and meningomyelitis in other infectious and parasitic diseases classified elsewhere (G05.1-G05.2*)

G02.0* Meningitis in viral diseases classified elsewhere

Meningitis (due to):

- adenoviral (A87.1†)
- enteroviral (A87.0†)
- herpesviral [herpes simplex] (B00.3†)
- infectious mononucleosis (B27.-†)
- measles (B05.1†)
- mumps (B26.1†)
- rubella (B06.0†)
- varicella [chickenpox] (B01.0†)
- zoster (B02.1†)

G02.1* Meningitis in mycoses

Meningitis (in):

- candidal (B37.5†)
- coccidioidomycosis (B38.4†)
- cryptococcal (B45.1†)

G02.8* Meningitis in other specified infectious and parasitic diseases classified elsewhere

Meningitis due to:

- African trypanosomiasis (B56.-†)
- Chagas' disease (chronic) (B57.4†)

G03 Meningitis due to other and unspecified causes

Includes: arachnoiditis

leptomeningitis
meningitis
pachymeningitis

due to other and unspecified
causes

Excludes: meningoencephalitis (G04.-) meningomyelitis (G04.-)

G03.0 Nonpyogenic meningitis

Nonbacterial meningitis

G03.1 Chronic meningitis

- **G03.2** Benign recurrent meningitis [Mollaret]
- **G03.8** Meningitis due to other specified causes

G03.9 Meningitis, unspecified

Arachnoiditis (spinal) NOS

G04 Encephalitis, myelitis and encephalomyelitis

Includes: acute ascending myelitis

meningoencephalitis meningomyelitis

Excludes: benign myalgic encephalomyelitis (G93.3)

encephalopathy:

- NOS (G93.4)
- alcoholic (G31.2)
- toxic (G92)

multiple sclerosis (G35)

myelitis:

- acute transverse (G37.3)
- subacute necrotizing

G04.0 Acute disseminated encephalitis

Encephalitis
Encephalomyelitis postimmunization

Use additional external cause code (Chapter XX), if desired, to identify vaccine.

- G04.1 Tropical spastic paraplegia
- G04.2 Bacterial meningoencephalitis and meningomyelitis, not elsewhere classified
- G04.8 Other encephalitis, myelitis and encephalomyelitis
 Postinfectious encephalitis and encephalomyelitis NOS
- G04.9 Encephalitis, myelitis and encephalomyelitis, unspecified Ventriculitis (cerebral) NOS
- Encephalitis, myelitis and encephalomyelitis in diseases classified elsewhere *Includes:* meningoencephalitis and meningomyelitis in diseases classified elsewhere
- G05.0* Encephalitis, myelitis and encephalomyelitis in bacterial diseases classified elsewhere

Encephalitis, myelitis or encephalomyelitis (in):

- listerial (A32.1†)
- meningococcal (A39.8†)
- syphilis:
 - congenital (A50.4†)
 - late (A52.1†)
- tuberculous (A17.8†)

G05.1* Encephalitis, myelitis and encephalomyelitis in viral diseases classified elsewhere

Encephalitis, myelitis or encephalomyelitis (in):

- adenoviral (A85.1†)
- cytomegaloviral (B25.8†)
- enteroviral (A85.0†)
- herpesviral [herpes simplex] (B00.4†)
- influenza (J09†, J10.8†, J11.8†)
- measles (B05.0†)
- mumps (B26.2†)
- postchickenpox (B01.1†)
- rubella (B06.0†)
- zoster (B02.0†)

G05.2* Encephalitis, myelitis and encephalomyelitis in other infectious and parasitic diseases classified elsewhere

Encephalitis, myelitis or encephalomyelitis in:

- African trypanosomiasis (B56.-†)
- Chagas' disease (chronic) (B57.4†)
- naegleriasis (B60.2†)
- toxoplasmosis (B58.2†)

Eosinophilic meningoencephalitis (B83.2†)

G05.8* Encephalitis, myelitis and encephalomyelitis in other diseases classified elsewhere

Encephalitis in systemic lupus erythematosus (M32.1†)

G06 Intracranial and intraspinal abscess and granuloma

Use additional code (B95-B97), if desired, to identify infectious agent.

G06.0 Intracranial abscess and granuloma

Abscess (embolic)(of):

- brain [any part]
- cerebellar
- cerebral
- otogenic

Intracranial abscess or granuloma:

- epidural
- extradural
- subdural

G06.1 Intraspinal abscess and granuloma

Abscess (embolic) of spinal cord [any part] Intraspinal abscess or granuloma:

- epidural
- extradural
- subdural

G06.2 Extradural and subdural abscess, unspecified

G07* Intracranial and intraspinal abscess and granuloma in diseases classified elsewhere

Abscess of brain:

- amoebic (A06.6†)
- gonococcal (A54.8†)
- tuberculous (A17.8†)

Schistosomiasis granuloma of brain (B65.-†)

Tuberculoma of:

- brain (A17.8†)
- meninges (A17.1†)

$Intracranial\ and\ intraspinal\ phlebit is\ and\ thrombophlebit is$

Septic:

- embolism
- endophlebitis
- phlebitis
- thrombophlebitis
- thrombosis

of intracranial or intraspinal

venous sinuses and veins

Excludes: intracranial phlebitis and thrombophlebitis:

- complicating:
 - abortion or ectopic or molar pregnancy (O00-O07, O08.7)
 - pregnancy, childbirth and the puerperium (O22.5, O87.3)
- of nonpyogenic origin (I67.6)

nonpyogenic intraspinal phlebitis and thrombophlebitis (G95.1)

_

G09

Sequelae of inflammatory diseases of central nervous system

Note:

Category G09 is to be used to indicate conditions whose primary classification is to G00-G08 (i.e. excluding those marked with an asterisk (*)) as the cause of sequelae, themselves classifiable elsewhere. The "sequelae" include conditions specified as such or as late effects, or those present one year or more after onset of the causal condition. For use of this category reference should be made to the relevant morbidity coding rules and guidelines in Volume 2 or mortality coding rules and guidelines in Part 2a Instruction Manual (NCHS).

Not to be used for chronic inflammatory disease of the central nervous system. Code these to current inflammatory disease of the central nervous system.

Systemic atrophies primarily affecting the central nervous system (G10-G13)

G10

Huntington's disease

Huntington's chorea

G11

Hereditary ataxia

Excludes: cerebral palsy (G80.-)

hereditary and idiopathic neuropathy (G60.-)

metabolic disorders (E70-E90)

G11.0 Congenital nonprogressive ataxia

G11.1 Early-onset cerebellar ataxia

Note: Onset usually before the age of 20

Early-onset cerebellar ataxia with:

- essential tremor
- myoclonus [Hunt's ataxia]
- retained tendon reflexes

Friedreich's ataxia (autosomal recessive) X-linked recessive spinocerebellar ataxia

G11.2 Late-onset cerebellar ataxia

Note: Onset usually after the age of 20

G11.3 Cerebellar ataxia with defective DNA repair

Ataxia telangiectasia [Louis-Bar]

Excludes: Cockayne's syndrome (Q87.1) xeroderma pigmentosum (Q82.1)

G11.4 Hereditary spastic paraplegia

G11.8 Other hereditary ataxias

G11.9 Hereditary ataxia, unspecified

Hereditary cerebellar:

- ataxia NOS
- degeneration
- disease
- syndrome

G12 Spinal muscular atrophy and related syndromes

G12.0 Infantile spinal muscular atrophy, type I [Werdnig-Hoffman]

G12.1 Other inherited spinal muscular atrophy

Progressive bulbar palsy of childhood [Fazio-Londe] Spinal muscular atrophy:

- adult form
- childhood form, type II
- distal
- juvenile form, type III [Kugelberg-Welander]
- scapuloperoneal form

G12.2 Motor neuron disease

Familial motor neuron disease

Lateral sclerosis:

- amyotrophic
- primary

Progressive:

- bulbar palsy
- spinal muscular atrophy

G12.20 Advanced motor neuron disease Grave motor neuron disease Severe motor neuron disease

- G12.8 Other spinal muscular atrophies and related syndromes
- G12.9 Spinal muscular atrophy, unspecified
- Systemic atrophies primarily affecting central nervous system in diseases classified elsewhere
- G13.0* Paraneoplastic neuromyopathy and neuropathy

Carcinomatous neuromyopathy (C00-C97†)

Sensorial paraneoplastic neuropathy [Denny Brown] (C00-D48†)

G13.1* Other systemic atrophy primarily affecting central nervous system in neoplastic disease

Paraneoplastic limbic encephalopathy (C00-D48†)

- G13.2* Systemic atrophy primarily affecting central nervous system in myxoedema (E00.1†, E03.-†)
- G13.8* Systemic atrophy primarily affecting central nervous system in other diseases classified elsewhere

Extrapyramidal and movement disorders (G20-G26)

G20	Parkinson's disease

Hemiparkinsonism Paralysis agitans

Parkinsonism or Parkinson's disease:

- NOS
- idiopathic
- primary

G20.00 Advanced Parkinson's disease Grave Parkinson's disease Severe Parkinson's disease

G21 Secondary parkinsonism

G21.0 Malignant neuroleptic syndrome

Use additional external cause code (Chapter XX), if desired, to identify drug.

G21.1 Other drug- secondary parkinsonism

Use additional external cause code (Chapter XX), if desired, to identify drug.

G21.2 Secondary parkinsonism due to other external agents

Use additional external cause code (Chapter XX), if desired, to identify external agent.

- **G21.3** Postencephalitic parkinsonism
- G21.8 Other secondary parkinsonism
- G21.9 Secondary parkinsonism, unspecified

G22* Parkinsonism in diseases classified elsewhere

Syphilitic parkinsonism (A52.1†)

G23	Other degenerative diseases of basal ganglia Excludes: multi-system degeneration (G90.3)
G23.0	Hallervorden-Spatz disease Pigmentary pallidal degeneration
G23.1	Progressive supranuclear ophthalmoplegia [Steele-Richardson-Olszewski]
G23.2	Striatonigral degeneration
G23.8	Other specified degenerative diseases of basal ganglia Calcification of basal ganglia
G23.9	Degenerative disease of basal ganglia, unspecified
G24	Dystonia Includes: dyskinesia
	Excludes: athetoid cerebral palsy (G80.3)
G24.0	Drug-induced dystonia Use additional external cause code (Chapter XX), if desired, to identify drug.
G24.1	Idiopathic familial dystonia Idiopathic dystonia NOS
G24.2	Idiopathic nonfamilial dystonia
G24.3	Spasmodic torticollis Excludes: torticollis NOS (M43.6)
G24.4	Idiopathic orofacial dystonia Orofacial dyskinesia
G24.5	Blepharospasm
G24.8	Other dystonia
G24.9	Dystonia, unspecified Dyskinesia NOS

G25 Other extrapyramidal and movement disorders

G25.0 Essential tremor

Familial tremor

Excludes: tremor NOS (R25.1)

G25.1 Drug-induced tremor

Use additional external cause code (Chapter XX), if desired, to identify drug.

G25.2 Other specified forms of tremor

Intention tremor

G25.3 Myoclonus

Drug-induced myoclonus

Use additional external cause code (Chapter XX), if desired, to identify drug, if drug-induced.

Excludes: facial myokymia (G51.4) myoclonic epilepsy (G40.-)

G25.4 Drug-induced chorea

Use additional external cause code (Chapter XX), if desired, to identify drug.

G25.5 Other chorea

Chorea NOS

Excludes: chorea NOS with heart involvement (I02.0)

Huntington's chorea (G10) rheumatic chorea (I02.-) Sydenham's chorea (I02.-)

G25.6 Drug-induced tics and other tics of organic origin

Use additional external cause code (Chapter XX), if desired, to identify drug, if drug-induced.

Excludes: de la Tourette's syndrome (F95.2) tic NOS (F95.9)

G25.8 Other specified extrapyramidal and movement disorders

Restless legs syndrome Stiff-man syndrome

G25.9 Extrapyramidal and movement disorder, unspecified

G26* Extrapyramidal and movement disorders in diseases classified elsewhere

Other degenerative diseases of the nervous system (G30-G32)

G30 Alzheimer's disease

Includes: senile and presenile forms

Excludes: senile:

• degeneration of brain NEC (G31.1)

• dementia NOS (F03) senility NOS (R54)

G30.0 Alzheimer's disease with early onset

Note: Onset usually before the age of 65

G30.1 Alzheimer's disease with late onset

Note: Onset usually after the age of 65

G30.8 Other Alzheimer's disease

G30.9 Alzheimer's disease, unspecified

Other degenerative diseases of nervous system, not elsewhere classified

Excludes: Reye's syndrome (G93.7)

G31.0 Circumscribed brain atrophy

Pick's disease

Progressive isolated aphasia

G31.1 Senile degeneration of brain, not elsewhere classified

Excludes: Alzheimer's disease (G30.-) senility NOS (R54)

G31.2 Degeneration of nervous system due to alcohol

Alcoholic:

- cerebellar:
 - ataxia
 - degeneration
- cerebral degeneration
- encephalopathy

Dysfunction of autonomic nervous system due to alcohol

G31.8 Other specified degenerative diseases of nervous system

Grey-matter degeneration [Alpers] Lewy body(ies) (dementia) (disease) Subacute necrotizing encephalopathy [Leigh]

G31.9 Degenerative disease of nervous system, unspecified

- Other degenerative disorders of nervous system in diseases classified elsewhere
- **Subacute combined degeneration of spinal cord in diseases classified elsewhere**Subacute combined degeneration of spinal cord in vitamin B₁₂ deficiency (E53.8†)
- G32.8* Other specified degenerative disorders of nervous system in diseases classified elsewhere

Demyelinating diseases of the central nervous system (G35-G37)

G35	Multiple sclerosis Multiple sclerosis (of): NOS brain stem cord disseminated generalized
G36	Other acute disseminated demyelination Excludes: postinfectious encephalitis and encephalomyelitis NOS (G04.8)
G36.0	Neuromyelitis optica [Devic] Demyelination in optic neuritis
	Excludes: optic neuritis NOS (H46)
G36.1	Acute and subacute haemorrhagic leukoencephalitis [Hurst]
G36.8	Other specified acute disseminated demyelination
G36.9	Acute disseminated demyelination, unspecified
G37	Other demyelinating diseases of central nervous system
G37.0	Diffuse sclerosis Periaxial encephalitis Schilder's disease
	Excludes: adrenoleukodystrophy [Addison-Schilder] (E71.3)
G37.1	Central demyelination of corpus callosum
G37.2	Central pontine myelinolysis

Acute transverse myelitis in demyelinating disease of central nervous system
Acute transverse myelitis NOS

Excludes: multiple sclerosis (G35)
neuromyelitis optica [Devic] (G36.0)

G37.4 Subacute necrotizing myelitis

G37.5 Concentric sclerosis [Baló]

G37.8 Other specified demyelinating diseases of central nervous system

Demyelinating disease of central nervous system, unspecified

Episodic and paroxysmal disorders (G40-G47)

G40 Epilepsy

G37.9

Excludes: Landau-Kleffner syndrome (F80.3)

seizure (convulsive) NOS (R56.8)

status epilepticus (G41.-) Todd's paralysis (G83.8)

G40.0 Localization-related (focal)(partial) idiopathic epilepsy and epileptic syndromes with seizures of localized onset

Benign childhood epilepsy with centrotemporal EEG spikes Childhood epilepsy with occipital EEG paroxysms

G40.1 Localization-related (focal)(partial) symptomatic epilepsy and epileptic syndromes with simple partial seizures

Attacks without alteration of consciousness Simple partial seizures developing into secondarily generalized seizures

G40.2 Localization-related (focal)(partial) symptomatic epilepsy and epileptic syndromes with complex partial seizures

Attacks with alteration of consciousness, often with automatisms Complex partial seizures developing into secondarily generalized seizures

G40.3 Generalized idiopathic epilepsy and epileptic syndromes

Benign:

- myoclonic epilepsy in infancy
- neonatal convulsions (familial)

Childhood absence epilepsy [pyknolepsy]

Epilepsy with grand mal seizures on awakening

Juvenile:

- absence epilepsy
- myoclonic epilepsy [impulsive petit mal]

Nonspecific epileptic seizures:

- atonic
- clonic
- myoclonic
- tonic
- tonic-clonic

G40.4 Other generalized epilepsy and epileptic syndromes

Epilepsy with:

- myoclonic absences
- myoclonic-astatic seizures

Infantile spasms

Lennox-Gastaut syndrome

Salaam attacks

Symptomatic early myoclonic encephalopathy

West's syndrome

G40.5 Special epileptic syndromes

Epilepsia partialis continua [Kozhevnikof]

Epileptic seizures related to:

- alcohol
- drugs
- hormonal changes
- sleep deprivation
- stress

Use additional external cause code (Chapter XX), if desired, to identify drug, if drug-induced.

G40.6 Grand mal seizures, unspecified (with or without petit mal)

G40.7 Petit mal, unspecified, without grand mal seizures

G40.8 Other epilepsy

Epilepsies and epileptic syndromes undetermined as to whether they are focal or generalized

G40.9 Epilepsy, unspecified

Epileptic:

- convulsions NOS
- fits NOS
- seizures NOS

G41 Status epilepticus

G41.0 Grand mal status epilepticus

Tonic-clonic status epilepticus

Excludes: epilepsia partialis continua [Kozhevnikof] (G40.5)

G41.1 Petit mal status epilepticus

Epileptic absence status

G41.2 Complex partial status epilepticus

G41.8 Other status epilepticus

G41.9 Status epilepticus, unspecified

G43 Migraine

Use additional external cause code (Chapter XX), if desired, to identify drug, if drug-induced.

Excludes: headache NOS (R51)

G43.0 Migraine without aura [common migraine]

G43.1 Migraine with aura [classical migraine]

Migraine:

- aura without headache
- basilar
- equivalents
- familial hemiplegic
- with:
 - acute-onset aura
 - prolonged aura
 - typical aura

G43.2 Status migrainosus

G43.3 Complicated migraine

G43.8 Other migraine

Ophthalmoplegic migraine Retinal migraine

G43.9 Migraine, unspecified

G44 Other headache syndromes

Excludes: atypical facial pain (G50.1) headache NOS (R51) trigeminal neuralgia (G50.0)

Vascular headache, not elsewhere classified

G44.0 Cluster headache syndrome

Chronic paroxysmal hemicrania

- Cluster headache:
- chronicepisodic

Vascular headache NOS

G44.2 Tension-type headache

Chronic tension-type headache Episodic tension headache Tension headache NOS

G44.1

G44.3	Chronic post-traumatic headache
G44.4	Drug-induced headache, not elsewhere classified Use additional external cause code (Chapter XX), if desired, to identify drug.
G44.8	Other specified headache syndromes
G45	Transient cerebral ischaemic attacks and related syndromes <i>Excludes:</i> neonatal cerebral ischaemia (P91.0)
G45.0	Vertebro-basilar artery syndrome
G45.1	Carotid artery syndrome (hemispheric)
G45.2	Multiple and bilateral precerebral artery syndromes
G45.3	Amaurosis fugax
G45.4	Transient global amnesia Excludes: amnesia NOS (R41.3)
G45.8	Other transient cerebral ischaemic attacks and related syndromes
G45.9	Transient cerebral ischaemic attack, unspecified Spasm of cerebral artery Transient cerebral ischaemia NOS
G46*	Vascular syndromes of brain in cerebrovascular diseases (I60-I67†)
G46.0*	Middle cerebral artery syndrome (I66.0†)
G46.1*	Anterior cerebral artery syndrome (I66.1†)
G46.2*	Posterior cerebral artery syndrome (I66.2†)

G46.3*	Brain stem stroke syndrome (160-167†)
	Syndrome:
	• Benedikt
	• Claude
	• Foville
	Millard-Gubler
	• Wallenberg
	• Weber
G46.4*	Cerebellar stroke syndrome (I60-I67†)
G46.5*	Pure motor lacunar syndrome (I60-I67†)
G46.6*	Pure sensory lacunar syndrome (I60-I67†)
G46.7*	Other lacunar syndromes (I60-I67†)
G46.8*	Other vascular syndromes of brain in cerebrovascular diseases (I60-I67 \dagger)
G47	Sleep disorders Excludes: nightmares (F51.5) nonorganic sleep disorders (F51) sleep terrors (F51.4) sleepwalking (F51.3)
G47.0	Disorders of initiating and maintaining sleep [insomnias]
G47.1	Disorders of excessive somnolence [hypersomnias]
G47.2	Disorders of the sleep-wake schedule Delayed sleep phase syndrome Irregular sleep-wake pattern
G47.3	Sleep apnoea Sleep apnoea: • central • obstructive
	Excludes: pickwickian syndrome (E66.2) sleep apnoea of newborn (P28.3)

G47.4 Narcolepsy and cataplexy

G47.8 Other sleep disorders

Kleine-Levin syndrome

G47.9 Sleep disorder, unspecified

Nerve, nerve root and plexus disorders (G50-G59)

Excludes: current traumatic nerve, nerve root and plexus disorders - see nerve injury by

body region

neuralgia neuritis NOS (M79.2)

peripheral neuritis in pregnancy (O26.8)

radiculitis NOS (M54.1)

G50 Disorders of trigeminal nerve

Includes: disorders of 5th cranial nerve

G50.0 Trigeminal neuralgia

Syndrome of paroxysmal facial pain

Tic douloureux

G50.1 Atypical facial pain

G50.8 Other disorders of trigeminal nerve

G50.9 Disorder of trigeminal nerve, unspecified

G51 Facial nerve disorders

Includes: disorders of 7th cranial nerve

G51.0 Bell's palsy

Facial palsy

G51.1 Geniculate ganglionitis

Excludes: postherpetic geniculate ganglionitis (B02.2)

G51.2	Melkersson's syndrome Melkersson-Rosenthal syndrome
G51.3	Clonic hemifacial spasm
G51.4	Facial myokymia
G51.8	Other disorders of facial nerve
G51.9	Disorder of facial nerve, unspecified
G52	Disorders of other cranial nerves Excludes: disorders of: • acoustic [8th] nerve (H93.3) • optic [2nd] nerve (H46, H47.0) paralytic strabismus due to nerve palsy (H49.0-H49.2)
G52.0	Disorders of olfactory nerve Disorder of 1st cranial nerve
G52.1	Disorders of glossopharyngeal nerve Disorder of 9th cranial nerve Glossopharyngeal neuralgia
G52.2	Disorders of vagus nerve Disorder of pneumogastric [10th] nerve
G52.3	Disorders of hypoglossal nerve Disorder of 12th cranial nerve
G52.7	Disorders of multiple cranial nerves Polyneuritis cranialis
G52.8	Disorders of other specified cranial nerves
G52.9	Cranial nerve disorder, unspecified

G53*	Cranial nerve disorders in diseases classified elsewhere
G53.0*	Postzoster neuralgia (B02.2†) Postherpetic: • geniculate ganglionitis • trigeminal neuralgia
G53.1*	Multiple cranial nerve palsies in infectious and parasitic diseases classified elsewhere (A00-B99 \dagger)
G53.2*	Multiple cranial nerve palsies in sarcoidosis (D86.8†)
G53.3*	Multiple cranial nerve palsies in neoplastic disease (C00-D48†)
G53.8*	Other cranial nerve disorders in other diseases classified elsewhere
G54	Nerve root and plexus disorders Excludes: current traumatic nerve root and plexus disorders - see nerve injury by body region intervertebral disc disorders (M50-M51) neuralgia or neuritis NOS (M79.2) neuritis or radiculitis: • brachial NOS • lumbar NOS • lumbosacral NOS • thoracic NOS radiculopathy NOS spondylosis
G54.0	Brachial plexus disorders Thoracic outlet syndrome
G54.1	Lumbosacral plexus disorders
G54.2	Cervical root disorders, not elsewhere classified
G54.3	Thoracic root disorders, not elsewhere classified
G54.4	Lumbosacral root disorders, not elsewhere classified

Neuralgic amyotrophy Parsonage-Aldren-Turner syndrome Shoulder-girdle neuritis
Phantom limb syndrome with pain
Phantom limb syndrome without pain Phantom limb syndrome NOS
Other nerve root and plexus disorders
Nerve root and plexus disorder, unspecified
Nerve root and plexus compressions in diseases classified elsewhere
Nerve root and plexus compressions in neoplastic disease (C00-D48†)
Nerve root and plexus compressions in intervertebral disc disorders $(M50\text{-}M51\dagger)$
Nerve root and plexus compressions in spondylosis (M47†)
Nerve root and plexus compressions in other dorsopathies (M45-M46 $\dagger,$ M48 $\dagger,$ M53-M54 $\dagger)$
Nerve root and plexus compressions in other diseases classified elsewhere
Mononeuropathies of upper limb Excludes: current traumatic nerve disorder - see nerve injury by body region
Carpal tunnel syndrome
Other lesions of median nerve
Lesion of ulnar nerve Tardy ulnar nerve palsy
Lesion of radial nerve
Causalgia

G56.8	Other mononeuropathies of upper limb Interdigital neuroma of upper limb
G56.9	Mononeuropathy of upper limb, unspecified
G57	Mononeuropathies of lower limb <i>Excludes:</i> current traumatic nerve disorder - see nerve injury by body region
G57.0	Lesion of sciatic nerve Excludes: sciatica: NOS (M54.3) attributed to intervertebral disc disorder (M51.1)
G57.1	Meralgia paraesthetica Lateral cutaneous nerve of thigh syndrome
G57.2	Lesion of femoral nerve
G57.3	Lesion of lateral popliteal nerve Peroneal nerve palsy
G57.4	Lesion of medial popliteal nerve
G57.5	Tarsal tunnel syndrome
G57.6	Lesion of plantar nerve Morton's metatarsalgia
G57.8	Other mononeuropathies of lower limb Interdigital neuroma of lower limb
G57.9	Mononeuropathy of lower limb, unspecified
G58	Other mononeuropathies
G58.0	Intercostal neuropathy
G58.7	Mononeuritis multiplex

G58.8 Other specified mononeuropathies

G58.9 Mononeuropathy, unspecified

G59* Mononeuropathy in diseases classified elsewhere

G59.0* Diabetic mononeuropathy (E10-E14† with common fourth character .4)

G59.8* Other mononeuropathies in diseases classified elsewhere

Polyneuropathies and other disorders of the peripheral nervous system (G60-G64)

Excludes: neuralgia NOS (M79.2)

neuritis NOS (M79.2)

peripheral neuritis in pregnancy (O26.8)

radiculitis NOS (M54.1)

G60 Hereditary and idiopathic neuropathy

G60.0 Hereditary motor and sensory neuropathy

Disease:

- Charcot-Marie-Tooth
- Déjerine-Sottas

Hereditary motor and sensory neuropathy, types I-IV

Hypertrophic neuropathy of infancy

Peroneal muscular atrophy (axonal type)(hypertrophic type)

Roussy-Lévy syndrome

G60.1 Refsum's disease

G60.2 Neuropathy in association with hereditary ataxia

G60.3 Idiopathic progressive neuropathy

G60.8 Other hereditary and idiopathic neuropathies Morvan's disease

Nelaton's syndrome

Sensory neuropathy:

- dominantly inherited
- recessively inherited

G60.9 Hereditary and idiopathic neuropathy, unspecified

G61 Inflammatory polyneuropathy

G61.0 Guillain-Barré syndrome

Acute (post-)infective polyneuritis

G61.1 Serum neuropathy

Use additional external cause code (Chapter XX), if desired, to identify cause.

G61.8 Other inflammatory polyneuropathies

G61.9 Inflammatory polyneuropathy, unspecified

G62 Other polyneuropathies

G62.0 Drug-induced polyneuropathy

Use additional external cause code (Chapter XX), if desired, to identify drug.

G62.1 Alcoholic polyneuropathy

G62.2 Polyneuropathy due to other toxic agents

Use additional external cause code (Chapter XX), if desired, to identify toxic agent.

G62.8 Other specified polyneuropathies

Radiation-induced polyneuropathy

Use additional external cause code (Chapter XX), if desired, to identify cause.

G62.9 Polyneuropathy, unspecified

Neuropathy NOS

G63*	Polyneuropathy in diseases classified elsewhere
G63.0*	Polyneuropathy in infectious and parasitic diseases classified elsewhere Polyneuropathy (in): • diphtheria (A36.8†) • infectious mononucleosis (B27†) • leprosy (A30†) • Lyme disease (A69.2†) • mumps (B26.8†) • postherpetic (B02.2†) • syphilis, late (A52.1†) • congenital (A50.4†) • tuberculous (A17.8†)
G63.1*	Polyneuropathy in neoplastic disease (C00-D48†)
G63.2*	Diabetic polyneuropathy (E10-E14† with common fourth character .4)
G63.3*	Polyneuropathy in other endocrine and metabolic diseases (E00-E07 \dagger , E15-E16 \dagger , E20-E34 \dagger , E70-E89 \dagger)
G63.4*	Polyneuropathy in nutritional deficiency (E40-E64†)
G63.5*	Polyneuropathy in systemic connective tissue disorders (M30-M35†)
G63.6*	Polyneuropathy in other musculoskeletal disorders (M00-M25†, M40-M96†)
G63.8*	Polyneuropathy in other diseases classified elsewhere Uraemic neuropathy (N18.8†)
G64	Other disorders of peripheral nervous system Disorder of peripheral nervous system NOS

Diseases of myoneural junction and muscle (G70-G73)

G70 Myasthenia gravis and other myoneural disorders

Excludes: botulism (A05.1)

transient neonatal myasthenia gravis (P94.0)

G70.0 Myasthenia gravis

Use additional external cause code (Chapter XX), if desired, to identify drug, if

drug-induced.

G70.1 Toxic myoneural disorders

Use additional external cause code (Chapter XX), if desired, to identify toxic

agent.

G70.2 Congenital and developmental myasthenia

G70.8 Other specified myoneural disorders

G70.9 Myoneural disorder, unspecified

G71 Primary disorders of muscles

Excludes: arthrogryposis multiplex congenita (Q74.3)

metabolic disorders (E70-E90)

myositis (M60.-)

G71.0 Muscular dystrophy

Muscular dystrophy:

- autosomal recessive, childhood type, resembling Duchenne or Becker
- benign [Becker]
- benign scapuloperoneal with early contractures [Emery-Dreifuss]
- distal
- facioscapulohumeral
- limb-girdle
- ocular
- oculopharyngeal
- scapuloperoneal
- severe [Duchenne]

Excludes: congenital muscular dystrophy:

- NOS (G71.2)
- with specific morphological abnormalities of the muscle fibre (G71.2)

G71.1 Myotonic disorders

Dystrophia myotonica [Steinert]

Myotonia:

- chondrodystrophic
- drug-induced
- symptomatic

Myotonia congenita:

- NOS
- dominant [Thomsen]
- recessive [Becker]

Neuromyotonia [Isaacs]

Paramyotonia congenita

Pseudomyotonia

Use additional external cause code (Chapter XX), if desired, to identify drug, if drug-induced.

G71.2 Congenital myopathies

Congenital muscular dystrophy:

- NOS
- with specific morphological abnormalities of the muscle fibre

Disease:

- central core
- minicore
- multicore

Fibre-type disproportion

Myopathy:

- myotubular (centronuclear)
- nemaline

G71.3 Mitochondrial myopathy, not elsewhere classified

G71.8 Other primary disorders of muscles

G71.9 Primary disorder of muscle, unspecified

Hereditary myopathy NOS

G72 Other myopathies

Excludes: arthrogryposis multiplex congenita (Q74.3)

dermatopolymyositis (M33.-)

ischaemic infarction of muscle (M62.2)

myositis (M60.-) polymyositis (M33.2)

G72.0 Drug-induced myopathy

Use additional external cause code (Chapter XX), if desired, to identify drug.

G72.1 Alcoholic myopathy

G72.2 Myopathy due to other toxic agents

Use additional external cause code (Chapter XX), if desired, to identify toxic agent.

G72.3	Periodic paralysis Periodic paralysis (familial): • hyperkalaemic • hypokalaemic • myotonic • normokalaemic
G72.4	Inflammatory myopathy, not elsewhere classified
G72.8	Other specified myopathies
G72.9	Myopathy, unspecified
G73*	Disorders of myoneural junction and muscle in diseases classified elsewhere
G73.0*	 Myasthenic syndromes in endocrine diseases Myasthenic syndromes in: diabetic amyotrophy (E10-E14† with common fourth character .4) thyrotoxicosis [hyperthyroidism] (E05†)
G73.1*	Eaton-Lambert syndrome (C80†)
G73.2*	Other myasthenic syndromes in neoplastic disease (C00-D48†)
G73.3*	Myasthenic syndromes in other diseases classified elsewhere
G73.4*	Myopathy in infectious and parasitic diseases classified elsewhere
G73.5*	Myopathy in endocrine diseases Myopathy in: • hyperparathyroidism (E21.0-E21.3†) • hypoparathyroidism (E20†) Thyrotoxic myopathy (E05†)
G73.6*	 Myopathy in metabolic diseases Myopathy in: glycogen storage disease (E74.0†) lipid storage disorders (E75†)

G73.7* Myopathy in other diseases classified elsewhere

Myopathy in:

- rheumatoid arthritis (M05-M06†)
- scleroderma (M34.8†)
- sicca syndrome [Sjögren] (M35.0†)
- systemic lupus erythematosus (M32.1†)

Cerebral palsy and other paralytic syndromes (G80-G83)

G80	Cerebral palsy
	Excludes: hereditary spastic paraplegia (G11.4)
G80.0	Spastic quadriplegic cerebral palsy Congenital spastic paralysis (cerebral) Spastic tetraplegic cerebral palsy
G80.1	Spastic diplegic cerebral palsy Spastic cerebral palsy NOS
G80.2	Spastic hemiplegic cerebral palsy
G80.3	Dyskinetic cerebral palsy Athetoid cerebral palsy Dystonic cerebral palsy
G80.4	Ataxic cerebral palsy
G80.8	Other cerebral palsy Mixed cerebral palsy syndromes
G80.9	Cerebral palsy, unspecified Cerebral palsy NOS

G81 Hemiplegia

Note: For primary coding, this category is to be used only when hemiplegia

(complete) (incomplete) is reported without further specification, or is stated to be old or longstanding but of unspecified cause. The category is also for use in multiple coding to identify these types of hemiplegia

resulting from any cause.

Excludes: congenital cerebral palsy (G80.-)

G81.0 Flaccid hemiplegia

G81.1 Spastic hemiplegia

G81.9 Hemiplegia, unspecified

G82 Paraplegia and tetraplegia

Note: For primary coding, this category is to be used only when the listed

conditions are reported without further specification, or are stated to be old or longstanding but of unspecified cause. The category is also for use in multiple coding to identify these conditions resulting from

any cause.

Excludes: congenital cerebral palsy (G80.-)

G82.0 Flaccid paraplegia

G82.1 Spastic paraplegia

G82.2 Paraplegia, unspecified

Paralysis of both lower limbs NOS

Paraplegia (lower) NOS

G82.3 Flaccid tetraplegia

G82.4 Spastic tetraplegia

G82.5 Tetraplegia, unspecified

Quadriplegia NOS

G83

Other paralytic syndromes

Note:

For primary coding, this category is to be used only when the listed conditions are reported without further specification, or are stated to be old or longstanding but of unspecified cause. The category is also for use in multiple coding to identify these conditions resulting from

any cause.

Includes: paralysis (complete)(incomplete), except as in G80-G82

G83.0 Diplegia of upper limbs

Diplegia (upper)

Paralysis of both upper limbs

G83.1 Monoplegia of lower limb

Paralysis of lower limb

G83.2 Monoplegia of upper limb

Paralysis of upper limb

G83.3 Monoplegia, unspecified

G83.4 Cauda equina syndrome

Neurogenic bladder due to cauda equina syndrome

Excludes: cord bladder NOS (G95.8)

G83.8 Other specified paralytic syndromes

Todd's paralysis (postepileptic)

G83.9 Paralytic syndrome, unspecified

Other disorders of the nervous system (G90-G99)



Disorders of autonomic nervous system

Excludes: dysfunction of autonomic nervous system due to alcohol (G31.2)

G90.0 Idiopathic peripheral autonomic neuropathy

Carotid sinus syncope

G90.1	Familial dysautonomia [Riley-Day]
G90.2	Horner's syndrome Bernard(-Horner) syndrome
G90.3	Multi-system degeneration Neurogenic orthostatic hypotension [Shy-Drager]
	Excludes: orthostatic hypotension NOS (I95.1)
G90.4	Autonomic dysreflexia
G90.8	Other disorders of autonomic nervous system
G90.9	Disorder of autonomic nervous system, unspecified
G91	Hydrocephalus Includes: acquired hydrocephalus
	 Excludes: hydrocephalus: congenital (Q03) due to congenital toxoplasmosis (P37.1)
G91.0	Communicating hydrocephalus
G91.1	Obstructive hydrocephalus
G91.2	Normal-pressure hydrocephalus
G91.3	Post-traumatic hydrocephalus, unspecified
G91.8	Other hydrocephalus
G91.9	Hydrocephalus, unspecified
G92	Toxic encephalopathy Use additional external cause code (Chapter XX), if desired, to identify toxic agent.

G93 Other disorders of brain

G93.0 Cerebral cysts

Arachnoid cyst

Porencephalic cyst, acquired

Excludes: acquired periventricular cysts of newborn (P91.1) congenital cerebral cysts (Q04.6)

G93.1 Anoxic brain damage, not elsewhere classified

Excludes: complicating:

- abortion or ectopic or molar pregnancy (O00-O07, O08.8)
- pregnancy, labour or delivery (O29.2, O74.3, O89.2)
- surgical and medical care (T80-T88)

neonatal anoxia (P21.9)

G93.2 Benign intracranial hypertension

Excludes: hypertensive encephalopathy (I67.4)

G93.3 Postviral fatigue syndrome

Benign myalgic encephalomyelitis

G93.4 Encephalopathy, unspecified

Excludes: encephalopathy:

- alcoholic (G31.2)
- toxic (G92)

G93.5 Compression of brain

Compression Herniation of brain (stem)

Excludes: traumatic compression of brain (diffuse) (S06.2)

• focal (S06.3)

G93.6 Cerebral oedema

Excludes: cerebral oedema:

- due to birth injury (P11.0)
- traumatic (S06.1)

INTERNATIONAL CLASSIFICATION OF DISEASES

G93.7	Reye's syndrome Use additional external cause code (Chapter XX), if desired, to identify cause.
G93.8	Other specified disorders of brain Postradiation encephalopathy
	Use additional external cause code (Chapter XX), if desired, to identify cause.
G93.9	Disorder of brain, unspecified
G94*	Other disorders of brain in diseases classified elsewhere
G94.0*	Hydrocephalus in infectious and parasitic diseases classified elsewhere $(A00\text{-}B99\dagger)$
G94.1*	Hydrocephalus in neoplastic disease (C00-D48†)
G94.2*	Hydrocephalus in other diseases classified elsewhere
G94.8*	Other specified disorders of brain in diseases classified elsewhere
G95	Other diseases of spinal cord Excludes: myelitis (G04)
G95.0	Syringomyelia and syringobulbia
G95.1	Vascular myelopathies Acute infarction of spinal cord (embolic)(nonembolic) Arterial thrombosis of spinal cord Haematomyelia Nonpyogenic intraspinal phlebitis and thrombophlebitis Oedema of spinal cord Subacute necrotic myelopathy Excludes: intraspinal phlebitis and thrombophlebitis, except non-pyogenic (G08)
G95.2	
G93.2	Cord compression, unspecified

G95.8 Other specified diseases of spinal cord

Cord bladder NOS

Myelopathy:

- drug-induced
- radiation-induced

Use additional external cause code (Chapter XX), if desired, to identify external agent.

Excludes: neurogenic bladder:

- NOS (N31.9)
- due to cauda equina syndrome (G83.4) neuromuscular dysfunction of bladder without mention of spinal cord lesion (N31.-)

G95.9 Disease of spinal cord, unspecifiedMyelopathy NOS

G96 Other disorders of central nervous system

G96.0 Cerebrospinal fluid leak

Excludes: from spinal puncture (G97.0)

G96.1 Disorders of meninges, not elsewhere classified

Meningeal adhesions (cerebral)(spinal)

- G96.8 Other specified disorders of central nervous system
- G96.9 Disorder of central nervous system, unspecified
- **G97** Postprocedural disorders of nervous system, not elsewhere classified
- G97.0 Cerebrospinal fluid leak from spinal puncture
- G97.1 Other reaction to spinal and lumbar puncture
- **G97.2** Intracranial hypotension following ventricular shunting
- G97.8 Other postprocedural disorders of nervous system

INTERNATIONAL CLASSIFICATION OF DISEASES

Other disorders of nervous system, not elsewhere classified
Nervous system disorder NOS

Other disorders of nervous system in diseases classified elsewhere

Autonomic neuropathy in endocrine and metabolic diseases
Amyloid autonomic neuropathy (E85.-†)
Diabetic autonomic neuropathy (E10-E14† with common fourth character .4)

Other disorders of autonomic nervous system in other diseases classified elsewhere

Other disorders of autonomic nervous system in other diseases classified elsewhere

Postprocedural disorder of nervous system, unspecified

G99.2* Myelopathy in diseases classified elsewhere

Anterior spinal and vertebral artery compression syndromes (M47.0†) Myelopathy in:

- intervertebral disc disorders (M50.0†, M51.0†)
- neoplastic disease (C00-D48†)
- spondylosis (M47.-†)
- G99.8* Other specified disorders of nervous system in diseases classified elsewhere

G97.9

Diseases of the eye and adnexa (H00-H59)

Excludes: certain conditions originating in the perinatal period (P00-P96)

certain infectious and parasitic diseases (A00-B99)

complications of pregnancy, childbirth and the puerperium (O00-O99) congenital malformations, deformations and chromosomal abnormalities

(Q00-Q99)

endocrine, nutritional and metabolic diseases (E00-E90)

injury, poisoning and certain other consequences of external causes (S00-T98)

neoplasms (C00-D48)

symptoms, signs and abnormal clinical and laboratory findings, not elsewhere

classified (R00-R99)

This chapter contains the following blocks:

H00-H06	Disorders of eyelid, lacrimal system and orbit
H10-H13	Disorders of conjunctiva
H15-H22	Disorders of sclera, cornea, iris and ciliary body
H25-H28	Disorders of lens
H30-H36	Disorders of choroid and retina
H40-H42	Glaucoma
H43-H45	Disorders of vitreous body and globe
H46-H48	Disorders of optic nerve and visual pathways
H49-H52	Disorders of ocular muscles, binocular movement, accommodation and refraction
H53-H54	Visual disturbances and blindness
H55-H59	Other disorders of eye and adnexa

Asterisk categories for this chapter are provided as follows:

H03*	Disorders of eyelid in diseases classified elsewhere
H06*	Disorders of lacrimal system and orbit in diseases classified elsewhere
H13*	Disorders of conjunctiva in diseases classified elsewhere
H19*	Disorders of sclera and cornea in diseases classified elsewhere
H22*	Disorders of iris and ciliary body in diseases classified elsewhere
H28*	Cataract and other disorders of lens in diseases classified elsewhere
H32*	Chorioretinal disorders in diseases classified elsewhere
H36*	Retinal disorders in diseases classified elsewhere
H42*	Glaucoma in diseases classified elsewhere
H45*	Disorders of vitreous body and globe in diseases classified elsewhere
H48*	Disorders of optic nerve and visual pathways in diseases classified elsewhere
H58*	Other disorders of eye and adnexa in diseases classified elsewhere

Disorders of eyelid, lacrimal system and orbit (H00-H06)

H00 Hordeolum and chalazion

H00.0 Hordeolum and other deep inflammation of eyelid

Abscess
Furuncle
Stye

of eyelid

H00.1 Chalazion

H01 Other inflammation of eyelid

H01.0 Blepharitis

Excludes: blepharoconjunctivitis (H10.5)

H01.1 Noninfectious dermatoses of eyelid

Dermatitis:

allergic
contact
eczematous
Discoid lupus erythematosus
Xeroderma

H01.8 Other specified inflammation of eyelid

H01.9 Inflammation of eyelid, unspecified

Other disorders of eyelid

Excludes: congenital malformations of eyelid (Q10.0-Q10.3)

H02.0 Entropion and trichiasis of eyelid

H02.1 Ectropion of eyelid

H02.2 Lagophthalmos

H02.3 Blepharochalasis

H02.4 Ptosis of eyelid

H02.5 Other disorders affecting eyelid function

Ankyloblepharon Blepharophimosis Lid retraction

Excludes: blepharospasm (G24.5)

tic (psychogenic) (F95.-)

• organic (G25.6)

H02.6 Xanthelasma of eyelid

H02.7 Other degenerative disorders of eyelid and periocular area

Chloasma
Madarosis
Vitiligo

of eyelid

H02.8 Other specified disorders of eyelid

Hypertrichosis of eyelid Retained foreign body in eyelid

H02.9 Disorder of eyelid, unspecified

H03* Disorders of eyelid in diseases classified elsewhere

H03.0* Parasitic infestation of eyelid in diseases classified elsewhere

Dermatitis of eyelid due to *Demodex* species (B88.0†)

Parasitic infestation of eyelid in:

- leishmaniasis (B55.-†)
- loiasis (B74.3†)
- onchocerciasis (B73†)
- phthiriasis (B85.3†)

H03.1* Involvement of eyelid in other infectious diseases classified elsewhere

Involvement of eyelid in:

- herpesviral [herpes simplex] infection (B00.5†)
- leprosy (A30.-†)
- molluscum contagiosum (B08.1†)
- tuberculosis (A18.4†)
- yaws (A66.-†)
- zoster (B02.3†)

H03.8* Involvement of evelid in other diseases classified elsewhere

Involvement of eyelid in impetigo (L01.0†)

H04 Disorders of lacrimal system

Excludes: congenital malformations of lacrimal system (Q10.4-Q10.6)

H04.0 Dacryoadenitis

Chronic enlargement of lacrimal gland

H04.1 Other disorders of lacrimal gland

Dacryops

Dry eye syndrome

Lacrimal:

- cyst
- gland atrophy

H04.2 Epiphora

H04.3 Acute and unspecified inflammation of lacrimal passages

Dacryocystitis (phlegmonous)
Dacryopericystitis
Lacrimal canaliculitis

acute, subacute or unspecified

Excludes: neonatal dacryocystitis (P39.1)

H04.4 Chronic inflammation of lacrimal passages

Dacryocystitis
Lacrimal:
• canaliculitis
• mucocele

chronic

H04.5 Stenosis and insufficiency of lacrimal passages

Dacryolith

Eversion of lacrimal punctum

Stenosis of lacrimal:

- canaliculi
- duct
- sac

H04.6 Other changes in lacrimal passages

Lacrimal fistula

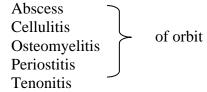
H04.8 Other disorders of lacrimal system

H04.9 Disorder of lacrimal system, unspecified

H05 Disorders of orbit

Excludes: congenital malformation of orbit (Q10.7)

H05.0 Acute inflammation of orbit



H05.1 Chronic inflammatory disorders of orbit

Granuloma of orbit

H05.2 Exophthalmic conditions

Displacement of globe (lateral) NOS

Haemorrhage Oedema of orbit

H05.3 Deformity of orbit

Atrophy Exostosis of orbit

H05.4 Enophthalmos

INTERNATIONAL CLASSIFICATION OF DISEASES

Retained (old) foreign body following penetrating wound of orbit H05.5 Retrobulbar foreign body H05.8 Other disorders of orbit Cyst of orbit H05.9 Disorder of orbit, unspecified H06* Disorders of lacrimal system and orbit in diseases classified elsewhere H06.0* Disorders of lacrimal system in diseases classified elsewhere H06.1* Parasitic infestation of orbit in diseases classified elsewhere Echinococcus infection of orbit (B67.-†) Myiasis of orbit (B87.2†) H06.2* Dysthyroid exophthalmos (E05.-†) H06.3* Other disorders of orbit in diseases classified elsewhere

Disorders of conjunctiva (H10-H13)

H10	Conjunctivitis Excludes: keratoconjunctivitis (H16.2)
H10.0	Mucopurulent conjunctivitis
H10.1	Acute atopic conjunctivitis
H10.2	Other acute conjunctivitis
H10.3	Acute conjunctivitis, unspecified Excludes: ophthalmia neonatorum NOS (P39.1)
H10.4	Chronic conjunctivitis
H10.5	Blepharoconjunctivitis

H10.8 Other conjunctivitis

H10.9 Conjunctivitis, unspecified

HIII Other disorders of conjunctiva

Excludes: keratoconjunctivitis (H16.2)

H11.0 Pterygium

Excludes: pseudopterygium (H11.8)

H11.1 Conjunctival degenerations and deposits

Conjunctival:

- argyrosis [argyria]
- concretions
- pigmentation
- xerosis NOS

H11.2 Conjunctival scars

Symblepharon

H11.3 Conjunctival haemorrhage

Subconjunctival haemorrhage

H11.4 Other conjunctival vascular disorders and cysts

Conjunctival:

- aneurysm
- hyperaemia
- oedema

H11.8 Other specified disorders of conjunctiva

Pseudopterygium

H11.9 Disorder of conjunctiva, unspecified

H13* Disorders of conjunctiva in diseases classified elsewhere

H13.0* Filarial infection of conjunctiva (B74.-†)

H13.1* Conjunctivitis in infectious and parasitic diseases classified elsewhere Conjunctivitis (due to): • Acanthamoeba (B60.1†)

- adenoviral follicular (acute) (B30.1†)
 chlamydial (A74.0†)
- diphtheritic (A36.8†)
- gonococcal (A54.3†)
- haemorrhagic (acute)(epidemic) (B30.3†)
- herpesviral [herpes simplex] (B00.5†)
- meningococcal (A39.8†)
- Newcastle (B30.8†)
- zoster (B02.3†)

H13.2* Conjunctivitis in other diseases classified elsewhere

H13.3* Ocular pemphigoid (L12.-†)

H13.8* Other disorders of conjunctiva in diseases classified elsewhere

Disorders of sclera, cornea, iris and ciliary body (H15-H22)

H15.9	Disorder of sclera, unspecified
	Excludes: degenerative myopia (H44.2)
	Scleral ectasia
	Equatorial staphyloma
H15.8	Other disorders of sclera
H15.1	Episcleritis
H15.0	Scleritis
H15	Disorders of sclera

H16

Keratitis

H16.0 Corneal ulcer

Ulcer:

- corneal:
 - NOS
 - central
 - marginal
 - perforated
 - ring
 - with hypopyon
- Mooren

H16.1 Other superficial keratitis without conjunctivitis

Keratitis:

- areolar
- filamentary
- nummular
- stellate
- striate
- superficial punctate

Photokeratitis

Snow blindness

H16.2 Keratoconjunctivitis

Keratoconjunctivitis:

- NOS
- exposure
- neurotrophic
- phlyctenular

Ophthalmia nodosa

Superficial keratitis with conjunctivitis

H16.3 Interstitial and deep keratitis

H16.4 Corneal neovascularization

Ghost vessels (corneal)

Pannus (corneal)

INTERNATIONAL CLASSIFICATION OF DISEASES

H16.8 Other keratitis H16.9 Keratitis, unspecified **Corneal scars and opacities** H17 H17.0 Adherent leukoma H17.1 Other central corneal opacity H17.8 Other corneal scars and opacities H17.9 Corneal scar and opacity, unspecified Other disorders of cornea H18 H18.0 Corneal pigmentations and deposits Haematocornea Kayser-Fleischer ring Krukenberg's spindle Staehli's line Use additional external cause code (Chapter XX), if desired, to identify drug, if drug-induced. H18.1 **Bullous keratopathy** H18.2 Other corneal oedema H18.3 **Changes in corneal membranes** Fold in Descemet's membrane Rupture H18.4 **Corneal degeneration** Arcus senilis Band keratopathy Mooren's ulcer (H16.0) Excludes:

H18.5 Hereditary corneal dystrophies

Dystrophy:

- corneal:
 - epithelial
 - granular
 - lattice
 - macular
- Fuchs

H18.6 Keratoconus

H18.7 Other corneal deformities

Corneal:

- ectasia
- staphyloma

Descemetocele

Excludes: congenital malformations of cornea (Q13.3-Q13.4)

H18.8 Other specified disorders of cornea

Anaesthesia
Hypaesthesia
Recurrent erosion

of cornea

H18.9 Disorder of cornea, unspecified

H19* Disorders of sclera and cornea in diseases classified elsewhere

H19.0* Scleritis and episcleritis in diseases classified elsewhere

Syphilitic episcleritis (A52.7†) Tuberculous episcleritis (A18.5†) Zoster scleritis (B02.3†)

H19.1* Herpesviral keratitis and keratoconjunctivitis (B00.5†)

Dendritic and disciform keratitis

H19.2* Keratitis and keratoconjunctivitis in other infectious and parasitic diseases classified elsewhere

Epidemic keratoconjunctivitis (B30.0†)

Keratitis and keratoconjunctivitis (interstitial) in:

- acanthamoebiasis (B60.1†)
- measles (B05.8†)
- syphilis (A50.3†)
- tuberculosis (A18.5†)
- zoster (B02.3†)

H19.3* Keratitis and keratoconjunctivitis in other diseases classified elsewhere

Keratoconjunctivitis sicca (M35.0†)

H19.8* Other disorders of sclera and cornea in diseases classified elsewhere

Keratoconus in Down's syndrome (Q90.-†)

H20 Iridocyclitis

H20.0 Acute and subacute iridocyclitis

Anterior uveitis

Cyclitis

Iritis

Acute, recurrent or subacute

H20.1 Chronic iridocyclitis

H20.2 Lens-induced iridocyclitis

- H20.8 Other iridocyclitis
- H20.9 Iridocyclitis, unspecified

Other disorders of iris and ciliary body

Excludes: sympathetic uveitis (H44.1)

H21.0 Hyphaema

Excludes: traumatic hyphaema (S05.1)

H21.1 Other vascular disorders of iris and ciliary body

Neovascularization of iris or ciliary body

Rubeosis of iris

H21.2 Degeneration of iris and ciliary body

Degeneration of:

- iris (pigmentary)
- pupillary margin

Iridoschisis

Iris atrophy (essential)(progressive)

Miotic pupillary cyst

Translucency of iris

H21.3 Cyst of iris, ciliary body and anterior chamber

Cyst of iris, ciliary body or anterior chamber:

- NOS
- exudative
- implantation
- parasitic

Excludes: miotic pupillary cyst (H21.2)

H21.4 Pupillary membranes

Iris bombé

Pupillary:

- occlusion
- seclusion

H21.5 Other adhesions and disruptions of iris and ciliary body

Goniosynechiae

Iridodialysis

Recession, chamber angle

Synechiae (iris):

- NOS
- anterior
- posterior

Excludes: corectopia (Q13.2)

H21.8 Other specified disorders of iris and ciliary body

H21.9 Disorder of iris and ciliary body, unspecified

H22*

Disorders of iris and ciliary body in diseases classified elsewhere

H22.0* Iridocyc

Iridocyclitis in infectious and parasitic diseases classified elsewhere

Iridocyclitis in:

- gonococcal infection (A54.3†)
- herpesviral [herpes simplex] infection (B00.5†)
- syphilis (secondary) (A51.4†)
- tuberculosis (A18.5†)
- zoster (B02.3†)

H22.1* Iridocyclitis in other diseases classified elsewhere

Iridocyclitis in:

- ankylosing spondylitis (M45†)
- sarcoidosis (D86.8†)

H22.8* Other disorders of iris and ciliary body in diseases classified elsewhere

Disorders of lens (H25-H28)



Senile cataract

Excludes: capsular glaucoma with pseudoexfoliation of lens (H40.1)

H25.0 Senile incipient cataract

Senile cataract:

- coronary
- cortical
- punctate

Subcapsular polar senile cataract (anterior)(posterior)

Water clefts

H25.1 Senile nuclear cataract

Cataracta brunescens

Nuclear sclerosis cataract

H25.2 Senile cataract, morgagnian type

Senile hypermature cataract

H25.8 Other senile cataract

Combined forms of senile cataract

H25.9 Senile cataract, unspecified

H26 Other cataract

Excludes: congenital cataract (Q12.0)

H26.0 Infantile, juvenile and presenile cataract

H26.1 Traumatic cataract

Use additional external cause code (Chapter XX), if desired, to identify cause.

H26.2 Complicated cataract

Cataract in chronic iridocyclitis

Cataract secondary to ocular disorders Glaucomatous flecks (subcapsular)

H26.3 Drug-induced cataract

Use additional external cause code (Chapter XX), if desired, to identify drug.

H26.4 After-cataract

Secondary cataract Soemmerring's ring

H26.8 Other specified cataract

H26.9 Cataract, unspecified

H27 Other disorders of lens

Excludes: congenital lens malformations (Q12.-)

mechanical complications of intraocular lens (T85.2)

pseudophakia (Z96.1)

H27.0 Aphakia

H27.1 Dislocation of lens

H27.8 Other specified disorders of lens

H27.9 Disorder of lens, unspecified

H28.0* Diabetic cataract (E10-E14† with common fourth character .3)

H28.1* Cataract in other endocrine, nutritional and metabolic diseases
Cataract in hypoparathyroidism (E20.-†)
Malnutrition-dehydration cataract (E40-E46†)

H28.2* Cataract in other diseases classified elsewhere
Myotonic cataract (G71.1†)

H28.8* Other disorders of lens in diseases classified elsewhere

Disorders of choroid and retina (H30-H36)

H30 Chorioretinal inflammation

H30.0 Focal chorioretinal inflammation

Focal:

- chorioretinitis
- choroiditis
- retinitis
- retinochoroiditis

H30.1 Disseminated chorioretinal inflammation

Disseminated:

- chorioretinitis
- choroiditis
- retinitis
- retinochoroiditis

Excludes: exudative retinopathy (H35.0)

H30.2 Posterior cyclitis

Pars planitis

H30.8 Other chorioretinal inflammations

Harada's disease

H30.9 Chorioretinal inflammation, unspecified

Chorioretinitis
Choroiditis
Retinitis
Retinochoroiditis

H31 Other disorders of choroid

H31.0 Chorioretinal scars

Macula scars of posterior pole (postinflammatory)(post-traumatic) Solar retinopathy

H31.1 Choroidal degeneration

Atrophy Sclerosis of choroid

Excludes: angioid streaks (H35.3)

H31.2 Hereditary choroidal dystrophy

Choroideremia

Dystrophy, choroidal (central areolar)(generalized)(peripapillary)

Gyrate atrophy, choroid

Excludes: ornithinaemia (E72.4)

H31.3 Choroidal haemorrhage and rupture

Choroidal haemorrhage:

- NOS
- expulsive

H31.4 Choroidal detachment

H31.8 Other specified disorders of choroid

H31.9 Disorder of choroid, unspecified

H32*

Chorioretinal disorders in diseases classified elsewhere

H32.0* Chorioretinal inflammation in infectious and parasitic diseases classified elsewhere

Chorioretinitis:

- syphilitic, late (A52.7†)
- toxoplasma (B58.0†)
- tuberculous (A18.5†)

H32.8* Other chorioretinal disorders in diseases classified elsewhere

H33

Retinal detachments and breaks

Excludes: detachment of retinal pigment epithelium (H35.7)

H33.0 Retinal detachment with retinal break

Rhegmatogenous retinal detachment

H33.1 Retinoschisis and retinal cysts

Cyst of ora serrata

Parasitic cyst of retina NOS

Pseudocyst of retina

Excludes: congenital retinoschisis (Q14.1)

microcystoid degeneration of retina (H35.4)

H33.2 Serous retinal detachment

Retinal detachment:

- NOS
- without retinal break

Excludes: central serous chorioretinopathy (H35.7)

H33.3 Retinal breaks without detachment

Horseshoe tear

Round hole

of retina, without detachment

Operculum

Retinal break NOS

Excludes: chorioretinal scars after surgery for detachment (H59.8)

peripheral retinal degeneration without break (H35.4)

H33.4 Traction detachment of retina

Proliferative vitreo-retinopathy with retinal detachment

H33.5 Other retinal detachments

H34 Retinal vascular occlusions

Excludes: amaurosis fugax (G45.3)

H34.0 Transient retinal artery occlusion

H34.1 Central retinal artery occlusion

H34.2 Other retinal artery occlusions

Hollenhorst's plaque

Retinal:

- artery occlusion:
 - branch
 - partial
- microembolism

H34.8 Other retinal vascular occlusions

Retinal vein occlusion:

- central
- incipient
- partial
- tributary

H34.9 Retinal vascular occlusion, unspecified

H35

Other retinal disorders

H35.0 Background retinopathy and retinal vascular changes

Changes in retinal vascular appearance

Retinal:

- micro-aneurysms
- neovascularization
- perivasculitis
- varices
- vascular sheathing
- vasculitis

Retinopathy:

- NOS
- background NOS
- Coats
- exudative
- hypertensive

H35.1 Retinopathy of prematurity

Retrolental fibroplasia

H35.2 Other proliferative retinopathy

Proliferative vitreo-retinopathy

Excludes: proliferative vitreo-retinopathy with retinal detachment (H33.4)

H35.3 Degeneration of macula and posterior pole

Angioid streaks
Cyst
Drusen (degenerative)
Hole
Puckering

Kuhnt-Junius degeneration

Senile macular degeneration (atrophic)(exudative)

Toxic maculopathy

Use additional external cause code (Chapter XX), if desired, to identify drug, if drug-induced.

H35.4 Peripheral retinal degeneration

Degeneration, retina:

- NOS
- lattice
- microcystoid
- palisade
- paving stone
- reticular

Excludes: with retinal break (H33.3)

H35.5 Hereditary retinal dystrophy

Dystrophy:

- retinal (albipunctate)(pigmentary)(vitelliform)
- tapetoretinal
- vitreoretinal

Retinitis pigmentosa Stargardt's disease

H35.6 Retinal haemorrhage

H35.7 Separation of retinal layers

Central serous chorioretinopathy

Detachment of retinal pigment epithelium

H35.8 Other specified retinal disorders

H35.9 Retinal disorder, unspecified

H36* Retinal disorders in diseases classified elsewhere

H36.0* Diabetic retinopathy (E10-E14† with common fourth character .3)

H36.8* Other retinal disorders in diseases classified elsewhere

Atherosclerotic retinopathy (I70.8†)

Proliferative sickle-cell retinopathy (D57.-†)

Retinal dystrophy in lipid storage disorders (E75.-†)

Glaucoma (H40-H42)

H40 Glaucoma

Excludes: absolute glaucoma (H44.5)

congenital glaucoma (Q15.0)

traumatic glaucoma due to birth injury (P15.3)

H40.0 Glaucoma suspect

Ocular hypertension

H40.1 Primary open-angle glaucoma

Glaucoma (primary)(residual stage):

- capsular with pseudoexfoliation of lens
- chronic simple
- low-tension
- pigmentary

H40.2 Primary angle-closure glaucoma

Angle-closure glaucoma (primary)(residual stage):

- acute
- chronic
- intermittent

H40.3 Glaucoma secondary to eye trauma

Use additional code, if desired, to identify cause.

H40.4 Glaucoma secondary to eye inflammation

Use additional code, if desired, to identify cause.

H40.5 Glaucoma secondary to other eye disorders

Use additional code, if desired, to identify cause.

H40.6 Glaucoma secondary to drugs

Use additional external cause code (Chapter XX), if desired, to identify drug.

H40.8 Other glaucoma

H40.9 Glaucoma, unspecified

H42* Glaucoma in diseases classified elsewhere

H42.0* Glaucoma in endocrine, nutritional and metabolic diseases

Glaucoma in:

- amyloidosis (E85.-†)
- Lowe's syndrome (E72.0†)

H42.8* Glaucoma in other diseases classified elsewhere

Glaucoma in onchocerciasis (B73†)

Disorders of vitreous body and globe (H43-H45)

	-,
H43	Disorders of vitreous body
H43.0	Vitreous prolapse Excludes: vitreous syndrome following cataract surgery (H59.0)
H43.1	Vitreous haemorrhage
H43.2	Crystalline deposits in vitreous body
H43.3	Other vitreous opacities Vitreous membranes and strands

H43.8 Other disorders of vitreous body

Vitreous:

- degeneration
- detachment

Excludes: proliferative vitreo-retinopathy with retinal detachment (H33.4)

H43.9 Disorder of vitreous body, unspecified

INTERNATIONAL CLASSIFICATION OF DISEASES

H44 Disorders of globe

Includes: disorders affecting multiple structures of eye

H44.0 Purulent endophthalmitis

Panophthalmitis Vitreous abscess

H44.1 Other endophthalmitis

Parasitic endophthalmitis NOS

Sympathetic uveitis

H44.2 Degenerative myopia

H44.3 Other degenerative disorders of globe

Chalcosis

Siderosis of eye

H44.4 Hypotony of eye

H44.5 Degenerated conditions of globe

Absolute glaucoma Atrophy of globe Phthisis bulbi

H44.6 Retained (old) intraocular foreign body, magnetic

Retained (old) magnetic foreign body (in):

- anterior chamber
- ciliary body
- iris
- lens
- posterior wall of globe
- vitreous body

H44.7 Retained (old) intraocular foreign body, nonmagnetic

Retained (nonmagnetic)(old) foreign body (in):

- anterior chamber
- ciliary body
- iris
- lens
- posterior wall of globe
- vitreous body

H44.8 Other disorders of globe

Haemophthalmos Luxation of globe

H44.9 Disorder of globe, unspecified

H45* Disorders of vitreous body and globe in diseases classified elsewhere

H45.0* Vitreous haemorrhage in diseases classified elsewhere

H45.1* Endophthalmitis in diseases classified elsewhere

Endophthalmitis in:

- cysticercosis (B69.1†)
- onchocerciasis (B73†)
- toxocariasis (B83.0†)

H45.8* Other disorders of vitreous body and globe in diseases classified elsewhere

Disorders of optic nerve and visual pathways (H46-H48)

H46

Optic neuritis

Optic

- neuropathy, except ischaemic
- papillitis

Retrobulbar neuritis NOS

Excludes: ischaemic optic neuropathy (H47.0)

neuromyelitis optica [Devic] (G36.0)

INTERNATIONAL CLASSIFICATION OF DISEASES

H47	Other disorders of optic [2nd] nerve and visual pathways
H47.0	Disorders of optic nerve, not elsewhere classified Compression of optic nerve Haemorrhage in optic nerve sheath Ischaemic optic neuropathy
H47.1	Papilloedema, unspecified
H47.2	Optic atrophy Temporal pallor of optic disc
H47.3	Other disorders of optic disc Drusen of optic disc Pseudopapilloedema
H47.4	Disorders of optic chiasm
H47.5	Disorders of other visual pathways Disorders of optic tracts, geniculate nuclei and optic radiations
H47.6	Disorders of visual cortex
H47.7	Disorder of visual pathways, unspecified
H48*	Disorders of optic [2nd] nerve and visual pathways in diseases classified elsewhere
H48.0*	Optic atrophy in diseases classified elsewhere Optic atrophy in late syphilis (A52.1†)
H48.1*	Retrobulbar neuritis in diseases classified elsewhere Retrobulbar neuritis in: • late syphilis (A52.1†) • meningococcal infection (A39.8†) • multiple sclerosis (G35†)
H48.8*	Other disorders of optic nerve and visual pathways in diseases classified elsewhere

Disorders of ocular muscles, binocular movement, accommodation and refraction (H49-H52)

Excludes: nystagmus and other irregular eye movements (H55)

H49	Paralytic strabismus Excludes: ophthalmoplegia:
H49.0	Third [oculomotor] nerve palsy
Н49.1	Fourth [trochlear] nerve palsy
H49.2	Sixth [abducent] nerve palsy
H49.3	Total (external) ophthalmoplegia
H49.4	Progressive external ophthalmoplegia
H49.8	Other paralytic strabismus External ophthalmoplegia NOS Kearns-Sayre syndrome
H49.9	Paralytic strabismus, unspecified
H50	Other strabismus
H50.0	Convergent concomitant strabismus Esotropia (alternating)(monocular), except intermittent
H50.1	Divergent concomitant strabismus Exotropia (alternating)(monocular), except intermittent
H50.2	Vertical strabismus Hypertropia Hypotropia

H50.3	Intermittent heterotropia
	Intermittent:
	• esotropia (alternating)(monocular)
	• exotropia
H50.4	Other and unspecified heterotropia
	Concomitant strabismus NOS
	Cyclotropia
	Microtropia
	Monofixation syndrome
H50.5	Heterophoria
	Alternating hyperphoria
	Esophoria
	Exophoria
H50.6	Mechanical strabismus
	Brown's sheath syndrome
	Strabismus due to adhesions
	Traumatic limitation of duction of eye muscle
H50.8	Other specified strabismus
	Duane's syndrome
H50.9	Strabismus, unspecified
H51	Other disorders of binocular movement
H51.0	Palsy of conjugate gaze
H51.1	Convergence insufficiency and excess
H51.2	Internuclear ophthalmoplegia
H51.8	Other specified disorders of binocular movement
H51.9	Disorder of binocular movement, unspecified

H52	Disorders of refraction and accommodation
H52.0	Hypermetropia
Н52.1	Myopia <i>Excludes:</i> degenerative myopia (H44.2)
Н52.2	Astigmatism
Н52.3	Anisometropia and aniseikonia
Н52.4	Presbyopia
Н52.5	Disorders of accommodation Internal ophthalmoplegia (complete)(total) Paresis Spasm of accommodation
Н52.6	Other disorders of refraction
H52.7	Disorder of refraction, unspecified

Visual disturbances and blindness (H53-H54)

H53 Visual disturbances

H53.0 Amblyopia ex anopsia

Amblyopia:

- anisometropic
- deprivation
- strabismic

H53.1 Subjective visual disturbances

Asthenopia

Day blindness

Hemeralopia

Metamorphopsia

Photophobia

Scintillating scotoma

Sudden visual loss

Visual halos

Excludes: visual hallucinations (R44.1)

H53.2 Diplopia

Double vision

H53.3 Other disorders of binocular vision

Abnormal retinal correspondence

Fusion with defective stereopsis

Simultaneous visual perception without fusion

Suppression of binocular vision

H53.4 Visual field defects

Enlarged blind spot

Generalized contraction of visual field

Hemianop(s)ia (heteronymous)(homonymous)

Quadrant anop(s)ia

Scotoma:

- arcuate
- Bjerrum
- central
- ring

H53.5 Colour vision deficiencies

Achromatopsia

Acquired colour vision deficiency

Colour blindness Deuteranomaly Deuteranopia Protanomaly

Protanopia Tritanomaly

Tritanopia

Excludes: day blindness (H53.1)

H53.6 Night blindness

Excludes: due to vitamin A deficiency (E50.5)

H53.8 Other visual disturbances

H53.9 Visual disturbance, unspecified

H54 Blindness and low vision

Note: For definition of visual impairment categories see table below.

Excludes: amaurosis fugax (G45.3)

H54.0 Blindness, both eyes

Visual impairment categories 3, 4, 5 in both eyes.

H54.1 Blindness, one eye, low vision other eye

Visual impairment categories 3, 4, 5 in one eye, with categories 1 or 2 in the other eye

H54.2 Low vision, both eyes

Visual impairment categories 1 or 2 in both eyes.

H54.3 Unqualified visual loss, both eyes

Visual impairment category 9 in both eyes.

H54.4 Blindness, one eye

Visual impairment categories 3, 4, 5 in one eye [normal vision in the other eye].

H54.5 Low vision, one eye

Visual impairment categories 1 or 2 in one eye [normal vision in other eye].

H54.6 Unqualified visual loss, one eye

Visual impairment category 9 in one eye [normal vision in other eye].

H54.7 Unspecified visual loss

Visual impairment category 9 NOS.

Note:

The table below gives a classification of severity of visual impairment recommended by a WHO Study Group on the Prevention of Blindness, Geneva, 6-10 November 1972.¹

The term "low vision" in category H54 comprises categories 1 and 2 of the table, the term "blindness" categories 3, 4 and 5, and the term "unqualified visual loss" category 9.

If the extent of the visual field is taken into account, patients with a field no greater than 10° but greater than 5° around central fixation should be placed in category 3 and patients with a field no greater than 5° around central fixation should be placed in category 4, even if the central acuity is not impaired.

¹ WHO Technical Report Series, No. 518, 1973.

Visual acuity with best possible correction			
Maximum less than:	Minimum equal to or better than:		
6/18	6/60		
3/10 (0.3)	1/10 (0.1)		
20/70	20/200		
6/60	3/60		
1/10 (0.1)	1/20 (0.05)		
20/200	20/400		
3/60	1/60 (finger counting		
1/20 (0.05)	at 1 metre)		
20/400	1/50 (0.02)		
	5/300 (20/1200)		
1/60 (finger counting	Light perception		
*			
· · ·			
5/300			
No light perc	eption		
Undetermined or	unspecified		
	Maximum less than: 6/18 3/10 (0.3) 20/70 6/60 1/10 (0.1) 20/200 3/60 1/20 (0.05) 20/400		

Other disorders of eye and adnexa (H55-H59)



Nystagmus and other irregular eye movements

Nystagmus:

- NOS
- congenital
- deprivation
- dissociated
- latent

Nystagmus and other irregular eye movements

Other disorders of eye and adnexa (H55-H59)

H55

	Nystagmus:
	• NOS
	• congenital
	• deprivation
	• dissociated
	• latent
H57	Other disorders of eye and adnexa
H57.0	Anomalies of pupillary function
H57.1	Ocular pain
H57.8	Other specified disorders of eye and adnexa
H57.9	Disorder of eye and adnexa, unspecified
H58*	Other disorders of eye and adnexa in diseases classified elsewhere
H58.0*	Anomalies of pupillary function in diseases classified elsewhere Argyll Robertson phenomenon or pupil, syphilitic (A52.1†)
H58.1*	Visual disturbances in diseases classified elsewhere
H58.8*	Other specified disorders of eye and adnexa in diseases classified elsewhere
	Syphilitic oculopathy NEC:
	• congenital:
	• early (A50.0†)
	• late (A50.3†)
	• early (secondary) (A51.4†)
	• late (A52.7†)

H59	Postprocedural disorders of eye and adnexa, not elsewhere classified <i>Excludes:</i> mechanical complication of:
H59.0	Keratopathy (bullous aphakic) following cataract surgery Vitreous (touch) syndrome Vitreal corneal syndrome
H59.8	Other postprocedural disorders of eye and adnexa Chorioretinal scars after surgery for detachment
H59.9	Postprocedural disorder of eye and adnexa, unspecified

Diseases of the ear and mastoid process (H60-H95)

Excludes: certain conditions originating in the perinatal period (P00-P96)

certain infectious and parasitic diseases (A00-B99)

complications of pregnancy, childbirth and the puerperium (O00-O99) congenital malformations, deformations and chromosomal abnormalities

(Q00-Q99)

endocrine, nutritional and metabolic diseases (E00-E90)

injury, poisoning and certain other consequences of external causes (S00-T98)

neoplasms (C00-D48)

symptoms, signs and abnormal clinical and laboratory findings, not elsewhere

classified (R00-R99)

This chapter contains the following blocks:

H60-H62	Diseases of external ear
H65-H75	Diseases of middle ear and mastoid
H80-H83	Diseases of inner ear
H90-H95	Other disorders of ear

Asterisk categories for this chapter are provided as follows:

H62*	Disorders of external ear in diseases classified elsewhere
H67*	Otitis media in diseases classified elsewhere
H75*	Other disorders of middle ear and mastoid in diseases classified elsewhere
H82*	Vertiginous syndromes in diseases classified elsewhere
H94*	Other disorders of ear in diseases classified elsewhere

Diseases of external ear (H60-H62)

H60

Otitis externa

H60.0

Abscess of external ear

Boil Carbuncle

of auricle or external auditory canal

Furuncle

H60.1 Cellulitis of external ear

Cellulitis of:

- auricle
- external auditory canal

H60.2 Malignant otitis externa

H60.3 Other infective otitis externa

Otitis externa:

- diffuse
- haemorrhagic

Swimmer's ear

H60.4 Cholesteatoma of external ear

Keratosis obturans of external ear (canal)

H60.5 Acute otitis externa, noninfective

Acute otitis externa:

- NOS
- actinic
- chemical
- contact
- eczematoid
- reactive

H60.8 Other otitis externa

Chronic otitis externa NOS

H60.9 Otitis externa, unspecified

H61 Other disorders of external ear

H61.0 Perichondritis of external ear

Chondrodermatitis nodularis chronica helicis

Perichondritis of:

- auricle
- pinna

H61.1 Noninfective disorders of pinna

Acquired deformity of:

- auricle
- pinna

Excludes: cauliflower ear (M95.1)

H61.2 Impacted cerumen

Wax in ear

H61.3 Acquired stenosis of external ear canal

Collapse of external ear canal

H61.8 Other specified disorders of external ear

Exostosis of external canal

H61.9 Disorder of external ear, unspecified

H62* Disorders of external ear in diseases classified elsewhere

H62.0* Otitis externa in bacterial diseases classified elsewhere

Otitis externa in erysipelas (A46†)

H62.1* Otitis externa in viral diseases classified elsewhere

Otitis externa in:

- herpesviral [herpes simplex] infection (B00.1†)
- zoster (B02.8†)

H62.2* Otitis externa in mycoses

Otitis externa in:

- aspergillosis (B44.8†)
- candidiasis (B37.2†)

Otomycosis NOS (B36.9†)

H62.3* Otitis externa in other infectious and parasitic diseases classified elsewhere

H62.4* Otitis externa in other diseases classified elsewhere

Otitis externa in impetigo (L01.-†)

H62.8* Other disorders of external ear in diseases classified elsewhere

Diseases of middle ear and mastoid (H65-H75)

H65

Nonsuppurative otitis media

Use additional code to identify presence of perforated tympanic membrane (H72.-).

Includes: with myringitis

H65.0 Acute serous otitis media

Acute and subacute secretory otitis media

H65.1 Other acute nonsuppurative otitis media

Otitis media, acute and subacute:

- allergic (mucoid)(sanguinous)(serous)
- mucoid
- nonsuppurative NOS
- sanguinous
- seromucinous

Excludes: otitic barotrauma (T70.0)

otitis media (acute) NOS (H66.9)

H65.2 Chronic serous otitis media

Chronic tubotympanal catarrh

H65.3 Chronic mucoid otitis media

Glue ear

Otitis media, chronic:

- mucinous
- secretory
- transudative

Excludes: adhesive middle ear disease (H74.1)

H65.4 Other chronic nonsuppurative otitis media

Otitis media, chronic:

- allergic
- exudative
- nonsuppurative NOS
- seromucinous
- with effusion (nonpurulent)

H65.9 Nonsuppurative otitis media, unspecified

Otitis media:

- allergic
- catarrhal
- exudative
- mucoid
- secretory
- seromucinous
- serous
- transudative
- with effusion (nonpurulent)

H66 Suppurative and unspecified otitis media

Use additional code to identify presence of perforated tympanic membrane (H72.-).

Includes: with myringitis

H66.0 Acute suppurative otitis media

H66.1 Chronic tubotympanic suppurative otitis media

Benign chronic suppurative otitis media

Chronic tubotympanic disease

H66.2 Chronic atticoantral suppurative otitis media

Chronic atticoantral disease

H66.3 Other chronic suppurative otitis media

Chronic suppurative otitis media NOS

H66.4 Suppurative otitis media, unspecified

Purulent otitis media NOS

H66.9	Otitis media, unspecified Otitis media:
	• NOS
	• acute NOS
	• chronic NOS
H67*	Otitis media in diseases classified elsewhere
H67.0*	Otitis media in bacterial diseases classified elsewhere
	Otitis media in:
	• scarlet fever (A38†)
	• tuberculosis (A18.6†)
H67.1*	Otitis media in viral diseases classified elsewhere
	Otitis media in:
	• influenza (J09-J11†)
	• measles (B05.3†)
H67.8*	Otitis media in other diseases classified elsewhere
H68	Eustachian salpingitis and obstruction
H68.0	Eustachian salpingitis
H68.1	Obstruction of Eustachian tube
	Compression
	Stenosis of Eustachian tube
	Stricture
H69	Other disorders of Eustachian tube
H69.0	Patulous Eustachian tube
H69.8	Other specified disorders of Eustachian tube
Н69.9	Eustachian tube disorder, unspecified
H70	Mastoiditis and related conditions
H70.0	Acute mastoiditis
II/ U•U	Abscess
	Empyema of mastoid

DISEASES OF THE EAR AND MASTOID PROCESS

H70.1 Chronic mastoiditis

Caries Fistula of mastoid

H70.2 Petrositis

Inflammation of petrous bone (acute)(chronic)

H70.8 Other mastoiditis and related conditions

H70.9 Mastoiditis, unspecified

H71 Cholesteatoma of middle ear

Cholesteatoma tympani

Excludes: cholesteatoma of external ear (H60.4)

recurrent cholesteatoma of postmastoidectomy cavity (H95.0)

Perforation of tympanic membrane

Includes: perforation of ear drum:

• persistent post-traumatic

postinflammatory

Excludes: traumatic rupture of ear drum (S09.2)

H72.0 Central perforation of tympanic membrane

H72.1 Attic perforation of tympanic membrane

Perforation of pars flaccida

H72.2 Other marginal perforations of tympanic membrane

H72.8 Other perforations of tympanic membrane

Perforation(s):

• multiple

H72.9 Perforation of tympanic membrane, unspecified

H73	Other disorders of tympanic membrane
H73.0	Acute myringitis Acute tympanitis Bullous myringitis
	Excludes: with otitis media (H65-H66)
H73.1	Chronic myringitis Chronic tympanitis
	Excludes: with otitis media (H65-H66)
H73.8	Other specified disorders of tympanic membrane
H73.9	Disorder of tympanic membrane, unspecified
H74	Other disorders of middle ear and mastoid
H74.0	Tympanosclerosis
H74.1	Adhesive middle ear disease Adhesive otitis
	Excludes: glue ear (H65.3)
H74.2	Discontinuity and dislocation of ear ossicles
H74.3	Other acquired abnormalities of ear ossicles Ankylosis Partial loss of ear ossicles
H74.4	Polyp of middle ear
H74.8	Other specified disorders of middle ear and mastoid
H74.9	Disorder of middle ear and mastoid, unspecified
H75*	Other disorders of middle ear and mastoid in diseases classified elsewhere
H75.0*	Mastoiditis in infectious and parasitic diseases classified elsewhere Tuberculous mastoiditis (A18.0†)
H75.8*	Other specified disorders of middle ear and mastoid in diseases classified elsewhere

Diseases of inner ear (H80-H83)

H80.0

H80 Otosclerosis Includes:

Otosclerosis involving oval window, nonobliterative

H80.1 Otosclerosis involving oval window, obliterative

otospongiosis

H80.2 Cochlear otosclerosis

Otosclerosis involving:

• otic capsule

• round window

H80.8 Other otosclerosis

H80.9 Otosclerosis, unspecified

H81 Disorders of vestibular function

Excludes: vertigo:

• NOS (R42)

• epidemic (A88.1)

H81.0 Ménière's disease

Labyrinthine hydrops

Ménière's syndrome or vertigo

H81.1 Benign paroxysmal vertigo

H81.2 Vestibular neuronitis

H81.3 Other peripheral vertigo

Lermoyez' syndrome

Vertigo:

aural

otogenic

peripheral NOS

H81.4 Vertigo of central origin

Central positional nystagmus

H81.8 Other disorders of vestibular function H81.9 Disorder of vestibular function, unspecified Vertiginous syndrome NOS H82* Vertiginous syndromes in diseases classified elsewhere Other diseases of inner ear H83 H83.0 Labyrinthitis H83.1 Labyrinthine fistula H83.2 Labyrinthine dysfunction Hypersensitivity Hypofunction of labyrinth Loss of function H83.3 Noise effects on inner ear Acoustic trauma Noise-induced hearing loss H83.8 Other specified diseases of inner ear H83.9 Disease of inner ear, unspecified

Other disorders of ear (H90-H95)

H90 Conductive and sensorineural hearing loss

Includes: congenital deafness

Excludes: deaf mutism NEC (H91.3)

deafness NOS (H91.9)

hearing loss:

- NOS (H91.9)
- noise-induced (H83.3)
- ototoxic (H91.0)
- sudden (idiopathic) (H91.2)

H90.0 Conductive hearing loss, bilateral

H90.1 Conductive hearing loss, unilateral with unrestricted hearing on the contralateral side

H90.2 Conductive hearing loss, unspecified

Conductive deafness NOS

H90.3 Sensorineural hearing loss, bilateral

H90.4 Sensorineural hearing loss, unilateral with unrestricted hearing on the

contralateral side

H90.5 Sensorineural hearing loss, unspecified

Congenital deafness NOS

Hearing loss:

central
neural
perceptive
sensory

NOS

Sensorineural deafness NOS

- H90.6 Mixed conductive and sensorineural hearing loss, bilateral
- H90.7 Mixed conductive and sensorineural hearing loss, unilateral with unrestricted hearing on the contralateral side
- H90.8 Mixed conductive and sensorineural hearing loss, unspecified

H91 Other hearing loss

Excludes: abnormal auditory perception (H93.2)

hearing loss as classified in H90.-

impacted cerumen (H61.2)

noise-induced hearing loss (H83.3) psychogenic deafness (F44.6)

transient ischaemic deafness (H93.0)

H91.0 Ototoxic hearing loss

Use additional external cause code (Chapter XX), if desired, to identify toxic agent.

H91.1 Presbycusis

Presbyacusia

H91.2 Sudden idiopathic hearing loss Sudden hearing loss NOS

H91.3 Deaf mutism, not elsewhere classified

H91.8 Other specified hearing loss

H91.9 Hearing loss, unspecified

Deafness:

NOS

• high frequency

• low frequency

H92 Otalgia and effusion of ear

H92.0 Otalgia

H92.1 Otorrhoea

Excludes: leakage of cerebrospinal fluid through ear (G96.0)

H92.2 Otorrhagia

Excludes: traumatic otorrhagia - code by type of injury

H93 Other disorders of ear, not elsewhere classified

H93.0 Degenerative and vascular disorders of ear

Transient ischaemic deafness

Excludes: presbycusis (H91.1)

H93.1 Tinnitus

H93.2 Other abnormal auditory perceptions

Auditory recruitment

Diplacusis Hyperacusis

Temporary auditory threshold shift

Excludes: auditory hallucinations (R44.0)

H93.3 Disorders of acoustic nerve

Disorder of 8th cranial nerve

DISEASES OF THE EAR AND MASTOID PROCESS

Н93.8	Other specified disorders of ear
Н93.9	Disorder of ear, unspecified
H94*	Other disorders of ear in diseases classified elsewhere
H94.0*	Acoustic neuritis in infectious and parasitic diseases classified elsewhere Acoustic neuritis in syphilis (A52.1†)
H94.8*	Other specified disorders of ear in diseases classified elsewhere
H95	Postprocedural disorders of ear and mastoid process, not elsewhere classified
H95.0	Recurrent cholesteatoma of postmastoidectomy cavity
Н95.1	Other disorders following mastoidectomy Chronic inflammation Granulation Mucosal cyst Of postmastoidectomy cavity
Н95.8	Other postprocedural disorders of ear and mastoid process
Н95.9	Postprocedural disorder of ear and mastoid process, unspecified

Diseases of the circulatory system (I00-I99)

Excludes: certain conditions originating in the perinatal period (P00-P96)

certain infectious and parasitic diseases (A00-B99)

complications of pregnancy, childbirth and the puerperium (O00-O99) congenital malformations, deformations and chromosomal abnormalities

(Q00-Q99)

endocrine, nutritional and metabolic diseases (E00-E90)

injury, poisoning and certain other consequences of external causes (S00-T98)

neoplasms (C00-D48)

symptoms, signs and abnormal clinical and laboratory findings, not elsewhere

classified (R00-R99)

systemic connective tissue disorders (M30-M36)

transient cerebral ischaemic attacks and related syndromes (G45.-)

This chapter contains the following blocks:

I00-I02	Acute rheumatic fever
I05-I09	Chronic rheumatic heart diseases
I10-I15	Hypertensive diseases
I20-I25	Ischaemic heart diseases
I26-I28	Pulmonary heart disease and diseases of pulmonary circulation
I30-I52	Other forms of heart disease
I60-I69	Cerebrovascular diseases
I70-I79	Diseases of arteries, arterioles and capillaries
I80-I89	Diseases of veins, lymphatic vessels and lymph nodes, not elsewhere classified
I95-I99	Other and unspecified disorders of the circulatory system

Asterisk categories for this chapter are provided as follows:

I32*	Pericarditis in diseases classified elsewhere
I39*	Endocarditis and heart valve disorders in diseases classified elsewhere
I41*	Myocarditis in diseases classified elsewhere
I43*	Cardiomyopathy in diseases classified elsewhere
I52*	Other heart disorders in diseases classified elsewhere
I68*	Cerebrovascular disorders in diseases classified elsewhere
I79*	Disorders of arteries, arterioles and capillaries in diseases classified elsewhere
I98*	Other disorders of circulatory system in diseases classified elsewhere

Acute rheumatic fever (100-102)

100

I01

Rheumatic fever without mention of heart involvement

Arthritis, rheumatic, acute or subacute

Rheumatic fever with heart involvement

Excludes: chronic diseases of rheumatic origin (I05-I09) unless rheumatic

> fever is also present or there is evidence of recrudescence or activity of the rheumatic process. In cases where there is doubt as to rheumatic activity at the time of death refer to the mortality coding rules and guidelines in Part 2a Instruction Manual (NCHS).

I01.0 Acute rheumatic pericarditis

> Any condition in I00 with pericarditis Rheumatic pericarditis (acute)

when not specified as rheumatic (I30.-) Excludes:

I01.1 Acute rheumatic endocarditis

Any condition in I00 with endocarditis or valvulitis

Acute rheumatic valvulitis

I01.2 Acute rheumatic myocarditis

Any condition in I00 with myocarditis

I01.8 Other acute rheumatic heart disease

> Any condition in I00 with other or multiple types of heart involvement Acute rheumatic pancarditis

I01.9 Acute rheumatic heart disease, unspecified

> Any condition in I00 with unspecified type of heart involvement Rheumatic:

- carditis, acute
- heart disease, active or acute

I02 Rheumatic chorea

Includes: Sydenham's chorea

Excludes: chorea:

NOS (G25.5)Huntington (G10)

I02.0 Rheumatic chorea with heart involvement

Chorea NOS with heart involvement

Rheumatic chorea with heart involvement of any type classifiable under I01.-

I02.9 Rheumatic chorea without heart involvement

Rheumatic chorea NOS

Chronic rheumatic heart diseases (105-109)

I05 Rheumatic mitral valve diseases

Includes: conditions classifiable to 105.0 and 105.2-105.9, whether

specified as rheumatic or not

Excludes: when specified as nonrheumatic (I34-.)

I05.0 Mitral stenosis

Mitral (valve) obstruction (rheumatic)

I05.1 Rheumatic mitral insufficiency

Rheumatic mitral:

- incompetence
- regurgitation

I05.2 Mitral stenosis with insufficiency

Mitral stenosis with incompetence or regurgitation

I05.8 Other mitral valve diseases

Mitral (valve) failure

I05.9 Mitral valve disease, unspecified

Mitral (valve) disorder (chronic) NOS

Rheumatic aortic valve diseases **I06** when not specified as rheumatic (I35.-) **I06.0** Rheumatic aortic stenosis Rheumatic aortic (valve) obstruction **I06.1** Rheumatic aortic insufficiency Rheumatic aortic: • incompetence • regurgitation Rheumatic aortic stenosis with insufficiency **I06.2** Rheumatic aortic stenosis with incompetence or regurgitation **I06.8** Other rheumatic aortic valve diseases **I06.9** Rheumatic aortic valve disease, unspecified Rheumatic aortic (valve) disease NOS Rheumatic tricuspid valve diseases **I07** Includes: whether specified as rheumatic or of unspecified origin Excludes: when specified as nonrheumatic (I36.-) **I07.0 Tricuspid stenosis** Tricuspid (valve) stenosis (rheumatic) I07.1 **Tricuspid insufficiency** Tricuspid (valve) insufficiency (rheumatic) **I07.2** Tricuspid stenosis with insufficiency **I07.8** Other tricuspid valve diseases **I07.9** Tricuspid valve disease, unspecified Tricuspid valve disorder NOS

I08 Multiple valve diseases

Includes: whether specified as rheumatic or of unspecified origin

Excludes: endocarditis, valve unspecified (I38)

multiple valve diseases of specified origin other than rheumatic heart disease (use appropriate codes in I34-I38, Q22-Q23 and Q24.8) rheumatic diseases of endocardium, valve unspecified (I09.1)

I08.0 Disorders of both mitral and aortic valves

Involvement of both mitral and aortic valves whether specified as rheumatic or of unspecified origin

- I08.1 Disorders of both mitral and tricuspid valves
- I08.2 Disorders of both aortic and tricuspid valves
- I08.3 Combined disorders of mitral, aortic and tricuspid valves
- I08.8 Other multiple valve diseases
- I08.9 Multiple valve disease, unspecified
- 109 Other rheumatic heart diseases
- I09.0 Rheumatic myocarditis

Excludes: myocarditis not specified as rheumatic (I51.4)

I09.1 Rheumatic diseases of endocardium, valve unspecified

Rheumatic:

- endocarditis (chronic)
- valvulitis (chronic)

Excludes: endocarditis, valve unspecified (I38)

I09.2 Chronic rheumatic pericarditis

Adherent pericardium, rheumatic

Chronic rheumatic:

- mediastinopericarditis
- myopericarditis

Excludes: when not specified as rheumatic (I31.-)

I09.8 Other specified rheumatic heart diseases

Rheumatic disease of pulmonary valve

I09.9 Rheumatic heart disease, unspecified

Rheumatic:

- carditis
- heart failure

Excludes: rheumatoid carditis (M05.3)

Hypertensive diseases (I10-I15)

Excludes: complicating pregnancy, childbirth and the puerperium (O10-O11, O13-O16)

involving coronary vessels (I20-I25)

neonatal hypertension (P29.2) pulmonary hypertension (I27.2)

Essential (primary) hypertension

High blood pressure

Hypertension (arterial)(benign)(essential)(malignant)(primary)(systemic)

Excludes: involving vessels of:

- brain (I60-I69)
- eye (H35.0)

Hypertensive heart disease

Includes: any condition in I50.-, I51.4-I51.9 due to hypertension

I11.0 Hypertensive heart disease with (congestive) heart failure

Hypertensive heart failure

I11.9 Hypertensive heart disease without (congestive) heart failure

Hypertensive heart disease NOS

1112 Includes: any condition in N00-N07, N18.-, N19 or N26 with any condition in I10 arteriosclerosis of kidney arteriosclerotic nephritis (chronic)(interstitial) hypertensive nephropathy nephrosclerosis Excludes: secondary hypertension (I15.-) **I12.0** Hypertensive renal disease with renal failure Hypertensive renal failure **I12.9** Hypertensive renal disease without renal failure Hypertensive renal disease NOS **I13** Hypertensive heart and renal disease Includes: any condition in I11.- with any condition in I12.disease: cardiorenal cardiovascular renal **I13.0** Hypertensive heart and renal disease with (congestive) heart failure I13.1 Hypertensive heart and renal disease with renal failure I13.2 Hypertensive heart and renal disease with both (congestive) heart failure and renal failure I13.9 Hypertensive heart and renal disease, unspecified **Secondary hypertension I15** Excludes: involving vessels of: • brain (I60-I69) • eye (H35.0) I15.0 **Renovascular hypertension** I15.1 Hypertension secondary to other renal disorders

Hypertensive renal disease

I15.2 Hypertension secondary to endocrine disorders

I15.8 Other secondary hypertension

I15.9 Secondary hypertension, unspecified

Ischaemic heart diseases (I20-I25)

Note: For morbidity, duration as used in categories I21-I25 refers to the interval elapsing

between onset of the ischaemic episode and admission to care. For mortality,

duration refers to the interval elapsing between onset and death.

Includes: with mention of hypertension (I10-I15)

Use additional code, if desired, to identify presence of hypertension.

I20 Angina pectoris

I20.0 Unstable angina

Angina:

- crescendo
- de novo effort
- worsening effort

Intermediate coronary syndrome

Preinfarction syndrome

I20.1 Angina pectoris with documented spasm

Angina:

- angiospastic
- Prinzmetal
- spasm-induced
- variant

I20.8 Other forms of angina pectoris

Angina of effort

Stenocardia

I20.9 Angina pectoris, unspecified

Angina:

- NOS
- cardiac

Anginal syndrome

Ischaemic chest pain

Acute myocardial infarction

Includes: myocardial infarction specified as acute or with a stated duration

of 4 weeks (28 days) or less from onset

Excludes: certain current complications following acute myocardial infarction

(I23.-)

myocardial infarction:

- old (I25.2)
- specified as chronic or with a stated duration of more than 4 weeks (more than 28 days) from onset (I25.8)
- subsequent (I22.-)

postmyocardial infarction syndrome (I24.1)

I21.0 Acute transmural myocardial infarction of anterior wall

Transmural infarction (acute)(of):

- anterior (wall) NOS
- anteroapical
- anterolateral
- anteroseptal

I21.1 Acute transmural myocardial infarction of inferior wall

Transmural infarction (acute)(of):

- diaphragmatic wall
- inferior (wall) NOS
- inferolateral
- inferoposterior

I21.2 Acute transmural myocardial infarction of other sites

Transmural infarction (acute)(of):

- apical-lateral
- basal-lateral
- high lateral
- lateral (wall) NOS
- posterior (true)
- posterobasal
- posterolateral
- posteroseptal
- septal NOS

I21.3 Acute transmural myocardial infarction of unspecified site

Transmural myocardial infarction NOS

I21.4 Acute subendocardial myocardial infarction

Nontransmural myocardial infarction NOS

I21.9 Acute myocardial infarction, unspecified

Myocardial infarction (acute) NOS

121.90 Embolism cardiac, heart, myocardium, or a synonymous site

Embolism of any site classified to I21.9

Subsequent myocardial infarction

Includes: recurrent myocardial infarction

Excludes: specified as chronic or with a stated duration of more than 4

weeks (more than 28 days) from onset (I25.8)

I22.0 Subsequent myocardial infarction of anterior wall

Subsequent infarction (acute)(of):

- anterior (wall) NOS
- anteroapical
- anterolateral
- anteroseptal

I22.1 Subsequent myocardial infarction of inferior wall

Subsequent infarction (acute)(of):

- diaphragmatic wall
- inferior (wall) NOS
- inferolateral
- inferoposterior

I22.8 Subsequent myocardial infarction of other sites

Subsequent myocardial infarction (acute)(of):

- apical-lateral
- basal-lateral
- high lateral
- lateral (wall) NOS
- posterior (true)
- posterobasal
- posterolateral
- posteroseptal
- septal NOS

I22.9 Subsequent myocardial infarction of unspecified site

I23 Certain current complications following acute myocardial infarction

Excludes: the listed conditions, when:

- concurrent with acute myocardial infarction (I21-I22)
- not specified as current complications following acute myocardial infarction (I31.-, I51.-)
- I23.0 Haemopericardium as current complication following acute myocardial infarction
- I23.1 Atrial septal defect as current complication following acute myocardial infarction
- 123.2 Ventricular septal defect as current complication following acute myocardial infarction

123.3	Rupture of cardiac wall without haemopericardium as current complication following acute myocardial infarction Excludes: with haemopericardium (I23.0)
123.4	Rupture of chordae tendineae as current complication following acute myocardial infarction
123.5	Rupture of papillary muscle as current complication following acute myocardial infarction
123.6	Thrombosis of atrium, auricular appendage, and ventricle as current complications following acute myocardial infarction
123.8	Other current complications following acute myocardial infarction
I24	Other acute ischaemic heart diseases Excludes: angina pectoris (I20) transient myocardial ischaemia of newborn (P29.4)
124.0	Coronary thrombosis not resulting in myocardial infarction Coronary (artery)(vein): • embolism • occlusion • thromboembolism not resulting in myocardial infarction **Excludes:* specified as chronic or with a stated duration of more than 4 weeks (more than 28 days) from onset (I25.8)
I24.1	Dressler's syndrome Postmyocardial infarction syndrome
I24.8	Other forms of acute ischaemic heart disease Coronary: • failure • insufficiency
124.9	Acute ischaemic heart disease, unspecified Excludes: ischaemic heart disease (chronic) NOS (I25.9)

Chronic ischaemic heart disease

Excludes: cardiovascular disease NOS (I51.6)

I25.0 Atherosclerotic cardiovascular disease, so described

I25.1 Atherosclerotic heart disease

Coronary (artery):

- atheroma
- atherosclerosis
- disease
- sclerosis

I25.2 Old myocardial infarction

Healed myocardial infarction

Past myocardial infarction diagnosed by ECG or other special investigation, but currently presenting no symptoms

I25.3 Aneurysm of heart

Aneurysm:

- mural
- ventricular

I25.4 Coronary artery aneurysm

Coronary arteriovenous fistula, acquired

Excludes: congenital coronary (artery) aneurysm (Q24.5)

- I25.5 Ischaemic cardiomyopathy
- I25.6 Silent myocardial ischaemia

I25.8 Other forms of chronic ischaemic heart disease

Any condition in I21-I22 and I24.- specified as chronic or with a stated duration of more than 4 weeks (more than 28 days) from onset

I25.9 Chronic ischaemic heart disease, unspecified

Ischaemic heart disease (chronic) NOS

Pulmonary heart disease and diseases of pulmonary circulation (I26-I28)

I26	Pulmonary embolism
	Includes: pulmonary (artery)(vein):
	infarction
	 thromboembolism
	• thrombosis
	Excludes: complicating:
	 abortion or ectopic or molar pregnancy (O00-O07, O08.2) pregnancy, childbirth and the puerperium (O88)
126.0	Pulmonary embolism with mention of acute cor pulmonale Acute cor pulmonale NOS
126.9	Pulmonary embolism without mention of acute cor pulmonale Pulmonary embolism NOS
127	Other pulmonary heart diseases
127.0	Primary pulmonary hypertension
127.1	Kyphoscoliotic heart disease
127.2	Other secondary pulmonary hypertension
	Pulmonary (artery) hypertension
	Use additional code, if desired, to identify the underlying disease.
127.8	Other specified pulmonary heart diseases
	Excludes: Eisenmenger's defect (Q21.8)
127.9	Pulmonary heart disease, unspecified
	Chronic cardiopulmonary disease
	Cor pulmonale (chronic) NOS

I28 Other diseases of pulmonary vessels

I28.0 Arteriovenous fistula of pulmonary vessels

I28.1 Aneurysm of pulmonary artery

I28.8 Other specified diseases of pulmonary vessels

Rupture
Stenosis
Stricture

of pulmonary vessel

I28.9 Disease of pulmonary vessels, unspecified

Other forms of heart disease (I30-I52)

I30 Acute pericarditis

Includes: acute pericardial effusion

Excludes: rheumatic pericarditis (acute) (I01.0)

I30.0 Acute nonspecific idiopathic pericarditis

I30.1 Infective pericarditis

Pericarditis:

- pneumococcal
- purulent
- staphylococcal
- streptococcal
- viral

Pyopericarditis

Use additional code (B95-B97), if desired, to identify infectious agent.

I30.8 Other forms of acute pericarditis

I30.9 Acute pericarditis, unspecified

Other diseases of pericardium

Excludes: current complications following acute myocardial infarction (I23.-)

postcardiotomy syndrome (I97.0)

trauma (S26.-)

when specified as rheumatic (I09.2)

I31.0 Chronic adhesive pericarditis

Accretio cordis

Adherent pericardium

Adhesive mediastinopericarditis

I31.1 Chronic constrictive pericarditis

Concretio cordis

Pericardial calcification

I31.2 Haemopericardium, not elsewhere classified

I31.3 Pericardial effusion (noninflammatory)

Chylopericardium

I31.8 Other specified diseases of pericardium

Epicardial plaques

Focal pericardial adhesions

I31.9 Disease of pericardium, unspecified

Cardiac tamponade

Pericarditis (chronic) NOS

132* Pericarditis in diseases classified elsewhere

I32.0* Pericarditis in bacterial diseases classified elsewhere

Pericarditis:

- gonococcal (A54.8†)
- meningococcal (A39.5†)
- syphilitic (A52.0†)
- tuberculous (A18.8†)

I32.1* Pericarditis in other infectious and parasitic diseases classified elsewhere

I32.8* Pericarditis in other diseases classified elsewhere

Pericarditis (in):

- rheumatoid (M05.3†)
- systemic lupus erythematosus (M32.1†)
- uraemic (N18.8†)

I33 Acute and subacute endocarditis

Excludes: acute rheumatic endocarditis (I01.1) endocarditis NOS (I38)

I33.0 Acute and subacute infective endocarditis

Endocarditis (acute)(subacute):

- bacterial
- infective NOS
- lenta
- malignant
- septic
- ulcerative

Use additional code (B95-B97), if desired, to identify infectious agent.

I33.9 Acute endocarditis, unspecified

Endocarditis
Myoendocarditis
Periendocarditis

Acute or subacute

Nonrheumatic mitral valve disorders

Excludes: mitral (valve): • disease (I05.9) • failure (I05.8) • stenosis (I05.0) when of unspecified cause but with mention of: • diseases of aortic valve (I08.0) • mitral stenosis or obstruction (I05.0) when specified as congenital (Q23.2-Q23.3) when specified as rheumatic (I05.-) **I34.0** Mitral (valve) insufficiency Mitral (valve): • incompetence NOS or of specified cause, except regurgitation rheumatic **I34.1** Mitral (valve) prolapse Floppy mitral valve syndrome Excludes: Marfan's syndrome (Q87.4) I34.2 Nonrheumatic mitral (valve) stenosis **I34.8** Other nonrheumatic mitral valve disorders **I34.9** Nonrheumatic mitral valve disorder, unspecified Nonrheumatic aortic valve disorders Excludes: hypertrophic subaortic stenosis (I42.1) when of unspecified cause but with mention of diseases of mitral valve (I08.0) when specified as congenital (Q23.0-Q23.1) when specified as rheumatic (I06.-) **I35.0** Aortic (valve) stenosis I35.1 **Aortic (valve) insufficiency** Aortic (valve): • incompetence NOS or of specified cause, except • regurgitation rheumatic

I34

135.2	Aortic (valve) stenosis with insufficiency
135.8	Other aortic valve disorders
135.9	Aortic valve disorder, unspecified
I36	Nonrheumatic tricuspid valve disorders Excludes: when of unspecified cause (I07) when specified as congenital (Q22.4, Q22.8-Q22.9) when specified as rheumatic (I07)
136.0	Nonrheumatic tricuspid (valve) stenosis
I36.1	Nonrheumatic tricuspid (valve) insufficiency Tricuspid (valve): • incompetence of specified cause, except regurgitation rheumatic
I36.2	Nonrheumatic tricuspid (valve) stenosis with insufficiency
I36.8	Other nonrheumatic tricuspid valve disorders
I36.9	Nonrheumatic tricuspid valve disorder, unspecified
I37	Pulmonary valve disorders Excludes: when specified as congenital (Q22.1-Q22.3) when specified as rheumatic (I09.8)
137.0	Pulmonary valve stenosis
137.1	Pulmonary valve insufficiency Pulmonary valve: • incompetence • regurgitation NOS or of specified cause, except rheumatic
137.2	Pulmonary valve stenosis with insufficiency
137.8	Other pulmonary valve disorders
137.9	Pulmonary valve disorder, unspecified

I38

Endocarditis, valve unspecified

Endocarditis (chronic) NOS

Valvular:

incompetence
 insufficiency
 regurgitation
 stenosis
 Valvulitis

 (chronic)

 insufficiency
 of
 unspecified valve
 NOS or of specified cause,
 except rheumatic or congenital

Excludes:

congenital insufficiency of cardiac valve NOS (Q24.8) congenital stenosis of cardiac valve NOS (Q24.8) endocardial fibroelastosis (I42.4) when specified as rheumatic (I09.1)

I39*

Endocarditis and heart valve disorders in diseases classified elsewhere

Includes: endocardial involvement in:

- candidal infection (B37.6†)
- gonococcal infection (A54.8†)
- Libman-Sacks disease (M32.1†)
- meningococcal infection (A39.5†)
- rheumatoid arthritis (M05.3†)
- syphilis (A52.0†)
- tuberculosis (A18.8†)
- typhoid fever (A01.0†)
- I39.0* Mitral valve disorders in diseases classified elsewhere
- I39.1* Aortic valve disorders in diseases classified elsewhere
- I39.2* Tricuspid valve disorders in diseases classified elsewhere
- I39.3* Pulmonary valve disorders in diseases classified elsewhere
- I39.4* Multiple valve disorders in diseases classified elsewhere
- I39.8* Endocarditis, valve unspecified, in diseases classified elsewhere

I40 Acute myocarditis

I40.0 Infective myocarditis

Septic myocarditis

Use additional code (B95-B97), if desired, to identify infectious agent.

I40.1 Isolated myocarditis

I40.8 Other acute myocarditis

I40.9 Acute myocarditis, unspecified

Myocarditis in diseases classified elsewhere

I41.0* Myocarditis in bacterial diseases classified elsewhere

Myocarditis:

- diphtheritic (A36.8†)
- gonococcal (A54.8†)
- meningococcal (A39.5†)
- syphilitic (A52.0†)
- tuberculous (A18.8†)

I41.1* Myocarditis in viral diseases classified elsewhere

Influenzal myocarditis (acute):

- avian influenza virus identified (J09†)
- other virus identified (J10.8†)
- virus not identified (J11.8†)

Mumps myocarditis (B26.8†)

I41.2* Myocarditis in other infectious and parasitic diseases classified elsewhere

Myocarditis in:

- Chagas' disease (chronic) (B57.2†)
 - acute (B57.0†)
- toxoplasmosis (B58.8†)

I41.8* Myocarditis in other diseases classified elsewhere

Rheumatoid myocarditis (M05.3 \dagger)

Sarcoid myocarditis (D86.8†)

Cardiomyopathy I42

> Excludes: cardiomyopathy complicating:

- pregnancy (O99.4)
- puerperium (O90.3)

ischaemic cardiomyopathy (I25.5)

I42.0 Dilated cardiomyopathy

Congestive cardiomyopathy

Familial dilated cardiomyopathy I42.00

> Idiopathic dilated cardiomyopathy Primary dilated cardiomyopathy

I42.1 Obstructive hypertrophic cardiomyopathy

Hypertrophic subaortic stenosis

I42.10 Familial obstructive hypertrophic cardiomyopathy

> Idiopathic obstructive hypertrophic cardiomyopathy Primary obstructive hypertrophic cardiomyopathy

I42.2 Other hypertrophic cardiomyopathy

Nonobstructive hypertrophic cardiomyopathy

I42.20 Familial other hypertrophic cardiomyopathy

Idiopathic other hypertrophic cardiomyopathy Primary other hypertrophic cardiomyopathy

I42.3 Endomyocardial (eosinophilic) disease

Endomyocardial (tropical) fibrosis

Löffler's endocarditis

I42.4 **Endocardial fibroelastosis**

Congenital cardiomyopathy

I42.5 Other restrictive cardiomyopathy

Constrictive cardiomyopathy NOS

I42.50 Familial other restrictive cardiomyopathy

> Idiopathic other restrictive cardiomyopathy Primary other restrictive cardiomyopathy

I42.6	Alcoholic	cardiomyopathy	
142.7	-	yopathy due to drugs and other external agents onal external cause code (Chapter XX), if desired, to identify cause.	
I42.8	Other cardiomyopathies		
	142.80	Familial other cardiomyopathies Idiopathic other cardiomyopathies Primary other cardiomyopathies	
142.9		yopathy, unspecified opathy (primary)(secondary) NOS	
	142.90	Familial cardiomyopathy Idiopathic cardiomyopathy Primary cardiomyopathy	
I43*	Cardiomy	yopathy in diseases classified elsewhere	
I43.0*	Cardiomyopathy in infectious and parasitic diseases classified elsewhere Cardiomyopathy in diphtheria (A36.8†)		
I43.1*	Cardiomyopathy in metabolic diseases Cardiac amyloidosis (E85†)		
I43.2*	Cardiomyopathy in nutritional diseases Nutritional cardiomyopathy NOS (E63.9†)		
I43.8*	Cardiomyopathy in other diseases classified elsewhere Gouty tophi of heart (M10.0†) Thyrotoxic heart disease (E05.9†)		
I44	Atriovent	tricular and left bundle-branch block	
I44.0	Atriovent	tricular block, first degree	

144.1	Atrioventricular block, second degree Atrioventricular block, type I and II Möbitz block, type I and II Second-degree block, type I and II Wenckebach's block
I44.2	Atrioventricular block, complete Complete heart block NOS Third-degree block
144.3	Other and unspecified atrioventricular block Atrioventricular block NOS
I44.4	Left anterior fascicular block
I44.5	Left posterior fascicular block
I44.6	Other and unspecified fascicular block Left bundle-branch hemiblock NOS
I44.7	Left bundle-branch block, unspecified
I45	Other conduction disorders
145.0	Right fascicular block
I45.1	Other and unspecified right bundle-branch block Right bundle-branch block NOS
145.2	Bifascicular block
145.3	Trifascicular block
I45.4	Nonspecific intraventricular block Bundle-branch block NOS
145.5	Other specified heart block Sinoatrial block Sinoauricular block
	Excludes: heart block NOS (I45.9)

I45.6 Pre-excitation syndrome

Anomalous atrioventricular excitation

Atrioventricular conduction:

- accelerated
- accessory
- pre-excitation

Lown-Ganong-Levine syndrome Wolff-Parkinson-White syndrome

I45.8 Other specified conduction disorders

Atrioventricular [AV] dissociation

Interference dissociation

I45.9 Conduction disorder, unspecified

Heart block NOS

Stokes-Adams syndrome

I46 Cardiac arrest

Excludes: cardiogenic shock (R57.0)

complicating:

- abortion or ectopic or molar pregnancy (O00-O07, O08.8)
- obstetric surgery and procedures (O75.4)

I46.0 Cardiac arrest with successful resuscitation

I46.1 Sudden cardiac death, so described

Excludes: sudden death:

- NOS (R96.-)
- with:
 - conduction disorder (I44-I45)
 - myocardial infarction (I21-I22)

I46.9 Cardiac arrest, unspecified

147 Paroxysmal tachycardia

Excludes: complicating:

- abortion or ectopic or molar pregnancy (O00-O07, O08.8)
- obstetric surgery and procedures (O75.4) tachycardia:
- NOS (R00.0)
- sinoauricular NOS (R00.0)
- sinus [sinusal] NOS (R00.0)

I47.0 Re-entry ventricular arrhythmia

I47.1 Supraventricular tachycardia

Paroxysmal tachycardia:

- atrial
- atrioventricular [AV]
- junctional
- nodal

I47.2 Ventricular tachycardia

I47.9 Paroxysmal tachycardia, unspecified

Bouveret(-Hoffmann) syndrome

I48 Atrial fibrillation and flutter

Other cardiac arrhythmias

Excludes: bradycardia:

- NOS (R00.1)
- sinoatrial (R00.1)
- sinus (R00.1)
- vagal (R00.1)

complicating:

- abortion or ectopic or molar pregnancy (O00-O07, O08.8)
- obstetric surgery and procedures (O75.4) neonatal cardiac dysrhythmia (P29.1)

I49.0	Ventricular fibrillation and flutter
I49.1	Atrial premature depolarization Atrial premature beats
149.2	Junctional premature depolarization
149.3	Ventricular premature depolarization
149.4	Other and unspecified premature depolarization Ectopic beats Extrasystoles Extrasystolic arrhythmias Premature: • beats NOS • contractions
149.5	Sick sinus syndrome Tachycardia-bradycardia syndrome
149.8	Other specified cardiac arrhythmias Rhythm disorder: • coronary sinus • ectopic • nodal
149.9	Cardiac arrhythmia, unspecified Arrhythmia (cardiac) NOS

I50 Heart failure

Excludes: complicating:

- abortion or ectopic or molar pregnancy (O00-O07, O08.8)
- obstetric surgery and procedures (O75.4)

due to hypertension (I11.0)

• with renal disease (I13.-)

following cardiac surgery or due to presence of cardiac prosthesis

(197.1)

neonatal cardiac failure (P29.0)

I50.0 Congestive heart failure

Congestive heart disease

Right ventricular failure (secondary to left heart failure)

I50.00 Advanced congestive heart failure

Grave congestive heart failure Severe congestive heart failure

I50.1 Left ventricular failure

Cardiac asthma

Left heart failure

Oedema of lung Pulmonary oedema with mention of heart

disease NOS or heart failure

I50.9 Heart failure, unspecified

Cardiac, heart or myocardial failure NOS

I51 Complications and ill-defined descriptions of heart disease

Includes: 5TH DIGIT TO IDENTIFY ANY TERM CLASSIFIABLE TO

151 WHEN QUALIFIED AS ARTERIOSCLEROTIC

Excludes: any condition in I51.4-I51.9 due to hypertension (I11.-)

• with renal disease (I13.-)

complications following acute myocardial infarction (I23.-)

when specified as rheumatic (I00-I09)

I51.0 Cardiac septal defect, acquired

Acquired septal defect (old):

- atrial
- auricular
- ventricular

I51.1 Rupture of chordae tendineae, not elsewhere classified

I51.2 Rupture of papillary muscle, not elsewhere classified

I51.3 Intracardiac thrombosis, not elsewhere classified

Thrombosis (old):

- apical
- atrial
- auricular
- ventricular

I51.4 Myocarditis, unspecified

Myocardial fibrosis

Myocarditis:

- NOS
- chronic (interstitial)

I51.40 Arteriosclerotic myocarditis

I51.5 Myocardial degeneration

Degeneration of heart or myocardium:

- fatty
- senile

Myocardial disease

I51.50 Arteriosclerotic myocardial degeneration

I51.6 Cardiovascular disease, unspecified

Cardiovascular accident NOS

Excludes: atherosclerotic cardiovascular disease, so described (I25.0)

I51.7 Cardiomegaly

Cardiac:

- dilatation
- hypertrophy

Ventricular dilatation

I51.8 Other ill-defined heart diseases

Carditis (acute)(chronic)
Pancarditis (acute)(chronic)

I51.9 Heart disease, unspecified

152* Other heart disorders in diseases classified elsewhere

Excludes: cardiovascular disorders NOS in diseases classified elsewhere (I98.-*)

I52.0* Other heart disorders in bacterial diseases classified elsewhere

Meningococcal carditis NEC (A39.5†)

I52.1* Other heart disorders in other infectious and parasitic diseases classified

elsewhere

Pulmonary heart disease in schistosomiasis (B65.-†)

I52.8* Other heart disorders in other diseases classified elsewhere

Rheumatoid carditis (M05.3†)

Cerebrovascular diseases (I60-I69)

Includes: with mention of hypertension (conditions in I10 and I15.-)

Use additional code, if desired, to identify presence of hypertension.

Excludes: transient cerebral ischaemic attacks and related syndromes (G45.-)

traumatic intracranial haemorrhage (S06.-)

vascular dementia (F01.-)

I60	Subarachn	Subarachnoid haemorrhage		
	Includes:	5 TH DIGIT TO IDENTIFY RUPTURED ANEURYSMS OF THE SPECIFIED SITES		
	Includes:	ruptured cerebral aneurysm		
	Excludes:	sequelae of subarachnoid haemorrhage (I69.0)		
160.0	Subarachn	oid haemorrhage from carotid siphon and bifurcation		
	160.00	Ruptured carotid aneurysm (into brain)		
I60.1	Subarachn	oid haemorrhage from middle cerebral artery		
160.2	Subarachn	oid haemorrhage from anterior communicating artery		
160.3	Subarachnoid haemorrhage from posterior communicating artery			
I60.4	Subarachnoid haemorrhage from basilar artery			
160.5	Subarachn	oid haemorrhage from vertebral artery		
I60.6		oid haemorrhage from other intracranial arteries volvement of intracranial arteries		
	160.60	Ruptured aneurysm (congenital) circle of Willis		
160.7	Ruptured (c	cond haemorrhage from intracranial artery, unspecified congenital) berry aneurysm NOS oid haemorrhage from: artery NOS		
	160.70	Ruptured berry aneurysm (congenital) brain Ruptured miliary aneurysm		

I60.8 Other subarachnoid haemorrhage

Meningeal haemorrhage

Rupture of cerebral arteriovenous malformation

I60.80 Ruptured aneurysm brain meninges

Ruptured arteriovenous aneurysm (congenital) brain

Ruptured (congenital) arteriovenous aneurysm cavernous sinus

I60.9 Subarachnoid haemorrhage, unspecified

I60.90 Ruptured arteriosclerotic cerebral aneurysm

Ruptured (congenital) cerebral aneurysm NOS

Ruptured mycotic aneurysm brain

Intracerebral haemorrhage

Includes: 5TH DIGIT TO IDENTIFY INTRACEREBRAL

HAEMORRHAGES SPECIFIED AS BILATERAL OR

MULTIPLE

Excludes: sequelae of bilateral or multiple intracerebral haemorrhages (I69.10)

sequelae of intracerebral haemorrhage (I69.1)

Intracerebral haemorrhage in hemisphere, subcortical

Deep intracerebral haemorrhage

I61.00 Bilateral or multiple intracerebral haemorrhages in hemisphere,

subcortical

Bilateral or multiple deep intracerebral haemorrhages

I61.1 Intracerebral haemorrhage in hemisphere, cortical

Cerebral lobe haemorrhage

Superficial intracerebral haemorrhage

I61.10 Bilateral or multiple intracerebral haemorrhages in hemisphere,

cortical

Bilateral or multiple cerebral lobe haemorrhages

Bilateral or multiple superficial intracerebral haemorrhages

161.2	Intracerebi	al haemorrhage in hemisphere, unspecified
	I61.20	Bilateral or multiple intracerebral haemorrhages in hemisphere, unspecified
I61.3	Intracerebi	ral haemorrhage in brain stem
	I61.30	Bilateral or multiple intracerebral haemorrhages in brain stem
I61.4	Intracerebi	ral haemorrhage in cerebellum
	I61.40	Bilateral or multiple intracerebral haemorrhages in cerebellum
I61.5	Intracerebi	ral haemorrhage, intraventricular
	I61.50	Bilateral or multiple intracerebral haemorrhages, intraventricular
I61.6	Intracerebi	ral haemorrhage, bilateral or multiple localized
I61.8	1.8 Other intracerebral haemorrhage	
	I61.80	Bilateral or multiple other intracerebral haemorrhages
I61.9	Intracerebi	ral haemorrhage, unspecified
	I61.90	Bilateral or multiple intracerebral haemorrhages, unspecified
I62	Other nont Excludes:	raumatic intracranial haemorrhage sequelae of intracranial haemorrhage (I69.2)
162.0	Subdural h	aemorrhage (acute)(nontraumatic)
I62.1	Nontraumatic extradural haemorrhage Nontraumatic epidural haemorrhage	
162.9	Intracrania	l haemorrhage (nontraumatic), unspecified

I63	Cerebral infarction		
	Includes:	5 TH DIGIT TO IDENTIFY CEREBRAL INFARCTIONS SPECIFIED AS BILATERAL OR MULTIPLE	
	Includes:	occlusion and stenosis of cerebral and precerebral arteries, resulting in cerebral infarction	
	Excludes:	sequelae of bilateral or multiple cerebral infarctions (I69.30) sequelae of cerebral infarction (I69.3)	
163.0	Cerebral infarction due to thrombosis of precerebral arteries		
	163.00	Bilateral or multiple cerebral infarctions due to thrombi of precerebral arteries	
I63.1	Cerebral infarction due to embolism of precerebral arteries		
	163.10	Bilateral or multiple cerebral infarctions due to emboli of precerebral arteries	
163.2	Cerebral in arteries	farction due to unspecified occlusion or stenosis of precerebral	
	163.20	Bilateral or multiple cerebral infarctions due to unspecified occlusions or stenosis of precerebral arteries	
163.3	Cerebral in	farction due to thrombosis of cerebral arteries	
	163.30	Bilateral or multiple cerebral infarctions due to thrombi of cerebral arteries	
I63.4	Cerebral in	farction due to embolism of cerebral arteries	
	I63.40	Bilateral or multiple cerebral infarctions due to emboli of cerebral arteries	

I63.5	Cerebral i	nfarction due to unspecified occlusion or stenosis of cerebral arteries		
	163.50	Bilateral or multiple cerebral infarctions due to unspecified occlusions or stenosis of cerebral arteries		
I63.6	Cerebral i	nfarction due to cerebral venous thrombosis, nonpyogenic		
	163.60	Bilateral or multiple cerebral infarctions due to cerebral venous thrombi, nonpyogenic		
163.8	Other cere	bral infarction		
	163.80	Bilateral or multiple other cerebral infarctions		
I63.9	Cerebral i	nfarction, unspecified		
	163.90	Bilateral or multiple cerebral infarctions, unspecified		
I64		Stroke, not specified as haemorrhage or infarction Cerebrovascular accident NOS		
	Includes:	5 TH DIGIT TO IDENTIFY BILATERAL OR MULTIPLE STROKES		
	Excludes:	sequelae of bilateral or multiple strokes (I69.40) sequelae of stroke (I69.4)		
	I64.00	Bilateral or multiple strokes, not specified as haemorrhage or infarction Bilateral or multiple cerebrovascular accidents NOS		
I65	Occlusion a infarction	and stenosis of precerebral arteries, not resulting in cerebral		
	•	embolism narrowing obstruction (complete) (partial) thrombosis of basilar, carotid or vertebral arteries, not resulting in cerebral infarction		
	Excludes:	when causing cerebral infarction (I63)		
I65.0	Occlusion :	and stenosis of vertebral artery		

I65.1	Occlusion and stenosis of basilar artery
165.2	Occlusion and stenosis of carotid artery
165.3	Occlusion and stenosis of multiple and bilateral precerebral arteries
165.8	Occlusion and stenosis of other precerebral artery
165.9	Occlusion and stenosis of unspecified precerebral artery Precerebral artery NOS
I 66	Occlusion and stenosis of cerebral arteries, not resulting in cerebral infarction Includes: embolism narrowing obstruction (complete)(partial) thrombosis of middle, anterior and posterior cerebral arteries, and cerebellar arteries, not resulting in cerebral infarction
	Excludes: when causing cerebral infarction (I63)
166.0	Occlusion and stenosis of middle cerebral artery
I66.1	Occlusion and stenosis of anterior cerebral artery
166.2	Occlusion and stenosis of posterior cerebral artery
166.3	Occlusion and stenosis of cerebellar arteries
166.4	Occlusion and stenosis of multiple and bilateral cerebral arteries
166.8	Occlusion and stenosis of other cerebral artery Occlusion and stenosis of perforating arteries
166.9	Occlusion and stenosis of unspecified cerebral artery
I67	Other cerebrovascular diseases Excludes: sequelae of the listed conditions (I69.8)
167.0	Dissection of cerebral arteries, nonruptured Excludes: ruptured cerebral arteries (I60.7)

I67.1	Cerebral aneurysm, nonruptured Cerebral:
	aneurysm NOS
	 arteriovenous fistula, acquired
	Excludes: congenital cerebral aneurysm, nonruptured (Q28) ruptured cerebral aneurysm (I60)
167.2	Cerebral atherosclerosis Atheroma of cerebral arteries
167.3	Progressive vascular leukoencephalopathy Binswanger's disease
	Excludes: subcortical vascular dementia (F01.2)
I67.4	Hypertensive encephalopathy
I67.5	Moyamoya disease
I67.6	Nonpyogenic thrombosis of intracranial venous system
	Nonpyogenic thrombosis of:
	• cerebral vein
	• intracranial venous sinus
	Excludes: when causing infarction (I63.6)
I67.7	Cerebral arteritis, not elsewhere classified
167.8	Other specified cerebrovascular diseases Acute cerebrovascular insufficiency NOS Cerebral ischaemia (chronic)
167.9	Cerebrovascular disease, unspecified
I68*	Cerebrovascular disorders in diseases classified elsewhere
I68.0*	Cerebral amyloid angiopathy (E85†)

I68.1*	Cerebral arteritis in infectious and parasitic diseases classified elsewhere Cerebral arteritis: • listerial (A32.8†) • syphilitic (A52.0†) • tuberculous (A18.8†)
I68.2*	Cerebral arteritis in other diseases classified elsewhere Cerebral arteritis in systemic lupus erythematosus (M32.1†)

I68.8* Other cerebrovascular disorders in diseases classified elsewhere

I69

Sequelae of cerebrovascular disease

Note:

Category I69 is to be used to indicate previous episodes of conditions in I60-I67.1 and I67.4-I67.9 as the cause of sequelae, themselves classified elsewhere. The "sequelae" include conditions specified as such or as late effects, or those present one year or more after onset of the causal condition.

Not to be used for chronic cerebrovascular disease. Code these to I60-I67.

- I69.0 Sequelae of subarachnoid haemorrhage
- I69.1 Sequelae of intracerebral haemorrhage
 - **I69.10** Sequelae of bilateral or multiple intracerebral haemorrhages
- I69.2 Sequelae of other nontraumatic intracranial haemorrhage
- I69.3 Sequelae of cerebral infarction
 - I69.30 Sequelae of bilateral or multiple cerebral infarctions
- I69.4 Sequelae of stroke, not specified as haemorrhage or infarction
 - I69.40 Sequelae of bilateral or multiple strokes not specified as haemorrhage or infarction
- **I69.8** Sequelae of other and unspecified cerebrovascular diseases

Diseases of arteries, arterioles and capillaries (I70-I79)

I70

Atherosclerosis

Includes: arteriolosclerosis arteriosclerosis

arteriosclerotic vascular disease

atheroma degeneration:

- arterial
- arteriovascular
- vascular

endarteritis deformans or obliterans

senile:

- arteritis
- endarteritis

Excludes: cerebral (I67.2)

coronary (I25.1) mesenteric (K55.1) pulmonary (I27.0)

I70.0 Atherosclerosis of aorta

I70.1 Atherosclerosis of renal artery

Goldblatt's kidney

Excludes: atherosclerosis of renal arterioles (I12.-)

I70.2 Atherosclerosis of arteries of extremities

Atherosclerotic gangrene

Mönckeberg's (medial) sclerosis

I70.8 Atherosclerosis of other arteries

I70.9 Generalized and unspecified atherosclerosis

171 Aortic aneurysm and dissection

Dissection of aorta [any part] Dissecting aneurysm of aorta (ruptured) [any part]
Thoracic aortic aneurysm, ruptured
Thoracic aortic aneurysm, without mention of rupture
Abdominal aortic aneurysm, ruptured
Abdominal aortic aneurysm, without mention of rupture
Thoracoabdominal aortic aneurysm, ruptured
Thoracoabdominal aortic aneurysm, without mention of rupture
Aortic aneurysm of unspecified site, ruptured Rupture of aorta NOS
Aortic aneurysm of unspecified site, without mention of rupture Aneurysm Dilatation Hyaline necrosis Of aorta
Other aneurysm Includes: aneurysm (cirsoid)(false)(ruptured)
Excludes: aneurysm (of): • aorta (I71) • arteriovenous NOS (Q27.3) • acquired (I77.0) • cerebral (nonruptured) (I67.1) • ruptured (I60) • coronary (I25.4) • heart (I25.3) • pulmonary artery (I28.1) • retinal (H35.0) • varicose (I77.0)

172.0	Aneurysm of carotid artery
I72.1	Aneurysm of artery of upper extremity
172.2	Aneurysm of renal artery
172.3	Aneurysm of iliac artery
172.4	Aneurysm of artery of lower extremity
172.8	Aneurysm of other specified arteries
172.9	Aneurysm of unspecified site
173	Other peripheral vascular diseases Excludes: chilblains (T69.1) frostbite (T33-T35) immersion hand or foot (T69.0) spasm of cerebral artery (G45.9)
173.0	Raynaud's syndrome Raynaud's: • disease • gangrene • phenomenon (secondary)
I73.1	Thromboangiitis obliterans [Buerger]
173.8	Other specified peripheral vascular diseases Acrocyanosis Acroparaesthesia: • simple [Schultze's type] • vasomotor [Nothnagel's type] Erythrocyanosis Erythromelalgia
173.9	Peripheral vascular disease, unspecified Intermittent claudication Spasm of artery

		,
	Ή.	41
Д	,,,,,,,,,,,,,,,,,,,,,,,,,,,,,,,,,,,,,,,	

Arterial embolism and thrombosis

Includes: infarction:

- embolic
- thrombotic

occlusion:

- embolic
- thrombotic

•

Excludes: embolism and thrombosis:

- basilar (I63.0-I63.2, I65.1)
- carotid (I63.0-I63.2, I65.2)
- cerebral (I63.3-I63.5, I66.9)
- complicating:
 - abortion or ectopic or molar pregnancy (O00-O07, O08.2)
 - pregnancy, childbirth and the puerperium (O88.-)
- coronary (I21-I25)
- mesenteric (K55.0)
- precerebral (I63.0-I63.2, I65.9)
- pulmonary (I26.-)
- renal (N28.0)
- retinal (H34.-)
- vertebral (I63.0-I63.2, I65.0)

I74.0 Embolism and thrombosis of abdominal aorta

Aortic bifurcation syndrome Leriche's syndrome

- I74.1 Embolism and thrombosis of other and unspecified parts of aorta
- I74.2 Embolism and thrombosis of arteries of upper extremities
- **I74.3** Embolism and thrombosis of arteries of lower extremities
- Embolism and thrombosis of arteries of extremities, unspecified

Peripheral arterial embolism

- I74.5 Embolism and thrombosis of iliac artery
- I74.8 Embolism and thrombosis of other arteries

I74.9 Embolism and thrombosis of unspecified artery

Other disorders of arteries and arterioles

Excludes: collagen (vascular) diseases (M30-M36)

hypersensitivity angiitis (M31.0)

pulmonary artery (I28.-)

I77.0 Arteriovenous fistula, acquired

Aneurysmal varix

Arteriovenous aneurysm, acquired

Excludes: arteriovenous aneurysm NOS (Q27.3)

cerebral (I67.1) coronary (I25.4)

traumatic - see injury of blood vessel by body region

I77.1 Stricture of artery

I77.2 Rupture of artery

Fistula of artery

Excludes: traumatic rupture of artery - see injury of blood vessel by body region

I77.3 Arterial fibromuscular dysplasia

I77.4 Coeliac artery compression syndrome

I77.5 Necrosis of artery

177.6 Arteritis, unspecified

Aortitis NOS Endarteritis NOS

Excludes: arteritis or endarteritis:

- aortic arch [Takayasu] (M31.4)
- cerebral NEC (I67.7)
- coronary (I25.8)
- deformans (I70.-)
- giant cell (M31.5-M31.6)
- obliterans (I70.-)
- senile (I70.-)

177.8 Other specified disorders of arteries and arterioles

Erosion Ulcer of artery

177.9 Disorder of arteries and arterioles, unspecified

Diseases of capillaries

I78.0 Hereditary haemorrhagic telangiectasia

Rendu-Osler-Weber disease

I78.1 Naevus, non-neoplastic

Naevus:

- araneus
- spider
- stellar

Excludes: naevus:

- NOS (D22.-)
- blue (D22.-)
- flammeus (Q82.5)
- hairy (D22.-)
- melanocytic (D22.-)
- pigmented (D22.-)
- portwine (Q82.5)
- sanguineous (Q82.5)
- strawberry (Q82.5)
- vascular NOS (Q82.5)
- verrucous (Q82.5)

I78.8 Other diseases of capillaries

I78.9 Disease of capillaries, unspecified

Disorders of arteries, arterioles and capillaries in diseases classified elsewhere

179.0* Aneurysm of aorta in diseases classified elsewhere

Syphilitic aneurysm of aorta (A52.0†)

I79.1* Aortitis in diseases classified elsewhere

Syphilitic aortitis (A52.0†)

179.2* Peripheral angiopathy in diseases classified elsewhere

Diabetic peripheral angiopathy (E10-E14† with common fourth character .5)

179.8* Other disorders of arteries, arterioles and capillaries in diseases classified

elsewhere

Diseases of veins, lymphatic vessels and lymph nodes, not elsewhere classified (I80-I89)

I80

Phlebitis and thrombophlebitis

Includes: endophlebitis

inflammation, vein

periphlebitis

suppurative phlebitis

Excludes: phlebitis and thrombophlebitis (of):

- complicating:
 - abortion or ectopic or molar pregnancy (O00-O07, O08.7)
 - pregnancy, childbirth and the puerperium (O22.-, O87.-)
- intracranial and intraspinal, septic or NOS (G08)
- intracranial, nonpyogenic (I67.6)
- intraspinal, nonpyogenic (G95.1)
- portal (vein) (K75.1)

postphlebitic syndrome (I87.0)

thrombophlebitis migrans (I82.1)

Use additional external cause code (Chapter XX), if desired, to identify drug, if drug-induced.

180.0	Phlebitis and thrombophlebitis of superficial vessels of lower extremities
180.1	Phlebitis and thrombophlebitis of femoral vein
180.2	Phlebitis and thrombophlebitis of other deep vessels of lower extremities Deep vein thrombosis NOS
180.3	Phlebitis and thrombophlebitis of lower extremities, unspecified Embolism or thrombosis of lower extremity NOS
180.8	Phlebitis and thrombophlebitis of other sites
180.9	Phlebitis and thrombophlebitis of unspecified site
I81	Portal vein thrombosis Portal (vein) obstruction Excludes: phlebitis of portal vein (K75.1)
I82	Other venous embolism and thrombosis Excludes: venous embolism and thrombosis (of):
182.0	Budd-Chiari syndrome
I82.1	Thrombophlebitis migrans
182.2	Embolism and thrombosis of vena cava

I82.3	Embolism and thrombosis of renal vein
182.8	Embolism and thrombosis of other specified veins
182.9	Embolism and thrombosis of unspecified vein Embolism of vein NOS Thrombosis (vein) NOS
183	Varicose veins of lower extremities Excludes: complicating: • pregnancy (O22.0) • puerperium (O87.8)
183.0	Varicose veins of lower extremities with ulcer Any condition in I83.9 with ulcer or specified as ulcerated Varicose ulcer (lower extremity, any part)
I83.1	Varicose veins of lower extremities with inflammation Any condition in I83.9 with inflammation or specified as inflamed Stasis dermatitis NOS
183.2	Varicose veins of lower extremities with both ulcer and inflammation Any condition in I83.9 with both ulcer and inflammation
183.9	Varicose veins of lower extremities without ulcer or inflammation Phlebectasia Varicose veins Varix of lower extremity [any part] or of unspecified site
I84	Haemorrhoids Includes: piles varicose veins of anus and rectum
	Excludes: complicating:childbirth and the puerperium (O87.2)pregnancy (O22.4)

Internal thrombosed haemorrhoids

I84.0

I84.1 Internal haemorrhoids with other complications

Internal haemorrhoids:

- bleeding
- prolapsed
- strangulated
- ulcerated

I84.2 Internal haemorrhoids without complication

Internal haemorrhoids NOS

I84.3 External thrombosed haemorrhoids

Perianal haematoma (nontraumatic)

Perianal thrombosis

I84.4 External haemorrhoids with other complications

External haemorrhoids:

- bleeding
- prolapsed
- strangulated
- ulcerated

I84.5 External haemorrhoids without complication

External haemorrhoids NOS

I84.6 Residual haemorrhoidal skin tags

Skin tags of anus or rectum

Unspecified thrombosed haemorrhoids

Thrombosed haemorrhoids, unspecified whether internal or external

I84.8 Unspecified haemorrhoids with other complications

Haemorrhoids, unspecified whether internal or external:

- bleeding
- prolapsed
- strangulated
- ulcerated

I84.9 Unspecified haemorrhoids without complication

Haemorrhoids NOS

Oesophageal varices I85 I85.0 Oesophageal varices with bleeding **I85.9 Oesophageal varices without bleeding** Oesophageal varices NOS Varicose veins of other sites **I86** Excludes: retinal varices (H35.0) varicose veins of unspecified site (I83.9) **I86.0 Sublingual varices I86.1 Scrotal varices** Varicocele **I86.2 Pelvic varices I86.3 Vulval varices Excludes:** complicating: • childbirth and the puerperium (O87.8) • pregnancy (O22.1) **I86.4 Gastric varices I86.8** Varicose veins of other specified sites Varicose ulcer of nasal septum Other disorders of veins **I87 I87.0** Postphlebitic syndrome **I87.1 Compression of vein** Stricture of vein Vena cava syndrome (inferior)(superior) Excludes: pulmonary (I28.8) **I87.2 Venous insufficiency (chronic)(peripheral)**

I87.8 Other specified disorders of veins

I87.9 Disorder of vein, unspecified

I88 Nonspecific lymphadenitis

Excludes: acute lymphadenitis, except mesenteric (L04.-)

enlarged lymph nodes NOS (R59.-)

human immunodeficiency virus [HIV] disease resulting in

generalized lymphadenopathy (B23.1)

I88.0 Nonspecific mesenteric lymphadenitis

Mesenteric lymphadenitis (acute)(chronic)

I88.1 Chronic lymphadenitis, except mesenteric

Adenitis chronic, any lymph node except Lymphadenitis mesenteric

I88.8 Other nonspecific lymphadenitis

I88.9 Nonspecific lymphadenitis, unspecified

Lymphadenitis NOS

Other noninfective disorders of lymphatic vessels and lymph nodes

Excludes: chylocele:

- filarial (B74.-)
- tunica vaginalis (nonfilarial) NOS (N50.8) enlarged lymph nodes NOS (R59.-) hereditary lymphoedema (Q82.0) postmastectomy lymphoedema (I97.2)

I89.0 Lymphoedema, not elsewhere classified

Lymphangiectasis

I89.1 Lymphangitis

Lymphangitis:

- NOS
- chronic
- subacute

Excludes: acute lymphangitis (L03.-)

I89

I89.8 Other specified noninfective disorders of lymphatic vessels and lymph nodes

Chylocele (nonfilarial) Lipomelanotic reticulosis

189.9 Noninfective disorder of lymphatic vessels and lymph nodes, unspecified

Disease of lymphatic vessels NOS

Other and unspecified disorders of the circulatory system (195-199)

Hypotension

Excludes: cardiovascular collapse (R57.9)

maternal hypotension syndrome (O26.5)

nonspecific low blood pressure reading NOS (R03.1)

I95.0 Idiopathic hypotension

I95.1 Orthostatic hypotension

Hypotension, postural

Excludes: neurogenic orthostatic hypotension [Shy-Drager] (G90.3)

195.2 Hypotension due to drugs

Use additional external cause code (Chapter XX), if desired, to identify drug.

195.8 Other hypotension

Chronic hypotension

195.9 Hypotension, unspecified

Postprocedural disorders of circulatory system, not elsewhere classified

Excludes: postoperative shock (T81.1)

197.0 Postcardiotomy syndrome

197.1 Other functional disturbances following cardiac surgery

Cardiac insufficiency
Heart failure

following cardiac surgery or due to
presence of cardiac prosthesis

I97.2 Postmastectomy lymphoedema syndrome

Elephantiasis
Obliteration of lymphatic vessels

due to mastectomy

197.8 Other postprocedural disorders of circulatory system, not elsewhere

classified

197.9 Postprocedural disorder of circulatory system, unspecified

Other disorders of circulatory system in diseases classified elsewhere Excludes: disorders classified to other asterisk categories within this chapter

I98.0* Cardiovascular syphilis

Cardiovascular syphilis:

- NOS (A52.0†)
- congenital, late (A50.5†)

I98.1* Cardiovascular disorders in other infectious and parasitic diseases classified elsewhere

Cardiovascular:

- involvement NEC, in Chagas' disease (chronic) (B57.2†)
- lesions of pinta [carate] (A67.2†)

I98.2* Oesophageal varices in diseases classified elsewhere

Oesophageal varices in:

- liver disorders (K70-K71†, K74.-†)
- schistosomiasis (B65.-†)

198.8* Other specified disorders of circulatory system in diseases classified

elsewhere

Other and unspecified disorders of circulatory system

Diseases of the respiratory system (J00-J99)

Note: When a respiratory condition is described as occurring in more than one site and is

not specifically indexed, it should be classified to the lower anatomic site (e.g.,

tracheobronchitis to bronchitis in J40).

Excludes: certain conditions originating in the perinatal period (P00-P96)

certain infectious and parasitic diseases (A00-B99)

complications of pregnancy, childbirth and the puerperium (O00-O99)

congenital malformations, deformations and chromosomal abnormalities (Q00-Q99)

endocrine, nutritional and metabolic diseases (E00-E90)

injury, poisoning and certain other consequences of external causes (S00-T98)

neoplasms (C00-D48)

symptoms, signs and abnormal clinical and laboratory findings, not elsewhere

classified (R00-R99)

This chapter contains the following blocks:

J00-J06	Acute upper respiratory infections
J09-J18	Influenza and pneumonia
J20-J22	Other acute lower respiratory infections
J30-J39	Other diseases of upper respiratory tract
J40-J47	Chronic lower respiratory diseases
J60-J70	Lung diseases due to external agents
J80-J84	Other respiratory diseases principally affecting the interstitium
J85-J86	Suppurative and necrotic conditions of lower respiratory tract
J90-J94	Other diseases of pleura
J95-J99	Other diseases of the respiratory system

Asterisk categories for this chapter are provided as follows:

J17*	Pneumonia in diseases classified elsewhere
J91*	Pleural effusion in conditions classified elsewhere
J99*	Respiratory disorders in diseases classified elsewhere

Acute upper respiratory infections (J00-J06)

Excludes: chronic obstructive pulmonary disease with acute exacerbation NOS (J44.1)

J00

Acute nasopharyngitis [common cold]

Coryza (acute)

Nasal catarrh, acute

Nasopharyngitis:

- NOS
- acute
- infective NOS

Rhinitis:

- acute
- infective

Excludes: nasopharyngitis, chronic (J31.1)

pharyngitis:

- NOS (J02.9)
- acute (J02.-)
- chronic (J31.2)

rhinitis:

- NOS (J31.0)
- allergic (J30.1-J30.4)
- chronic (J31.0)
- vasomotor (J30.0)

sore throat:

- NOS (J02.9)
- acute (J02.-)
- chronic (J31.2)

J01 Acute sinusitis

Includes: abscess

empyema infection inflammation suppuration

acute, of sinus (accessory) (nasal)

Use additional code (B95-B97), if desired, to identify infectious agent.

Excludes: sinusitis, chronic or NOS (J32.-)

J01.0 Acute maxillary sinusitis

Acute antritis

J01.1 Acute frontal sinusitis

J01.2 Acute ethmoidal sinusitis

J01.3 Acute sphenoidal sinusitis

J01.4 Acute pansinusitis

J01.8 Other acute sinusitis

Acute sinusitis involving more than one sinus but not pansinusitis

J01.9 Acute sinusitis, unspecified

J02 Acute pharyngitis

Includes: acute sore throat

Excludes: abscess:

• peritonsillar (J36)

• pharyngeal (J39.1)

• retropharyngeal (J39.0)

acute laryngopharyngitis (J06.0) chronic pharyngitis (J31.2)

J02.0 Streptococcal pharyngitis

Streptococcal sore throat

Excludes: scarlet fever (A38)

J02.8 Acute pharyngitis due to other specified organisms

Use additional code (B95-B97), if desired, to identify infectious agent.

Excludes: pharyngitis (due to):

- enteroviral vesicular (B08.5)
- herpesviral [herpes simplex] (B00.2)
- infectious mononucleosis (B27.-)
- influenza virus:
 - identified (J09, J10.1)
 - not identified (J11.1)

J02.9 Acute pharyngitis, unspecified

Pharyngitis (acute):

- NOS
- gangrenous
- infective NOS
- suppurative
- ulcerative

Sore throat (acute) NOS

J03 Acute tonsillitis

Excludes: peritonsillar abscess (J36)

sore throat:

- NOS (J02.9)
- acute (J02.-)
- streptococcal (J02.0)

J03.0 Streptococcal tonsillitis

J03.8 Acute tonsillitis due to other specified organisms

Use additional code (B95-B97), if desired, to identify infectious agent.

Excludes: herpesviral [herpes simplex] pharyngotonsillitis (B00.2)

J03.9 Acute tonsillitis, unspecified

Tonsillitis (acute):

- NOS
- follicular
- gangrenous
- infective
- ulcerative

J04

Acute laryngitis and tracheitis

Use additional code (B95-B97), if desired, to identify infectious agent.

Excludes: acute obstructive laryngitis [croup] and epiglottitis (J05.-)

laryngismus (stridulus) (J38.5)

J04.0 Acute laryngitis

Laryngitis (acute):

- NOS
- oedematous
- subglottic
- suppurative
- ulcerative

Excludes: chronic laryngitis (J37.0)

influenzal laryngitis, influenza virus:

- identified (J09, J10.1)
- not identified (J11.1)

J04.1 Acute tracheitis

Tracheitis (acute):

- NOS
- catarrhal

Excludes: chronic tracheitis (J42)

J04.2 Acute laryngotracheitis

Laryngotracheitis NOS

Tracheitis (acute) with laryngitis (acute)

Excludes: chronic laryngotracheitis (J37.1)

J05 Acute obstructive laryngitis [croup] and epiglottitis

Use additional code (B95-B97), if desired, to identify infectious agent.

J05.0 Acute obstructive laryngitis [croup]

Obstructive laryngitis NOS

J05.1 Acute epiglottitis

Epiglottitis NOS

Acute upper respiratory infections of multiple and unspecified sites

Excludes: acute respiratory infection NOS (J22)

influenza virus:

- identified (J09, J10.1)
- not identified (J11.1)

J06.0 Acute laryngopharyngitis

J06.8 Other acute upper respiratory infections of multiple sites

J06.9 Acute upper respiratory infection, unspecified

Upper respiratory:

- disease, acute
- infection NOS

Influenza and pneumonia (J09-J18)

J09

J06

Influenza due to identified avian influenza virus

Influenza caused by influenza viruses that normally infect only birds and, less commonly, other animals.

5TH DIGIT TO IDENTIFY INFLUENZA WITHOUT SPECIFIED Includes: **MANIFESTATION** *Haemophilus influenzae [H. influenzae]*: Excludes: • infection NOS (A49.2) • meningitis (G00.0) • pneumonia (J14) J10.0 Influenza with pneumonia, other influenza virus identified Influenzal (broncho) pneumonia, other influenza virus identified J10.1 Influenza with other respiratory manifestations, other influenza virus identified Influenza Influenzal: • acute upper respiratory infection other influenza virus • laryngitis identified pharyngitis • pleural effusion J10.10 Influenza, flu, grippe (viral), other influenza virus identified J10.8 Influenza with other manifestations, other influenza virus identified Encephalopathy due to influenza Influenzal: other influenza virus identified gastroenteritis • myocarditis (acute) Influenza, virus not identified Includes: influenza specific virus not stated to viral influenza have been identified Excludes: *Haemophilus influenzae [H. influenzae]*: • infection NOS (A49.2) • meningitis (G00.0) • pneumonia (J14)

Influenza due to other identified influenza virus

J10

J11.0 Influenza with pneumonia, virus not identified

Influenzal (broncho) pneumonia, unspecified or specific virus not identified

J11.1 Influenza with other respiratory manifestations, virus not identified

Influenza NOS

Influenzal:

- acute upper respiratory infection
- laryngitis
- pharyngitis
- pleural effusion

unspecified or specific virus not identified

J11.10 Influenza, flu, grippe (viral), virus not identified

J11.8 Influenza with other manifestations, virus not identified

Encephalopathy due to influenza Influenzal:

gastroenteritis

- marro conditio (co

• myocarditis (acute)

unspecified or specific virus not identified

J12 Viral pneumonia, not elsewhere classified

Includes: bronchopneumonia due to viruses other than influenza viruses

Excludes: congenital rubella pneumonitis (P35.0) pneumonia:

- aspiration (due to):
 - NOS (J69.0)
 - anaesthesia during:
 - labour and delivery (O74.0)
 - pregnancy (O29.0)
 - puerperium (O89.0)
 - neonatal (P24.9)
 - solids and liquids (J69.-)
- congenital (P23.0)
- in influenza (J09, J10.0, J11.0)
- interstitial NOS (J84.90)
- lipid (J69.1)

J12.0 Adenoviral pneumonia

J12.1 Respiratory syncytial virus pneumonia

J12.2	Parainfluenza virus pneumonia
J12.8	Other viral pneumonia
J12.9	Viral pneumonia, unspecified
J13	Pneumonia due to <i>Streptococcus pneumoniae</i> Bronchopneumonia due to <i>S. pneumoniae</i>
	Excludes: congenital pneumonia due to S. pneumoniae (P23.6) pneumonia due to other streptococci (J15.3-J15.4)
J14	Pneumonia due to <i>Haemophilus influenzae</i> Bronchopneumonia due to <i>H. influenzae</i>
	Excludes: congenital pneumonia due to H. influenzae (P23.6)
J15	Bacterial pneumonia, not elsewhere classified Includes: bronchopneumonia due to bacteria other than S. pneumoniae and H. influenzae
	Excludes: chlamydial pneumonia (J16.0) congenital pneumonia (P23) Legionnaires' disease (A48.1)
J15.0	Pneumonia due to Klebsiella pneumoniae
J15.1	Pneumonia due to Pseudomonas
J15.2	Pneumonia due to staphylococcus
J15.3	Pneumonia due to streptococcus, group B
J15.4	Pneumonia due to other streptococci Excludes: pneumonia due to: • streptococcus, group B (J15.3) • Streptococcus pneumoniae (J13)

J15.5	Pneumonia due to Escherichia coli
J15.6	Pneumonia due to other aerobic Gram-negative bacteria Pneumonia due to <i>Serratia marcescens</i>
J15.7	Pneumonia due to Mycoplasma pneumoniae
J15.8	Other bacterial pneumonia
J15.9	Bacterial pneumonia, unspecified
J16	Pneumonia due to other infectious organisms, not elsewhere classified Excludes: ornithosis (A70) pneumocystosis (B59) pneumonia: NOS (J18.9) congenital (P23)
J16.0	Chlamydial pneumonia
J16.8	Pneumonia due to other specified infectious organisms
J17*	Pneumonia in diseases classified elsewhere
J17.0*	Pneumonia in bacterial diseases classified elsewhere Pneumonia (due to)(in): • actinomycosis (A42.0†) • anthrax (A22.1†) • gonorrhoea (A54.8†) • nocardiosis (A43.0†) • salmonella infection (A02.2†) • tularaemia (A21.2†) • typhoid fever (A01.0†) • whooping cough (A37†)
J17.1*	Pneumonia in viral diseases classified elsewhere Pneumonia in: • cytomegalovirus disease (B25.0†) • measles (B05.2†) • rubella (B06.8†) • varicella (B01.2†)

J17.2* Pneumonia in mycoses

Pneumonia in:

- aspergillosis (B44.0-B44.1†)
- candidiasis (B37.1†)
- coccidioidomycosis (B38.0-B38.2†)
- histoplasmosis (B39.-†)

J17.3* Pneumonia in parasitic diseases

Pneumonia in:

- ascariasis (B77.8†)
- schistosomiasis (B65.-†)
- toxoplasmosis (B58.3†)

J17.8* Pneumonia in other diseases classified elsewhere

Pneumonia (in):

- ornithosis (A70†)
- Q fever (A78†)
- rheumatic fever (I00†)
- spirochaetal, not elsewhere classified (A69.8†)

J18 Pneumonia, organism unspecified

Excludes: abscess of lung with pneumonia (J85.1) drug-induced interstitial lung disorders (J70.2-J70.4) pneumonia:

- aspiration (due to):
 - NOS (J69.0)
 - anaesthesia during:
 - labour and delivery (O74.0)
 - pregnancy (O29.0)
 - puerperium (O89.0)
 - neonatal (P24.9)
 - solids and liquids (J69.-)
- congenital (P23.9)
- interstitial NOS (J84.9)
- lipid (J69.1)

pneumonitis, due to external agents (J67-J70)

J18.0 Bronchopneumonia, unspecified

Excludes: bronchiolitis (J21.-)

J18.1 Lobar pneumonia, unspecified

J18.2 Hypostatic pneumonia, unspecified

J18.8 Other pneumonia, organism unspecified

J18.9 Pneumonia, unspecified

Other acute lower respiratory infections (J20-J22)

Excludes: chronic obstructive pulmonary disease with acute:

• exacerbation NOS (J44.1)

• lower respiratory infection (J44.0)

J20

Acute bronchitis

Includes: bronchitis:

- NOS, in those under 15 years of age
- acute and subacute (with):
 - bronchospasm
 - fibrinous
 - membranous
 - purulent
 - septic
 - tracheitis

tracheobronchitis, acute

Excludes: bronchitis:

- NOS, in those 15 years of age and above (J40)
- allergic NOS (J45.0)
- chronic:
 - NOS (J42)
 - mucopurulent (J41.1)
 - obstructive (J44.-)
 - simple (J41.0)

tracheobronchitis:

- NOS (J40)
- chronic (J42)
 - obstructive (J44.-)

J20.0	Acute bronchitis due to Mycoplasma pneumoniae
J20.1	Acute bronchitis due to Haemophilus influenzae
J20.2	Acute bronchitis due to streptococcus
J20.3	Acute bronchitis due to coxsackievirus
J20.4	Acute bronchitis due to parainfluenza virus
J20.5	Acute bronchitis due to respiratory syncytial virus
J20.6	Acute bronchitis due to rhinovirus
J20.7	Acute bronchitis due to echovirus
J20.8	Acute bronchitis due to other specified organisms
J20.9	Acute bronchitis, unspecified
J21	Acute bronchiolitis Includes: with bronchospasm
J21.0	Acute bronchiolitis due to respiratory syncytial virus
J21.8	Acute bronchiolitis due to other specified organisms
J21.9	Acute bronchiolitis, unspecified Bronchiolitis (acute)
J22	Unspecified acute lower respiratory infection Acute (lower) respiratory (tract) infection NOS
	Excludes: upper respiratory infection (acute) (J06.9)

Other diseases of upper respiratory tract (J30-J39)

J30 Vasomotor and allergic rhinitis

Includes: spasmodic rhinorrhoea

Excludes: allergic rhinitis with asthma (J45.0)

rhinitis NOS (J31.0)

J30.0 Vasomotor rhinitis

J30.1 Allergic rhinitis due to pollen

Allergy NOS due to pollen

Hay fever Pollinosis

J30.2 Other seasonal allergic rhinitis

J30.3 Other allergic rhinitis

Perennial allergic rhinitis

J30.4 Allergic rhinitis, unspecified

J31 Chronic rhinitis, nasopharyngitis and pharyngitis

J31.0 Chronic rhinitis

Ozena

Rhinitis (chronic):

- NOS
- atrophic
- granulomatous
- hypertrophic
- obstructive
- purulent
- ulcerative

Excludes: rhinitis:

- allergic (J30.1-J30.4)
- vasomotor (J30.0)

J31.1 Chronic nasopharyngitis

Excludes: nasopharyngitis, acute or NOS (J00)

J31.2 Chronic pharyngitis

Chronic sore throat Pharyngitis (chronic):

- atrophic
- granular
- hypertrophic

Excludes: pharyngitis, acute or NOS (J02.9)

J32 Chronic sinusitis

Includes: abscess

empyema infection suppuration (chronic) of sinus (accessory)(nasal)

Use additional code (B95-B97), if desired, to identify infectious agent.

Excludes: acute sinusitis (J01.-)

J32.0 Chronic maxillary sinusitis

Antritis (chronic)

Maxillary sinusitis NOS

J32.1 Chronic frontal sinusitis

Frontal sinusitis NOS

J32.2 Chronic ethmoidal sinusitis

Ethmoidal sinusitis NOS

J32.3 Chronic sphenoidal sinusitis

Sphenoidal sinusitis NOS

J32.4 Chronic pansinusitis

Pansinusitis NOS

J32.8 Other chronic sinusitis

Sinusitis (chronic) involving more than one sinus but not pansinusitis

J32.9	Chronic sinusitis, unspecified Sinusitis (chronic) NOS
J33	Nasal polyp Excludes: adenomatous polyps (D14.0)
J33.0	Polyp of nasal cavity Polyp: • choanal • nasopharyngeal
J33.1	Polypoid sinus degeneration Woakes' syndrome or ethmoiditis
J33.8	Other polyp of sinus Polyp of sinus: accessory ethmoidal maxillary sphenoidal
J33.9	Nasal polyp, unspecified
J34	Other disorders of nose and nasal sinuses Excludes: varicose ulcer of nasal septum (I86.8)
J34.0	Abscess, furuncle and carbuncle of nose Cellulitis Necrosis Ulceration Of nose (septum)
J34.1	Cyst and mucocele of nose and nasal sinus
J34.2	Deviated nasal septum Deflection or deviation of septum (nasal)(acquired)
J34.3	Hypertrophy of nasal turbinates
J34.8	Other specified disorders of nose and nasal sinuses Perforation of nasal septum NOS Rhinolith

J35	Chronic diseases of tonsils and adenoids
J35.0	Chronic tonsillitis Excludes: tonsillitis: • NOS (J03.9) • acute (J03)
J35.1	Hypertrophy of tonsils Enlargement of tonsils
J35.2	Hypertrophy of adenoids Enlargement of adenoids
J35.3	Hypertrophy of tonsils with hypertrophy of adenoids
J35.8	Other chronic diseases of tonsils and adenoids Adenoid vegetations Amygdalolith Cicatrix of tonsil (and adenoid) Tonsillar tag Ulcer of tonsil
J35.9	Chronic disease of tonsils and adenoids, unspecified Disease (chronic) of tonsils and adenoids NOS
J36	Peritonsillar abscess Abscess of tonsil Peritonsillar cellulitis Quinsy Use additional code (B95-B97), if desired, to identify infectious agent.
	Excludes: retropharyngeal abscess (J39.0) tonsillitis:

• NOS (J03.9) • acute (J03.-) • chronic (J35.0)

X-17

J37

Chronic laryngitis and laryngotracheitis

Use additional code (B95-B97), if desired, to identify infectious agent.

J37.0 Chronic laryngitis

Laryngitis:

- catarrhal
- hypertrophic
- sicca

Excludes:

laryngitis:

- NOS (J04.0)
- acute (J04.0)
- obstructive (acute) (J05.0)

J37.1 Chronic laryngotracheitis

Laryngitis, chronic, with tracheitis (chronic)

Tracheitis, chronic, with laryngitis

Excludes:

laryngotracheitis:

- NOS (J04.2)
- acute (J04.2)

tracheitis:

- NOS (J04.1)
- acute (J04.1)
- chronic (J42)

J38

Diseases of vocal cords and larynx, not elsewhere classified

Excludes:

- laryngitis:
 obstructive (acute) (J05.0)
- ulcerative (J04.0)

postprocedural subglottic stenosis (J95.5)

stridor

- congenital laryngeal NOS (P28.8)
- NOS (R06.1)

J38.0

Paralysis of vocal cords and larynx

Laryngoplegia

Paralysis of glottis

J38.1 Polyp of vocal cord and larynx

Excludes: adenomatous polyps (D14.1)

J38.2 Nodules of vocal cords

Chorditis (fibrinous)(nodosa)(tuberosa)

Singer's nodes

Teacher's nodes

J38.3 Other diseases of vocal cords

Abscess
Cellulitis
Granuloma
Leukokeratosis
Leukoplakia

of vocal cord(s)

J38.4 Oedema of larynx

Oedema (of):

- glottis
- subglottic
- supraglottic

Excludes: laryngitis:

- acute obstructive [croup] (J05.0)
- oedematous (J04.0)

J38.5 Laryngeal spasm

Laryngismus (stridulus)

J38.6 Stenosis of larynx

J38.7 Other diseases of larynx

Abscess
Cellulitis
Disease NOS
Necrosis
Pachyderma
Perichondritis
Ulcer

J39	Other diseases of upper respiratory tract Excludes: acute respiratory infection NOS (J22) • upper (J06.9) upper respiratory inflammation due to chemicals, gases, fumes or vapours (J68.2)
J39.0	Retropharyngeal and parapharyngeal abscess Peripharyngeal abscess
	Excludes: peritonsillar abscess (J36)
J39.1	Other abscess of pharynx Cellulitis of pharynx Nasopharyngeal abscess
J39.2	Other diseases of pharynx Cyst Oedema of pharynx or nasopharynx
	Excludes: pharyngitis:chronic (J31.2)ulcerative (J02.9)
J39.3	Upper respiratory tract hypersensitivity reaction, site unspecified
J39.8	Other specified diseases of upper respiratory tract
J39.9	Disease of upper respiratory tract, unspecified

Chronic lower respiratory diseases (J40-J47)

Excludes: cystic fibrosis (E84.-)

J40

Bronchitis, not specified as acute or chronic

Note: Bronchitis not specified as acute or chronic in those under 15 years of

age can be assumed to be of acute nature and should be classified to

J20.-.

Bronchitis:

- NOS
- catarrhal
- with tracheitis NOS

Tracheobronchitis NOS

Excludes: bronchitis:

• allergic NOS (J45.0)

• asthmatic NOS (J45.9)

• chemical (acute) (J68.0)

J41

Simple and mucopurulent chronic bronchitis

Excludes: chronic bronchitis:

- NOS (J42)
- obstructive (J44.-)
- J41.0 Simple chronic bronchitis
- J41.1 Mucopurulent chronic bronchitis
- J41.8 Mixed simple and mucopurulent chronic bronchitis

J42

Unspecified chronic bronchitis

Chronic:

- bronchitis NOS
- tracheitis
- tracheobronchitis

Excludes: chronic:

- asthmatic bronchitis (J44.-)
- bronchitis:
 - simple and mucopurulent (J41.-)
 - with airways obstruction (J44.-)
- emphysematous bronchitis (J44.-)
- obstructive pulmonary disease NOS (J44.9)

J43

Emphysema

Excludes: e

- emphysema:compensatory (J98.3)
- due to inhalation of chemicals, gases, fumes or vapours (J68.4)
- interstitial (J98.2)
 - neonatal (P25.0)
- mediastinal (J98.2)
- surgical (subcutaneous) (T81.8)
- traumatic subcutaneous (T79.7)
- with chronic (obstructive) bronchitis (J44.-) emphysematous (obstructive) bronchitis (J44.-)

J43.0 MacLeod's syndrome

Unilateral:

- emphysema
- transparency of lung

J43.1 Panlobular emphysema

Panacinar emphysema

J43.2 Centrilobular emphysema

J43.8 Other emphysema

J43.9 Emphysema, unspecified

Emphysema (lung)(pulmonary):

- NOS
- bullous
- vesicular

Emphysematous bleb

J44 Other chronic obstructive pulmonary disease

Includes: chronic:

- bronchitis:
 - asthmatic (obstructive)
 - emphysematous
 - with:
 - airways obstruction
 - emphysema
- obstructive:
 - asthma
 - bronchitis
 - tracheobronchitis

Excludes: asthma (J45.-)

asthmatic bronchitis NOS (J45.9)

bronchiectasis (J47)

chronic:

- bronchitis:
 - NOS (J42)
 - simple and mucopurulent (J41.-)
- tracheitis (J42)
- tracheobronchitis (J42)

emphysema (J43.-)

lung diseases due to external agents (J60-J70)

- J44.0 Chronic obstructive pulmonary disease with acute lower respiratory infection *Excludes:* with influenza (J09-J11)
- J44.1 Chronic obstructive pulmonary disease with acute exacerbation, unspecified

J44.8 Other specified chronic obstructive pulmonary disease

Chronic bronchitis:

- asthmatic (obstructive) NOS
- emphysematous NOS
- obstructive NOS

Excludes: with acute lower respiratory infection (J44.0) with acute exacerbation (J44.1)

J44.9 Chronic obstructive pulmonary disease, unspecified

Chronic obstructive:

- airway disease NOS
- lung disease NOS

J45 Asthma

Excludes: acute severe asthma (J46)

chronic asthmatic (obstructive) bronchitis (J44.-)

chronic obstructive asthma (J44.-)

eosinophilic asthma (J82)

lung diseases due to external agents (J60-J70)

status asthmaticus (J46)

J45.0 Predominantly allergic asthma

Allergic:

- bronchitis NOS
- rhinitis with asthma

Atopic asthma

Extrinsic allergic asthma Hay fever with asthma

J45.1 Nonallergic asthma

Idiosyncratic asthma

Intrinsic nonallergic asthma

J45.8 Mixed asthma

Combination of conditions listed in J45.0 and J45.1

J45.9 Asthma, unspecified

Asthmatic bronchitis NOS

Late-onset asthma

J46 Status asthmaticus

Acute severe asthma

J47 Bronchiectasis

Bronchiolectasis

Excludes: congenital bronchiectasis (Q33.4)

tuberculous bronchiectasis (current disease) (A15-A16)

Lung diseases due to external agents (J60-J70)

Excludes: asthma classified to J45.-

J60 Coalworker's pneumoconiosis

Anthracosilicosis

Anthracosis

Coalworker's lung

Excludes: with tuberculosis in A15-A16 (J65)

J61 Pneumoconiosis due to asbestos and other mineral fibres

Asbestosis

Excludes: pleural plaque with asbestosis (J92.0)

with tuberculosis in A15-A16 (J65)

Pneumoconiosis due to dust containing silica

Includes: silicotic fibrosis (massive) of lung

Excludes: pneumoconiosis with tuberculosis in A15-A16 (J65)

J62.0 Pneumoconiosis due to talc dust

J62.8 Pneumoconiosis due to other dust containing silica

Silicosis NOS

J63 Pneumoconiosis due to other inorganic dusts

Excludes: with tuberculosis in A15-A16 (J65)

J63.0	Aluminosis (of lung)
J63.1	Bauxite fibrosis (of lung)
J63.2	Berylliosis
J63.3	Graphite fibrosis (of lung)
J63.4	Siderosis
J63.5	Stannosis
J63.8	Pneumoconiosis due to other specified inorganic dusts
J64	Unspecified pneumoconiosis Excludes: with tuberculosis in A15-A16 (J65)
J65	Pneumoconiosis associated with tuberculosis Any condition in J60-J64 with tuberculosis, any type in A15-A16
J66	Airway disease due to specific organic dust Excludes: bagassosis (J67.1) farmer's lung (J67.0) hypersensitivity pneumonitis due to organic dust (J67) reactive airways dysfunction syndrome (J68.3)
J66.0	Byssinosis Airway disease due to cotton dust
J66.1	Flax-dresser's disease
J66.2	Cannabinosis
J66.8	Airway disease due to other specific organic dusts

J67 Hypersensitivity pneumonitis due to organic dust

Includes: allergic alveolitis and pneumonitis due to inhaled organic

dust and particles of fungal, actinomycetic or other origin

Excludes: pneumonitis due to inhalation of chemicals, gases, fumes or vapours

(J68.0)

J67.0 Farmer's lung

Harvester's lung Haymaker's lung Mouldy hay disease

J67.1 Bagassosis

Bagasse:

- disease
- pneumonitis

J67.2 Bird fancier's lung

Budgerigar fancier's disease or lung Pigeon fancier's disease or lung

J67.3 Suberosis

Corkhandler's disease or lung Corkworker's disease or lung

J67.4 Maltworker's lung

Alveolitis due to Aspergillus clavatus

J67.5 Mushroom-worker's lung

J67.6 Maple-bark-stripper's lung

Alveolitis due to Cryptostroma corticale

Cryptostromosis

J67.7 Air-conditioner and humidifier lung

Allergic alveolitis due to fungi, thermophilic actinomycetes and other organisms growing in ventilation [air-conditioning] systems

J67.8	Hypersensitivity pneumonitis due to other organic dusts
	Cheese-washer's lung
	Coffee-worker's lung
	Fishmeal-worker's lung Furrier's lung
	Sequoiosis
	Sequolosis
J67.9	Hypersensitivity pneumonitis due to unspecified organic dust
	Allergic alveolitis (extrinsic) NOS
	Hypersensitivity pneumonitis NOS
J68	Respiratory conditions due to inhalation of chemicals, gases, fumes and vapours
300	Use additional external cause code (Chapter XX), if desired, to identify cause.
J68.0	Bronchitis and pneumonitis due to chemicals, gases, fumes and vapours
•••••	Chemical bronchitis (acute)
J68.1	Pulmonary oedema due to chemicals, gases, fumes and vapours
	Chemical pulmonary oedema (acute)
J68.2	Upper respiratory inflammation due to chemicals, gases, fumes and vapours,
	not elsewhere classified
J68.3	Other acute and subacute respiratory conditions due to chemicals, gases, fumes
	and vapours
	Reactive airways dysfunction syndrome
J68.4	Chronic respiratory conditions due to chemicals, gases, fumes and vapours
	Emphysema (diffuse)(chronic)
	Obliterative bronchiolitis due to innatation of
	(chronic)(subacute) chemicals, gases
	Pulmonary fibrosis(chronic) fumes and vapours
J68.8	Other respiratory conditions due to chemicals, gases, fumes and vapours
J68.9	Unspecified respiratory condition due to chemicals, gases, fumes and vapours

Pneumonitis due to solids and liquids
Use additional external cause code (Chapter XX), if desired, to identify cause.
Excludes: neonatal aspiration syndromes (P24)
Pneumonitis due to food and vomit
Aspiration pneumonia (due to):
• NOS
• food (regurgitated)
• gastric secretions
• milk
• vomit
Excludes: Mendelson's syndrome (J95.4)
Pneumonitis due to oils and essences
Lipid pneumonia
Pneumonitis due to other solids and liquids
Pneumonitis due to aspiration of blood
Respiratory conditions due to other external agents
Use additional external cause code (Chapter XX), if desired, to identify cause.
Acute pulmonary manifestations due to radiation
Radiation pneumonitis
Chronic and other pulmonary manifestations due to radiation
Fibrosis of lung following radiation
Acute drug-induced interstitial lung disorders
Chronic drug-induced interstitial lung disorders
Drug-induced interstitial lung disorders, unspecified
Respiratory conditions due to other specified external agents
Respiratory conditions due to unspecified external agent

Other respiratory diseases principally affecting the interstitium (J80-J84)

J80 Adult respiratory distress syndrome

Adult hyaline membrane disease

J81 Pulmonary oedema

Acute oedema of lung Pulmonary congestion (passive)

Excludes: hypostatic pneumonia (J18.2)

pulmonary oedema:

• chemical (acute) (J68.1)

• due to external agents (J60-J70)

• with mention of heart disease NOS or heart failure (I50.1)

Pulmonary eosinophilia, not elsewhere classified

Eosinophilic asthma Löffler's pneumonia

Tropical (pulmonary) eosinophilia NOS

Excludes: due to:

• aspergillosis (B44.-)

• drugs (J70.2-J70.4)

• specified parasitic infection (B50-B83)

• systemic connective tissue disorders (M30-M36)

J84 Other interstitial pulmonary diseases

Excludes: drug-induced interstitial lung disorders (J70.2-J70.4)

interstitial emphysema (J98.2)

lung diseases due to external agents (J60-J70)

lymphoid interstitial pneumonitis resulting from human

immunodeficiency virus [HIV] disease (B22.1)

J84.0 Alveolar and parietoalveolar conditions

Alveolar proteinosis

Pulmonary alveolar microlithiasis

J82

J84.1 Other interstitial pulmonary diseases with fibrosis

Diffuse pulmonary fibrosis Fibrosing alveolitis (cryptogenic) Hamman-Rich syndrome Idiopathic pulmonary fibrosis

Excludes: pulmonary fibrosis (chronic):

- due to inhalation of chemicals, gases, fumes or vapours (J68.4)
- following radiation (J70.1)

J84.10 Chronic pneumonia, not elsewhere classified

J84.8 Other specified interstitial pulmonary diseases

J84.9 Interstitial pulmonary disease, unspecified

J84.90 Interstitial pneumonia, not elsewhere classified

Suppurative and necrotic conditions of lower respiratory tract (J85-J86)

J85	Abscess of lung and mediastinum
J85.0	Gangrene and necrosis of lung
J85.1	Abscess of lung with pneumonia Excludes: with pneumonia due to specified organism (J09-J16)
J85.2	Abscess of lung without pneumonia Abscess of lung NOS
J85.3	Abscess of mediastinum

J86 Pyothorax

Includes: abscess of:

pleurathoraxempyema

pyopneumothorax

Use additional code (B95-B97), if desired, to identify infectious agent.

Excludes: due to tuberculosis (A15-A16)

J86.0 Pyothorax with fistula

J86.9 Pyothorax without fistula

Other diseases of pleura (J90-J94)

J90

Pleural effusion, not elsewhere classified

Pleurisy with effusion

Excludes: chylous (pleural) effusion (J94.0)

pleurisy NOS (R09.1) tuberculous (A15-A16)

J91* Pleural effusion in conditions classified elsewhere

J92 Pleural plaque

Includes: pleural thickening

J92.0 Pleural plaque with presence of asbestos

J92.9 Pleural plaque without asbestos

Pleural plaque NOS

Pneumothorax
Excludes: pneumothorax:
 congenital or perinatal (P25.1)
• traumatic (S27.0)
• tuberculous (current disease) (A15-A16)
pyopneumothorax (J86)
Spontaneous tension pneumothorax
Other spontaneous pneumothorax
Other pneumothorax
Pneumothorax, unspecified
Other pleural conditions
Excludes: pleurisy: NOS (R09.1)
traumatic:
 haemopneumothorax (S27.2)
• haemothorax (S27.1)
tuberculous pleural conditions (current disease) (A15-A16)
Chylous effusion
Chyliform effusion
Fibrothorax
Haemothorax
Haemopneumothorax
Other specified pleural conditions
Hydrothorax
Pleural condition, unspecified

Other diseases of the respiratory system (J95-J99)

J95	Postprocedural respiratory disorders, not elsewhere classified Excludes: emphysema (subcutaneous) resulting from a procedure (T81.8) pulmonary manifestations due to radiation (J70.0-J70.1)
J95.0	Tracheostomy malfunction Haemorrhage from tracheostomy stoma
	Obstruction of tracheostomy airway
	Sepsis of tracheostomy stoma
	Tracheo-oesophageal fistula following tracheostomy
J95.1	Acute pulmonary insufficiency following thoracic surgery
J95.2	Acute pulmonary insufficiency following nonthoracic surgery
J95.3	Chronic pulmonary insufficiency following surgery
J95.4	Mendelson's syndrome
	Excludes: complicating:
	• labour and delivery (O74.0)
	• pregnancy (O29.0)
	• puerperium (O89.0)
J95.5	Postprocedural subglottic stenosis
J95.8	Other postprocedural respiratory disorders
J95.9	Postprocedural respiratory disorder, unspecified

J96

Respiratory failure, not elsewhere classified

Excludes: cardiorespiratory failure (R09.2)

postprocedural respiratory failure (J95.-)

respiratory:

• arrest (R09.2)

• distress:

• syndrome of adult (J80)

• in newborn (P22.-)

J96.0 Acute respiratory failure

J96.1 Chronic respiratory failure

J96.9 Respiratory failure, unspecified

J98 Other respiratory disorders

Includes: 5TH DIGIT TO IDENTIFY LUNG DISEASE NOS

Excludes: apnoea:

• NOS (R06.8)

• newborn (P28.4)

• sleep (G47.3)

• newborn (P28.3)

J98.0 Diseases of bronchus, not elsewhere classified

Broncholithiasis

Calcification

Stenosis

of bronchus

Ulcer

Tracheobronchial:

- collapse
- dyskinesia

J98.1 **Pulmonary collapse**

Atelectasis

Collapse of lung

atelectasis (of): Excludes:

• newborn (P28.0-P28.1)

• tuberculous (current disease) (A15-A16)

J98.2 Interstitial emphysema

Mediastinal emphysema

Excludes: emphysema:

• NOS (J43.9)

• in fetus and newborn (P25.0)

• surgical (subcutaneous) (T81.8)

• traumatic subcutaneous (T79.7)

J98.3 Compensatory emphysema

J98.4 Other disorders of lung

Calcification of lung

Cystic lung disease (acquired)

Lung disease NOS

Pulmolithiasis

J98.40 Lung disease NOS

J98.5 Diseases of mediastinum, not elsewhere classified

Fibrosis

Hernia

of mediastinum

Retraction

Mediastinitis

Excludes: abscess of mediastinum (J85.3)

J98.6 Disorders of diaphragm

Diaphragmatitis Paralysis of diaphragm Relaxation of diaphragm

Excludes: congenital malformation of diaphragm NEC (Q79.1)

diaphragmatic hernia (K44.-)

• congenital (Q79.0)

J98.8 Other specified respiratory disorders

J98.9 Respiratory disorder, unspecified

Respiratory disease (chronic) NOS

J99* Respiratory disorders in diseases classified elsewhere

J99.0* Rheumatoid lung disease (M05.1†)

J99.1* Respiratory disorders in other diffuse connective tissue disorders

Respiratory disorders in:

- dermatomyositis (M33.0-M33.1†)
- polymyositis (M33.2†)
- sicca syndrome [Sjögren] (M35.0†)
- systemic:
 - lupus erythematosus (M32.1†)
 - sclerosis (M34.8†)
- Wegener's granulomatosis (M31.3†)

J99.8* Respiratory disorders in other diseases classified elsewhere

Respiratory disorders in:

- amoebiasis (A06.5†)
- ankylosing spondylitis (M45†)
- cryoglobulinaemia (D89.1†)
- sporotrichosis (B42.0†)
- syphilis (A52.7†)

Diseases of the digestive system (K00-K93)

Excludes: certain conditions originating in the perinatal period (P00-P96)

certain infectious and parasitic diseases (A00-B99)

complications of pregnancy, childbirth and the puerperium (O00-O99)

congenital malformations, deformations and chromosomal abnormalities (Q00-Q99)

endocrine, nutritional and metabolic diseases (E00-E90)

injury, poisoning and certain other consequences of external causes (S00-T98)

neoplasms (C00-D48)

symptoms, signs and abnormal clinical and laboratory findings, not elsewhere

classified (R00-R99)

This chapter contains the following blocks:

K00-K14	Diseases of oral cavity, salivary glands and jaws
K20-K31	Diseases of oesophagus, stomach and duodenum
K35-K38	Diseases of appendix
K40-K46	Hernia
K50-K52	Noninfective enteritis and colitis
K55-K63	Other diseases of intestines
K65-K67	Diseases of peritoneum
K70-K77	Diseases of liver
K80-K87	Disorders of gallbladder, biliary tract and pancreas
K90-K93	Other diseases of the digestive system

Asterisk categories for this chapter are provided as follows:

K23*	Disorders of oesophagus in diseases classified elsewhere
K67*	Disorders of peritoneum in infectious diseases classified elsewhere
K77*	Liver disorders in diseases classified elsewhere
K87*	Disorders of gallbladder, biliary tract and pancreas in diseases classified elsewhere
K93*	Disorders of other digestive organs in diseases classified elsewhere

Diseases of oral cavity, salivary glands and jaws (K00-K14)

K00

Disorders of tooth development and eruption

Excludes: embedded and impacted teeth (K01.-)

K00.0 Anodontia

Hypodontia Oligodontia

K00.1 Supernumerary teeth

Distomolar Fourth molar Mesiodens Paramolar

Supplementary teeth

K00.2 Abnormalities of size and form of teeth

Concrescence
Fusion
Gemination

of teeth

Dens:

- evaginatus
- in dente
- invaginatus

Enamel pearls

Macrodontia

Microdontia

Peg-shaped [conical] teeth

Taurodontism

Tuberculum paramolare

Excludes: tuberculum Carabelli, which is regarded as a normal variation and

should not be coded

K00.3 Mottled teeth

Dental fluorosis

Mottling of enamel

Nonfluoride enamel opacities

Excludes: deposits [accretions] on teeth (K03.6)

K00.4 Disturbances in tooth formation

Aplasia and hypoplasia of cementum

Dilaceration of tooth

Enamel hypoplasia (neonatal)(postnatal)(prenatal)

Regional odontodysplasia

Turner's tooth

Excludes: Hutchinson's teeth and mulberry molars in congenital syphilis (A50.5)

mottled teeth (K00.3)

K00.5 Hereditary disturbances in tooth structure, not elsewhere classified

Amelogenesis

Dentinogenesis > imperfecta

Odontogenesis

Dentinal dysplasia

Dentinal dysplasia

Shell teeth

K00.6 Disturbances in tooth eruption

Dentia praecox

Natal tooth

Premature:

- eruption of tooth
- shedding of primary [deciduous] tooth

Retained [persistent] primary tooth

K00.7 Teething syndrome

K00.8 Other disorders of tooth development

Colour changes during tooth formation

Intrinsic staining of teeth NOS

K00.9 Disorder of tooth development, unspecified

Disorder of odontogenesis NOS

INTERNATIONAL CLASSIFICATION OF DISEASES

Embedded and impacted teeth **K01**

> Excludes: embedded and impacted teeth with abnormal position of such teeth or

adjacent teeth (K07.3)

K01.0 **Embedded teeth**

> An embedded tooth is a tooth that has failed to erupt without obstruction by another tooth.

K01.1 Impacted teeth

> An impacted tooth is a tooth that has failed to erupt because of obstruction by another tooth.

Dental caries K02

K02.0 Caries limited to enamel

White spot lesions [initial caries]

K02.1 **Caries of dentine**

K02.2 **Caries of cementum**

K02.3 **Arrested dental caries**

K02.4 **Odontoclasia**

> Infantile melanodontia Melanodontoclasia

K02.8 Other dental caries

K02.9 Dental caries, unspecified

K03 Other diseases of hard tissues of teeth

> Excludes: bruxism (F45.8)

> > dental caries (K02.-)

teeth-grinding NOS (F45.8)

Excessive attrition of teeth K03.0

Wear:

approximal

occlusal

of teeth

K03.1 Abrasion of teeth

Abrasion:

- dentifricehabitual
- occupational

ritual

traditional

Wedge defect NOS

of teeth

K03.2 Erosion of teeth

Erosion of teeth:

- NOS
- due to:
 - diet
 - drugs and medicaments
 - persistent vomiting
- idiopathic
- occupational

K03.3 Pathological resorption of teeth

Internal granuloma of pulp Resorption of teeth (external)

K03.4 Hypercementosis

Cementation hyperplasia

K03.5 Ankylosis of teeth

K03.6 Deposits [accretions] on teeth

Dental calculus:

- subgingival
- supragingival

Deposits [accretions] on teeth:

- betel
- black
- green
- materia alba
- orange
- tobacco

Staining of teeth:

- NOS
- extrinsic NOS

K03.7 Posteruptive colour changes of dental hard tissues

Excludes: deposits [accretions] on teeth (K03.6)

K03.8 Other specified diseases of hard tissues of teeth

Irradiated enamel Sensitive dentine

Use additional external cause code (Chapter XX), if desired, to identify radiation, if radiation-induced.

K03.9 Disease of hard tissues of teeth, unspecified

K04 Diseases of pulp and periapical tissues

K04.0 Pulpitis

Pulpal:

- abscess
- polyp

Pulpitis:

- acute
- chronic (hyperplastic)(ulcerative)
- suppurative

K04.1 Necrosis of pulp

Pulpal gangrene

K04.2 Pulp degeneration

Denticles

Pulpal:

- calcifications
- stones

K04.3 Abnormal hard tissue formation in pulp

Secondary or irregular dentine

K04.4 Acute apical periodontitis of pulpal origin

Acute apical periodontitis NOS

K04.5 Chronic apical periodontitis

Apical or periapical granuloma Apical periodontitis NOS

K04.6 Periapical abscess with sinus

Dental Dentoalveolar abscess with sinus

K04.7 Periapical abscess without sinus

Dental
Dentoalveolar
Periapical abscess NOS

K04.8 Radicular cyst

Cyst:

- apical (periodontal)
- periapical
- residual radicular

Excludes: lateral periodontal cyst (K09.0)

K04.9 Other and unspecified diseases of pulp and periapical tissues

INTERNATIONAL CLASSIFICATION OF DISEASES

K05 Gingivitis and periodontal diseases

K05.0 Acute gingivitis

Excludes: acute necrotizing ulcerative gingivitis (A69.1)

herpesviral [herpes simplex] gingivostomatitis (B00.2)

K05.1 Chronic gingivitis

Gingivitis (chronic):

- NOS
- desquamative
- hyperplastic
- simple marginal
- ulcerative

K05.2 Acute periodontitis

Acute pericoronitis Parodontal abscess Periodontal abscess

Excludes: acute apical periodontitis (K04.4)

periapical abscess (K04.7)

• with sinus (K04.6)

K05.3 Chronic periodontitis

Chronic pericoronitis

Periodontitis:

- NOS
- complex
- simplex

K05.4 Periodontosis

Juvenile periodontosis

K05.5 Other periodontal diseases

K05.6 Periodontal disease, unspecified

K06

Other disorders of gingiva and edentulous alveolar ridge

Excludes: atrophy of edentulous alveolar ridge (K08.2)

- gingivitis:
- NOS (K05.1)
- acute (K05.0)
- chronic (K05.1)

K06.0 Gingival recession

Gingival recession (generalized)(localized)(postinfective)(post-operative)

K06.1 Gingival enlargement

Gingival fibromatosis

K06.2 Gingival and edentulous alveolar ridge lesions associated with trauma

Irritative hyperplasia of edentulous ridge [denture hyperplasia]

Use additional external cause code (Chapter XX), if desired, to identify cause.

K06.8 Other specified disorders of gingiva and edentulous alveolar ridge

Fibrous epulis

Flabby ridge

Giant cell epulis

Peripheral giant cell granuloma

Pyogenic granuloma of gingiva

K06.9 Disorder of gingiva and edentulous alveolar ridge, unspecified

K07

Dentofacial anomalies [including malocclusion]

Excludes: hemifacial atrophy or hypertrophy (Q67.4)

unilateral condylar hyperplasia or hypoplasia (K10.8)

K07.0 Major anomalies of jaw size

Hyperplasia, hypoplasia:

- mandibular
- maxillary

Macrognathism (mandibular)(maxillary)

Micrognathism (mandibular)(maxillary)

Excludes: acromegaly (E22.0)

Robin's syndrome (Q87.0)

K07.1 Anomalies of jaw-cranial base relationship

Asymmetry of jaw

Prognathism (mandibular)(maxillary)

Retrognathism (mandibular)(maxillary)

K07.2 Anomalies of dental arch relationship

Crossbite (anterior)(posterior)

Disto-occlusion

Mesio-occlusion

Midline deviation of dental arch

Openbite (anterior)(posterior)

Overbite (excessive):

- deep
- horizontal
- vertical

Overiet

Posterior lingual occlusion of mandibular teeth

K07.3 Anomalies of tooth position

Crowding

Diastema

Displacement

Rotation

Spacing, abnormal

Transposition

Impacted or embedded teeth with abnormal position of such teeth or adjacent teeth

Excludes: embedded and impacted teeth without abnormal position (K01.-)

of tooth or teeth

K07.4 Malocclusion, unspecified

K07.5 Dentofacial functional abnormalities

Abnormal jaw closure

Malocclusion due to:

- abnormal swallowing
- mouth breathing
- tongue, lip or finger habits

Excludes: bruxism (F45.8)

teeth-grinding NOS (F45.8)

K07.6	Temporomandibular joint disorders Costen's complex or syndrome Derangement of temporomandibular joint Snapping jaw Temporomandibular joint-pain-dysfunction syndrome Excludes: current temporomandibular joint:
	e current temporomandibular joint:dislocation (S03.0)strain (S03.4)
K07.8	Other dentofacial anomalies
K07.9	Dentofacial anomaly, unspecified
K08	Other disorders of teeth and supporting structures
K08.0	Exfoliation of teeth due to systemic causes
K08.1	Loss of teeth due to accident, extraction or local periodontal disease
K08.2	Atrophy of edentulous alveolar ridge
K08.3	Retained dental root
K08.8	Other specified disorders of teeth and supporting structures Enlargement of alveolar ridge NOS Irregular alveolar process Toothache NOS
K08.9	Disorder of teeth and supporting structures, unspecified

K07.6

K09

Cysts of oral region, not elsewhere classified

Includes: lesions showing histological features both of aneurysmal cyst and of

another fibro-osseous lesion

Excludes: radicular cyst (K04.8)

K09.0 Developmental odontogenic cysts

Cyst:

- dentigerous
- eruption
- follicular
- gingival
- lateral periodontal
- primordial

Keratocyst

K09.1 Developmental (nonodontogenic) cysts of oral region

Cyst (of):

- globulomaxillary
- incisive canal
- median palatal
- nasopalatine
- palatine papilla

K09.2 Other cysts of jaw

Cyst of jaw:

- NOS
- aneurysmal
- haemorrhagic
- traumatic

Excludes: latent bone cyst of jaw (K10.0)

Stafne's cyst (K10.0)

K09.8 Other cysts of oral region, not elsewhere classified

Dermoid cyst
Epidermoid cyst
Lymphoepithelial cyst
Epstein's pearl
Nasoalveolar cyst
Nasolabial cyst

K09.9 Cyst of oral region, unspecified

K10 Other diseases of jaws

K10.0 Developmental disorders of jaws

Latent bone cyst of jaw

Stafne's cyst

Torus:

- mandibularis
- palatinus

K10.1 Giant cell granuloma, central

Giant cell granuloma NOS

Excludes: peripheral giant cell granuloma (K06.8)

K10.2 Inflammatory conditions of jaws

Osteitis
Osteomyelitis (neonatal)
Osteoradionecrosis
Periostitis
Sequestrum of jaw bone

of jaw (acute)(chronic)
(suppurative)

Use additional external cause code (Chapter XX), if desired, to identify radiation, if radiation-induced.

K10.3 Alveolitis of jaws

Alveolar osteitis

Dry socket

K10.8 Other specified diseases of jaws Cherubism **Exostosis** of jaw Fibrous dysplasia Unilateral condylar: • hyperplasia • hypoplasia K10.9 Disease of jaws, unspecified Diseases of salivary glands K11 K11.0 Atrophy of salivary gland K11.1 Hypertrophy of salivary gland K11.2 **Sialoadenitis** Excludes: epidemic parotitis (B26.-) uveoparotid fever [Heerfordt] (D86.8) K11.3 Abscess of salivary gland K11.4 Fistula of salivary gland **Excludes:** congenital fistula of salivary gland (Q38.4) K11.5 **Sialolithiasis** Calculus ├ of salivary gland or duct Stone K11.6 Mucocele of salivary gland Mucous: extravasation cyst of salivary gland • retention cyst Ranula

K11.7 Disturbances of salivary secretion

Hypoptyalism Ptyalism Xerostomia

Excludes: dry mouth NOS (R68.2)

K11.8 Other diseases of salivary glands

Benign lymphoepithelial lesion of salivary gland

Mikulicz' disease

Necrotizing sialometaplasia

Sialectasia

Stenosis
Stricture

of salivary duct

Excludes: sicca syndrome [Sjögren] (M35.0)

K11.9 Disease of salivary gland, unspecified

Sialoadenopathy NOS

K12 Stomatitis and related lesions

Excludes: cancrum oris (A69.0)

cheilitis (K13.0)

gangrenous stomatitis (A69.0)

herpesviral [herpes simplex] gingivostomatitis (B00.2)

noma (A69.0)

K12.0 Recurrent oral aphthae

Aphthous stomatitis (major)(minor)

Bednar's aphthae

Periadenitis mucosa necrotica recurrens

Recurrent aphthous ulcer Stomatitis herpetiformis

K12.1 Other forms of stomatitis

Stomatitis:

- NOS
- denture
- ulcerative
- vesicular

K12.2 Cellulitis and abscess of mouth

Cellulitis of mouth (floor) Submandibular abscess

Excludes: abscess (of):

• periapical (K04.6-K04.7)

• periodontal (K05.2)

• peritonsillar (J36)

• salivary gland (K11.3)

• tongue (K14.0)

Other diseases of lip and oral mucosa

Includes: epithelial disturbances of tongue

Excludes: certain disorders of gingiva and edentulous alveolar ridge (K05-K06)

cysts of oral region (K09.-) diseases of tongue (K14.-)

stomatitis and related lesions (K12.-)

K13.0 Diseases of lips

Cheilitis:

- NOS
- angular
- exfoliative
- glandular

Cheilodynia

Cheilosis

Perlèche NEC

Excludes: ariboflavinosis (E53.0)

cheilitis due to radiation-related disorders (L55-L59)

perlèche due to:

- candidiasis (B37.8)
- riboflavin deficiency (E53.0)

K13.1 Cheek and lip biting

K13.2 Leukoplakia and other disturbances of oral epithelium, including tongue Erythroplakia of oral epithelium, Leukoedema including tongue Leukokeratosis nicotina palati Smoker's palate Excludes: hairy leukoplakia (K13.3) K13.3 Hairy leukoplakia K13.4 Granuloma and granuloma-like lesions of oral mucosa Eosinophilic granuloma Granuloma pyogenicum of oral mucosa Verrucous xanthoma K13.5 Oral submucous fibrosis Submucous fibrosis of tongue K13.6 Irritative hyperplasia of oral mucosa Excludes: irritative hyperplasia of edentulous ridge [denture hyperplasia] (K06.2) K13.7 Other and unspecified lesions of oral mucosa Focal oral mucinosis **Diseases of tongue** Excludes: erythroplakia focalepithelial hyperplasia of tongue (K13.2) leukoedema leukoplakia hairy leukoplakia (K13.3) macroglossia (congenital) (Q38.2) submucous fibrosis of tongue (K13.5) K14.0 Glossitis Abscess of tongue Ulceration (traumatic)

atrophic glossitis (K14.4)

Excludes:

K14.1 Geographic tongue

Benign migratory glossitis Glossitis areata exfoliativa

K14.2 Median rhomboid glossitis

K14.3 Hypertrophy of tongue papillae

Black hairy tongue Coated tongue Hypertrophy of foliate papillae Lingua villosa nigra

K14.4 Atrophy of tongue papillae

Atrophic glossitis

K14.5 Plicated tongue

Firsured Furrowed Scrotal tongue

Excludes: fissured tongue, congenital (Q38.3)

K14.6 Glossodynia

Glossopyrosis Painful tongue

K14.8 Other diseases of tongue

Atrophy
Crenated
Enlargement
Hypertrophy

(of) tongue

K14.9 Disease of tongue, unspecified

Glossopathy NOS

Diseases of oesophagus, stomach and duodenum (K20-K31)

Excludes: hiatus hernia (K44.-)

K20

Oesophagitis

Abscess of oesophagus

Oesophagitis:

- NOS
- chemical
- peptic

Use additional external cause code (Chapter XX), if desired, to identify cause.

Excludes: erosion of oesophagus (K22.1)

reflux oesophagitis (K21.0)

with gastro-oesophageal reflux disease (K21.0)

K21 Gastro-oesophageal reflux disease

K21.0 Gastro-oesophageal reflux disease with oesophagitis

Reflux oesophagitis

K21.9 Gastro-oesophageal reflux disease without oesophagitis

Oesophageal reflux NOS

Contract Other diseases of oesophagus

Excludes: oesophageal varices (I85.-)

K22.0 Achalasia of cardia

Achalasia NOS Cardiospasm

Excludes: congenital cardiospasm (Q39.5)

K22.1 Ulcer of oesophagus

Erosion of oesophagus

Ulcer of oesophagus:

- NOS
- due to ingestion of:
 - chemicals
 - drugs and medicaments
- fungal
- peptic

Ulcerative oesophagitis

Use additional external cause code (Chapter XX), if desired, to identify cause.

K22.2 Oesophageal obstruction

Compression
Constriction
Stenosis
Stricture

of oesophagus

Excludes: congenital stenosis or stricture of oesophagus (Q39.3)

K22.3 Perforation of oesophagus

Rupture of oesophagus

Excludes: traumatic perforation of (thoracic) oesophagus (S27.8)

K22.4 Dyskinesia of oesophagus

Corkscrew oesophagus Diffuse oesophageal spasm Spasm of oesophagus

Excludes: cardiospasm (K22.0)

K22.5 Diverticulum of oesophagus, acquired

Oesophageal pouch, acquired

Excludes: diverticulum of oesophagus (congenital) (Q39.6)

K22.6 Gastro-oesophageal laceration-haemorrhage syndrome

Mallory-Weiss syndrome

K22.7 Barrett's esophagus

Barrett's:

- disease
- syndrome

Excludes: Barrett's ulcer (K22.1)

K22.8 Other specified diseases of oesophagus

Haemorrhage of oesophagus NOS

K22.9 Disease of oesophagus, unspecified

K23* Disorders of oesophagus in diseases classified elsewhere

K23.0* Tuberculous oesophagitis (A18.8†)

K23.1* Megaoesophagus in Chagas' disease (B57.3†)

K23.8* Disorders of oesophagus in other diseases classified elsewhere

The following fourth-character subdivisions are for use with categories K25-K28:

- .0 Acute with haemorrhage
- .1 Acute with perforation
- .2 Acute with both haemorrhage and perforation
- .3 Acute without haemorrhage or perforation
- .4 Chronic or unspecified with haemorrhage
- .5 Chronic or unspecified with perforation
- .6 Chronic or unspecified with both haemorrhage and perforation
- .7 Chronic without haemorrhage or perforation
- .9 Unspecified as acute or chronic, without haemorrhage or perforation

INTERNATIONAL CLASSIFICATION OF DISEASES

K25

Gastric ulcer

[See page XI-21 for subdivisions]

Includes: erosion (acute) of stomach

ulcer (peptic):

• pylorus

• stomach

Use additional external cause code (Chapter XX), if desired, to identify drug, if drug-induced.

Excludes: acute haemorrhagic erosive gastritis (K29.0)

peptic ulcer NOS (K27.-)

K26

Duodenal ulcer

[See page XI-21 for subdivisions]

Includes: erosion (acute) of duodenum

ulcer (peptic):

• duodenal

• postpyloric

Use additional external cause code (Chapter XX), if desired, to identify drug, if drug-induced.

Excludes: peptic ulcer NOS (K27.-)

K27

Peptic ulcer, site unspecified

[See page XI-21 for subdivisions]

Includes: gastroduodenal ulcer NOS

peptic ulcer NOS

Excludes: peptic ulcer of newborn (P78.8)

K28

Gastrojejunal ulcer

[See page XI-21 for subdivisions]

Includes: ulcer (peptic) or erosion:

- anastomotic
- gastrocolic
- gastrointestinal
- gastrojejunal
- jejunal
- marginal
- stomal

Excludes: primary ulcer of small intestine (K63.3)

K29

Gastritis and duodenitis

Excludes: eosinophilic gastritis or gastroenteritis (K52.8)

Zollinger-Ellison syndrome (E16.4)

K29.0 Acute haemorrhagic gastritis

Acute (erosive) gastritis with haemorrhage

Excludes: erosion (acute) of stomach (K25.-)

K29.1 Other acute gastritis

K29.2 Alcoholic gastritis

K29.3 Chronic superficial gastritis

K29.4 Chronic atrophic gastritis

Gastric atrophy

K29.5 Chronic gastritis, unspecified

Chronic gastritis:

- antral
- fundal

INTERNATIONAL CLASSIFICATION OF DISEASES

K29.6 Other gastritis

Giant hypertrophic gastritis Granulomatous gastritis Ménétrier's disease

K29.7 Gastritis, unspecified

K29.8 Duodenitis

K29.9 Gastroduodenitis, unspecified

K30 Dyspepsia Indigestion

Excludes: dyspepsia:

• nervous (F45.3)

• neurotic (F45.3)

• psychogenic (F45.3)

heartburn (R12)

CALC Other diseases of stomach and duodenum

Includes: 5TH DIGIT TO IDENTIFY STOMACH DISEASE AND/OR

LESION NOS

Includes: functional disorders of stomach

Excludes: diverticulum of duodenum (K57.0-K57.1)

gastrointestinal haemorrhage (K92.0-K92.2)

K31.0 Acute dilatation of stomach

Acute distension of stomach

K31.1 Adult hypertrophic pyloric stenosis

Pyloric stenosis NOS

Excludes: congenital or infantile pyloric stenosis (Q40.0)

K31.2 Hourglass stricture and stenosis of stomach

Excludes: congenital hourglass stomach (Q40.2)

hourglass contraction of stomach (K31.8)

K31.3 Pylorospasm, not elsewhere classified

Excludes: pylorospasm:

- congenital or infantile (Q40.0)
- neurotic (F45.3)
- psychogenic (F45.3)

K31.4 Gastric diverticulum

Excludes: congenital diverticulum of stomach (Q40.2)

K31.5 Obstruction of duodenum

Constriction
Stenosis
Stricture

of duodenum

Duodenal ileus (chronic)

Excludes: congenital stenosis of duodenum (Q41.0)

K31.6 Fistula of stomach and duodenum

Gastrocolic fistula Gastrojejunocolic fistula

K31.7 Polyp of stomach and duodenum

Excludes: adenomatous polyp of stomach (D13.1)

K31.8 Other specified diseases of stomach and duodenum

Achlorhydria Gastroptosis Hourglass contraction of stomach

K31.9 Disease of stomach and duodenum, unspecified

K31.90 Disease, stomach NOS Lesion, stomach NOS

Diseases of appendix (K35-K38)

K35	Acute appendicitis
K35.0	 Acute appendicitis with generalized peritonitis Appendicitis (acute) with: perforation peritonitis (generalized) (localized) following rupture or perforation rupture
K35.1	Acute appendicitis with peritoneal abscess Abscess of appendix
K35.9	Acute appendicitis, unspecified Acute appendicitis with peritonitis, localized or NOS Acute appendicitis without: • generalized peritonitis • perforation • peritoneal abscess • rupture
K36	Other appendicitis Appendicitis: • chronic • recurrent
K37	Unspecified appendicitis
K38	Other diseases of appendix
K38.0	Hyperplasia of appendix
K38.1	Appendicular concretions Faecalith Stercolith Of appendix
K38.2	Diverticulum of appendix

K38.3

Fistula of appendix

K38.8 Other specified diseases of appendix

Intussusception of appendix

K38.9 Disease of appendix, unspecified

Hernia (K40-K46)

Note: Hernia with both gangrene and obstruction is classified to hernia with gangrene.

Includes: hernia:

acquired

• congenital [except diaphragmatic or hiatus]

recurrent

K40 Inguinal hernia

Includes: bubonocele inguinal hernia:

• NOS

- direct
- double
- indirect
- oblique

scrotal hernia

- K40.0 Bilateral inguinal hernia, with obstruction, without gangrene
- **K40.1** Bilateral inguinal hernia, with gangrene
- K40.2 Bilateral inguinal hernia, without obstruction or gangrene

Bilateral inguinal hernia NOS

K40.3 Unilateral or unspecified inguinal hernia, with obstruction, without gangrene Inguinal hernia (unilateral):

causing obstruction

incarcerated

• irreducible

• strangulated

without gangrene

INTERNATIONAL CLASSIFICATION OF DISEASES

K40.4 Unilateral or unspecified inguinal hernia, with gangrene Inguinal hernia NOS with gangrene K40.9 Unilateral or unspecified inguinal hernia, without obstruction or gangrene Inguinal hernia (unilateral) NOS K41 Femoral hernia K41.0 Bilateral femoral hernia, with obstruction, without gangrene K41.1 Bilateral femoral hernia, with gangrene K41.2 Bilateral femoral hernia, without obstruction or gangrene Bilateral femoral hernia NOS K41.3 Unilateral or unspecified femoral hernia, with obstruction, without gangrene Femoral hernia (unilateral): • causing obstruction incarcerated without gangrene • irreducible • strangulated K41.4 Unilateral or unspecified femoral hernia, with gangrene K41.9 Unilateral or unspecified femoral hernia, without obstruction or gangrene Femoral hernia (unilateral) NOS **Umbilical hernia** K42 Includes: paraumbilical hernia omphalocele (Q79.2) Excludes: K42.0 Umbilical hernia with obstruction, without gangrene Umbilical hernia: • causing obstruction incarcerated without gangrene irreducible • strangulated

K42.1 Umbilical hernia with gangrene

Gangrenous umbilical hernia

K42.9 Umbilical hernia without obstruction or gangrene

Umbilical hernia NOS

K43 Ventral hernia

Includes: hernia:

- epigastric
- incisional

K43.0 Ventral hernia with obstruction, without gangrene

Ventral hernia:

- causing obstruction
- incarcerated
- irreducible
- strangulated

without gangrene

K43.1 Ventral hernia with gangrene

Gangrenous ventral hernia

K43.9 Ventral hernia without obstruction or gangrene

Ventral hernia NOS

K44 Diaphragmatic hernia

Includes: hiatus hernia (oesophageal)(sliding)

paraoesophageal hernia

Excludes: congenital hernia:

- diaphragmatic (Q79.0)
- hiatus (Q40.1)

K44.0 Diaphragmatic hernia with obstruction, without gangrene

Diaphragmatic hernia:

- causing obstruction
- incarcerated
- irreducible
- strangulated

without gangrene

K44.1 Diaphragmatic hernia with gangrene

Gangrenous diaphragmatic hernia

K44.9 Diaphragmatic hernia without obstruction or gangrene

Diaphragmatic hernia NOS

K45

Other abdominal hernia

Includes: hernia:

- abdominal, specified site NEC
- lumbar
- obturator
- pudendal
- retroperitoneal
- sciatic

K45.0 Other specified abdominal hernia with obstruction, without gangrene

Any condition listed under K45:

- causing obstruction
- incarcerated
- irreducible
- strangulated

without gangrene

K45.1 Other specified abdominal hernia with gangrene

Any condition listed under K45 specified as gangrenous

K45.8 Other specified abdominal hernia without obstruction or gangrene

K46

Unspecified abdominal hernia

Includes: enterocele

epiplocele

hernia:

- NOS
- interstitial
- intestinal
- intra-abdominal

Excludes: vaginal enterocele (N81.5)

K46.0 Unspecified abdominal hernia with obstruction, without gangrene

Any condition listed under K46:

- causing obstruction
- incarcerated
- irreducible
- strangulated

without gangrene

K46.1 Unspecified abdominal hernia with gangrene

Any condition listed under K46 specified as gangrenous

K46.9 Unspecified abdominal hernia without obstruction or gangrene

Abdominal hernia NOS

Noninfective enteritis and colitis (K50-K52)

Includes: noninfective inflammatory bowel disease

Excludes: irritable bowel syndrome (K58.-)

megacolon (K59.3)

K50 Crohn's disease [regional enteritis]

Includes: granulomatous enteritis

Excludes: ulcerative colitis (K51.-)

K50.0 Crohn's disease of small intestine

Crohn's disease [regional enteritis] of:

- duodenum
- ileum
- jejunum

Ileitis:

- regional
- terminal

Excludes: with Crohn's disease of large intestine (K50.8)

INTERNATIONAL CLASSIFICATION OF DISEASES

K50.1

K50.1	Crohn's disease of large intestine Colitis: • granulomatous • regional Crohn's disease [regional enteritis] of: • colon • large bowel • rectum
	Excludes: with Crohn's disease of small intestine (K50.8
K50.8	Other Crohn's disease Crohn's disease of both small and large intestine
K50.9	Crohn's disease, unspecified Crohn's disease NOS Regional enteritis NOS
K51	Ulcerative colitis
K51.0	Ulcerative (chronic) pancolitis Includes: backwash ileitis
K51.2	Ulcerative (chronic) proctitis
K51.3	Ulcerative (chronic) rectosigmoiditis
K51.4	Inflammatory polyps
K51.5	Left sided colitis Includes: left hemicolitis
K51.8	Other ulcerative colitis
K51.9	Ulcerative colitis, unspecified
K52	Other noninfective gastroenteritis and colitis
K52.0	Gastroenteritis and colitis due to radiation

K52.1 Toxic gastroenteritis and colitis

Use additional external cause code (Chapter XX), if desired, to identify toxic agent.

K52.2 Allergic and dietetic gastroenteritis and colitis

Food hypersensitivity gastroenteritis or colitis

K52.3 Indeterminate colitis

K52.8 Other specified noninfective gastroenteritis and colitis

Eosinophilic gastritis or gastroenteritis

K52.9 Noninfective gastroenteritis and colitis, unspecified

Diarrhoea
Enteritis
Ileitis
Jejunitis
Sigmoiditis

specified as noninfectious

Excludes:

colitis, diarrhoea, enteritis, gastroenteritis:

- infectious (A09.0)
- unspecified origin (A09.9) functional diarrhoea (K59.1)

neonatal diarrhoea (noninfective) (P78.3)

psychogenic diarrhoea (F45.3)

Other diseases of intestines (K55-K63)

K55

Vascular disorders of intestine

Includes: 5TH DIGIT TO IDENTIFY TERMS QUALIFIED AS EMBOLIC

Excludes: necrotizing enterocolitis of fetus or newborn (P77)

K55.0 Acute vascular disorders of intestine

Acute:

- fulminant ischaemic colitis
- intestinal infarction
- small intestine ischaemia

Mesenteric (artery) (vein):

- embolism
- infarction
- thrombosis

Subacute ischaemic colitis

K55.00 Acute embolic vascular disorders of intestine

Includes: Any term indexed to K55.0 when qualified as embolic

K55.1 Chronic vascular disorders of intestine

Chronic ischaemic:

- colitis
- enteritis
- enterocolitis

Ischaemic stricture of intestine

Mesenteric:

- atherosclerosis
- vascular insufficiency

K55.2 Angiodysplasia of colon

K55.8 Other vascular disorders of intestine

K55.9 Vascular disorder of intestine, unspecified

Ischaemic:

- colitis
- enteritis

enterocolitis

K56

Paralytic ileus and intestinal obstruction without hernia

Excludes: congenital stricture or stenosis of intestine (Q41-Q42)

ischaemic stricture of intestine (K55.1)

meconium ileus (E84.1)

obstruction of duodenum (K31.5)

postoperative intestinal obstruction (K91.3)

stenosis of anus or rectum (K62.4)

with hernia (K40-K46)

K56.0 Paralytic ileus

Paralysis of:

- bowel
- colon
- intestine

Excludes: gallstone ileus (K56.3)

ileus NOS (K56.7)

obstructive ileus NOS (K56.6)

K56.1 Intussusception

Intussusception or invagination of:

- bowel
- colon
- intestine
- rectum

Excludes: intussusception of appendix (K38.8)

K56.2 Volvulus

Strangulation

Torsion Twist of colon or intestine

K56.3 Gallstone ileus

Obstruction of intestine by gallstone

K56.4 Other impaction of intestine

Enterolith

Impaction (of):

- colon
- faecal

K56.5 Intestinal adhesions [bands] with obstruction

Peritoneal adhesions [bands] with intestinal obstruction

K56.6 Other and unspecified intestinal obstruction

Enterostenosis

Obstructive ileus NOS

Occlusion

Stenosis of colon or intestine

Stricture

Excludes: other and unspecified neonatal intestinal obstructions classifiable to

P76.8, P76.9

K56.7 Ileus, unspecified

Diverticular disease of intestine

Includes: diverticulitis

diverticulum of (small)(large) intestine

Excludes: congenital diverticulum of intestine (Q43.8)

diverticulum of appendix (K38.2) Meckel's diverticulum (Q43.0)

K57.0 Diverticular disease of small intestine with perforation and abscess

Diverticular disease of small intestine with peritonitis

Excludes: diverticular disease of both small and large intestine with perforation

and abscess (K57.4)

K57.1 Diverticular disease of small intestine without perforation or abscess

Diverticular disease of small intestine NOS

Excludes: diverticular disease of both small and large intestine without

perforation or abscess (K57.5)

K57.2 Diverticular disease of large intestine with perforation and abscess

Diverticular disease of colon with peritonitis

Excludes: diverticular disease of both small and large intestine with perforation

and abscess (K57.4)

K57.3 Diverticular disease of large intestine without perforation or abscess

Diverticular disease of colon NOS

Excludes: diverticular disease of both small and large intestine without

perforation or abscess (K57.5)

K57.4 Diverticular disease of both small and large intestine with perforation and

abscess

Diverticular disease of both small and large intestine with peritonitis

K57.5 Diverticular disease of both small and large intestine without perforation or

abscess

Diverticular disease of both small and large intestine NOS

K57.8 Diverticular disease of intestine, part unspecified, with perforation and abscess

Diverticular disease of intestine NOS with peritonitis

K57.9 Diverticular disease of intestine, part unspecified, without perforation or

abscess

K59

Diverticular disease of intestine NOS

K58 Irritable bowel syndrome

Includes: irritable colon

K58.0 Irritable bowel syndrome with diarrhoea

K58.9 Irritable bowel syndrome without diarrhoea

Irritable bowel syndrome NOS

Other functional intestinal disorders

Excludes: change in bowel habit NOS (R19.4)

functional disorders of stomach (K31.-)

intestinal malabsorption (K90.-)

psychogenic intestinal disorders (F45.3)

K59.0	Constipation
K59.1	Functional diarrhoea
K59.2	Neurogenic bowel, not elsewhere classified
K59.3	Megacolon, not elsewhere classified Dilatation of colon Toxic megacolon
	Use additional external cause code (Chapter XX), if desired, to identify toxic agent
	 Excludes: megacolon (in): Chagas' disease (B57.3) congenital (aganglionic) (Q43.1) Hirschsprung's disease (Q43.1)
K59.4	Anal spasm Proctalgia fugax
K59.8	Other specified functional intestinal disorders Atony of colon
K59.9	Functional intestinal disorder, unspecified
K60	Fissure and fistula of anal and rectal regions Excludes: with abscess or cellulitis (K61)
K60.0	Acute anal fissure
K60.1	Chronic anal fissure
K60.2	Anal fissure, unspecified
K60.3	Anal fistula

K60.4 Rectal fistula

Fistula of rectum to skin

Excludes: fistula:

rectovaginal (N82.3)vesicorectal (N32.1)

K60.5 Anorectal fistula

K61 Abscess of anal and rectal regions

Includes: abscess of anal and rectal regions

cellulitis with or without fistula

K61.0 Anal abscess

Perianal abscess

Excludes: intrasphincteric abscess (K61.4)

K61.1 Rectal abscess

Perirectal abscess

Excludes: ischiorectal abscess (K61.3)

K61.2 Anorectal abscess

K61.3 Ischiorectal abscess

Abscess of ischiorectal fossa

K61.4 Intrasphincteric abscess

K62 Other diseases of anus and rectum

Includes: anal canal

Excludes: colostomy and enterostomy malfunction (K91.4)

faecal incontinence (R15) haemorrhoids (I84.-) ulcerative proctitis (K51.2)

K62.0 Anal polyp

K62.1 Rectal polyp

Excludes: adenomatous polyp (D12.8)

K62.2 Anal prolapse

Prolapse of anal canal

K62.3 Rectal prolapse

Prolapse of rectal mucosa

K62.4 Stenosis of anus and rectum

Stricture of anus (sphincter)

K62.5 Haemorrhage of anus and rectum

Excludes: neonatal rectal haemorrhage (P54.2)

K62.6 Ulcer of anus and rectum

Ulcer:

- solitary
- stercoral

Excludes: fissure and fistula of anus and rectum (K60.-)

in ulcerative colitis (K51.-)

K62.7 Radiation proctitis

K62.8 Other specified diseases of anus and rectum

Proctitis NOS

K62.9 Disease of anus and rectum, unspecified

K63 Other diseases of intestine

Includes: 5th DIGIT TO IDENTIFY PERFORATION, RUPTURE, AND/OR

PENETRATION OF INTESTINE, UNSPECIFIED PART

K63.0 Abscess of intestine

Excludes: abscess of:

- anal and rectal regions (K61.-)
- appendix (K35.1)

with diverticular disease (K57.-)

K63.1 Perforation of intestine (nontraumatic)

Excludes: perforation (nontraumatic) of:

- appendix (K35.0)
- duodenum (K26.-)

with diverticular disease (K57.-)

K63.10 Intestinal perforation, rupture and/or penetration, unspecified part

K63.2 Fistula of intestine

Excludes: fistula (of):

- anal and rectal regions (K60.-)
- appendix (K38.3)
- duodenum (K31.6)
- intestinal-genital, female (N82.2-N82.4)
- vesicointestinal (N32.1)

K63.3 Ulcer of intestine

Primary ulcer of small intestine

Excludes: ulcer (of):

- anus or rectum (K62.6)
- duodenal (K26.-)
- gastrointestinal (K28.-)
- gastrojejunal (K28.-)
- jejunal (K28.-)
- peptic, site unspecified (K27.-)

ulcerative colitis (K51.-)

K63.4 Enteroptosis

K63.5 Polyp of colon

Excludes: adenomatous polyp of colon (D12.6)

polyposis of colon (D12.6)

K63.8 Other specified diseases of intestine

K63.9 Disease of intestine, unspecified

Diseases of peritoneum (K65-K67)

K65

Peritonitis

Excludes:

peritonitis:

- aseptic (T81.6)
- benign paroxysmal (E85.0)
- chemical (T81.6)
- due to talc or other foreign substance (T81.6)
- neonatal (P78.0-P78.1)
- pelvic, female (N73.3-N73.5)
- periodic familial (E85.0)
- puerperal (O85)
- with or following:
 - abortion or ectopic or molar pregnancy (O00-O07, O08.0)
 - appendicitis (K35.-)
 - diverticular disease of intestine (K57.-)

K65.0 Acute peritonitis

Abscess (of):

- abdominopelvic
- mesenteric
- omentum
- peritoneum
- retrocaecal
- retroperitoneal
- subdiaphragmatic
- subhepatic
- subphrenic

Peritonitis (acute):

- generalized
- pelvic, male
- subphrenic
- suppurative

Use additional code (B95-B97), if desired, to identify infectious agent.

K65.8 Other peritonitis

Chronic proliferative peritonitis

Mesenteric:

- fat necrosis
- saponification

Peritonitis due to:

- bile
- urine

K65.9 Peritonitis, unspecified

K66 Other disorders of peritoneum

K66.0 Peritoneal adhesions

Excludes:

Adhesions (of):

- abdominal (wall)
- diaphragm
- intestine
- male pelvis
- mesenteric
- omentum
- stomach

Adhesive bands

Excludes: adhesions [bands] (of):

ascites (R18)

- female pelvis (N73.6)
- with intestinal obstruction (K56.5)

K66.1 Haemoperitoneum

Excludes: traumatic haemoperitoneum (S36.8)

K66.8 Other specified disorders of peritoneum

K66.9 Disorder of peritoneum, unspecified

K67* Disorders of peritoneum in infectious diseases classified elsewhere

K67.0* Chlamydial peritonitis (A74.8†)

K67.1* Gonococcal peritonitis (A54.8†)

K67.2* Syphilitic peritonitis (A52.7†)

K67.3* Tuberculous peritonitis (A18.3†)

K67.8* Other disorders of peritoneum in infectious diseases classified elsewhere

Diseases of liver (K70-K77)

Excludes: haemochromatosis (E83.1)

jaundice NOS (R17) Reye's syndrome (G93.7) viral hepatitis (B15-B19) Wilson's disease (E83.0)

K70 Alcoholic liver disease

K70.0 Alcoholic fatty liver

K70.1 Alcoholic hepatitis

K70.2 Alcoholic fibrosis and sclerosis of liver

K70.3 Alcoholic cirrhosis of liver

Alcoholic cirrhosis NOS Laennec's cirrhosis

K70.4 Alcoholic hepatic failure

Alcoholic hepatic failure:

- NOS
- acute
- chronic
- subacute
- with or without hepatic coma

K70.9 Alcoholic liver disease, unspecified

K71	Toxic liver disease
	Includes: drug-induced:
	 idiosyncratic (unpredictable) liver disease
	 toxic (predictable) liver disease
	Use additional external cause code (Chapter XX), if desired, to identify toxic agent.
	Excludes: alcoholic liver disease (K70)
	Budd-Chiari syndrome (I82.0)
K71.0	Toxic liver disease with cholestasis
	Cholestasis with hepatocyte injury
	"Pure" cholestasis
K71.1	Toxic liver disease with hepatic necrosis
	Hepatic failure (acute)(chronic) due to drugs
K71.2	Toxic liver disease with acute hepatitis
K71.3	Toxic liver disease with chronic persistent hepatitis
K71.4	Toxic liver disease with chronic lobular hepatitis
K71.5	Toxic liver disease with chronic active hepatitis
	Toxic liver disease with lupoid hepatitis
K71.6	Toxic liver disease with hepatitis, not elsewhere classified
K71.7	Toxic liver disease with fibrosis and cirrhosis of liver
K71.8	Toxic liver disease with other disorders of liver
	Toxic liver disease with:
	focal nodular hyperplasia
	hepatic granulomas
	 peliosis hepatis
	 veno-occlusive disease of liver

Toxic liver disease, unspecified

K71.9

K72

Hepatic failure, not elsewhere classified

Includes: 5TH DIGIT TO IDENTIFY HEPATIC FAILURE

Includes: hepatic:

- coma NOS
- encephalopathy NOS

hepatitis:

- acute
- fulminant

NEC, with hepatic failure

• malignant

liver (cell) necrosis with hepatic failure yellow liver atrophy or dystrophy

Excludes:

alcoholic hepatic failure (K70.4) hepatic failure complicating:

- abortion or ectopic or molar pregnancy (O00-O07, O08.8)
- pregnancy, childbirth and the puerperium (O26.6)

icterus of fetus and newborn (P55-P59)

viral hepatitis (B15-B19)

with toxic liver disease (K71.1)

K72.0 Acute and subacute hepatic failure

K72.00 Acute hepatic failure

K72.1 Chronic hepatic failure

K72.10 Chronic hepatic failure

K72.9 Hepatic failure, unspecified

K72.90 Hepatic failure

K73	Chronic hepatitis, not elsewhere classified Excludes: hepatitis (chronic): • alcoholic (K70.1) • drug-induced (K71) • granulomatous NEC (K75.3) • reactive, nonspecific (K75.2) • viral (B15-B19)
K73.0	Chronic persistent hepatitis, not elsewhere classified
K73.1	Chronic lobular hepatitis, not elsewhere classified
K73.2	Chronic active hepatitis, not elsewhere classified Lupoid hepatitis NEC
K73.8	Other chronic hepatitis, not elsewhere classified
K73.9	Chronic hepatitis, unspecified
K74	Fibrosis and cirrhosis of liver Excludes: alcoholic fibrosis of liver (K70.2) cardiac sclerosis of liver (K76.1) cirrhosis (of liver): • alcoholic (K70.3) • congenital (P78.8) Laennec's cirrhosis (K70.3) with toxic liver disease (K71.7)
K74.0	Hepatic fibrosis
K74.1	Hepatic sclerosis
K74.2	Hepatic fibrosis with hepatic sclerosis
K74.3	Primary biliary cirrhosis Chronic nonsuppurative destructive cholangitis
K74.4	Secondary biliary cirrhosis
K74.5	Biliary cirrhosis, unspecified

K74.6 Other and unspecified cirrhosis of liver

Cirrhosis (of liver):

- NOS
- cryptogenic
- macronodular
- micronodular
- mixed type
- portal
- postnecrotic

K75

Other inflammatory liver diseases

Excludes: chronic hepatitis NEC (K73.-)

hepatitis:

- acute or subacute (K72.0)
- viral (B15-B19)

toxic liver disease (K71.-)

K75.0 Abscess of liver

Hepatic abscess:

- NOS
- cholangitic
- haematogenic
- lymphogenic
- pylephlebitic

Excludes: amoebic liver abscess (A06.4)

cholangitis without liver abscess (K83.0) pylephlebitis without liver abscess (K75.1)

K75.1 Phlebitis of portal vein

Pylephlebitis

Excludes: pylephlebitic liver abscess (K75.0)

K75.2 Nonspecific reactive hepatitis

K75.3 Granulomatous hepatitis, not elsewhere classified

K75.4 Autoimmune hepatitis

K75.8 Other specified inflammatory liver diseases

K75.9 Inflammatory liver disease, unspecified

Hepatitis NOS

K76 Other diseases of liver

Excludes: alcoholic liver disease (K70.-)

amyloid degeneration of liver (E85.-) cystic disease of liver (congenital) (Q44.6)

hepatic vein thrombosis (I82.0) hepatomegaly NOS (R16.0) portal vein thrombosis (I81)

toxic liver disease (K71.-)

K76.0 Fatty (change of) liver, not elsewhere classified

K76.1 Chronic passive congestion of liver

Cardiac:

cirrhosis (so called)sclerosisof liver

K76.2 Central haemorrhagic necrosis of liver

Excludes: liver necrosis with hepatic failure (K72.-)

K76.3 Infarction of liver

K76.4 Peliosis hepatis

Hepatic angiomatosis

K76.5 Hepatic veno-occlusive disease

Excludes: Budd-Chiari syndrome (I82.0)

K76.6 Portal hypertension

K76.7 Hepatorenal syndrome

Excludes: following labour and delivery (O90.4)

K76.8 Other specified diseases of liver

Focal nodular hyperplasia of liver

Hepatoptosis

K76.9 Liver disease, unspecified

K77* Liver disorders in diseases classified elsewhere

K77.0* Liver disorders in infectious and parasitic diseases classified elsewhere

Hepatitis:

• cytomegaloviral (B25.1†)

• herpesviral [herpes simplex] (B00.8†)

• toxoplasma (B58.1†)

Hepatosplenic schistosomiasis (B65.-†)

Portal hypertension in schistosomiasis (B65.-†)

Syphilitic liver disease (A52.7†)

K77.8* Liver disorders in other diseases classified elsewhere

Hepatic granulomas in:

- berylliosis (J63.2†)
- sarcoidosis (D86.8†)

Disorders of gallbladder, biliary tract and pancreas (K80-K87)

K80 Cholelithiasis

K80.0 Calculus of gallbladder with acute cholecystitis

Any condition listed in K80.2 with acute cholecystitis

K80.1 Calculus of gallbladder with other cholecystitis

Any condition listed in K80.2 with cholecystitis (chronic)

Cholecystitis with cholelithiasis NOS

K80.2 Calculus of gallbladder without cholecystitis

Cholecystolithiasis Cholelithiasis Colic (recurrent) of gallbladder

Gallstone (impacted) of:

- cystic duct
- gallbladder

unspecified or without

cholecystitis

Calculus of bile duct with cholangitis K80.3

Any condition listed in K80.5 with cholangitis

K80.4 Calculus of bile duct with cholecystitis

Any condition listed in K80.5 with cholecystitis (with cholangitis)

K80.5 Calculus of bile duct without cholangitis or cholecystitis

Choledocholithiasis

Gallstone (impacted) of:

- bile duct NOS
- common duct
- hepatic duct

Hepatic:

- cholelithiasis
- colic (recurrent)

unspecified or without

cholangitis or cholecystitis

K80.8 Other cholelithiasis

Cholecystitis K81

Excludes: with cholelithiasis (K80.-)

K81.0 **Acute cholecystitis**

Abscess of gallbladder Angiocholecystitis

Cholecystitis:

- emphysematous (acute)
- gangrenous
- suppurative

Empyema of gallbladder

Gangrene of gallbladder

without calculus

K81.1	Chronic cholecystitis
K81.8	Other cholecystitis
K81.9	Cholecystitis, unspecified
K82	Other diseases of gallbladder Excludes: nonvisualization of gallbladder (R93.2) postcholecystectomy syndrome (K91.5)
K82.0	Obstruction of gallbladder Occlusion Stenosis Stricture of cystic duct or gallbladder without calculus Excludes: with cholelithiasis (K80)
K82.1	Hydrops of gallbladder Mucocele of gallbladder
K82.2	Perforation of gallbladder Rupture of cystic duct or gallbladder
K82.3	Fistula of gallbladder Cholecystocolic Cholecystoduodenal fistula
K82.4	Cholesterolosis of gallbladder Strawberry gallbladder
K82.8	Other specified diseases of gallbladder Adhesions Atrophy Cyst Dyskinesia Hypertrophy Nonfunctioning Ulcer Of cystic duct or gallbladder
K82.9	Disease of gallbladder, unspecified

K83

Other diseases of biliary tract

Excludes: the listed conditions involving the:

- cystic duct (K81-K82)
- gallbladder (K81-K82)

postcholecystectomy syndrome (K91.5)

K83.0 Cholangitis

Cholangitis:

- NOS
- ascending
- primary
- recurrent
- sclerosing
- secondary
- stenosing
- suppurative

Excludes: cholangitic liver abscess (K75.0)

cholangitis with choledocholithiasis (K80.3-K80.4) chronic nonsuppurative destructive cholangitis (K74.3)

K83.1 Obstruction of bile duct

Occlusion Stenosis Stricture

of bile duct without calculus

Excludes: with cholelithiasis (K80.-)

K83.2 Perforation of bile duct

Rupture of bile duct

K83.3 Fistula of bile duct

Choledochoduodenal fistula

K83.4 Spasm of sphincter of Oddi

K83.5 Biliary cyst

K83.8 Other specified diseases of biliary tract

Adhesions
Atrophy
Hypertrophy
Ulcer

of bile duct

K83.9 Disease of biliary tract, unspecified

K85 Acute pancreatitis

Abscess of pancreas Necrosis of pancreas:

- acute
- infective

Pancreatitis:

- NOS
- acute (recurrent)
- haemorrhagic
- subacute
- suppurative

K85.0 Idiopathic acute pancreatitis

K85.1 Biliary acute pancreatitis

Gallstone pancreatitis

- K85.2 Alcohol-induced acute pancreatitis
- K85.3 Drug-induced acute pancreatitis

Use additional external cause code (Chapter XX), if desired, to identify drug.

- K85.8 Other acute pancreatitis
- K85.9 Acute pancreatitis, unspecified

K86 Other diseases of pancreas

Excludes: fibrocystic disease of pancreas (E84.-)

islet cell tumour (of pancreas) (D13.7)

pancreatic steatorrhoea (K90.3)

K86.0 Alcohol-induced chronic pancreatitis

K86.1 Other chronic pancreatitis

Chronic pancreatitis:

- NOS
- infectious
- recurrent
- relapsing

K86.2 Cyst of pancreas

K86.3 Pseudocyst of pancreas

K86.8 Other specified diseases of pancreas

Atrophy
Calculus
Cirrhosis
Fibrosis

Of pancreas

- Pancreatic:
- infantilism
- necrosis:
 - NOS
 - aseptic
 - fat

K86.9 Disease of pancreas, unspecified

K87* Disorders of gallbladder, biliary tract and pancreas in diseases classified elsewhere

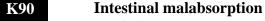
K87.0* Disorders of gallbladder and biliary tract in diseases classified elsewhere

K87.1* Disorders of pancreas in diseases classified elsewhere

Cytomegaloviral pancreatitis (B25.2†)

Mumps pancreatitis (B26.3†)

Other diseases of the digestive system (K90-K93)



Excludes: following gastrointestinal surgery (K91.2)

K90.0 Coeliac disease

Gluten-sensitive enteropathy Idiopathic steatorrhoea Nontropical sprue

K90.1 Tropical sprue

Sprue NOS

Tropical steatorrhoea

K90.2 Blind loop syndrome, not elsewhere classified

Blind loop syndrome NOS

Excludes: blind loop syndrome:

congenital (Q43.8)postsurgical (K91.2)

K90.3 Pancreatic steatorrhoea

K90.4 Malabsorption due to intolerance, not elsewhere classified

Malabsorption due to intolerance to:

- carbohydrate
- fat
- protein
- starch

Excludes: gluten-sensitive enteropathy (K90.0)

lactose intolerance (E73.-)

K90.8 Other intestinal malabsorption

Whipple's disease† (M14.8*)

K90.9 Intestinal malabsorption, unspecified

Postprocedural disorders of digestive system, not elsewhere classified

Excludes: gastrojejunal ulcer (K28.-)

radiation:

- colitis (K52.0)
- gastroenteritis (K52.0)
- proctitis (K62.7)

K91

K91.0	Vomiting following gastrointestinal surgery
K91.1	Postgastric surgery syndromes Syndrome: • dumping • postgastrectomy • postvagotomy
K91.2	Postsurgical malabsorption, not elsewhere classified Postsurgical blind loop syndrome Excludes: malabsorption: • osteomalacia in adults (M83.2) • osteoporosis, postsurgical (M81.3)
K91.3	Postoperative intestinal obstruction
K91.4	Colostomy and enterostomy malfunction
K91.5	Postcholecystectomy syndrome
K91.8	Other postprocedural disorders of digestive system, not elsewhere classified
K91.9	Postprocedural disorder of digestive system, unspecified
K92	Other diseases of digestive system Excludes: neonatal gastrointestinal haemorrhage (P54.0-P54.3)
K92.0	Haematemesis
K92.1	Melaena Excludes: Occult blood in faeces (R19.5)

К92.2	Gastrointestinal haemorrhage, unspecified Haemorrhage: • gastric NOS • intestinal NOS	
	Excludes: acute haemorrhagic gastritis (K29.0) haemorrhage of anus and rectum (K62.5) with peptic ulcer (K25-K28)	
K92.8	Other specified diseases of digestive system	
K92.9	Disease of digestive system, unspecified	
K93*	Disorders of other digestive organs in diseases classified elsewhere	
K93.0*	Tuberculous disorders of intestines, peritoneum and mesenteric glands (A18.3 †) <i>Excludes:</i> tuberculous peritonitis (K67.3*)	
K93.1*	Megacolon in Chagas' disease (B57.3†)	
K93.8*	Disorders of other specified digestive organs in diseases classified elsewhere	

Diseases of the skin and subcutaneous tissue (L00-L99)

Excludes: certain conditions originating in the perinatal period (P00-P96)

certain infectious and parasitic diseases (A00-B99)

complications of pregnancy, childbirth and the puerperium (O00-O99)

congenital malformations, deformations and chromosomal abnormalities (Q00-Q99)

endocrine, nutritional and metabolic diseases (E00-E90)

injury, poisoning and certain other consequences of external causes (S00-T98)

lipomelanotic reticulosis (I89.8)

neoplasms (C00-D48)

symptoms, signs and abnormal clinical and laboratory findings, not elsewhere

classified (R00-R99)

systemic connective tissue disorders (M30-M36)

This chapter contains the following blocks:

L00-L08	Infections of the skin and subcutaneous tissue
L10-L14	Bullous disorders
L20-L30	Dermatitis and eczema
L40-L45	Papulosquamous disorders
L50-L54	Urticaria and erythema
L55-L59	Radiation-related disorders of the skin and subcutaneous tissue
L60-L75	Disorders of skin appendages
L80-L99	Other disorders of the skin and subcutaneous tissue

Asterisk categories for this chapter are provided as follows:

L14*	Bullous disorders in diseases classified elsewhere
L45*	Papulosquamous disorders in diseases classified elsewhere
L54*	Erythema in diseases classified elsewhere
L62*	Nail disorders in diseases classified elsewhere
L86*	Keratoderma in diseases classified elsewhere
L99*	Other disorders of the skin and subcutaneous tissue in diseases classified elsewhere

Infections of the skin and subcutaneous tissue (L00-L08)

Use additional code (B95-B97), if desired, to identify infectious agent.

Excludes: hordeolum (H00.0)

infective dermatitis (L30.3)

local infections of skin classified in Chapter I, such as:

- erysipelas (A46)
- erysipeloid (A26.-)
- herpesviral [herpes simplex] infection (B00.-)
 - anogenital (A60.-)
- molluscum contagiosum (B08.1)
- mycoses (B35-B49)
- pediculosis, acariasis and other infestations (B85-B89)
- viral warts (B07)
- panniculitis (of):NOS (M79.3)
- lupus (L93.2)
- neck and back (M54.0)
- relapsing [Weber-Christian] (M35.6)

perlèche (due to):

- NOS (K13.0)
- candidiasis (B37.-)
- riboflavin deficiency (E53.0)

pyogenic granuloma (L98.0)

zoster (B02.-)

L00 Staphylococcal scalded skin syndrome

Pemphigus neonatorum

Ritter's disease

Excludes: toxic epidermal necrolysis [Lyell] (L51.2)

L01 Impetigo

Excludes: impetigo herpetiformis (L40.1)

pemphigus neonatorum (L00)

L01.0 Impetigo [any organism] [any site]

Bockhart's impetigo

L01.1 Impetiginization of other dermatoses

Cutaneous abscess, furuncle and carbuncle L02

> Includes: boil

> > furunculosis

Excludes: anal and rectal regions (K61.-)

genital organs (external):

• female (N76.4)

• male (N48.2, N49.-)

L02.0 Cutaneous abscess, furuncle and carbuncle of face

Excludes: ear, external (H60.0)

eyelid (H00.0)

head [any part, except face] (L02.8)

lacrimal:

• gland (H04.0)

• passages (H04.3)

mouth (K12.2) nose (J34.0)

orbit (H05.0)

submandibular (K12.2)

L02.1 Cutaneous abscess, furuncle and carbuncle of neck

L02.2 Cutaneous abscess, furuncle and carbuncle of trunk

Abdominal wall

Back [any part, except buttock]

Chest wall Groin

Perineum

Umbilicus

Excludes: breast (N61)

hip (L02.4)

omphalitis of newborn (P38)

L02.3 Cutaneous abscess, furuncle and carbuncle of buttock

Gluteal region

Excludes: pilonidal cyst with abscess (L05.0)

L02.4 Cutaneous abscess, furuncle and carbuncle of limb

Axilla Hip Shoulder

L02.8 Cutaneous abscess, furuncle and carbuncle of other sites

Head [any part, except face]

Scalp

L02.9 Cutaneous abscess, furuncle and carbuncle, unspecified

Furunculosis NOS

L03 Cellulitis

Includes: acute lymphangitis

Excludes: cellulitis of:

- anal and rectal regions (K61.-)
- external auditory canal (H60.1)
- external genital organs:
 - female (N76.4)
 - male (N48.2, N49.-)
- eyelid (H00.0)
- lacrimal apparatus (H04.3)
- mouth (K12.2)
- nose (J34.0)

eosinophilic cellulitis [Wells] (L98.3)

febrile neutrophilic dermatosis [Sweet] (L98.2)

lymphangitis (chronic)(subacute) (I89.1)

L03.0 Cellulitis of finger and toe

Infection of nail

Onychia Paronychia Perionychia

L03.1 Cellulitis of other parts of limb

Axilla

Hip

Shoulder

L03.2 Cellulitis of face

L03.3 Cellulitis of trunk

Abdominal wall
Back [any part]
Chest wall
Groin
Perineum
Umbilicus

Excludes: omphalitis of newborn (P38)

L03.8 Cellulitis of other sites

Head [any part, except face]

Scalp

L03.9 Cellulitis, unspecified

L04 Acute lymphadenitis

Includes: abscess (acute) any lymph node,

Excludes: enlarged lymph nodes (R59.-)

human immunodeficiency virus [HIV] disease resulting in generalized

lymphadenopathy (B23.1)

lymphadenitis:
• NOS (I88.9)

- chronic or subacute, except mesenteric (I88.1)
- mesenteric, nonspecific (I88.0)

L04.0 Acute lymphadenitis of face, head and neck

L04.1 Acute lymphadenitis of trunk

L04.2 Acute lymphadenitis of upper limb Axilla Shoulder L04.3 Acute lymphadenitis of lower limb Hip L04.8 Acute lymphadenitis of other sites L04.9 Acute lymphadenitis, unspecified Pilonidal cyst L05 Includes: fistula coccygeal or pilonidal L05.0 Pilonidal cyst with abscess L05.9 Pilonidal cyst without abscess Pilonidal cyst NOS Other local infections of skin and subcutaneous tissue L08L08.0 **Pyoderma** Dermatitis: purulent septic • suppurative Excludes: pyoderma gangrenosum (L88) L08.1 **Erythrasma** L08.8 Other specified local infections of skin and subcutaneous tissue L08.9 Local infection of skin and subcutaneous tissue, unspecified

Bullous disorders

(L10-L14)

Excludes: benign familial pemphigus [Hailey-Hailey] (Q82.8)

staphylococcal scalded skin syndrome (L00) toxic epidermal necrolysis [Lyell] (L51.2)

L10 Pemphigus

Excludes: pemphigus neonatorum (L00)

L10.0 Pemphigus vulgaris

L10.1 Pemphigus vegetans

L10.2 Pemphigus foliaceus

L10.3 Brazilian pemphigus [fogo selvagem]

L10.4 Pemphigus erythematosus

Senear-Usher syndrome

L10.5 Drug-induced pemphigus

Use additional external cause code (Chapter XX), if desired, to identify drug.

L10.8 Other pemphigus

L10.9 Pemphigus, unspecified

Other acantholytic disorders

L11.0 Acquired keratosis follicularis

Excludes: keratosis follicularis (congenital) [Darier-White] (Q82.8)

L11.1 Transient acantholytic dermatosis [Grover]

L11.8 Other specified acantholytic disorders

L11.9 Acantholytic disorder, unspecified

L12	Pemphigoid Excludes: herpes gestationis (O26.4) impetigo herpetiformis (L40.1)
L12.0	Bullous pemphigoid
L12.1	Cicatricial pemphigoid Benign mucous membrane pemphigoid
L12.2	Chronic bullous disease of childhood Juvenile dermatitis herpetiformis
L12.3	Acquired epidermolysis bullosa Excludes: epidermolysis bullosa (congenital) (Q81)
L12.8	Other pemphigoid
L12.9	Pemphigoid, unspecified
L13	Other bullous disorders
L13.0	Dermatitis herpetiformis Duhring's disease
L13.1	Subcorneal pustular dermatitis Sneddon-Wilkinson disease
L13.8	Other specified bullous disorders
L13.9	Bullous disorder, unspecified
L14*	Bullous disorders in diseases classified elsewhere

Dermatitis and eczema

(L20-L30)

Note: In this block the terms dermatitis and eczema are used synonymously and

interchangeably.

Excludes: chronic (childhood) granulomatous disease (D71)

dermatitis:

- dry skin (L85.3)
- factitial (L98.1)
- gangrenosa (L88)
- herpetiformis (L13.0)
- perioral (L71.0)
- stasis (I83.1-I83.2)

radiation-related disorders of the skin and subcutaneous tissue (L55-L59)

L20 Atopic dermatitis

Excludes: circumscribed neurodermatitis (L28.0)

L20.0 Besnier's prurigo

L20.8 Other atopic dermatitis

Eczema:

- flexural NEC
- infantile (acute)(chronic)
- intrinsic (allergic)

Neurodermatitis:

- atopic
- diffuse

L20.9 Atopic dermatitis, unspecified

L21 Seborrhoeic dermatitis

Excludes: infective dermatitis (L30.3)

L21.0 Seborrhoea capitis

Cradle cap

L21.1 Seborrhoeic infantile dermatitis

L21.8	Other seborrhoeic dermatit	Hic
L21.0	Other seporthoeic dermati	LIS

L21.9 Seborrhoeic dermatitis, unspecified

L22 Diaper [napkin] dermatitis

Diaper or napkin:

- erythema
- rash

Psoriasiform napkin rash

L23 Allergic contact dermatitis

Includes: allergic contact eczema

Excludes: allergy NOS (T78.4)

dermatitis (of):

- NOS (L30.9)
- contact NOS (L25.9)
- diaper [napkin] (L22)
- due to substances taken internally (L27.-)
- eyelid (H01.1)
- irritant contact (L24.-)
- perioral (L71.0)

eczema of external ear (H60.5)

radiation-related disorders of the skin and subcutaneous tissue (L55-L59)

L23.0 Allergic contact dermatitis due to metals

Chromium Nickel

L23.1 Allergic contact dermatitis due to adhesives

L23.2 Allergic contact dermatitis due to cosmetics

L23.3 Allergic contact dermatitis due to drugs in contact with skin

Use additional external cause code (Chapter XX), if desired, to identify drug.

Excludes: allergic reaction NOS due to drugs (T88.7)

dermatitis due to ingested drugs and medicaments (L27.0-L27.1)

L23.4 Allergic contact dermatitis due to dyes

L23.5	Allergic contact dermatitis due to other chemical products Cement Insecticide Plastic Rubber
L23.6	Allergic contact dermatitis due to food in contact with skin <i>Excludes:</i> dermatitis due to ingested food (L27.2)
L23.7	Allergic contact dermatitis due to plants, except food
L23.8	Allergic contact dermatitis due to other agents
L23.9	Allergic contact dermatitis, unspecified cause Allergic contact eczema NOS
L24	Irritant contact dermatitis Includes: irritant contact eczema

Excludes: allergy NOS (T78.4)

dermatitis (of):

- NOS (L30.9)
- allergic contact (L23.-)
- contact NOS (L25.9)
- diaper [napkin] (L22)
- due to substances taken internally (L27.-)
- eyelid (H01.1)
- perioral (L71.0)

eczema of external ear (H60.5)

radiation-related disorders of the skin and subcutaneous tissue (L55-L59)

L24.0 Irritant contact dermatitis due to detergents

L24.1 Irritant contact dermatitis due to oils and greases

L24.2 Irritant contact dermatitis due to solvents

Solvents:

- chlorocompound
- cyclohexane
- ester
- glycol
- hydrocarbon
- ketone

L24.3 Irritant contact dermatitis due to cosmetics

L24.4 Irritant contact dermatitis due to drugs in contact with skin

Use additional external cause code (Chapter XX), if desired, to identify drug.

Excludes: allergic reaction NOS due to drugs (T88.7)

dermatitis due to ingested drugs and medicaments (L27.0-L27.1)

L24.5 Irritant contact dermatitis due to other chemical products

Cement Insecticide

L24.6 Irritant contact dermatitis due to food in contact with skin

Excludes: dermatitis due to ingested food (L27.2)

L24.7 Irritant contact dermatitis due to plants, except food

L24.8 Irritant contact dermatitis due to other agents

Dyes

L24.9 Irritant contact dermatitis, unspecified cause

Irritant contact eczema NOS

L25

Unspecified contact dermatitis

Includes: unspecified contact eczema

Excludes: allergy NOS (T78.4)

dermatitis (of):

- NOS (L30.9)
- allergic contact (L23.-)
- due to substances taken internally (L27.-)
- eyelid (H01.1)
- irritant contact (L24.-)
- perioral (L71.0)

eczema of external ear (H60.5)

radiation-related disorders of the skin and subcutaneous tissue (L55-L59)

L25.0 Unspecified contact dermatitis due to cosmetics

L25.1 Unspecified contact dermatitis due to drugs in contact with skin

Use additional external cause code (Chapter XX), if desired, to identify drug.

Excludes: allergic reaction NOS due to drugs (T88.7)

dermatitis due to ingested drugs and medicaments (L27.0-L27.1)

L25.2 Unspecified contact dermatitis due to dyes

L25.3 Unspecified contact dermatitis due to other chemical products

Cement Insecticide

L25.4 Unspecified contact dermatitis due to food in contact with skin

Excludes: dermatitis due to ingested food (L27.2)

L25.5 Unspecified contact dermatitis due to plants, except food

L25.8 Unspecified contact dermatitis due to other agents

L25.9 Unspecified contact dermatitis, unspecified cause

Contact:

- dermatitis (occupational) NOS
- eczema (occupational) NOS

Exfoliative dermatitis L26 Hebra's pityriasis Excludes: Ritter's disease (L00) Dermatitis due to substances taken internally L27 Excludes: adverse: • effect NOS of drugs (T88.7) • food reaction, except dermatitis (T78.0-T78.1) allergy NOS (T78.4) contact dermatitis (L23-L25) drug: • photoallergic response (L56.1) • phototoxic response (L56.0) urticaria (L50.-) L27.0 Generalized skin eruption due to drugs and medicaments Use additional external cause code (Chapter XX), if desired, to identify drug. L27.1 Localized skin eruption due to drugs and medicaments Use additional external cause code (Chapter XX), if desired, to identify drug. L27.2 Dermatitis due to ingested food **Excludes:** dermatitis due to food in contact with skin (L23.6, L24.6, L25.4) L27.8 Dermatitis due to other substances taken internally Dermatitis due to unspecified substance taken internally L27.9 Lichen simplex chronicus and prurigo L28 L28.0 Lichen simplex chronicus Circumscribed neurodermatitis Lichen NOS

L28.1

Prurigo nodularis

L28.2	Other prurigo Prurigo: NOS Hebra mitis Urticaria papulosa
L29	Pruritus Excludes: neurotic excoriation (L98.1) psychogenic pruritus (F45.8)
L29.0	Pruritus ani
L29.1	Pruritus scroti
L29.2	Pruritus vulvae
L29.3	Anogenital pruritus, unspecified
L29.8	Other pruritus
L29.9	Pruritus, unspecified Itch NOS
L30	Other dermatitis Excludes: dermatitis: • contact (L23-L25) • dry skin (L85.3) small plaque parapsoriasis (L41.3 stasis dermatitis (I83.1-I83.2)
L30.0	Nummular dermatitis
L30.1	Dyshidrosis [pompholyx]
L30.2	Cutaneous autosensitization Candidid [levurid] Dermatophytid Eczematid

L30.3	Infective dermatitis Infectious eczematoid dermatitis
L30.4	Erythema intertrigo
L30.5	Pityriasis alba
L30.8	Other specified dermatitis
L30.9	Dermatitis, unspecified Eczema NOS

Papulosquamous disorders (L40-L45)

L40	Psoriasis
L40.0	Psoriasis vulgaris Nummular psoriasis Plaque psoriasis
L40.1	Generalized pustular psoriasis Impetigo herpetiformis Von Zumbusch's disease
L40.2	Acrodermatitis continua
L40.3	Pustulosis palmaris et plantaris
L40.4	Guttate psoriasis
L40.5†	Arthropathic psoriasis (M07.0-M07.3*, M09.0*)
L40.8	Other psoriasis Flexural psoriasis
L40.9	Psoriasis, unspecified

L41	Parapsoriasis Excludes: poikiloderma vasculare atrophicans (L94.5)
L41.0	Pityriasis lichenoides et varioliformis acuta Mucha-Habermann disease
L41.1	Pityriasis lichenoides chronica
L41.2	Lymphomatoid papulosis
L41.3	Small plaque parapsoriasis
L41.4	Large plaque parapsoriasis
L41.5	Retiform parapsoriasis
L41.8	Other parapsoriasis
L41.9	Parapsoriasis, unspecified
L42	Pityriasis rosea
L43	Lichen planus Excludes: lichen planopilaris (L66.1)
L43.0	Hypertrophic lichen planus
L43.1	Bullous lichen planus
L43.2	Lichenoid drug reaction Use additional external cause code (Chapter XX), if desired, to identify drug.
L43.3	Subacute (active) lichen planus Lichen planus tropicus
L43.8	Other lichen planus
L43.9	Lichen planus, unspecified

L44	Other papulosquamous disorders
L44.0	Pityriasis rubra pilaris
L44.1	Lichen nitidus
L44.2	Lichen striatus
L44.3	Lichen ruber moniliformis
L44.4	Infantile papular acrodermatitis [Giannotti-Crosti]
L44.8	Other specified papulosquamous disorders
L44.9	Papulosquamous disorder, unspecified
L45*	Papulosquamous disorders in diseases classified elsewhere

Urticaria and erythema (L50-L54)

Excludes: Lyme disease (A69.2)

rosacea (L71.-)

L50 Urticaria

Excludes: allergic contact dermatitis (L23.-)

angioneurotic oedema (T78.3) hereditary angio-oedema (E84.1)

Quincke's oedema (T78.3)

urticaria:

- giant (T78.3)
- neonatorum (P83.8)
- papulosa (L28.2)
- pigmentosa (Q82.2)
- serum (T80.6)
- solar (L56.3)

L50.0 Allergic urticaria

L50.1	Idiopathic urticaria
L50.2	Urticaria due to cold and heat
L50.3	Dermatographic urticaria
L50.4	Vibratory urticaria
L50.5	Cholinergic urticaria
L50.6	Contact urticaria
L50.8	Other urticaria Urticaria: • chronic • recurrent periodic
L50.9	Urticaria, unspecified
L51	Erythema multiforme
L51.0	Nonbullous erythema multiforme
L51.1	Bullous erythema multiforme Stevens-Johnson syndrome
L51.2	Toxic epidermal necrolysis [Lyell]
L51.8	Other erythema multiforme
L51.9	Erythema multiforme, unspecified
L52	Erythema nodosum
L53	Other erythematous conditions Excludes: erythema: • ab igne (L59.0) • due to external agents in contact with skin (L23-L25) • intertrigo (L30.4)

L53.0	Toxic erythema Use additional external cause code (Chapter XX), if desired, to identify external agent.
	Excludes: neonatal erythema toxicum (P83.1)
L53.1	Erythema annulare centrifugum
L53.2	Erythema marginatum
L53.3	Other chronic figurate erythema
L53.8	Other specified erythematous conditions
L53.9	Erythematous condition, unspecified Erythema NOS Erythroderma NOS
L54	Erythema in diseases classified elsewhere
L54.0*	Erythema marginatum in acute rheumatic fever (I00†)
L54.8*	Erythema in other diseases classified elsewhere

Radiation-related disorders of the skin and subcutaneous tissue (L55-L59)

L55	Sunburn
L55.0	Sunburn of first degree
L55.1	Sunburn of second degree
L55.2	Sunburn of third degree
L55.8	Other sunburn
L55.9	Sunburn, unspecified

L56	Other acute skin changes due to ultraviolet radiation
L56.0	Drug phototoxic response Use additional external cause code (Chapter XX), if desired, to identify drug.
L56.1	Drug photoallergic response Use additional external cause code (Chapter XX), if desired, to identify drug.
L56.2	Photocontact dermatitis [berloque dermatitis]
L56.3	Solar urticaria
L56.4	Polymorphous light eruption
L56.8	Other specified acute skin changes due to ultraviolet radiation
L56.9	Acute skin change due to ultraviolet radiation, unspecified
L57	Skin changes due to chronic exposure to nonionizing radiation
L57.0	Actinic keratosis Keratosis: NOS senile solar
L57.1	Actinic reticuloid
L57.2	Cutis rhomboidalis nuchae
L57.3	Poikiloderma of Civatte
L57.4	Cutis laxa senilis Elastosis senilis
L57.5	Actinic granuloma

L57.8	Other skin changes due to chronic exposure to nonionizing radiation Farmer's skin Sailor's skin Solar dermatitis	
L57.9	Skin changes due to chronic exposure to nonionizing radiation, unspecified	
L58	Radiodermatitis	
L58.0	Acute radiodermatitis	
L58.1	Chronic radiodermatitis	
L58.9	Radiodermatitis, unspecified	
L59	Other disorders of skin and subcutaneous tissue related to radiation	
L59.0	Erythema ab igne [dermatitis ab igne]	
L59.8	Other specified disorders of skin and subcutaneous tissue related to radiation	
L59.9	Disorder of skin and subcutaneous tissue related to radiation, unspecified	
Disorders of skin appendages (L60-L75)		
Excludes:	congenital malformations of integument (Q84)	
L60	Nail disorders Excludes: clubbing of nails (R68.3) onychia and paronychia (L03.0)	
L60.0	Ingrowing nail	
L60.1	Onycholysis	
L60.2	Onychogryphosis	
L60.3	Nail dystrophy	

DISEASES OF THE SKIN AND SUBCUTANEOUS TISSUE

L60.4	Beau's lines
L60.5	Yellow nail syndrome
L60.8	Other nail disorders
L60.9	Nail disorder, unspecified
L62*	Nail disorders in diseases classified elsewhere
L62.0*	Clubbed nail pachydermoperiostosis (M89.4†)
L62.8*	Nail disorders in other diseases classified elsewhere
L63	Alopecia areata
L63.0	Alopecia (capitis) totalis
L63.1	Alopecia universalis
L63.2	Ophiasis
L63.8	Other alopecia areata
L63.9	Alopecia areata, unspecified
L64	Androgenic alopecia Includes: male-pattern baldness
L64.0	Drug-induced androgenic alopecia Use additional external cause code (Chapter XX), if desired, to identify drug.
L64.8	Other androgenic alopecia
L64.9	Androgenic alopecia, unspecified

L65	Other nonscarring hair loss Use additional external cause code (Chapter XX), if desired, to identify drug, if drug-induced.
	Excludes: trichotillomania (F63.3)
L65.0	Telogen effluvium
L65.1	Anagen effluvium
L65.2	Alopecia mucinosa
L65.8	Other specified nonscarring hair loss
L65.9	Nonscarring hair loss, unspecified Alopecia NOS
L66	Cicatricial alopecia [scarring hair loss]
L66.0	Pseudopelade
L66.1	Lichen planopilaris Follicular lichen planus
L66.2	Folliculitis decalvans
L66.3	Perifolliculitis capitis abscedens
L66.4	Folliculitis ulerythematosa reticulata
L66.8	Other cicatricial alopecia
L66.9	Cicatricial alopecia, unspecified
L67	Hair colour and hair shaft abnormalities Excludes: monilethrix (Q84.1) pili annulati (Q84.1) telogen effluvium (L65.0)
L67.0	Trichorrhexis nodosa

L67.1 Variations in hair colour

Canities

Greyness, hair (premature) Heterochromia of hair

Poliosis:

- NOS
- circumscripta, acquired
- L67.8 Other hair colour and hair shaft abnormalities

Fragilitas crinium

L67.9 Hair colour and hair shaft abnormality, unspecified

L68 Hypertrichosis

Includes: excess hair

Excludes: congenital hypertrichosis (Q84.2)

persistent lanugo (Q84.2)

L68.0 Hirsutism

Use additional external cause code (Chapter XX), if desired, to identify drug, if

drug-induced.

L68.1 Acquired hypertrichosis lanuginosa

Use additional external cause code (Chapter XX), if desired, to identify drug, if drug-induced.

arug-maucea.

L68.2 Localized hypertrichosis

L68.3 Polytrichia

L68.8 Other hypertrichosis

L68.9 Hypertrichosis, unspecified

I.70 Acne

Excludes: acne keloid (L73.0)

L70.0 Acne vulgaris

L70.1	Acne conglobata
L70.2	Acne varioliformis Acne necrotica miliaris
L70.3	Acne tropica
L70.4	Infantile acne
L70.5	Acné excoriée des jeunes filles
L70.8	Other acne
L70.9	Acne, unspecified
L71	Rosacea
L71.0	Perioral dermatitis Use additional external cause code (Chapter XX), if desired, to identify drug, if drug-induced.
L71.1	Rhinophyma
L71.8	Other rosacea
L71.9	Rosacea, unspecified
L72	Follicular cysts of skin and subcutaneous tissue
L72.0	Epidermal cyst
L72.1	Trichilemmal cyst Pilar cyst Sebaceous cyst
L72.2	Steatocystoma multiplex
L72.8	Other follicular cysts of skin and subcutaneous tissue
L72.9	Follicular cyst of skin and subcutaneous tissue, unspecified

DISEASES OF THE SKIN AND SUBCUTANEOUS TISSUE

L73	Other follicular disorders
L73.0	Acne keloid
L73.1	Pseudofolliculitis barbae
L73.2	Hidradenitis suppurativa
L73.8	Other specified follicular disorders Sycosis barbae
L73.9	Follicular disorder, unspecified
L74	Eccrine sweat disorders Excludes: hyperhidrosis (R61)
L74.0	Miliaria rubra
L74.1	Miliaria crystallina
L74.2	Miliaria profunda Miliaria tropicalis
L74.3	Miliaria, unspecified
L74.4	Anhidrosis Hypohidrosis
L74.8	Other eccrine sweat disorders
L74.9	Eccrine sweat disorder, unspecified Sweat gland disorder NOS

L75	Apocrine sv Excludes:	veat disorders dyshidrosis [pompholyx] (L30.1)
		hidradenitis suppurativa (L73.2)
L75.0	Bromhidros	sis
L75.1	Chromhidre	osis
L75.2	Apocrine m Fox-Fordyce	
L75.8	Other apoci	rine sweat disorders
L75.9	Apocrine sweat disorder, unspecified	
Other disord (L80-L99)	lers of the s	kin and subcutaneous tissue
L80	Vitiligo	
L81	Other disor Excludes:	ders of pigmentation birthmark NOS (Q82.5) naevus - see Alphabetical Index Peutz-Jeghers syndrome (Q85.8)
L81.0	Postinflamn	natory hyperpigmentation
L81.1	Chloasma	
L81.2	Freckles	
L81.3	Café au lait	spots
L81.4	Other melan Lentigo	nin hyperpigmentation
L81.5	Leukoderm	a, not elsewhere classified
L81.6	Other disor	ders of diminished melanin formation

L81.7 Pigmented purpuric dermatosis Angioma serpiginosum L81.8 Other specified disorders of pigmentation Iron pigmentation Tattoo pigmentation L81.9 Disorder of pigmentation, unspecified Seborrhoeic keratosis L82 Dermatosis papulosa nigra Leser-Trélat disease **Acanthosis nigricans** L83 Confluent and reticulated papillomatosis **Corns and callosities** Callus Clavus Other epidermal thickening L85 Excludes: hypertrophic disorders of skin (L91.-) L85.0 **Acquired ichthyosis** Excludes: congenital ichthyosis (Q80.-) L85.1 Acquired keratosis [keratoderma] palmaris et plantaris inherited keratosis palmaris et plantaris (Q82.8) L85.2 **Keratosis punctata (palmaris et plantaris)** L85.3 Xerosis cutis Dry skin dermatitis L85.8 Other specified epidermal thickening Cutaneous horn L85.9 **Epidermal thickening, unspecified**

L86*	Keratoderma in diseases classified elsewhere		
	Follicular keratosis due to a vitamin A		
	Xeroderma deficiency (E50.8†)		
L87	Transepidermal elimination disorders		
	Excludes: granuloma annulare (perforating) (L92.0)		
L87.0	Keratosis follicularis et parafollicularis in cutem penetrans [Kyrle] Hyperkeratosis follicularis penetrans		
L87.1	Reactive perforating collagenosis		
L87.2	Elastosis perforans serpiginosa		
L87.8	Other transepidermal elimination disorders		
L87.9	Transepidermal elimination disorder, unspecified		
L88	Pyoderma gangrenosum Dermatitis gangrenosa Phagedenic pyoderma		
L89	Decubitus ulcer Bedsore		
	Plaster ulcer		
	Pressure ulcer		
	Excludes: decubitus (trophic) ulcer of cervix (uteri) (N86)		
L90	Atrophic disorders of skin		
L90.0	Lichen sclerosus et atrophicus		
	 Excludes: lichen sclerosus of external genital organs: female (N90.4) male (N48.0) 		
L90.1	Anetoderma of Schweninger-Buzzi		
L90.2	Anetoderma of Jadassohn-Pellizzari		

L90.3 Atrophoderma of Pasini and Pierini L90.4 Acrodermatitis chronica atrophicans Scar conditions and fibrosis of skin L90.5 Adherent scar (skin) Cicatrix Disfigurement due to scar Scar NOS Excludes: hypertrophic scar (L91.0) keloid scar (L91.0) L90.6 Striae atrophicae L90.8 Other atrophic disorders of skin L90.9 Atrophic disorder of skin, unspecified Hypertrophic disorders of skin L91 L91.0 **Keloid scar** Hypertrophic scar Keloid Excludes: acne keloid (L73.0) scar NOS (L90.5) L91.8 Other hypertrophic disorders of skin L91.9 Hypertrophic disorder of skin, unspecified Granulomatous disorders of skin and subcutaneous tissue L92 Excludes: actinic granuloma (L57.5) L92.0 Granuloma annulare Perforating granuloma annulare L92.1 Necrobiosis lipoidica, not elsewhere classified Excludes: that associated with diabetes mellitus (E10-E14)

L92.2	Granuloma faciale [eosinophilic granuloma of skin]	
L92.3	Foreign body granuloma of skin and subcutaneous tissue	
L92.8	Other granulomatous disorders of skin and subcutaneous tissue	
L92.9	Granulomatous disorder of skin and subcutaneous tissue, unspecified	
L93	Lupus erythematosus Excludes: lupus: • exedens (A18.4) • vulgaris (A18.4) scleroderma (M34) systemic lupus erythematosus (M32)	
	Use additional external cause code (Chapter XX), if desired, to identify drug, if drug-induced.	
L93.0	Discoid lupus erythematosus Lupus erythematosus NOS	
L93.1	Subacute cutaneous lupus erythematosus	
L93.2	Other local lupus erythematosus Lupus: • erythematosus profundus • panniculitis	
L94	Other localized connective tissue disorders Excludes: systemic connective tissue disorders (M30-M36)	
L94.0	Localized scleroderma [morphea] Circumscribed scleroderma	
L94.1	Linear scleroderma En coup de sabre lesion	
L94.2	Calcinosis cutis	
L94.3	Sclerodactyly	

L94.4	Gottron's papules		
L94.5	Poikiloderma vasculare atrophicans		
L94.6	Ainhum		
L94.8	Other specified localized connective tissue disorders		
L94.9	Localized connective tissue disorder, unspecified		
L95	Vasculitis limited to skin, not elsewhere classified Excludes: angioma serpiginosum (L81.7) Henoch(-Schönlein) purpura (D69.0) hypersensitivity angiitis (M31.0) panniculitis (of): NOS (M79.3) lupus (L93.2) neck and back (M54.0) relapsing [Weber-Christian] (M35.6) polyarteritis nodosa (M30.0) rheumatoid vasculitis (M05.2) serum sickness (T80.6) urticaria (L50) Wegener's granulomatosis (M31.3)		
L95.0	Livedoid vasculitis Atrophie blanche (en plaque)		
L95.1	Erythema elevatum diutinum		
L95.8	Other vasculitis limited to skin		
L95.9	Vasculitis limited to skin, unspecified		
L97	Ulcer of lower limb, not elsewhere classified Excludes: decubitus ulcer (L89) gangrene (R02) skin infections (L00-L08) specific infections classified to A00-B99 varicoseulcer (I83.0, I83.2)		

Other disorders of skin and subcutaneous tissue, not elsewhere classified L98 L98.0 Pyogenic granuloma L98.1 **Factitial dermatitis** Neurotic excoriation L98.2 Febrile neutrophilic dermatosis [Sweet] L98.3 **Eosinophilic cellulitis [Wells]** L98.4 Chronic ulcer of skin, not elsewhere classified Chronic ulcer of skin NOS Tropical ulcer NOS Ulcer of skin NOS Excludes: decubitus ulcer (L89) gangrene (R02) skin infections (L00-L08) specific infections classified to A00-B99 ulcer of lower limb NEC (L97) varicose ulcer (I83.0, I83.2) L98.5 **Mucinosis of skin** Focal mucinosis Lichen myxoedematosus focal oral mucinosis (K13.7) Excludes: myxoedema (E03.9) L98.6 Other infiltrative disorders of skin and subcutaneous tissue Excludes: hyalinosis cutis et mucosae (E78.8) L98.8 Other specified disorders of skin and subcutaneous tissue L98.9 Disorder of skin and subcutaneous tissue, unspecified

L99

Other disorders of skin and subcutaneous tissue in diseases classified elsewhere

L99.0*

Amyloidosis of skin (E85.-†)

Lichen amyloidosis Macular amyloid

L99.8*

Other specified disorders of skin and subcutaneous tissue in diseases classified elsewhere

Syphilitic:

- alopecia (A51.3†)
- leukoderma (A51.3†, A52.7†)

Diseases of the musculoskeletal system and connective tissue (M00-M99)

Excludes: certain conditions originating in the perinatal period (P00-P96)

certain disorders of the temporomandibular joint (K07.6)

certain infectious and parasitic diseases (A00-B99)

compartment syndrome (T79.6)

complications of pregnancy, childbirth and the puerperium (O00-O99)

congenital malformations, deformations and chromosomal abnormalities (Q00-Q99)

endocrine, nutritional and metabolic diseases (E00-E90)

injury, poisoning and certain other consequences of external causes (S00-T98)

neoplasms (C00-D48)

symptoms, signs and abnormal clinical and laboratory findings, not elsewhere

classified (R00-R99)

This chapter contains the following blocks:

M00-M25 Arthropathies

M00-M03 Infectious arthropathies

M05-M14 Inflammatory polyarthropathies

M15-M19 Arthrosis

M20-M25 Other joint disorders

M30-M36 Systemic connective tissue disorders

M40-M54 Dorsopathies

M40-M43 Deforming dorsopathies

M45-M49 Spondylopathies M50-M54 Other dorsopathies

M60-M79 Soft tissue disorders

M60-M63 Disorders of muscles

M65-M68 Disorders of synovium and tendon

M70-M79 Other soft tissue disorders

M80-M94 Osteopathies and chondropathies

M80-M85 Disorders of bone density and structure

M86-M90 Other osteopathies M91-M94 Chondropathies

M95-M99 Other disorders of the musculoskeletal system and connective tissue

Asterisk categories for this chapter are provided as follows:

M01*	Direct infections of joint in infectious and parasitic diseases classified elsewhere
M03*	Postinfective and reactive arthropathies in diseases classified elsewhere
M07*	Psoriatic and enteropathic arthropathies
M09*	Juvenile arthritis in diseases classified elsewhere
M14*	Arthropathies in other diseases classified elsewhere
M36*	Systemic disorders of connective tissue in diseases classified elsewhere
M49*	Spondylopathies in diseases classified elsewhere
M63*	Disorders of muscle in diseases classified elsewhere
M68*	Disorders of synovium and tendon in diseases classified elsewhere
M73*	Soft tissue disorders in diseases classified elsewhere
M82*	Osteoporosis in diseases classified elsewhere
M90*	Osteopathies in diseases classified elsewhere

Site of musculoskeletal involvement

The following subclassification to indicate the site of involvement is provided for optional use with appropriate categories in Chapter XIII. As local extensions or specialty adaptations may vary in the number of characters used, it is suggested that the supplementary site subclassification be placed in an identifiably separate position (e.g. in an additional box). Different subclassifications for use with derangement of knee, dorsopathies, and biomechanical lesions not elsewhere classified are given on pages XIII-18, XIII-26 and XIII-59 respectively.

0 Multiple sites

1 Shoulder region	clavicle scapula	acromioclavicular glenohumeral joints sternoclavicular
2 Upper arm	humerus	elbow joint
3 Forearm	radius ulna	wrist joint
4 Hand	carpus fingers metacarpus	joints between these bones

DISEASES OF THE MUSCULOSKELETAL SYSTEM AND CONNECTIVE TISSUE

5 Pelvic region and thigh buttock hip (joint)

femur sacroiliac joint

pelvis

6 Lower leg fibula knee joint

tibia

7 Ankle and foot metatarsus ankle joint

tarsus other joints in foot

toes

8 Other head

neck ribs skull trunk

vertebral column

9 Site unspecified

Arthropathies (M00-M25)

Disorders affecting predominantly peripheral (limb) joints

Infectious arthropathies (M00-M03)

Note: This block comprises arthropathies due to microbiological agents.

Distinction is made between the following types of etiological relationship:

- (a) direct infection of joint, where organisms invade synovial tissue and microbial antigen is present in the joint;
- (b) indirect infection, which may be of two types: a *reactive arthropathy*, where microbial infection of the body is established but neither organisms nor antigens can be identified in the joint, and a *postinfective arthropathy*, where microbial antigen is present but recovery of an organism is inconstant and evidence of local multiplication is lacking.

MOO	[See site code pages XIII-2—XIII-3]
M00.0	Staphylococcal arthritis and polyarthritis
M00.1	Pneumococcal arthritis and polyarthritis
M00.2	Other streptococcal arthritis and polyarthritis
M00.8	Arthritis and polyarthritis due to other specified bacterial agents Use additional code (B95-B96), if desired, to identify bacterial agent.

M00.9 Pyogenic arthritis, unspecified

Pyogenic arthritis

Infective arthritis NOS

Moo

M01*

Direct infections of joint in infectious and parasitic diseases classified elsewhere

[See site code pages XIII-2–XIII-3]

Excludes: arthropathy in sarcoidosis (M14.8*)

postinfective and reactive arthropathy (M03.-*)

M01.0* Meningococcal arthritis (A39.8†)

Excludes: postmeningococcal arthritis (M03.0*)

M01.1* Tuberculous arthritis (A18.0†)

Excludes: of spine (M49.0*)

M01.2* Arthritis in Lyme disease (A69.2†)

M01.3* Arthritis in other bacterial diseases classified elsewhere

Arthritis in:

• leprosy [Hansen's disease] (A30.-†)

• localized salmonella infection (A02.2†)

• typhoid or paratyphoid fever (A01.-†)

Gonococcal arthritis (A54.4†)

M01.4* Rubella arthritis (B06.8†)

M01.5* Arthritis in other viral diseases classified elsewhere

Arthritis in:

• mumps (B26.8†)

• O'nyong-nyong fever (A92.1†)

M01.6* Arthritis in mycoses (B35-B49†)

M01.8* Arthritis in other infectious and parasitic diseases classified elsewhere

M02 Reactive arthropathies

[See site code pages XIII-2—XIII-3]

Excludes: Behçet's disease (M35.2)

rheumatic fever (I00)

M02.0 Arthropathy following intestinal bypass

M02.1 Postdysenteric arthropathy

M02.2 Postimmunization arthropathy

M02.3 Reiter's disease

M02.8 Other reactive arthropathies

M02.9 Reactive arthropathy, unspecified

M03* Postinfective and reactive arthropathies in diseases classified elsewhere

[See site code pages XIII-2—XIII-3]

Excludes: direct infections of joint in infectious and parasitic diseases classified

elsewhere (M01.-*)

M03.0* Postmeningococcal arthritis (A39.8†)

Excludes: meningococcal arthritis (M01.0*)

M03.1* Postinfective arthropathy in syphilis

Clutton's joints (A50.5†)

Excludes: Charcot's or tabetic arthropathy (M14.6*)

M03.2* Other postinfectious arthropathies in diseases classified elsewhere

Postinfectious arthropathy in:

• enteritis due to *Yersinia enterocolitica* (A04.6†)

• viral hepatitis (B15-B19†)

Excludes: viral arthropathies (M01.4-M01.5*)

M03.6* Reactive arthropathy in other diseases classified elsewhere

Arthropathy in infective endocarditis (I33.0†)

Inflammatory polyarthropathies (M05-M14)

M05

Seropositive rheumatoid arthritis

[See site code pages XIII-2—XIII-3]

Excludes: rheumatic fever (I00)

rheumatoid arthritis (of):

- juvenile (M08.-)
- spine (M45)

M05.0 Felty's syndrome

Rheumatoid arthritis with splenoadenomegaly and leukopenia

M05.1† Rheumatoid lung disease (J99.0*)

M05.2 Rheumatoid vasculitis

M05.3† Rheumatoid arthritis with involvement of other organs and systems

Rheumatoid:

- carditis (I52.8*)
- endocarditis (I39.-*)
- myocarditis (I41.8*)
- myopathy (G73.7*)
- pericarditis (I32.8*)
- polyneuropathy (G63.6*)

M05.8 Other seropositive rheumatoid arthritis

M05.9 Seropositive rheumatoid arthritis, unspecified

M06 Other rheumatoid arthritis

[See site code pages XIII-2—XIII-3]

M06.0 Seronegative rheumatoid arthritis

M06.1 Adult-onset Still's disease

Excludes: Still's disease NOS (M08.2)

M06.2 Rheumatoid bursitis

M06.3 Rheumatoid nodule M06.4 **Inflammatory polyarthropathy** Excludes: polyarthritis NOS (M13.0) M06.8 Other specified rheumatoid arthritis M06.9 Rheumatoid arthritis, unspecified **Psoriatic and enteropathic arthropathies** M07* [See site code pages XIII-2—XIII-3] Excludes: iuvenile psoriatic and enteropathic arthropathies (M09.-*) M07.0* Distal interphalangeal psoriatic arthropathy (L40.5†) M07.1* **Arthritis mutilans (L40.5†)** M07.2* Psoriatic spondylitis (L40.5†) M07.3* Other psoriatic arthropathies (L40.5†) M07.4* Arthropathy in Crohn's disease [regional enteritis] (K50.-†) M07.5* **Arthropathy in ulcerative colitis (K51.-†)** M07.6* Other enteropathic arthropathies Juvenile arthritis M08[See site code pages XIII-2—XIII-3] Includes: arthritis in children, with onset before 16th birthday and lasting longer than 3 months Excludes: Felty's syndrome (M05.0) juvenile dermatomyositis (M33.0) Juvenile rheumatoid arthritis M08.0

Juvenile rheumatoid arthritis with or without rheumatoid factor

DISEASES OF THE MUSCULOSKELETAL SYSTEM AND CONNECTIVE TISSUE

M08.1 Juvenile ankylosing spondylitis

Excludes: ankylosing spondylitis in adults (M45)

M08.2 Juvenile arthritis with systemic onset

Still's disease NOS

Excludes: adult-onset Still's disease (M06.1)

M08.3 Juvenile polyarthritis (seronegative)

Chronic juvenile polyarthritis

M08.4 Pauciarticular juvenile arthritis

M08.8 Other juvenile arthritis

M08.9 Juvenile arthritis, unspecified

M09* Juvenile arthritis in diseases classified elsewhere

[See site code pages XIII-2—XIII-3]

Excludes: arthropathy in Whipple's disease (M14.8*)

M09.0* Juvenile arthritis in psoriasis (L40.5†)

M09.1* Juvenile arthritis in Crohn's disease [regional enteritis] (K50.-†)

M09.2* Juvenile arthritis in ulcerative colitis (K51.-†)

M09.8* Juvenile arthritis in other diseases classified elsewhere

M10 Gout

[See site code pages XIII-2—XIII-3]

M10.0 Idiopathic gout

Gouty bursitis Primary gout

Urate tophus of heart† (I43.8*)

M10.1 Lead-induced gout

M10.2 Drug-induced gout

Use additional external cause code (Chapter XX), if desired, to identify drug.

M10.3	Gout due to impairment of renal function
M10.4	Other secondary gout
M10.9	Gout, unspecified
M11	Other crystal arthropathies [See site code pages XIII-2—XIII-3]
M11.0	Hydroxyapatite deposition disease
M11.1	Familial chondrocalcinosis
M11.2	Other chondrocalcinosis Chondrocalcinosis NOS
M11.8	Other specified crystal arthropathies
M11.9	Crystal arthropathy, unspecified
M12	Other specific arthropathies [See site code pages XIII-2—XIII-3]
	Excludes: arthropathy NOS (M13.9) arthrosis (M15-M19) cricoarytenoid arthropathy (J38.7)
M12.0	Chronic postrheumatic arthropathy [Jaccoud]
M12.1	Kaschin-Beck disease
M12.2	Villonodular synovitis (pigmented)
M12.3	Palindromic rheumatism
M12.4	Intermittent hydrarthrosis

M12.5 Traumatic arthropathy

Excludes: post-traumatic arthrosis (of):

- NOS (M19.1)
- first carpometacarpal joint (M18.2-M18.3)
- hip (M16.4-M16.5)
- knee (M17.2-M17.3)
- other single joints (M19.1)

M12.8 Other specific arthropathies, not elsewhere classified

Transient arthropathy

M13 Other arthritis

[See site code pages XIII-2—XIII-3]

Excludes: arthrosis (M15-M19)

M13.0 Polyarthritis, unspecified

M13.1 Monoarthritis, not elsewhere classified

M13.8 Other specified arthritis

Allergic arthritis

M13.9 Arthritis, unspecified

Arthropathy NOS

M14* Arthropathies in other diseases classified elsewhere

Excludes: arthropathy in:

- haematological disorders (M36.2-M36.3*)
 - hypersensitivity reactions (M36.4*)
 - neoplastic disease (M36.1*) neuropathic spondylopathy (M49.4*) psoriatic and enteropathic arthropathies (M07.-*)

• juvenile (M09.-*)

M14.0* Gouty arthropathy due to enzyme defects and other inherited disorders

Gouty arthropathy in:

- Lesch-Nyhan syndrome (E79.1†)
- sickle-cell disorders (D57.-†)

M14.1* Crystal arthropathy in other metabolic disorders

Crystal arthropathy in hyperparathyroidism (E21.-†)

M14.2* Diabetic arthropathy (E10-E14† with common fourth character .6)

Excludes: diabetic neuropathic arthropathy (M14.6*)

M14.3* Lipoid dermatoarthritis (E78.8†)

M14.4* Arthropathy in amyloidosis (E85.-†)

M14.5* Arthropathies in other endocrine, nutritional and metabolic disorders

Arthropathy in:

- acromegaly and pituitary gigantism (E22.0†)
- haemochromatosis (E83.1†)
- hypothyroidism (E00-E03†)
- thyrotoxicosis [hyperthyroidism] (E05.-†)

M14.6* Neuropathic arthropathy

Charcot's or tabetic arthropathy (A52.1†)

Diabetic neuropathic arthropathy (E10-E14† with common fourth character .6)

M14.8* Arthropathies in other specified diseases classified elsewhere

Arthropathy in:

- erythema:
 - multiforme (L51.-†)
 - nodosum (L52†)
- sarcoidosis (D86.8†)
- Whipple's disease (K90.8†)

Arthrosis (M15-M19)

Note: In this block the term osteoarthritis is used as a synonym for arthrosis or

osteoarthrosis. The term primary has been used with its customary clinical meaning

of no underlying or determining condition identified.

Excludes: osteoarthritis of spine (M47.-)

M15 Polyarthrosis

Includes: arthrosis with mention of more than one site

Excludes: bilateral involvement of single joint (M16-M19)

M15.0 Primary generalized (osteo)arthrosis

DISEASES OF THE MUSCULOSKELETAL SYSTEM AND CONNECTIVE TISSUE

M15.1	Heberden's nodes (with arthropathy)
M15.2	Bouchard's nodes (with arthropathy)
M15.3	Secondary multiple arthrosis Post-traumatic polyarthrosis
M15.4	Erosive (osteo)arthrosis
M15.8	Other polyarthrosis
M15.9	Polyarthrosis, unspecified Generalized osteoarthritis NOS
M16	Coxarthrosis [arthrosis of hip]
M16.0	Primary coxarthrosis, bilateral
M16.1	Other primary coxarthrosis Primary coxarthrosis: NOS unilateral
M16.2	Coxarthrosis resulting from dysplasia, bilateral
M16.3	Other dysplastic coxarthrosis Dysplastic coxarthrosis: NOS unilateral
M16.4	Post-traumatic coxarthrosis, bilateral
M16.5	Other post-traumatic coxarthrosis Post-traumatic coxarthrosis: NOS unilateral
M16.6	Other secondary coxarthrosis, bilateral

M16.7	Other secondary coxarthrosis Secondary coxarthrosis: NOS unilateral
M16.9	Coxarthrosis, unspecified
M17	Gonarthrosis [arthrosis of knee]
M17.0	Primary gonarthrosis, bilateral
M17.1	Other primary gonarthrosis Primary gonarthrosis: NOS unilateral
M17.2	Post-traumatic gonarthrosis, bilateral
M17.3	Other post-traumatic gonarthrosis Post-traumatic gonarthrosis: NOS unilateral
M17.4	Other secondary gonarthrosis, bilateral
M17.5	Other secondary gonarthrosis Secondary gonarthrosis: NOS unilateral
M17.9	Gonarthrosis, unspecified
M18	Arthrosis of first carpometacarpal joint
M18.0	Primary arthrosis of first carpometacarpal joints, bilateral
M18.1	Other primary arthrosis of first carpometacarpal joint

Primary arthrosis of first carpometacarpal joint:

NOSunilateral

M18.2	Post-traumatic arthrosis of first car	rpometacarpal joints, bilateral
-------	---------------------------------------	---------------------------------

M18.3 Other post-traumatic arthrosis of first carpometacarpal joint

Post-traumatic arthrosis of first carpometacarpal joint:

- NOS
- unilateral

M18.4 Other secondary arthrosis of first carpometacarpal joints, bilateral

M18.5 Other secondary arthrosis of first carpometacarpal joint

Secondary arthrosis of first carpometacarpal joint:

- NOS
- unilateral

M18.9 Arthrosis of first carpometacarpal joint, unspecified

M19 Other arthrosis

[See site code pages XIII-2—XIII-3]

Excludes: arthrosis of spine (M47.-)

hallux rigidus (M20.2) polyarthrosis (M15.-)

M19.0 Primary arthrosis of other joints

Primary arthrosis NOS

M19.1 Post-traumatic arthrosis of other joints

Post-traumatic arthrosis NOS

M19.2 Other secondary arthrosis

Secondary arthrosis NOS

M19.8 Other specified arthrosis

M19.9 Arthrosis, unspecified

M19.90 Advanced arthrosis

Grave arthrosis Severe arthrosis

Other joint disorders (M20-M25)

Excludes: joints of the spine (M40-M54)

M20

Acquired deformities of fingers and toes

Excludes: acquired absence of fingers and toes (Z89.-)

congenital:

• absence of fingers and toes (Q71.3, Q72.3)

• deformities and malformations of fingers and toes (Q66.-,

Q68-Q70, Q74.-)

M20.0 Deformity of finger(s)

Boutonnière and swan-neck deformities

Excludes: clubbing of fingers (R68.3)

palmar fascial fibromatosis [Dupuytren] (M72.0)

trigger finger (M65.3)

M20.1 Hallux valgus (acquired)

Bunion

M20.2 Hallux rigidus

M20.3 Other deformity of hallux (acquired)

Hallux varus

M20.4 Other hammer toe(s) (acquired)

M20.5 Other deformities of toe(s) (acquired)

M20.6 Acquired deformity of toe(s), unspecified

M21	Other acquired deformities of limbs [See site code pages XIII-2—XIII-3]	
	 Excludes: acquired absence of limb (Z89) acquired deformities of fingers or toes (M20) congenital: absence of limbs (Q71-Q73) deformities and malformations of limbs (Q65-Q66, Q68-Q74) coxa plana (M91.2) 	
M21.0	Valgus deformity, not elsewhere classified Excludes: metatarsus valgus (Q66.6) talipes calcaneovalgus (Q66.4)	
M21.1	Varus deformity, not elsewhere classified Excludes: metatarsus varus (Q66.2) tibia vara (M92.5)	
M21.2	Flexion deformity	
M21.3	Wrist or foot drop (acquired)	
M21.4	Flat foot [pes planus] (acquired) Excludes: congenital pes planus (Q66.5)	
M21.5	Acquired clawhand, clubhand, clawfoot and clubfoot Excludes: clubfoot, not specified as acquired (Q66.8)	
M21.6	Other acquired deformities of ankle and foot Excludes: deformities of toe (acquired) (M20.1-M20.6)	
M21.7	Unequal limb length (acquired)	
M21.8	Other specified acquired deformities of limbs	
M21.9	Acquired deformity of limb, unspecified	
M22	Disorders of patella Excludes: dislocation of patella (S83.0)	
M22.0	Recurrent dislocation of patella	

M22.1	Recurrent subluxation of patella	
M22.2	Patellofemoral disorders	
M22.3	Other derangements of patella	
M22.4	Chondromalacia patellae	
M22.8	Other disorders of patella	
M22.9	Disorder of patella, unspecified	
M23	Internal derangement of knee The following supplementary subclassification to indicate the site of involvement is provided for optional use with appropriate subcategories in M23; see also note on page XIII-2.	
	0 Multiple sites	
	1 Anterior cruciate ligament or Anterior horn of medial meniscus	
	2 Posterior cruciate ligament or Posterior horn of medial meniscus	
	3 Medial collateral ligament or Other and unspecified medial meniscus	
	4 Lateral collateral ligament or Anterior horn of lateral meniscus	
	5 Posterior horn of lateral meniscus	
	6 Other and unspecified lateral meniscus	
	7 Capsular ligament	
	9 Unspecified ligament or Unspecified meniscus	
	Excludes: ankylosis (M24.6) current injury - see injury to the knee and lower leg (S80-S89) deformity of knee (M21) disorders of patella (M22) osteochondritis dissecans (M93.2) recurrent dislocation or subluxation (M24.4) • patella (M22.0-M22.1)	
M23.0	Cystic meniscus	

M23.1

Discoid meniscus (congenital)

M23.2 Derangement of meniscus due to old tear or injury

Old bucket-handle tear

M23.3 Other meniscus derangements

Degenerate
Detached
Retained
meniscus

M23.4 Loose body in knee

M23.5 Chronic instability of knee

M23.6 Other spontaneous disruption of ligament(s) of knee

M23.8 Other internal derangements of knee

Laxity of ligament of knee Snapping knee

M23.9 Internal derangement of knee, unspecified

M24 Other specific joint derangements

[See site code pages XIII-2—XIII-3]

Excludes: current injury - see injury of joint by body region

ganglion (M67.4) snapping knee (M23.8)

temporomandibular joint disorders (K07.6)

M24.0 Loose body in joint

Excludes: loose body in knee (M23.4)

M24.1 Other articular cartilage disorders

Excludes: chondrocalcinosis (M11.1-M11.2)

internal derangement of knee (M23.-) metastatic calcification (E83.5)

ochronosis (E70.2)

M24.2 Disorder of ligament

Instability secondary to old ligament injury

Ligamentous laxity NOS

Excludes: familial ligamentous laxity (M35.7)

knee (M23.5-M23.8)

M24.3 Pathological dislocation and subluxation of joint, not elsewhere classified

Excludes: dislocation or displacement of joint:

- congenital see congenital malformations and deformations of the musculoskeletal system (Q65-Q79)
- current injury see injury of joints and ligaments by body region
- recurrent (M24.4)

M24.4 Recurrent dislocation and subluxation of joint

Excludes: patella (M22.0-M22.1)

vertebral subluxation (M43.3-M43.5)

M24.5 Contracture of joint

Excludes: acquired deformities of limbs (M20-M21)

contracture of tendon (sheath) without contracture of joint (M67.1)

Dupuytren's contracture (M72.0)

M24.6 Ankylosis of joint

Excludes: spine (M43.2)

stiffness of joint without ankylosis (M25.6)

M24.7 Protrusio acetabuli

M24.8 Other specific joint derangements, not elsewhere classified

Irritable hip

Excludes: that involving iliotibial band syndrome (M76.3)

M24.9 Joint derangement, unspecified

Other joint disorders, not elsewhere classified

[See site code pages XIII-2—XIII-3]

Excludes: abnormality of gait and mobility (R26.-)

calcification of:

- bursa (M71.4)
- shoulder (joint) (M75.3)
- tendon (M65.2)

deformities classified to M20-M21 difficulty in walking (R26.2)

M25.0 Haemarthrosis

Excludes: current injury - see injury of joint by body region

M25.1 Fistula of joint M25.2 Flail joint M25.3 Other instability of joint Excludes: instability of joint secondary to: • old ligament injury (M24.2) • removal of joint prosthesis (M96.8) M25.4 **Effusion of joint** Excludes: hydrarthrosis of yaws (A66.6) M25.5 Pain in joint M25.6 Stiffness of joint, not elsewhere classified M25.7 Osteophyte M25.8 Other specified joint disorders M25.9 Joint disorder, unspecified Systemic connective tissue disorders (M30-M36)Includes: autoimmune disease: NOS systemic collagen (vascular) disease: NOS systemic

Excludes: autoimmune disease, single organ or single cell-type (code to relevant condition category)

M30 Polyarteritis nodosa and related conditions

M30.0 Polyarteritis nodosa

M30.1	Polyarteritis with lung involvement [Churg-Strauss] Allergic granulomatous angiitis		
M30.2	Juvenile polyarteritis		
M30.3	Mucocutaneous lymph node syndrome [Kawasaki]		
M30.8	Other conditions related to polyarteritis nodosa Polyangiitis overlap syndrome		
M31	Other necrotizing vasculopathies		
M31.0	Hypersensitivity angiitis Goodpasture's syndrome		
M31.1	Thrombotic microangiopathy Thrombotic thrombocytopenic purpura		
M31.2	Lethal midline granuloma		
M31.3	Wegener's granulomatosis Necrotizing respiratory granulomatosis		
M31.4	Aortic arch syndrome [Takayasu]		
M31.5	Giant cell arteritis with polymyalgia rheumatica		
M31.6	Other giant cell arteritis		
M31.7	Microscopic polyangiitis Microscopic polyarteritis		
	Excludes: polyarteritis nodosa (M30.0)		
M31.8	Other specified necrotizing vasculopathies Hypocomplementaemic vasculitis		
M31.9	Necrotizing vasculopathy, unspecified		

Systemic lupus erythematosus M32 Excludes: lupus erythematosus (discoid) (NOS) (L93.0) M32.0 **Drug-induced systemic lupus erythematosus** Use additional external cause code (Chapter XX), if desired, to identify drug. Systemic lupus erythematosus with organ or system involvement M32.1† Libman-Sacks disease (I39.-*) Lupus pericarditis (I32.8*) Systemic lupus erythematosus with: • kidney involvement (N08.5*, N16.4*) • lung involvement (J99.1*) M32.8 Other forms of systemic lupus erythematosus M32.9 Systemic lupus erythematosus, unspecified **Dermatopolymyositis** M33 M33.0 Juvenile dermatomyositis M33.1 Other dermatomyositis M33.2 **Polymyositis** M33.9 Dermatopolymyositis, unspecified **Systemic sclerosis** M34 Includes: scleroderma Excludes: scleroderma: • circumscribed (L94.0) • neonatal (P83.8) M34.0 **Progressive systemic sclerosis** M34.1 **CR(E)ST syndrome**

Combination of calcinosis, Raynaud's phenomenon, (o)esophageal dysfunction,

sclerodactyly, telangiectasia

M34.2 Systemic sclerosis induced by drugs and chemicals

Use additional external cause code (Chapter XX), if desired, to identify cause.

M34.8 Other forms of systemic sclerosis

Systemic sclerosis with:

- lung involvement† (J99.1*)
- myopathy† (G73.7*)

M34.9 Systemic sclerosis, unspecified

M35 Other systemic involvement of connective tissue

Excludes: reactive perforating collagenosis (L87.1)

M35.0 Sicca syndrome [Sjögren]

Sjögren's syndrome with:

- keratoconjunctivitis† (H19.3*)
- lung involvement† (J99.1*)
- myopathy† (G73.7*)
- renal tubulo-interstitial disorders† (N16.4*)

M35.1 Other overlap syndromes

Mixed connective tissue disease

Excludes: polyangiitis overlap syndrome (M30.8)

M35.2 Behçet's disease

M35.3 Polymyalgia rheumatica

Excludes: polymyalgia rheumatica with giant cell arteritis (M31.5)

M35.4 Diffuse (eosinophilic) fasciitis

M35.5 Multifocal fibrosclerosis

M35.6 Relapsing panniculitis [Weber-Christian]

Excludes: panniculitis:

- NOS (M79.3)
- lupus (L93.2)

M35.7 Hypermobility syndrome

Familial ligamentous laxity

Excludes: Ehlers-Danlos syndrome (Q79.6)

ligamentous laxity NOS (M24.2)

M35.8 Other specified systemic involvement of connective tissue

M35.9 Systemic involvement of connective tissue, unspecified

Autoimmune disease (systemic) NOS Collagen (vascular) disease NOS

M36* Systemic disorders of connective tissue in diseases classified elsewhere

Excludes: arthropathies in diseases classified elsewhere (M14.-*)

M36.0* Dermato(poly)myositis in neoplastic disease (C00-D48†)

M36.1* Arthropathy in neoplastic disease (C00-D48†)

Arthropathy in:

- leukaemia (C91-C95†)
- malignant histiocytosis (C96.1†)
- multiple myeloma (C90.0†)

M36.2* Haemophilic arthropathy (D66-D68†)

M36.3* Arthropathy in other blood disorders (D50-D76†)

Excludes: arthropathy in Henoch(-Schönlein) purpura (M36.4*)

M36.4* Arthropathy in hypersensitivity reactions classified elsewhere

Arthropathy in Henoch(-Schönlein) purpura (D69.0†)

M36.8* Systemic disorders of connective tissue in other diseases classified elsewhere

Systemic disorders of connective tissue in:

- hypogammaglobulinaemia (D80.-†)
- ochronosis (E70.2†)

Dorsopathies (M40-M54)

The following supplementary subclassification to indicate the site of involvement is provided for optional use with appropriate categories in the block on dorsopathies, except categories M50 and M51; see also note on page XIII-2.

- 0 Multiple sites in spine
- 1 Occipito-atlanto-axial region
- 2 Cervical region
- 3 Cervicothoracic region
- 4 Thoracic region
- 5 Thoracolumbar region
- 6 Lumbar region
- 7 Lumbosacral region
- 8 Sacral and sacrococcygeal region
- 9 Site unspecified

Deforming dorsopathies (M40-M43)



Kyphosis and lordosis

[See site code above]

Excludes: kyphoscoliosis (M41.-)

kyphosis and lordosis:

- congenital (Q76.4)
- postprocedural (M96.-)

M40.0 Postural kyphosis

Excludes: osteochondrosis of spine (M42.-)

M40.1 Other secondary kyphosis

M40.2 Other and unspecified kyphosis

M40.3 Flatback syndrome

M40.4 Other lordosis

Lordosis:

- acquired
- postural

M40.5 Lordosis, unspecified

M41 Scoliosis

[See site code page XIII-26]

Includes: kyphoscoliosis

Excludes: congenital scoliosis:

- NOS (Q67.5)
- due to bony malformation (Q76.3)
- postural (Q67.5)

kyphoscoliotic heart disease (I27.1)

postprocedural (M96.-)

M41.0 Infantile idiopathic scoliosis

M41.1 Juvenile idiopathic scoliosis

Adolescent scoliosis

M41.2 Other idiopathic scoliosis

M41.3 Thoracogenic scoliosis

M41.4 Neuromuscular scoliosis

Scoliosis secondary to cerebral palsy, Friedreich's ataxia, poliomyelitis, and other neuromuscular disorders.

M41.5 Other secondary scoliosis

M41.8 Other forms of scoliosis

M41.9 Scoliosis, unspecified

M42 Spinal osteochondrosis

[See site code page XIII-26]

M42.0 Juvenile osteochondrosis of spine

Calvé's disease

Scheuermann's disease

Excludes: postural kyphosis (M40.0)

M42.1 Adult osteochondrosis of spine

M42.9 Spinal osteochondrosis, unspecified

M43 Other deforming dorsopathies

[See site code page XIII-26]

Excludes: congenital spondylolysis and spondylolisthesis (Q76.2)

hemivertebra (Q76.3-Q76.4) Klippel-Feil syndrome (Q76.1)

lumbarization and sacralization (Q76.4)

platyspondylisis (Q76.4) spina bifida occulta (Q76.0)

spinal curvature in:

• osteoporosis (M80-M81)

• Paget's disease of bone [osteitis deformans] (M88.-)

M43.0 Spondylolysis

M43.1 Spondylolisthesis

M43.2 Other fusion of spine

Ankylosis of spinal joint

Excludes: ankylosing spondylitis (M45)

arthrodesis status (Z98.1)

pseudoarthrosis after fusion or arthrodesis (M96.0)

M43.3 Recurrent atlantoaxial subluxation with myelopathy

M43.4 Other recurrent atlantoaxial subluxation

M43.5 Other recurrent vertebral subluxation

Excludes: biomechanical lesions NEC (M99.-)

M43.6 Torticollis

Excludes: torticollis:

• congenital (sternomastoid) (Q68.0)

• current injury - see injury of spine by body region

• due to birth injury (P15.2)

• psychogenic (F45.8)

• spasmodic (G24.3)

M43.8 Other specified deforming dorsopathies

Excludes: kyphosis and lordosis (M40.-)

scoliosis (M41.-)

M43.9 Deforming dorsopathy, unspecified

Curvature of spine NOS

Spondylopathies (M45-M49)

M45 Ankylosing spondylitis

[See site code page XIII-26] Rheumatoid arthritis of spine

Excludes: arthropathy in Reiter's disease (M02.3)

Behçet's disease (M35.2)

juvenile (ankylosing) spondylitis (M08.1)

M46 Other inflammatory spondylopathies

[See site code page XIII-26]

M46.0 Spinal enthesopathy

Disorder of ligamentous or muscular attachments of spine

M46.1	Sacroiliitis, not elsewhere classified	
M46.2	Osteomyelitis of vertebra	
M46.3	Infection of intervertebral disc (pyogenic) Use additional code (B95-B97), if desired, to identify infectious agent.	
M46.4	Discitis, unspecified	
M46.5	Other infective spondylopathies	
M46.8	Other specified inflammatory spondylopathies	
M46.9	Inflammatory spondylopathy, unspecified	
M47	Spondylosis [See site code page XIII-26]	
	Includes: arthrosis or osteoarthritis of spine degeneration of facet joints	
M47.0†	Anterior spinal and vertebral artery compression syndromes (G99.2*)	
M47.1	Other spondylosis with myelopathy Spondylogenic compression of spinal cord† (G99.2*)	
	Excludes: vertebral subluxation (M43.3-M43.5)	
M47.2	Other spondylosis with radiculopathy	
M47.8	Other spondylosis Cervical spondylosis Lumbosacral spondylosis Thoracic spondylosis	
M47.9	Spondylosis, unspecified	

Other spondylopathies **M48** [See site code page XIII-26] M48.0 **Spinal stenosis** Caudal stenosis M48.1 **Ankylosing hyperostosis [Forestier]** Diffuse idiopathic skeletal hyperostosis [DISH] M48.2 **Kissing spine** M48.3 **Traumatic spondylopathy** M48.4 Fatigue fracture of vertebra Stress fracture of vertebra M48.5 Collapsed vertebra, not elsewhere classified Collapsed vertebra NOS Wedging of vertebra NOS Excludes: collapsed vertebra in osteoporosis (M80.-) current injury - see injury of spine by body region. M48.8 Other specified spondylopathies Ossification of posterior longitudinal ligament M48.9 Spondylopathy, unspecified Spondylopathies in diseases classified elsewhere [See site code page XIII-26] Excludes: psoriatic and enteropathic arthropathies (M07.-*, M09.-*) M49.0* **Tuberculosis of spine (A18.0†)** Pott's curvature M49.1* Brucella spondylitis (A23.-†) M49.2* Enterobacterial spondylitis (A01-A04†)

M49.3* Spondylopathy in other infectious and parasitic diseases classified elsewhere

Excludes: neuropathic spondylopathy in tabes dorsalis (M49.4*)

M49.4* Neuropathic spondylopathy

Neuropathic spondylopathy in:

- syringomyelia and syringobulbia (G95.0†)
- tabes dorsalis (A52.1†)

M49.5* Collapsed vertebra in diseases classified elsewhere

Metastatic fracture of vertebra (C79.5†)

M49.8* Spondylopathy in other diseases classified elsewhere

Other dorsopathies (M50-M54)

Excludes: current injury - see injury of spine by body region

discitis NOS (M46.4)

M50 Cervical disc disorders

Includes: cervical disc disorders with cervicalgia

cervicothoracic disc disorders

M50.0† Cervical disc disorder with myelopathy (G99.2*)

M50.1 Cervical disc disorder with radiculopathy

Excludes: brachial radiculitis NOS (M54.1)

M50.2 Other cervical disc displacement

M50.3 Other cervical disc degeneration

M50.8 Other cervical disc disorders

M50.9 Cervical disc disorder, unspecified

M51	Other intervertebral disc disorders Includes: thoracic, thoracolumbar and lumbosacral disc disorders	
M51.0†	Lumbar and other intervertebral disc disorders with myelopathy (G99.2*)	
M51.1†	Lumbar and other intervertebral disc disorders with radiculopathy (G55.1*) Sciatica due to intervertebral disc disorder	
	Excludes: lumbar radiculitis NOS (M54.1)	
M51.2	Other specified intervertebral disc displacement Lumbago due to displacement of intervertebral disc	
M51.3	Other specified intervertebral disc degeneration	
M51.4	Schmorl's nodes	
M51.8	Other specified intervertebral disc disorders	
M51.9	Intervertebral disc disorder, unspecified	
M53	Other dorsopathies, not elsewhere classified [See site code page XIII-26]	
M53.0	Cervicocranial syndrome Posterior cervical sympathetic syndrome	
M53.1	Cervicobrachial syndrome Excludes: cervical disc disorder (M50) thoracic outlet syndrome (G54.0)	
M53.2	Spinal instabilities	
M53.3	Sacrococcygeal disorders, not elsewhere classified Coccygodynia	
M53.8	Other specified dorsopathies	
M53.9	Dorsopathy, unspecified	

M54

Dorsalgia

[See site code page XIII-26]

Excludes: psychogenic dorsalgia (F45.4)

M54.0 Panniculitis affecting regions of neck and back

Excludes: panniculitis:

- NOS (M79.3)
- lupus (L93.2)
- relapsing [Weber-Christian] (M35.6)

M54.1 Radiculopathy

Neuritis or radiculitis:

- brachial NOS
- lumbar NOS
- lumbosacral NOS
- thoracic NOS

Radiculitis NOS

Excludes: neuralgia and neuritis NOS (M79.2)

radiculopathy with:

- cervical disc disorder (M50.1)
- lumbar and other intervertebral disc disorder (M51.1)
- spondylosis (M47.2)

M54.2 Cervicalgia

Excludes: cervicalgia due to intervertebral cervical disc disorder (M50.-)

M54.3 Sciatica

Excludes: lesion of sciatic nerve (G57.0)

sciatica:

- due to intervertebral disc disorder (M51.1)
- with lumbago (M54.4)

M54.4 Lumbago with sciatica

Excludes: that due to intervertebral disc disorder (M51.1)

M54.5 Low back pain

Loin pain

Low back strain Lumbago NOS

Excludes: lumbago:

• due to intervertebral disc displacement (M51.2)

• with sciatica (M54.4)

M54.6 Pain in thoracic spine

Excludes: pain due to intervertebral disc disorder (M51.-)

M54.8 Other dorsalgia

M54.9 Dorsalgia, unspecified

Backache NOS

Soft tissue disorders (M60-M79)

Disorders of muscles (M60-M63)

Excludes: dermatopolymyositis (M33.-)

muscular dystrophies and myopathies (G71-G72)

myopathy in:

• amyloidosis (E85.-)

• polyarteritis nodosa (M30.0)

- rheumatoid arthritis (M05.3)
- scleroderma (M34.-)
- Sjögren's syndrome (M35.0)
- systemic lupus erythematosus (M32.-)

Myositis M60[See site code pages XIII-2—XIII-3] M60.0 Infective myositis Tropical pyomyositis Use additional code (B95-B97), if desired, to identify infectious agent. M60.1 **Interstitial myositis** M60.2 Foreign body granuloma of soft tissue, not elsewhere classified Excludes: foreign body granuloma of skin and subcutaneous tissue (L92.3) M60.8 Other myositis M60.9 Myositis, unspecified Calcification and ossification of muscle **M61** [See site code pages XIII-2—XIII-3] M61.0 Myositis ossificans traumatica M61.1 Myositis ossificans progressiva Fibrodysplasia ossificans progressiva M61.2 Paralytic calcification and ossification of muscle Myositis ossificans associated with quadriplegia or paraplegia M61.3 Calcification and ossification of muscles associated with burns Myositis ossificans associated with burns M61.4 Other calcification of muscle Excludes: calcific tendinitis (M65.2) • of shoulder (M75.3) M61.5 Other ossification of muscle M61.9 Calcification and ossification of muscle, unspecified

M62

Other disorders of muscle

[See site code pages XIII-2—XIII-3]

Excludes: cramp and spasm (R25.2)

myalgia (M79.1)

myopathy:

• alcoholic (G72.1)

• drug-induced (G72.0)

stiff-man syndrome (G25.8)

M62.0

Diastasis of muscle

M62.1 Other rupture of muscle (nontraumatic)

Excludes: rupture of tendon (M66.-)

traumatic rupture of muscle - see injury of muscle by body region

M62.2 Ischaemic infarction of muscle

Compartment syndrome, nontraumatic

Excludes: compartment syndrome, traumatic (T79.6)

traumatic ischaemia of muscle (T79.6) Volkmann's ischaemic contracture (T79.6)

M62.3 Immobility syndrome (paraplegic)

M62.4 Contracture of muscle

Excludes: contracture of joint (M24.5)

M62.5 Muscle wasting and atrophy, not elsewhere classified

Disuse atrophy NEC

M62.6 Muscle strain

Excludes: current injury - see injury of muscle by body region

M62.8 Other specified disorders of muscle

Muscle (sheath) hernia

M62.9 Disorder of muscle, unspecified

M63*

Disorders of muscle in diseases classified elsewhere

Excludes: myopathy in:

- endocrine diseases (G73.5*)
- metabolic diseases (G73.6*)

M63.0* Myositis in bacterial diseases classified elsewhere

Myositis in:

- leprosy [Hansen's disease] (A30.-†)
- syphilis (A51.4†, A52.7†)

M63.1* Myositis in protozoal and parasitic infections classified elsewhere

Myositis in:

- cysticercosis (B69.8†
- schistosomiasis [bilharziasis] (B65.-†)
- toxoplasmosis (B58.8†)
- trichinellosis (B75†)

M63.2* Myositis in other infectious diseases classified elsewhere

Myositis in mycosis (B35-B49†)

M63.3* Myositis in sarcoidosis (D86.8†)

M63.8* Other disorders of muscle in diseases classified elsewhere

Disorders of synovium and tendon (M65-M68)



Synovitis and tenosynovitis

[See site code pages XIII-2—XIII-3]

Excludes: chronic crepitant synovitis of hand and wrist (M70.0)

current injury - see injury of ligament or tendon by body region soft tissue disorders related to use, overuse and pressure (M70.-)

M65.0 Abscess of tendon sheath

Use additional code (B95-B96), if desired, to identify bacterial agent.

M65.1 Other infective (teno)synovitis

M65.2 Calcific tendinitis

Excludes: of shoulder (M75.3)

specified tendinitis (M75-M77)

M65.3 Trigger finger

Nodular tendinous disease

M65.4 Radial styloid tenosynovitis [de Quervain]

M65.8 Other synovitis and tenosynovitis

M65.9 Synovitis and tenosynovitis, unspecified

M66 Spontaneous rupture of synovium and tendon

[See site code pages XIII-2—XIII-3]

Includes: rupture that occurs when a normal force is applied to tissues that are

inferred to have less than normal strength

Excludes: rotator cuff syndrome (M75.1)

rupture where an abnormal force is applied to normal tissue - see injury

of tendon by body region

M66.0 Rupture of popliteal cyst

M66.1 Rupture of synovium

Rupture of synovial cyst

Excludes: rupture of popliteal cyst (M66.0)

M66.2 Spontaneous rupture of extensor tendons

M66.3 Spontaneous rupture of flexor tendons

M66.4 Spontaneous rupture of other tendons

M66.5 Spontaneous rupture of unspecified tendon

Rupture at musculotendinous junction, nontraumatic

M67 Other disorders of synovium and tendon

Excludes: palmar fascial fibromatosis [Dupuytren] (M72.0)

tendinitis NOS (M77.9)

xanthomatosis localized to tendons (E78.2)

M67.0 Short Achilles tendon (acquired)

M67.1 Other contracture of tendon (sheath)

Excludes: with contracture of joint (M24.5)

M67.2 Synovial hypertrophy, not elsewhere classified

Excludes: villonodular synovitis (pigmented) (M12.2)

M67.3 Transient synovitis

Toxic synovitis

Excludes: palindromic rheumatism (M12.3)

M67.4 Ganglion

Ganglion of joint or tendon (sheath)

Excludes: cyst of:

- bursa \(\) (M71.2-M71.3)
- synovium

ganglion in yaws (A66.6)

- M67.8 Other specified disorders of synovium and tendon
- M67.9 Disorder of synovium and tendon, unspecified

M68* Disorders of synovium and tendon in diseases classified elsewhere

M68.0* Synovitis and tenosynovitis in bacterial diseases classified elsewhere Synovitis or tenosynovitis in:

Synovitis of tenosynovitis if

- gonorrhoea (A54.4†)
- syphilis (A52.7†)
- tuberculosis (A18.0†)

M68.8* Other disorders of synovium and tendon in diseases classified elsewhere

Other soft tissue disorders (M70-M79)

$\mathbf{N}A$	6	n
W	17	W.

Soft tissue disorders related to use, overuse and pressure

[See site code pages XIII-2—XIII-3]

Includes: soft tissue disorders of occupational origin

Excludes: bursitis (of):

• NOS (M71.9)

• shoulder (M75.5)

enthesopathies (M76-M77)

M70.0	Chronic crepitant synovitis of hand and wrist
M70.1	Bursitis of hand
M70.2	Olecranon bursitis
M70.3	Other bursitis of elbow
M70.4	Prepatellar bursitis

M70.5 Other bursitis of knee

M70.6 Trochanteric bursitis

Trochanteric tendinitis

M70.7 Other bursitis of hip

Ischial bursitis

M70.8 Other soft tissue disorders related to use, overuse and pressure

M70.9 Unspecified soft tissue disorder related to use, overuse and pressure

M71 Other bursopathies

[See site code pages XIII-2—XIII-3]

Excludes: bunion (M20.1)

bursitis related to use, overuse and pressure (M70.-)

enthesopathies (M76-M77)

M71.0 Abscess of bursa

M71.1 Other infective bursitis

M71.2 Synovial cyst of popliteal space [Baker]

Excludes: with rupture (M66.0)

M71.3 Other bursal cyst

Synovial cyst NOS

Excludes: synovial cyst with rupture (M66.1)

M71.4 Calcium deposit in bursa

Excludes: of shoulder (M75.3)

M71.5 Other bursitis, not elsewhere classified

Excludes: bursitis (of):

• NOS (M71.9)

• shoulder (M75.5)

• tibial collateral [Pellegrini-Stieda] (M76.4)

M71.8 Other specified bursopathies

M71.9 Bursopathy, unspecified

Bursitis NOS

M72 Fibroblastic disorders

[See site code pages XIII-2—XIII-3]

Excludes: retroperitoneal fibromatosis (D48.3)

M72.0 Palmar fascial fibromatosis [Dupuytren]

M72.1	Knuckle pads	
M72.2	Plantar fascial fibromatosis Plantar fasciitis	
M72.4	Pseudosarcomatous fibromatosis Nodular fasciitis	
M72.6	Necrotizing fasciitis Use additional code, if desired, to identify infectious agent.	
M72.8	Other fibroblastic disorders Abscess of fascia	
	Excludes: fasciitis: • diffuse (eosinophilic) (M35.4) • necrotizing (M72.6) • nodular (M72.4) • perirenal: • NOS (N13.5) • with infection (N13.6) • plantar (M72.2)	
M72.9	Fibroblastic disorder, unspecified Fasciitis NOS Fibromatosis NOS	
M73*	Soft tissue disorders in diseases classified elsewhere [See site code pages XIII-2—XIII-3]	
M73.0*	Gonococcal bursitis (A54.4†)	
M73.1*	Syphilitic bursitis (A52.7†)	
M73.8*	Other soft tissue disorders in diseases classified elsewhere	

Excludes: shoulder-hand syndrome (M89.0)

Shoulder lesions

M75.0 Adhesive capsulitis of shoulder

Frozen shoulder

Periarthritis of shoulder

M75.1 Rotator cuff syndrome

Rotator cuff or supraspinatus tear or rupture (complete)(incomplete), not specified

as traumatic

Supraspinatus syndrome

M75.2 Bicipital tendinitis

M75.3 Calcific tendinitis of shoulder

Calcified bursa of shoulder

M75.4 Impingement syndrome of shoulder

M75.5 Bursitis of shoulder

M75.8 Other shoulder lesions

M75.9 Shoulder lesion, unspecified

Enthesopathies of lower limb, excluding foot

[See site code pages XIII-2—XIII-3]

Note: The superficially specific terms bursitis, capsulitis and tendinitis tend to

be used indiscriminately for various disorders of peripheral ligamentous or muscular attachments; most of these conditions have been brought together as enthesopathies which is the generic term for

lesions at these sites.

Excludes: bursitis due to use, overuse and pressure (M70.-)

M76.0 Gluteal tendinitis

M76.1 Psoas tendinitis

M76.2 Iliac crest spur

M76.3 Iliotibial band syndrome

M76

M76.4 Tibial collateral bursitis [Pellegrini-Stieda] M76.5 **Patellar tendinitis** M76.6 **Achilles tendinitis** Achilles bursitis **Peroneal tendinitis** M76.7 M76.8 Other enthesopathies of lower limb, excluding foot Anterior tibial syndrome Posterior tibial tendinitis M76.9 Enthesopathy of lower limb, unspecified Other enthesopathies M77 [See site code pages XIII-2—XIII-3] Excludes: bursitis: • NOS (M71.9) • due to use, overuse and pressure (M70.-) osteophyte (M25.7) spinal enthesopathy (M46.0) M77.0 Medial epicondylitis M77.1 Lateral epicondylitis Tennis elbow Periarthritis of wrist M77.2 M77.3 Calcaneal spur M77.4 Metatarsalgia Excludes: Morton's metatarsalgia (G57.6) M77.5 Other enthesopathy of foot M77.8 Other enthesopathies, not elsewhere classified

M77.9 Enthesopathy, unspecified

Bone spur NOS Capsulitis NOS Periarthritis NOS Tendinitis NOS

M79

Other soft tissue disorders, not elsewhere classified

[See site code pages XIII-2—XIII-3]

Excludes: soft tissue pain, psychogenic (F45.4)

M79.0 Rheumatism, unspecified

Excludes: fibromyalgia (M79.7)

palindromic rheumatism (M12.3)

M79.1 Myalgia

Excludes: myositis (M60.-)

M79.2 Neuralgia and neuritis, unspecified

Excludes: mononeuropathies (G56-G58)

radiculitis:

- NOS
- brachial NOS

(M54.1)

• lumbosacral NOS sciatica (M54.3-M54.4)

M79.3 Panniculitis, unspecified

Excludes: panniculitis:

- lupus (L93.2)
- neck and back (M54.0)
- relapsing [Weber-Christian] (M35.6)

M79.4 Hypertrophy of (infrapatellar) fat pad

M79.5 Residual foreign body in soft tissue

Excludes: foreign body granuloma of:

- skin and subcutaneous tissue (L92.3)
- soft tissue (M60.2)

M79.6 Pain in limb

M79.7 Fibromyalgia

Fibromyositis Fibrositis Myofibrositis

M79.8 Other specified soft tissue disorders

M79.9 Soft tissue disorder, unspecified

Osteopathies and chondropathies (M80-M94)

Disorders of bone density and structure (M80-M85)



Osteoporosis with pathological fracture

[See site code pages XIII-2—XIII-3]

Includes: osteoporotic vertebral collapse and wedging

Excludes: collapsed vertebra NOS (M48.5)

pathological fracture NOS (M84.4) wedging of vertebra NOS (M48.5)

M80.0 Postmenopausal osteoporosis with pathological fracture

M80.1 Postoophorectomy osteoporosis with pathological fracture

M80.2 Osteoporosis of disuse with pathological fracture

M80.3 Postsurgical malabsorption osteoporosis with pathological fracture

M80.4 Drug-induced osteoporosis with pathological fracture

Use additional external cause code (Chapter XX), if desired, to identify drug.

M80.5 Idiopathic osteoporosis with pathological fracture

M80.8 Other osteoporosis with pathological fracture M80.9 Unspecified osteoporosis with pathological fracture Osteoporosis without pathological fracture **M81** [See site code pages XIII-2—XIII-3] Excludes: osteoporosis with pathological fracture (M80.-) M81.0 Postmenopausal osteoporosis M81.1 Postoophorectomy osteoporosis M81.2 Osteoporosis of disuse Excludes: Sudeck's atrophy (M89.0) M81.3 Postsurgical malabsorption osteoporosis M81.4 **Drug-induced osteoporosis** Use additional external cause code (Chapter XX), if desired, to identify drug. M81.5 **Idiopathic osteoporosis M81.6 Localized osteoporosis [Lequesne]** Excludes: Sudeck's atrophy (M89.0) **M81.8** Other osteoporosis Senile osteoporosis M81.9 Osteoporosis, unspecified Osteoporosis in diseases classified elsewhere M82* [See site code pages XIII-2—XIII-3] M82.0* Osteoporosis in multiple myelomatosis (C90.0†) M82.1* Osteoporosis in endocrine disorders (E00-E34†) M82.8* Osteoporosis in other diseases classified elsewhere

M83	[See site code pages XIII-2—XIII-3]	
	 Excludes: osteomalacia: infantile and juvenile (E55.0) vitamin-D-resistant (E83.3) renal osteodystrophy (N25.0) rickets (active) (E55.0) sequelae (E64.3) vitamin-D-resistant (E83.3) 	
M83.0	Puerperal osteomalacia	
M83.1	Senile osteomalacia	
M83.2	Adult osteomalacia due to malabsorption Postsurgical malabsorption osteomalacia in adults	
M83.3	Adult osteomalacia due to malnutrition	
M83.4	Aluminium bone disease	
M83.5	Other drug-induced osteomalacia in adults Use additional external cause code (Chapter XX), if desired, to identify drug.	
M83.8	Other adult osteomalacia	
M83.9	Adult osteomalacia, unspecified	
M84	Disorders of continuity of bone [See site code pages XIII-2—XIII-3]	
M84.0	Malunion of fracture	
M84.1	Nonunion of fracture [pseudarthrosis] Excludes: pseudarthrosis after fusion or arthrodesis (M96.0)	
M84.2	Delayed union of fracture	

M84.3 Stress fracture, not elsewhere classified

Stress fracture NOS

Excludes: stress fracture of vertebra (M48.4)

M84.4 Pathological fracture, not elsewhere classified

Pathological fracture NOS

Excludes: collapsed vertebra NEC (M48.5)

pathological fracture in osteoporosis (M80.-)

M84.8 Other disorders of continuity of bone

M84.9 Disorder of continuity of bone, unspecified

M85 Other disorders of bone density and structure

[See site code pages XIII-2—XIII-3]

Excludes: osteogenesis imperfecta (Q78.0)

osteopetrosis (Q78.2) osteopoikilosis (Q78.8)

polyostotic fibrous dysplasia (Q78.1)

M85.0 Fibrous dysplasia (monostotic)

Excludes: fibrous dysplasia of jaw (K10.8)

M85.1 Skeletal fluorosis

M85.2 Hyperostosis of skull

M85.3 Osteitis condensans

M85.4 Solitary bone cyst

Excludes: solitary cyst of jaw (K09.1-K09.2)

M85.5 Aneurysmal bone cyst

Excludes: aneurysmal cyst of jaw (K09.2)

DISEASES OF THE MUSCULOSKELETAL SYSTEM AND CONNECTIVE TISSUE

M85.6 Other cyst of bone

Excludes: cyst of jaw NEC (K09.1-K09.2)

osteitis fibrosa cystica generalisata [von Recklinghausen's disease of

bone] (E21.0)

M85.8 Other specified disorders of bone density and structure

Hyperostosis of bones, except skull

Osteosclerosis, acquired

Excludes: diffuse idiopathic skeletal hyperostosis [DISH] (M48.1)

osteosclerosis:

• congenita (Q77.4)

• myelofibrosis (D75.8)

M85.9 Disorder of bone density and structure, unspecified

Other osteopathies (M86-M90)

Excludes: postprocedural osteopathies (M96.-)

M86

Osteomyelitis

[See site code pages XIII-2—XIII-3]

Use additional code (B95-B97), if desired, to identify infectious agent.

Excludes: osteomyelitis (of):

• due to salmonella (A01-A02)

• jaw (K10.2)

• vertebra (M46.2)

M86.0 Acute haematogenous osteomyelitis

M86.1 Other acute osteomyelitis

M86.2 Subacute osteomyelitis

M86.3 Chronic multifocal osteomyelitis

M86.4 Chronic osteomyelitis with draining sinus

M86.5 Other chronic haematogenous osteomyelitis **M86.6** Other chronic osteomyelitis M86.8 Other osteomyelitis Brodie's abscess M86.9 Osteomyelitis, unspecified Infection of bone NOS Periostitis without mention of osteomyelitis **Osteonecrosis M87** [See site code pages XIII-2—XIII-3] Includes: avascular necrosis of bone Excludes: osteochondropathies (M91-M93) **M87.0** Idiopathic aseptic necrosis of bone **M87.1** Osteonecrosis due to drugs Use additional external cause code (Chapter XX), if desired, to identify drug. M87.2 Osteonecrosis due to previous trauma M87.3 Other secondary osteonecrosis **M87.8** Other osteonecrosis M87.9 Osteonecrosis, unspecified Paget's disease of bone [osteitis deformans] **M88** [See site code pages XIII-2—XIII-3] M88.0 Paget's disease of skull M88.8 Paget's disease of other bones M88.9 Paget's disease of bone, unspecified

DISEASES OF THE MUSCULOSKELETAL SYSTEM AND CONNECTIVE TISSUE

M89 Other disorders of bone

[See site code pages XIII-2—XIII-3]

M89.0 Algoneurodystrophy

Shoulder-hand syndrome

Sudeck's atrophy

Sympathetic reflex dystrophy

M89.1 Epiphyseal arrest

M89.2 Other disorders of bone development and growth

M89.3 Hypertrophy of bone

M89.4 Other hypertrophic osteoarthropathy

Marie-Bamberger disease Pachydermoperiostosis

M89.5 Osteolysis

M89.6 Osteopathy after poliomyelitis

Use additional code (B91), if desired, to identify previous poliomyelitis.

M89.8 Other specified disorders of bone

Infantile cortical hyperostoses

Post-traumatic subperiosteal ossification

M89.9 Disorder of bone, unspecified

M90* Osteopathies in diseases classified elsewhere

[See site code pages XIII-2—XIII-3]

M90.0* Tuberculosis of bone (A18.0†)

Excludes: tuberculosis of spine (M49.0*)

M90.1* Periostitis in other infectious diseases classified elsewhere

Secondary syphilitic periostitis (A51.4†)

M90.2* Osteopathy in other infectious diseases classified elsewhere

Osteomyelitis:

• echinococcal (B67.2†)

• gonococcal (A54.4†)

• salmonella (A02.2†)

Syphilitic osteopathy or osteochondropathy (A50.5†, A52.7†)

M90.3* Osteonecrosis in caisson disease (T70.3†)

M90.4* Osteonecrosis due to haemoglobinopathy (D50-D64†)

M90.5* Osteonecrosis in other diseases classified elsewhere

M90.6* Osteitis deformans in neoplastic disease (C00-D48†)

Osteitis deformans in malignant neoplasm of bone (C40-C41†)

M90.7* Fracture of bone in neoplastic disease (C00-D48†)

Excludes: collapse of vertebra in neoplastic disease (M49.5*)

M90.8* Osteopathy in other diseases classified elsewhere

Osteopathy in renal osteodystrophy (N25.0†)

Chondropathies (M91-M94)

Excludes: postprocedural chondropathies (M96.-)

M91

Juvenile osteochondrosis of hip and pelvis

[See site code pages XIII-2—XIII-3]

Excludes: slipped upper femoral epiphysis (nontraumatic) (M93.0)

M91.0 Juvenile osteochondrosis of pelvis

Osteochondrosis (juvenile) of:

- acetabulum
- iliac crest [Buchanan]
- ischiopubic synchondrosis [van Neck]
- symphisis pubis [Pierson]

DISEASES OF THE MUSCULOSKELETAL SYSTEM AND CONNECTIVE TISSUE

M91.1	Juvenile osteochondrosis of head of femur [Legg-Calvé-Perthes]
M91.2	Coxa plana Hip deformity due to previous juvenile osteochondrosis
M91.3	Pseudocoxalgia
M91.8	Other juvenile osteochondrosis of hip and pelvis Juvenile osteochondrosis after reduction of congenital dislocation of hip
M91.9	Juvenile osteochondrosis of hip and pelvis, unspecified
M92	Other juvenile osteochondrosis
M92.0	Juvenile osteochondrosis of humerus Osteochondrosis (juvenile) of: • capitulum of humerus [Panner] • head of humerus [Haas]
M92.1	Juvenile osteochondrosis of radius and ulna Osteochondrosis (juvenile) of: • lower ulna [Burns] • radial head [Brailsford]
M92.2	Juvenile osteochondrosis of hand Osteochondrosis (juvenile) of: • carpal lunate [Kienböck] • metacarpal heads [Mauclaire]
M92.3	Other juvenile osteochondrosis of upper limb
M92.4	Juvenile osteochondrosis of patella

• primary patellar centre [Köhler]

- secondary patellar centre [Sinding-Larsen]

M92.5 Juvenile osteochondrosis of tibia and fibula

Osteochondrosis (juvenile) of:

- proximal tibia [Blount]
- tibial tubercle [Osgood-Schlatter]

Tibia vara

M92.6 Juvenile osteochondrosis of tarsus

Osteochondrosis (juvenile) of:

- calcaneum [Sever]
- os tibiale externum [Haglund]
- talus [Diaz]
- tarsal navicular [Köhler]

M92.7 Juvenile osteochondrosis of metatarsus

Osteochondrosis (juvenile) of:

- fifth metatarsus [Iselin]
- second metatarsus [Freiberg]

M92.8 Other specified juvenile osteochondrosis

Calcaneal apophysitis

M92.9 Juvenile osteochondrosis, unspecified

Apophysitis
Epiphysitis
Osteochondritis
Osteochondrosis

specified as juvenile, of unspecified site

M93 Other osteochondropathies

Excludes: osteochondrosis of spine (M42.-)

M93.0 Slipped upper femoral epiphysis (nontraumatic)

M93.1 Kienböck's disease of adults

Adult osteochondrosis of carpal lunate

M93.2 Osteochondritis dissecans

M93.8 Other specified osteochondropathies

M93.9 Osteochondropathy, unspecified

> **Apophysitis Epiphysitis** Osteochondritis

not specified as adult or juvenile, of unspecified site

Osteochondrosis

Other disorders of cartilage

[See site code pages XIII-2—XIII-3]

M94.0 **Chondrocostal junction syndrome [Tietze]**

Costochondritis

M94.1 Relapsing polychondritis

M94.2 Chondromalacia

> Excludes: chondromalacia patellae (M22.4)

Chondrolysis M94.3

M94.8 Other specified disorders of cartilage

M94.9 Disorder of cartilage, unspecified

Other disorders of the musculoskeletal system and connective tissue (M95-M99)

Other acquired deformities of musculoskeletal system and connective tissue

Excludes: acquired:

- absence of limbs and organs (Z89-Z90)
- deformities of limbs (M20-M21)

congenital malformations and deformations of the musculoskeletal system (Q65-Q79)

deforming dorsopathies (M40-M43)

dentofacial anomalies [including malocclusion] (K07.-)

postprocedural musculoskeletal disorders (M96.-)

M95.0	Acquired deformity of nose
	Excludes: deviated nasal septum (J34.2)
M95.1	Cauliflower ear
	Excludes: other acquired deformities of ear (H61.1)
M95.2	Other acquired deformity of head
M95.3	Acquired deformity of neck
M95.4	Acquired deformity of chest and rib
M95.5	Acquired deformity of pelvis
	Excludes: maternal care for known or suspected disproportion (O33)
M95.8	Other specified acquired deformities of musculoskeletal system
M95.9	Acquired deformity of musculoskeletal system, unspecified
M96	Postprocedural musculoskeletal disorders, not elsewhere classified
	Excludes: arthropathy following intestinal bypass (M02.0) disorders associated with osteoporosis (M80-M81)
	presence of functional implants and other devices (Z95-Z97)
M96.0	Pseudarthrosis after fusion or arthrodesis
M96.1	Postlaminectomy syndrome, not elsewhere classified
M96.2	Postradiation kyphosis
M96.3	Postlaminectomy kyphosis
M96.4	Postsurgical lordosis
M96.5	Postradiation scoliosis
M96.6	Fracture of bone following insertion of orthopaedic implant, joint prosthesis, or
	bone plate Excludes: complication of internal orthopaedic devices, implants or grafts (T84)
	2

DISEASES OF THE MUSCULOSKELETAL SYSTEM AND CONNECTIVE TISSUE

M96.8 Other postprocedural musculoskeletal disorders

Instability of joint secondary to removal of joint prosthesis

M96.9 Postprocedural musculoskeletal disorder, unspecified

Biomechanical lesions, not elsewhere classified

Note: This category should not be used if the condition can be classified

elsewhere.

M99

The following supplementary subclassification to indicate the site of lesions is provided for optional use with appropriate subcategories in M99.-; see also note on page XIII-2.

0 Head region occipitocervical

1 Cervical region cervicothoracic

2 Thoracic region thoracolumbar

3 Lumbar region lumbosacral

4 Sacral region sacrococcygeal, sacroiliac

5 Pelvic region hip, pubic

6 Lower extremity

7 Upper extremity acromioclavicular, sternoclavicular

8 Rib cage costochondral, costovertebral, sternochondral

9 Abdomen and other

M99.0 Segmental and somatic dysfunction

M99.1 Subluxation complex (vertebral)

M99.2 Subluxation stenosis of neural canal

M99.3 Osseous stenosis of neural canal

M99.4	Connective tissue stenosis of neural canal
M99.5	Intervertebral disc stenosis of neural canal
M99.6	Osseous and subluxation stenosis of intervertebral foramina
M99.7	Connective tissue and disc stenosis of intervertebral foramina
M99.8	Other biomechanical lesions
M99.9	Biomechanical lesion, unspecified

Diseases of the genitourinary system (N00-N99)

Excludes: certain conditions originating in the perinatal period (P00-P96)

certain infectious and parasitic diseases (A00-B99)

complications of pregnancy, childbirth and the puerperium (O00-O99) congenital malformations, deformations and chromosomal abnormalities

(Q00-Q99)

endocrine, nutritional and metabolic diseases (E00-E90)

injury, poisoning and certain other consequences of external causes (S00-T98)

neoplasms (C00-D48)

symptoms, signs and abnormal clinical and laboratory findings, not elsewhere

classified (R00-R99)

This chapter contains the following blocks:

N00-N08	Glomerular diseases
N10-N16	Renal tubulo-interstitial diseases
N17-N19	Renal failure
N20-N23	Urolithiasis
N25-N29	Other disorders of kidney and ureter
N30-N39	Other diseases of urinary system
N40-N51	Diseases of male genital organs
N60-N64	Disorders of breast
N70-N77	Inflammatory diseases of female pelvic organs
N80-N98	Noninflammatory disorders of female genital tract
N99	Other disorders of genitourinary tract

Asterisk categories for this chapter are provided as follows:

N08*	Glomerular disorders in diseases classified elsewhere
N16*	Renal tubulo-interstitial disorders in diseases classified elsewhere
N22*	Calculus of urinary tract in diseases classified elsewhere
N29*	Other disorders of kidney and ureter in diseases classified elsewhere
N33*	Bladder disorders in diseases classified elsewhere
N37*	Urethral disorders in diseases classified elsewhere
N51*	Disorders of male genital organs in diseases classified elsewhere
N74*	Female pelvic inflammatory disorders in diseases classified elsewhere
N77*	Vulvovaginal ulceration and inflammation in diseases classified elsewhere

Glomerular diseases (N00-N08)

Use additional code, if desired, to identify external cause (Chapter XX) or presence of renal failure (N17-N19).

Excludes: hypertensive renal disease (I12.-)

The following fourth-character subdivisions classify morphological changes and are for use with categories N00-N07. Subdivisions .0-.8 should not normally be used unless these have been specifically identified (e.g. by renal biopsy or autopsy). The three-character categories relate to clinical syndromes.

.0 Minor glomerular abnormality

Minimal change lesion

.1 Focal and segmental glomerular lesions

Focal and segmental:

- hyalinosis
- sclerosis

Focal glomerulonephritis

.2 Diffuse membranous glomerulonephritis

- .3 Diffuse mesangial proliferative glomerulonephritis
- .4 Diffuse endocapillary proliferative glomerulonephritis

.5 Diffuse mesangiocapillary glomerulonephritis

Membranoproliferative glomerulonephritis, types 1 and 3, or NOS

.6 Dense deposit disease

Membranoproliferative glomerulonephritis, type 2

.7 Diffuse crescentic glomerulonephritis

Extracapillary glomerulonephritis

.8 Other

Proliferative glomerulonephritis NOS

.9 Unspecified

N00

Acute nephritic syndrome

[See page XIV-2 for subdivisions]

Includes: acute:

glomerular disease glomerulonephritis

nephritis

• renal disease NOS

Excludes: acute infectious tubulo-interstitial nephritis (N10)

nephritic syndrome NOS (N05.-)

N01

Rapidly progressive nephritic syndrome

[See page XIV-2 for subdivisions]

Includes: rapidly progressive:

• glomerular disease

• glomerulonephritis

• nephritis

Excludes: nephritic syndrome NOS (N05.-)

N02

Recurrent and persistent haematuria

[See page XIV-2 for subdivisions]

Includes: haematuria:

• benign (familial)(of childhood)

• with morphological lesion specified in .0-.8 on page XIV-2

Excludes: haematuria NOS (R31)

N03

Chronic nephritic syndrome

[See page XIV-2 for subdivisions]

Includes: chronic:

glomerular disease glomerulonephritis

• nephritis

• renal disease NOS

Excludes: chronic tubulo-interstitial nephritis (N11.-)

diffuse sclerosing glomerulonephritis (N18.-)

nephritic syndrome NOS (N05.-)

N04

Nephrotic syndrome

[See page XIV-2 for subdivisions]

Includes: congenital nephrotic syndrome

lipoid nephrosis

N05

Unspecified nephritic syndrome

[See page XIV-2 for subdivisions]

Includes: glomerular disease

glomerulonephritis > NOS

nephritis

nephropathy NOS and renal disease NOS with morphological lesion

specified in .0-.8 on page XIV-2

Excludes: nephropathy NOS with no stated morphological lesion (N28.9)

renal disease NOS with no stated morphological lesion (N28.9)

tubulo-interstitial nephritis NOS (N12)

N06

Isolated proteinuria with specified morphological lesion

[See page XIV-2 for subdivisions]

Includes: proteinuria (isolated)(orthostatic)(persistent) with morphological

lesion specified in .0-.8 on page XIV-2

Excludes: proteinuria:

• NOS (R80)

• Bence Jones (R80)

• gestational (O12.1)

• isolated NOS (R80)

• orthostatic NOS (N39.2)

• persistent NOS (N39.1)

N07

Hereditary nephropathy, not elsewhere classified

[See page XIV-2 for subdivisions]

Excludes: Alport's syndrome (Q87.8)

hereditary amyloid nephropathy (E85.0)

nail patella syndrome (Q87.2)

non-neuropathic heredofamilial amyloidosis (E85.0)

N08*

Glomerular disorders in diseases classified elsewhere

Includes: nephropathy in diseases classified elsewhere

Excludes: renal tubulo-interstitial disorders in diseases classified elsewhere

(N16.-*)

N08.0*

Glomerular disorders in infectious and parasitic diseases classified elsewhere Glomerular disorders in:

• Plasmodium malariae malaria (B52.0†)

- mumps (B26.8†)
- schistosomiasis [bilharziasis] (B65.-†)
- septicaemia (A40-A41†)
- strongyloidiasis (B78.-†)
- syphilis (A52.7†)

N08.1* Glomerular disorders in neoplastic diseases

Glomerular disorders in:

- multiple myeloma (C90.0†)
- Waldenström's macroglobulinaemia (C88.0†)

N08.2* Glomerular disorders in blood diseases and disorders involving the immune mechanism

Glomerular disorders in:

- cryoglobulinaemia (D89.1†)
- disseminated intravascular coagulation [defibrination syndrome] (D65†)
- haemolytic-uraemic syndrome (D59.3†)
- Henoch(-Schönlein) purpura (D69.0†)
- sickle-cell disorders (D57.-†)

N08.3* Glomerular disorders in diabetes mellitus (E10-E14† with common fourth character .2)

N08.4* Glomerular disorders in other endocrine, nutritional and metabolic diseases Glomerular disorders in:

- amyloidosis (E85.-†)
- Fabry(-Anderson) disease (E75.2†)
- lecithin cholesterol acyltransferase deficiency (E78.6†)

N08.5* Glomerular disorders in systemic connective tissue disorders

Glomerular disorders in:

- Goodpasture's syndrome (M31.0†)
- microscopic polyangiitis (M31.7†)
- systemic lupus erythematosus (M32.1†)
- thrombotic thrombocytopenic purpura (M31.1†)
- Wegener's granulomatosis (M31.3†)

N08.8* Glomerular disorders in other diseases classified elsewhere

Glomerular disorders in subacute bacterial endocarditis (I33.0†)

Renal tubulo-interstitial diseases (N10-N16)

Includes: pyelonephritis

Excludes: pyeloureteritis cystica (N28.8)

N10

Acute tubulo-interstitial nephritis

Acute:

- infectious interstitial nephritis
- pyelitis
- pyelonephritis

Use additional code (B95-B97), if desired, to identify infectious agent.

N11

Chronic tubulo-interstitial nephritis

Includes: chronic:

- infectious interstitial nephritis
- pyelitis
- pyelonephritis

Use additional code (B95-B97), if desired, to identify infectious agent.

N11.0 Nonobstructive reflux-associated chronic pyelonephritis

Pyelonephritis (chronic) associated with (vesicoureteral) reflux

Excludes: vesicoureteral reflux NOS (N13.7)

N11.1 Chronic obstructive pyelonephritis

Pyelonephritis (chronic) associated with:

anomaly
kinking
obstruction
stricture
of
pelviureteric junction pyeloureteric junction ureter

Excludes: calculous pyelonephritis (N20.9)

obstructive uropathy (N13.-)

N11.8 Other chronic tubulo-interstitial nephritis

Nonobstructive chronic pyelonephritis NOS

N11.9 Chronic tubulo-interstitial nephritis, unspecified

Chronic:

- interstitial nephritis NOS
- pyelitis NOS
- pyelonephritis NOS

N12 Tubulo-interstitial nephritis, not specified as acute or chronic

Interstitial nephritis NOS

Pyelitis NOS

Pyelonephritis NOS

Excludes: calculous pyelonephritis (N20.9)

N13 Obstructive and reflux uropathy

Excludes: calculus of kidney and ureter without hydronephrosis (N20.-)

congenital obstructive defects of renal pelvis and ureter

(Q62.0-Q62.3)

obstructive pyelonephritis (N11.1)

N13.0 Hydronephrosis with ureteropelvic junction obstruction

Excludes: with infection (N13.6)

N13.1 Hydronephrosis with ureteral stricture, not elsewhere classified

Excludes: with infection (N13.6)

N13.2 Hydronephrosis with renal and ureteral calculous obstruction

Excludes: with infection (N13.6)

N13.3 Other and unspecified hydronephrosis

Excludes: with infection (N13.6)

N13.4 Hydroureter

Excludes: with infection (N13.6)

N13.5 Kinking and stricture of ureter without hydronephrosis

Excludes: with infection (N13.6)

N13.6	Pyonephrosis
	Conditions in N13.0-N13.5 with infection
	Obstructive uropathy with infection
	Use additional code (B95-B97), if desired, to identify infectious agent.
N13.7	Vesicoureteral-reflux-associated uropathy
	Vesicoureteral reflux:
	• NOS
	• with scarring
	Excludes: reflux-associated pyelonephritis (N11.0)
N13.8	Other obstructive and reflux uropathy
N13.9	Obstructive and reflux uropathy, unspecified
	Urinary tract obstruction NOS
N14	Drug- and heavy-metal-induced tubulo-interstitial and tubular conditions
	Use additional external cause code (Chapter XX), if desired, to identify toxic
	agent.
N14.0	Analgesic nephropathy
N14.1	Nephropathy induced by other drugs, medicaments and biological substances
N14.2	Nephropathy induced by unspecified drug, medicament or biological
	substance
N14.3	Nephropathy induced by heavy metals
N14.4	Toxic nephropathy, not elsewhere classified
NI1E	Other renal tubulo-interstitial diseases
N15	Other renai tubulo-interstitiai diseases
N15.0	Balkan nephropathy
	Balkan endemic nephropathy
N15.1	Renal and perinephric abscess

N15.8 Other specified renal tubulo-interstitial diseases

N15.9 Renal tubulo-interstitial disease, unspecified

Infection of kidney NOS

Excludes: urinary tract infection NOS (N39.0)

N16*

Renal tubulo-interstitial disorders in diseases classified elsewhere

N16.0* Renal tubulo-interstitial disorders in infectious and parasitic diseases classified elsewhere

Renal tubulo-interstitial disorders (due to)(in):

- brucellosis (A23.-†)
- diphtheria (A36.8†)
- salmonella infection (A02.2†)
- septicaemia (A40-A41†)
- toxoplasmosis (B58.8†)

N16.1* Renal tubulo-interstitial disorders in neoplastic diseases

Renal tubulo-interstitial disorders in:

- leukaemia (C91-C95†)
- lymphoma (C81-C85†, C96.-†)
- multiple myeloma (C90.0†)

N16.2* Renal tubulo-interstitial disorders in blood diseases and disorders involving the immune mechanism

Renal tubulo-interstitial disorders in:

- mixed cryoglobulinaemia (D89.1†)
- sarcoidosis (D86.-†)

N16.3* Renal tubulo-interstitial disorders in metabolic diseases

Renal tubulo-interstitial disorders in:

- cystinosis (E72.0†)
- glycogen storage disease (E74.0†)
- Wilson's disease (E83.0†)

N16.4* Renal tubulo-interstitial disorders in systemic connective tissue disorders

Renal tubulo-interstitial disorders in:

- sicca syndrome [Sjögren] (M35.0†)
- systemic lupus erythematosus (M32.1†)

N16.5* Renal tubulo-interstitial disorders in transplant rejection (T86.-†)

N16.8* Renal tubulo-interstitial disorders in other diseases classified elsewhere

Renal failure (N17-N19)

Use additional external cause code (Chapter XX), if desired, to identify external agent.

Excludes: congenital renal failure (P96.0)

drug- and heavy-metal-induced tubulo-interstitial and tubular conditions (N14.-)

extrarenal uraemia (R39.2)

haemolytic-uraemic syndrome (D59.3)

hepatorenal syndrome (K76.7)

• postpartum (O90.4)

prerenal uraemia (R39.2)

renal failure:

- complicating abortion or ectopic or molar pregnancy (O00-O07, O08.4)
- following labour and delivery (O90.4)
- postprocedural (N99.0)

N17

Acute renal failure

Includes: acute renal impairment

N17.0 Acute renal failure with tubular necrosis

Tubular necrosis:

- NOS
- acute
- renal

N17.1 Acute renal failure with acute cortical necrosis

Cortical necrosis:

- NOS
- acute
- renal

N17.2 Acute renal failure with medullary necrosis

Medullary [papillary] necrosis:

- NOS
- acute
- renal

N17.8 Other acute renal failure

N17.9 Acute renal failure, unspecified

N18 Chronic renal failure

Includes: chronic uraemia

diffuse sclerosing glomerulonephritis

Excludes: chronic renal failure with hypertension (I12.0)

N18.0 End-stage renal disease

N18.8 Other chronic renal failure

Uraemic:

- neuropathy† (G63.8*)
- pericarditis† (I32.8*)

N18.9 Chronic renal failure, unspecified

N19 Unspecified renal failure

Uraemia NOS

Excludes: renal failure with hypertension (I12.0)

uraemia of newborn (P96.0)

Urolithiasis (N20-N23)

Calculus of kidney and ureter **N20** Excludes: with hydronephrosis (N13.2) N20.0 **Calculus of kidney** Nephrolithiasis NOS Renal calculus or stone Staghorn calculus Stone in kidney N20.1 **Calculus of ureter** Ureteric stone N20.2 Calculus of kidney with calculus of ureter N20.9 Urinary calculus, unspecified Calculous pyelonephritis N21 Calculus of lower urinary tract Includes: with cystitis and urethritis N21.0 Calculus in bladder Calculus in diverticulum of bladder Urinary bladder stone Excludes: staghorn calculus (N20.0) N21.1 Calculus in urethra N21.8 Other lower urinary tract calculus N21.9 Calculus of lower urinary tract, unspecified Calculus of urinary tract in diseases classified elsewhere N22* N22.0* Urinary calculus in schistosomiasis [bilharziasis] (B65.-†) N22.8* Calculus of urinary tract in other diseases classified elsewhere N23

Unspecified renal colic

Other disorders of kidney and ureter (N25-N29)

Excludes: with urolithiasis (N20-N23)

N25

Disorders resulting from impaired renal tubular function

Excludes: metabolic disorders classifiable to E70-E90

N25.0 Renal osteodystrophy

Azotaemic osteodystrophy

Phosphate-losing tubular disorders

Renal:

- rickets
- short stature

N25.1 Nephrogenic diabetes insipidus

N25.8 Other disorders resulting from impaired renal tubular function

Lightwood-Albright syndrome Renal tubular acidosis NOS

Secondary hyperparathyroidism of renal origin

N25.9 Disorder resulting from impaired renal tubular function, unspecified

N26

Unspecified contracted kidney

Atrophy of kidney (terminal)

Renal sclerosis NOS

Excludes: contracted kidney with hypertension (I12.-)

diffuse sclerosing glomerulonephritis (N18.-)

hypertensive nephrosclerosis (arteriolar) (arteriosclerotic) (I12.-)

small kidney of unknown cause (N27.-)

N27 Small kidney of unknown cause

N27.0 Small kidney, unilateral

N27.1 Small kidney, bilateral

N28

N27.9 Small kidney, unspecified

Other disorders of kidney and ureter, not elsewhere classified

Excludes: hydroureter (N13.4)

renal disease:

- acute NOS (N00.9)
- chronic NOS (N03.9)

ureteric kinking and stricture:

- with hydronephrosis (N13.1)
- without hydronephrosis (N13.5)

N28.0 Ischaemia and infarction of kidney

Renal artery:

- embolism
- obstruction
- occlusion
- thrombosis

Renal infarct

Excludes: Goldblatt's kidney (I70.1)

renal artery (extrarenal part):

- atherosclerosis (I70.1)
- congenital stenosis (Q27.1)

N28.1 Cyst of kidney, acquired

Cyst (multiple) (solitary) of kidney, acquired

Excludes: cystic kidney disease (congenital) (Q61.-)

N28.8 Other specified disorders of kidney and ureter

Hypertrophy of kidney

Megaloureter

Nephroptosis

Pyelitis Pyeloureteritis

cystica

Ureteritis Ureterocele

N28.9 Disorder of kidney and ureter, unspecified

Nephropathy NOS

Renal disease NOS

Excludes: nephropathy NOS and renal disease NOS with morphological lesion

specified in .0-.8 on page XIV-2 (N05.-)

N29* Other disorders of kidney and ureter in diseases classified elsewhere

N29.0* Late syphilis of kidney (A52.7†)

N29.1* Other disorders of kidney and ureter in infectious and parasitic diseases classified elsewhere

Disorders of kidney and ureter in:

- schistosomiasis [bilharziasis] (B65.-†)
- tuberculosis (A18.1†)

N29.8* Other disorders of kidney and ureter in other diseases classified elsewhere

Other diseases of urinary system (N30-N39)

Excludes: urinary infection (complicating):

• abortion or ectopic or molar pregnancy (O00-O07, O08.8)

• pregnancy, childbirth and the puerperium (O23.-, O75.3, O86.2)

• with urolithiasis (N20-N23)

N30 Cystitis

Use additional code, if desired, to identify infectious agent (B95-B97) or

responsible external agent (Chapter XX).

Excludes: prostatocystitis (N41.3)

N30.0 Acute cystitis

Excludes: irradiation cystitis (N30.4)

trigonitis (N30.3)

N30.1 Interstitial cystitis (chronic)

N30.2 Other chronic cystitis

N30.3 Trigonitis

Urethrotrigonitis

N30.4 Irradiation cystitis

N30.8 Other cystitis

Abscess of bladder

N30.9 Cystitis, unspecified

Neuromuscular dysfunction of bladder, not elsewhere classified

Excludes: cord bladder NOS (G95.8)

due to spinal cord lesion (G95.8)

neurogenic bladder due to cauda equina syndrome (G83.4)

urinary incontinence:

• NOS (R32)

• specified (N39.3-N39.4)

N31.0 Uninhibited neuropathic bladder, not elsewhere classified

N31.1	Reflex neuropathic bladder, not elsewhere classified
N31.2	Flaccid neuropathic bladder, not elsewhere classified Neuropathic bladder: • atonic (motor) (sensory) • autonomous • nonreflex
N31.8	Other neuromuscular dysfunction of bladder
N31.9	Neuromuscular dysfunction of bladder, unspecified Neurogenic bladder dysfunction NOS
N32	Other disorders of bladder Excludes: calculus in bladder (N21.0) cystocele (N81.1) hernia or prolapse of bladder, female (N81.1)
N32.0	Bladder-neck obstruction Bladder-neck stenosis (acquired)
N32.1	Vesicointestinal fistula Vesicorectal fistula
N32.2	Vesical fistula, not elsewhere classified Excludes: fistula between bladder and female genital tract (N82.0-N82.1)
N32.3	Diverticulum of bladder Diverticulitis of bladder
	Excludes: calculus in diverticulum of bladder (N21.0)
N32.4	Rupture of bladder, nontraumatic
N32.8	Other specified disorders of bladder Bladder: • calcified • contracted
N32.9	Bladder disorder, unspecified

N33* Bladder disorders in diseases classified elsewhere

N33.0* Tuberculous cystitis (A18.1†)

N33.8* Bladder disorders in other diseases classified elsewhere

Bladder disorder in schistosomiasis [bilharziasis] (B65.-†)

N34 Urethritis and urethral syndrome

Use additional code (B95-B97), if desired, to identify infectious agent.

Excludes: Reiter's disease (M02.3)

urethritis in diseases with a predominantly sexual mode of

transmission (A50-A64) urethrotrigonitis (N30.3)

N34.0 Urethral abscess

Abscess (of):

- Cowper's gland
- Littré's gland
- periurethral
- urethral (gland)

Excludes: urethral caruncle (N36.2)

N34.1 Nonspecific urethritis

Urethritis:

- nongonococcal
- nonvenereal

N34.2 Other urethritis

Meatitis, urethral

Ulcer of urethra (meatus)

Urethritis:

- NOS
- postmenopausal

N34.3 Urethral syndrome, unspecified

N35	Urethral stricture Excludes: postprocedural urethral stricture (N99.1)
N35.0	Post-traumatic urethral stricture Stricture of urethra as a sequela of: • childbirth • injury
N35.1	Postinfective urethral stricture, not elsewhere classified
N35.8	Other urethral stricture
N35.9	Urethral stricture, unspecified Pinhole meatus NOS
N36	Other disorders of urethra
N36.0	Urethral fistula False urethral passage Fistula: • urethroperineal • urethrorectal • urinary NOS Excludes: fistula: • urethroscrotal (N50.8) • urethrovaginal (N82.1)
N36.1	Urethral diverticulum
N36.2	Urethral caruncle
N36.3	Prolapsed urethral mucosa Prolapse of urethra Urethrocele, male
	Excludes: urethrocele, female (N81.0)
N36.8	Other specified disorders of urethra
N36.9	Urethral disorder, unspecified

N37*

Urethral disorders in diseases classified elsewhere

N37.0*

Urethritis in diseases classified elsewhere

Candidal urethritis (B37.4†)

N37.8*

Other urethral disorders in diseases classified elsewhere

N39

Other disorders of urinary system

Excludes: haematuria:

- NOS (R31)
- recurrent and persistent (N02.-)
- with specified morphological lesion (N02.-) proteinuria NOS (R80)

N39.0

Urinary tract infection, site not specified

Use additional code (B95-B97), if desired, to identify infectious agent.

N39.1

Persistent proteinuria, unspecified

Excludes: complicating pregnancy, childbirth and the puerperium (O11-O15)

with specified morphological lesion (N06.-)

N39.2

Orthostatic proteinuria, unspecified

Excludes: with specified morphological lesion (N06.-)

N39.3

Stress incontinence

Use additional code (N32.8), if desired, to identify overactive bladder or destrusor

muscle hyperactivity.

N39.4

Other specified urinary incontinence

Overflow Reflex Urge

incontinence

Use additional code (N32.8), if desired, to identify overactive bladder or destrusor muscle hyperactivity.

Excludes:

enuresis NOS (R32)

urinary incontinence (of):

- NOS (R32)
- nonorganic origin (F98.0)

N39.8 Other specified disorders of urinary system

N39.9 Disorder of urinary system, unspecified

Diseases of male genital organs (N40-N51)

Hyperplasia of prostate
Adenofibromatous hypertrophy
Adenoma (benign)
Enlargement (benign)
Fibroadenoma
Fibroma
Hypertrophy (benign)
Myoma
Median bar (prostate)
Prostatic obstruction NOS

Excludes: benign neoplasms, except adenoma, fibroma and myoma of prostate (D29.1)

N41 Inflammatory diseases of prostate

Use additional code (B95-B97), if desired, to identify infectious agent.

N41.0 Acute prostatitis

N41.1 Chronic prostatitis

N41.2 Abscess of prostate

N41.3 Prostatocystitis

N41.8 Other inflammatory diseases of prostate

N41.9 Inflammatory disease of prostate, unspecified

Prostatitis NOS

N42	Other disorders of prostate
N42.0	Calculus of prostate Prostatic stone
N42.1	Congestion and haemorrhage of prostate
N42.2	Atrophy of prostate
N42.8	Other specified disorders of prostate
N42.9	Disorder of prostate, unspecified
N43	Hydrocele and spermatocele Includes: hydrocele of spermatic cord, testis or tunica vaginalis
	Excludes: congenital hydrocele (P83.5)
N43.0	Encysted hydrocele
N43.1	Infected hydrocele Use additional code (B95-B97), if desired, to identify infectious agent.
N43.2	Other hydrocele
N43.3	Hydrocele, unspecified
N43.4	Spermatocele
N44	Torsion of testis Torsion of: • epididymis • spermatic cord • testicle

N45 Orchitis and epididymitis

Use additional code (B95-B97), if desired, to identify infectious agent.

N45.0 Orchitis, epididymitis and epididym-orchitis with abscess

Abscess of epididymis or testis

N45.9 Orchitis, epididymitis and epididymo-orchitis without abscess

Epididymitis NOS Orchitis NOS

N46 Male infertility

Azoospermia NOS Oligospermia NOS

N47 Redundant prepuce, phimosis and paraphimosis

Adherent prepuce Tight foreskin

N48 Other disorders of penis

N48.0 Leukoplakia of penis

Balanitis xerotica obliterans

Kraurosis of penis

Excludes: carcinoma in situ of penis (D07.4)

N48.1 Balanoposthitis

Balanitis

Use additional code (B95-B97), if desired, to identify infectious agent.

N48.2 Other inflammatory disorders of penis

Abscess
Boil of corpus cavernosum and penis
Carbuncle
Cellulitis
Cavernitis (penis)

Use additional code (B95-B97), if desired, to identify infectious agent.

N48.3 Priapism

Painful erection

N48.4 Impotence of organic origin

Use additional code, if desired, to identify cause.

Excludes: psychogenic impotence (F52.2)

N48.5 Ulcer of penis

N48.6 Induratio penis plastica

Peyronie's disease

Plastic induration of penis

N48.8 Other specified disorders of penis

Atrophy
Hypertrophy
Thrombosis

of corpus cavernosum and penis

N48.9 Disorder of penis, unspecified

N49 Inflammatory disorders of male genital organs, not elsewhere classified

Use additional code (B95-B97), if desired, to identify infectious agent.

Excludes: inflammation of penis (N48.1-N48.2)

orchitis and epididymitis (N45.-)

N49.0 Inflammatory disorders of seminal vesicle

Vesiculitis NOS

N49.1 Inflammatory disorders of spermatic cord, tunica vaginalis and vas deferens

Vasitis

N49.2 Inflammatory disorders of scrotum

N49.8 Inflammatory disorders of other specified male genital organs

Inflammation of multiple sites in male genital organs

N49.9 Inflammatory disorder of unspecified male genital organ

Abscess
Boil of unspecified male
Carbuncle genital organ
Cellulitis

N50

Other disorders of male genital organs

Excludes: torsion of testis (N44)

N50.0 Atrophy of testis

N50.1 Vascular disorders of male genital organs

Haematocele NOS
Haemorrhage
Thrombosis

of male genital organs

N50.8 Other specified disorders of male genital organs

Atrophy
Hypertrophy
Oedema
Ulcer

of scrotum, seminal vesicle, spermatic cord, testis [except atrophy], tunica vaginalis and vas deferens

Chylocele, tunica vaginalis (nonfilarial) NOS

Fistula, urethroscrotal

Stricture of:

- spermatic cord
- tunica vaginalis
- vas deferens

N50.9 Disorder of male genital organs, unspecified

N51*

Disorders of male genital organs in diseases classified elsewhere

N51.0* Disorders of prostate in diseases classified elsewhere

Prostatitis:

- gonococcal (A54.2†)
- trichomonal (A59.0†)
- tuberculous (A18.1†)

N51.1* Disorders of testis and epididymis in diseases classified elsewhere

Chlamydial:

- epididymitis (A56.1†)
- orchitis (A56.1†)

Gonococcal:

- epididymitis (A54.2†)
- orchitis (A54.2†)

Mumps orchitis (B26.0†)

Tuberculosis of:

- epididymis (A18.1†)
- testis (A18.1†)

N51.2* Balanitis in diseases classified elsewhere

Balanitis:

- amoebic (A06.8†)
- candidal (B37.4†)

N51.8* Other disorders of male genital organs in diseases classified elsewhere

Filarial chylocele, tunica vaginalis (B74.-†)

Herpesviral [herpes simplex] infection of male genital tract (A60.0†)

Tuberculosis of seminal vesicle (A18.1†)

Disorders of breast

(N60-N64)

Excludes: disorders of breast associated with childbirth (O91-O92)

N60 Benign mammary dysplasia

Includes: fibrocystic mastopathy

N60.0 Solitary cyst of breast

Cyst of breast

N60.1 Diffuse cystic mastopathy

Cystic breast

Excludes: with epithelial proliferation (N60.3)

N60.2 Fibroadenosis of breast

Excludes: fibroadenoma of breast (D24)

N60.3 Fibrosclerosis of breast Cystic mastopathy with epithelial proliferation N60.4 Mammary duct ectasia N60.8 Other benign mammary dysplasias N60.9 Benign mammary dysplasia, unspecified **Inflammatory disorders of breast** N61 Abscess (acute) (chronic) (nonpuerperal) of: • areola breast Carbuncle of breast Mastitis (acute) (subacute) (nonpuerperal): • NOS infective Excludes: neonatal infective mastitis (P39.0) **Hypertrophy of breast** N62 Gynaecomastia Hypertrophy of breast: NOS • massive pubertal **Unspecified lump in breast** N63 Nodule(s) NOS in breast Other disorders of breast **N64**

Fissure and fistula of nipple

Fat necrosis (segmental) of breast

Fat necrosis of breast

Atrophy of breast

XIV-28

N64.0

N64.1

N64.2

N64.3 Galactorrhoea not associated with childbirth

N64.4 Mastodynia

N64.5 Other signs and symptoms in breast

Induration of breast Nipple discharge Retraction of nipple

N64.8 Other specified disorders of breast

Galactocele

Subinvolution of breast (postlactational)

N64.9 Disorder of breast, unspecified

Inflammatory diseases of female pelvic organs (N70-N77)

Excludes: those complicating:

• abortion or ectopic or molar pregnancy (O00-O07, O08.0)

• pregnancy, childbirth and the puerperium (O23.-, O75.3, O85, O86.-)

N70 Salpingitis and oophoritis

Includes: abscess (of):

- fallopian tube
- ovary
- tubo-ovarian pyosalpinx

salpingo-oophoritis

tubo-ovarian inflammatory disease

Use additional code (B95-B97), if desired, to identify infectious agent.

N70.0 Acute salpingitis and oophoritis

N70.1 Chronic salpingitis and oophoritis

Hydrosalpinx

N70.9 Salpingitis and oophoritis, unspecified

N71

Inflammatory disease of uterus, except cervix

Includes: endo(myo)metritis

metritis myometritis pyometra uterine abscess

Use additional code (B95-B97), if desired, to identify infectious agent.

- N71.0 Acute inflammatory disease of uterus
- N71.1 Chronic inflammatory disease of uterus
- N71.9 Inflammatory disease of uterus, unspecified
- N72 Inflammatory disease of cervix uteri

Cervicitis
Endocervicitis
Exocervicitis

with or without erosion or ectropion

Use additional code (B95-B97), if desired, to identify infectious agent.

Excludes: erosion and ectropion of cervix without cervicitis (N86)

N73 Other female pelvic inflammatory diseases

Use additional code (B95-B97), if desired, to identify infectious agent.

N73.0 Acute parametritis and pelvic cellulitis

Abscess of:

- broad ligament
 parametrium
 Pelvic cellulitis, female
- N73.1 Chronic parametritis and pelvic cellulitis

Any condition in N73.0 specified as chronic

N73.2 Unspecified parametritis and pelvic cellulitis

Any condition in N73.0 unspecified whether acute or of

Any condition in N73.0 unspecified whether acute or chronic

N73.3	Female acute pelvic peritonitis
N73.4	Female chronic pelvic peritonitis
N73.5	Female pelvic peritonitis, unspecified
N73.6	Female pelvic peritoneal adhesions Excludes: postprocedural pelvic peritoneal adhesions (N99.4)
N73.8	Other specified female pelvic inflammatory diseases
N73.9	Female pelvic inflammatory disease, unspecified Female pelvic infection or inflammation NOS
N74*	Female pelvic inflammatory disorders in diseases classified elsewhere
N74.0*	Tuberculous infection of cervix uteri (A18.1†)
N74.1*	Female tuberculous pelvic inflammatory disease (A18.1†) Tuberculous endometritis
N74.2*	Female syphilitic pelvic inflammatory disease (A51.4†, A52.7†)
N74.3*	Female gonococcal pelvic inflammatory disease (A54.2†)
N74.4*	Female chlamydial pelvic inflammatory disease (A56.1†)
N74.8*	Female pelvic inflammatory disorders in other diseases classified elsewhere
N75	Diseases of Bartholin's gland
N75.0	Cyst of Bartholin's gland
N75.1	Abscess of Bartholin's gland
N75.8	Other diseases of Bartholin's gland Bartholinitis
N75.9	Disease of Bartholin's gland, unspecified

N76 Other inflammation of vagina and vulva

Use additional code (B95-B97), if desired, to identify infectious agent.

Excludes: senile (atrophic) vaginitis (N95.2)

N76.0 Acute vaginitis

Vaginitis NOS Vulvovaginitis:

- NOS
- acute

N76.1 Subacute and chronic vaginitis

Vulvovaginitis:

- chronic
- subacute
- N76.2 Acute vulvitis

Vulvitis NOS

- N76.3 Subacute and chronic vulvitis
- N76.4 Abscess of vulva

Furuncle of vulva

- N76.5 Ulceration of vagina
- N76.6 Ulceration of vulva
- N76.8 Other specified inflammation of vagina and vulva

N77* Vulvovaginal ulceration and inflammation in diseases classified elsewhere

N77.0* Ulceration of vulva in infectious and parasitic diseases classified elsewhere Ulceration of vulva in:

- herpesviral [herpes simplex] infection (A60.0†)
- tuberculosis (A18.1†)

N77.1* Vaginitis, vulvitis and vulvovaginitis in infectious and parasitic diseases classified elsewhere

Vaginitis, vulvitis and vulvovaginitis in:

- candidiasis (B37.3†)
- herpesviral [herpes simplex] infection (A60.0†)
- pinworm infection (B80†)

N77.8* Vulvovaginal ulceration and inflammation in other diseases classified elsewhere

Ulceration of vulva in Behçet's disease (M35.2†)

Noninflammatory disorders of female genital tract (N80-N98)

N80	Endometriosis
N80.0	Endometriosis of uterus Adenomyosis
N80.1	Endometriosis of ovary
N80.2	Endometriosis of fallopian tube
N80.3	Endometriosis of pelvic peritoneum
N80.4	Endometriosis of rectovaginal septum and vagina
N80.5	Endometriosis of intestine
N80.6	Endometriosis in cutaneous scar
N80.8	Other endometriosis
N80.9	Endometriosis, unspecified

N81 Female genital prolapse

Excludes: genital prolapse complicating pregnancy, labour or delivery (O34.5)

prolapse and hernia of ovary and fallopian tube (N83.4) prolapse of vaginal vault after hysterectomy (N99.3)

N81.0 Female urethrocele

Excludes: urethrocele with:

• cystocele (N81.1)

• prolapse of uterus (N81.2-N81.4)

N81.1 Cystocele

Cystocele with urethrocele

Prolapse of (anterior) vaginal (wall) NOS

Excludes: cystocele with prolapse of uterus (N81.2-N81.4)

N81.2 Incomplete uterovaginal prolapse

Prolapse of cervix NOS

Uterine prolapse:

• first degree

• second degree

Complete uterovaginal prolapse

Procidentia (uteri) NOS

Third degree uterine prolapse

N81.4 Uterovaginal prolapse, unspecified

Prolapse of uterus NOS

N81.5 Vaginal enterocele

Excludes: enterocele with prolapse of uterus (N81.2-N81.4)

N81.6 Rectocele

Prolapse of posterior vaginal wall

Excludes: rectal prolapse (K62.3)

rectocele with prolapse of uterus (N81.2-N81.4)

N81.3

N81.8	Other female genital prolapse Deficient perineum
	Old laceration of muscles of pelvic floor
N81.9	Female genital prolapse, unspecified
N82	Fistulae involving female genital tract <i>Excludes:</i> vesicointestinal fistulae (N32.1)
N82.0	Vesicovaginal fistula
N82.1	Other female urinary-genital tract fistulae Fistula:
N82.2	Fistula of vagina to small intestine
N82.3	Fistula of vagina to large intestine Rectovaginal fistula
N82.4	Other female intestinal-genital tract fistulae Intestinouterine fistula
N82.5	Female genital tract-skin fistulae Fistula: uterus to abdominal wall vaginoperineal
N82.8	Other female genital tract fistulae
N82.9	Female genital tract fistula, unspecified

Noninflammatory disorders of ovary, fallopian tube and broad ligament N83 Excludes: hydrosalpinx (N70.1) N83.0 Follicular cyst of ovary Cyst of graafian follicle Haemorrhagic follicular cyst (of ovary) N83.1 **Corpus luteum cyst** Haemorrhagic corpus luteum cyst N83.2 Other and unspecified ovarian cysts Retention of ovary Simple cyst Excludes: ovarian cyst: • developmental (Q50.1) • neoplastic (D27) polycystic ovarian syndrome (E28.2) N83.3 Acquired atrophy of ovary and fallopian tube N83.4 Prolapse and hernia of ovary and fallopian tube N83.5 Torsion of ovary, ovarian pedicle and fallopian tube Torsion: accessory tube • hydatid of Morgagni N83.6 **Haematosalpinx** Excludes: haematosalpinx with: • haematocolpos (N89.7) • haematometra (N85.7) N83.7 Haematoma of broad ligament N83.8 Other noninflammatory disorders of ovary, fallopian tube and broad ligament Broad ligament laceration syndrome [Allen-Masters] N83.9 Noninflammatory disorder of ovary, fallopian tube and broad ligament, unspecified

N84 Polyp of female genital tract

Excludes: adenomatous polyp (D28.-) placental polyp (O90.8)

N84.0 Polyp of corpus uteri

Polyp of:

- endometrium
- uterus NOS

Excludes: polypoid endometrial hyperplasia (N85.0)

N84.1 Polyp of cervix uteri

Mucous polyp of cervix

N84.2 Polyp of vagina

N84.3 Polyp of vulva

N85

Polyp of labia

N84.8 Polyp of other parts of female genital tract

N84.9 Polyp of female genital tract, unspecified

Other noninflammatory disorders of uterus, except cervix

Excludes: endometriosis (N80.-)

inflammatory diseases of uterus (N71.-)

noninflammatory disorders of cervix (N86-N88)

polyp of corpus uteri (N84.0) uterine prolapse (N81.-)

N85.0 Endometrial glandular hyperplasia

Hyperplasia of endometrium:

- NOS
- cystic
- glandular-cystic
- polypoid

N85.1 Endometrial adenomatous hyperplasia

Hyperplasia of endometrium, atypical (adenomatous)

N85.2 Hypertrophy of uterus

Bulky or enlarged uterus

Excludes: puerperal hypertrophy of uterus (O90.8)

N85.3 Subinvolution of uterus

Excludes: puerperal subinvolution of uterus (O90.8)

N85.4 Malposition of uterus

Anteversion Retroflexion Retroversion

Excludes: that complicating pregnancy, labour or delivery (O34.5, O65.5)

N85.5 Inversion of uterus

Excludes: current obstetric trauma (O71.2)

postpartum inversion of uterus (O71.2)

N85.6 Intrauterine synechiae

N85.7 Haematometra

Haematosalpinx with haematometra

Excludes: haematometra with haematocolpos (N89.7)

N85.8 Other specified noninflammatory disorders of uterus

Atrophy of uterus, acquired Fibrosis of uterus NOS

N85.9 Noninflammatory disorder of uterus, unspecified

Disorder of uterus NOS

N86 Erosion and ectropion of cervix uteri

Decubitus (trophic) ulcer Eversion of cervix

Excludes: with cervicitis (N72)

N87 Dysplasia of cervix uteri

Excludes: carcinoma in situ of cervix (D06.-)

N87.0 Mild cervical dysplasia

Cervical intraepithelial neoplasia [CIN], grade I

N87.1 Moderate cervical dysplasia

Cervical intraepithelial neoplasia [CIN], grade II

N87.2 Severe cervical dysplasia, not elsewhere classified

Severe cervical dysplasia NOS

Excludes: cervical intraepithelial neoplasia [CIN], grade III, with or without

mention of severe dysplasia (D06.-)

N87.9 Dysplasia of cervix uteri, unspecified

Other noninflammatory disorders of cervix uteri

Excludes: inflammatory disease of cervix (N72)

polyp of cervix (N84.1)

N88.0 Leukoplakia of cervix uteri

N88

N88.1 Old laceration of cervix uteri

Adhesions of cervix

Excludes: current obstetric trauma (O71.3)

N88.2 Stricture and stenosis of cervix uteri

Excludes: complicating labour (O65.5)

N88.3 Incompetence of cervix uteri

Investigation and management of (suspected) cervical incompetence in a

nonpregnant woman

Excludes: affecting fetus or newborn (P01.0)

complicating pregnancy (O34.3)

N88.4 Hypertrophic elongation of cervix uteri

N88.8 Other specified noninflammatory disorders of cervix uteri

Excludes: current obstetric trauma (O71.3)

N88.9 Noninflammatory disorder of cervix uteri, unspecified

N89 Other noninflammatory disorders of vagina

Excludes: carcinoma in situ of vagina (D07.2)

inflammation of vagina (N76.-) senile (atrophic) vaginitis (N95.2) trichomonal leukorrhoea (A59.0)

N89.0 Mild vaginal dysplasia

Vaginal intraepithelial neoplasia [VAIN], grade I

N89.1 Moderate vaginal dysplasia

Vaginal intraepithelial neoplasia [VAIN], grade II

N89.2 Severe vaginal dysplasia, not elsewhere classified

Severe vaginal dysplasia NOS

Excludes: vaginal intraepithelial neoplasia [VAIN], grade III, with or without

mention of severe dysplasia (D07.2)

N89.3 Dysplasia of vagina, unspecified

N89.4 Leukoplakia of vagina

N89.5 Stricture and atresia of vagina

Vaginal:

- adhesions
- stenosis

Excludes: postoperative adhesions of vagina (N99.2)

N89.6 Tight hymenal ring

Rigid hymen Tight introitus

Excludes: imperforate hymen (Q52.3)

N89.7 Haematocolpos

Haematocolpos with haematometra or haematosalpinx

N89.8 Other specified noninflammatory disorders of vagina

Leukorrhoea NOS Old vaginal laceration Pessary ulcer of vagina

Excludes: current obstetric trauma (O70.-, O71.4, O71.7-O71.8)

old laceration involving muscles of pelvic floor (N81.8)

N89.9 Noninflammatory disorder of vagina, unspecified

Other noninflammatory disorders of vulva and perineum

Excludes: carcinoma in situ of vulva (D07.1)

current obstetric trauma (O70.-, O71.7-O71.8)

inflammation of vulva (N76.-)

N90.0 Mild vulvar dysplasia

Vulvar intraepithelial neoplasia [VIN], grade I

N90.1 Moderate vulvar dysplasia

Vulvar intraepithelial neoplasia [VIN], grade II

N90.2 Severe vulvar dysplasia, not elsewhere classified

Severe vulvar dysplasia NOS

Excludes: vulvar intraepithelial neoplasia [VIN], grade III, with or without

mention of severe dysplasia (D07.1)

N90.3 Dysplasia of vulva, unspecified

N90.4 Leukoplakia of vulva

Dystrophy

Kraurosis of vulva

N90.5 Atrophy of vulva

Stenosis of vulva

N90.6 Hypertrophy of vulva

Hypertrophy of labia

N90.7 Vulvar cyst

N90.8 Other specified noninflammatory disorders of vulva and perineum

Adhesions of vulva Hypertrophy of clitoris

N90.9 Noninflammatory disorder of vulva and perineum, unspecified

N91 Absent, scanty and rare menstruation

Excludes: ovarian dysfunction (E28.-)

N91.0 Primary amenorrhoea

Failure to start menstruation at puberty.

N91.1 Secondary amenorrhoea

Absence of menstruation in a woman who had previously menstruated.

N91.2 Amenorrhoea, unspecified

Absence of menstruation NOS

N91.3 Primary oligomenorrhoea

Menstruation which is scanty or rare from the start.

N91.4 Secondary oligomenorrhoea

Scanty and rare menstruation in a woman with previously normal periods.

N91.5 Oligomenorrhoea, unspecified

Hypomenorrhoea NOS

N92 Excessive, frequent and irregular menstruation

Excludes: postmenopausal bleeding (N95.0)

N92.0 Excessive and frequent menstruation with regular cycle

Heavy periods NOS Menorrhagia NOS Polymenorrhoea

N92.1 Excessive and frequent menstruation with irregular cycle

Irregular intermenstrual bleeding

Irregular, shortened intervals between menstrual bleeding

Menometrorrhagia

Metrorrhagia

N92.2 Excessive menstruation at puberty

Excessive bleeding associated with onset of menstrual periods

Pubertal menorrhagia

Puberty bleeding

N92.3 Ovulation bleeding

Regular intermenstrual bleeding

N92.4 Excessive bleeding in the premenopausal period

Menorrhagia or metrorrhagia:

- climacteric
- menopausal
- preclimacteric
- premenopausal

N92.5 Other specified irregular menstruation

N92.6 Irregular menstruation, unspecified

Irregular:

- bleeding NOS
- periods NOS

Excludes: irregular menstruation with:

- lengthened intervals or scanty bleeding (N91.3-N91.5)
- shortened intervals or excessive bleeding (N92.1)

N93 Other abnormal uterine and vaginal bleeding

Excludes: neonatal vaginal haemorrhage (P54.6)

pseudomenses (P54.6)

N93.0 Postcoital and contact bleeding

N93.8	Other specified abnormal uterine and vaginal bleeding Dysfunctional or functional uterine or vaginal bleeding NOS	
N93.9	Abnormal uterine and vaginal bleeding, unspecified	
N94	Pain and other conditions associated with female genital organs and menstrual cycle	
N94.0	Mittelschmerz	
N94.1	Dyspareunia Excludes: psychogenic dyspareunia (F52.6)	
N94.2	Vaginismus Excludes: psychogenic vaginismus (F52.5)	
N94.3	Premenstrual tension syndrome	
N94.4	Primary dysmenorrhoea	
N94.5	Secondary dysmenorrhoea	
N94.6	Dysmenorrhoea, unspecified	
N94.8	Other specified conditions associated with female genital organs and menstrual cycle	
N94.9	Unspecified condition associated with female genital organs and menstrual cycle	
N95	Menopausal and other perimenopausal disorders Excludes: excessive bleeding in the premenopausal period (N92.4) postmenopausal: • osteoporosis (M81.0) • with pathological fracture (M80.0) • urethritis (N34.2) premature menopause NOS (E28.3)	
N95.0	Postmenopausal bleeding Excludes: that associated with artificial menopause (N95.3)	

N95.1 Menopausal and female climacteric states

Symptoms such as flushing, sleeplessness, headache, lack of concentration, associated with menopause

Excludes: those associated with artificial menopause (N95.3)

N95.2 Postmenopausal atrophic vaginitis

Senile (atrophic) vaginitis

Excludes: that associated with artificial menopause (N95.3)

N95.3 States associated with artificial menopause

Post-artificial-menopause syndrome

N95.8 Other specified menopausal and perimenopausal disorders

N95.9 Menopausal and perimenopausal disorder, unspecified

N96 Habitual aborter

Investigation or care in a nonpregnant woman Relative infertility

Excludes: currently pregnant (O26.2)

with current abortion (O03-O06)

N97 Female infertility

Includes: inability to achieve a pregnancy

sterility, female NOS

Excludes: relative infertility (N96)

N97.0 Female infertility associated with anovulation

N97.1 Female infertility of tubal origin

Associated with congenital anomaly of tube

Tubal:

block

occlusion

stenosis

N97.2	Female infertility of uterine origin Associated with congenital anomaly of uterus Nonimplantation of ovum
N97.3	Female infertility of cervical origin
N97.4	Female infertility associated with male factors
N97.8	Female infertility of other origin
N97.9	Female infertility, unspecified
N98	Complications associated with artificial fertilization
N98.0	Infection associated with artificial insemination
N98.1	 Hyperstimulation of ovaries Hyperstimulation of ovaries: NOS associated with induced ovulation
N98.2	Complications of attempted introduction of fertilized ovum following in vitro fertilization
N98.3	Complications of attempted introduction of embryo in embryo transfer
N98.8	Other complications associated with artificial fertilization Complications of artificial insemination by: • donor • husband
N98 9	Complication associated with artificial fertilization, unspecified

Other disorders of the genitourinary system (N99)

N99	Postprocedural disorders of genitourinary system, not elsewhere classified <i>Excludes</i> : irradiation cystitis (N30.4)		
	postoophorectomy osteoporosis (M81.1)		
	• with pathological fracture (M80.1)		
	states associated with artificial menopause (N95.3)		
N99.0	Postprocedural renal failure		
N99.1	Postprocedural urethral stricture		
	Postcatheterization urethral stricture		
N99.2	Postoperative adhesions of vagina		
N99.3	Prolapse of vaginal vault after hysterectomy		
N99.4	Postprocedural pelvic peritoneal adhesions		
N99.5	Malfunction of external stoma of urinary tract		
N99.8	Other postprocedural disorders of genitourinary system Residual ovary syndrome		
N99.9	Postprocedural disorder of genitourinary system, unspecified		

Pregnancy, childbirth and the puerperium (O00-O99)

Excludes: human immunodeficiency virus [HIV] disease (B20-B24)

injury, poisoning and certain other consequences of external cause (S00-T98) mental and behavioural disorders associated with the puerperium (F53.-)

obstetrical tetanus (A34)

postpartum necrosis of pituitary gland (E23.0)

puerperal osteomalacia (M83.0)

supervision of:

- high-risk pregnancy (Z35.-)
- normal pregnancy (Z34.-)

This chapter contains the following blocks:

O00-O08	Pregnancy with abortive outcome
O10-O16	Oedema, proteinuria and hypertensive disorders in pregnancy, childbirth and the
	puerperium
O20-O29	Other maternal disorders predominantly related to pregnancy
O30-O48	Maternal care related to the fetus and amniotic cavity and possible delivery problems
O60-O75	Complications of labour and delivery
O80-O84	Delivery
O85-O92	Complications predominantly related to the puerperium
O94-O99	Other obstetric conditions, not elsewhere classified

Pregnancy with abortive outcome

(000-008)

Excludes: continuing pregnancy in multiple gestation after abortion of one fetus or more

(O31.1)

O00 Ectopic pregnancy

Includes: ruptured ectopic pregnancy

Use additional code from category O08.-, if desired, to identify any associated

complication.

O00.0 Abdominal pregnancy

Excludes: delivery of viable fetus in abdominal pregnancy (O83.3)

maternal care for viable fetus in abdominal pregnancy (O36.7)

O00.1 Tubal pregnancy

Fallopian pregnancy

Rupture of (fallopian) tube due to pregnancy

Tubal abortion

O00.2 Ovarian pregnancy

O00.8 Other ectopic pregnancy

Pregnancy:

- cervical
- cornual
- intraligamentous
- mural

O00.9 Ectopic pregnancy, unspecified

O01 Hydatidiform mole

Use additional code from category O08.-, if desired, to identify any associated

complication.

Excludes: malignant hydatidiform mole (D39.2)

O01.0 Classical hydatidiform mole

Complete hydatidiform mole

O01.1 Incomplete and partial hydatidiform mole

O01.9 Hydatidiform mole, unspecified

Trophoblastic disease NOS

Vesicular mole NOS

Other abnormal products of conception

Use additional code from category O08.-, if desired, to identify any associated complication.

Excludes: papyraceous fetus (O31.0)

O02.0 Blighted ovum and nonhydatidiform mole

Mole:

- carneous
- fleshy
- intrauterine NOS

Pathological ovum

O02.1 Missed abortion

Early fetal death with retention of dead fetus

Excludes: missed abortion with:

- blighted ovum (O02.0)
- mole:
 - hydatidiform (O01.-)
 - nonhydatidiform (O02.0)

O02.8 Other specified abnormal products of conception

Excludes: those with:

- blighted ovum (O02.0)
- mole:
 - hydatidiform (O01.-)
 - nonhydatidiform (O02.0)

O02.9 Abnormal product of conception, unspecified

The following fourth-character subdivisions are for use with categories O03-O06:

Note: Incomplete abortion includes retained products of conception following abortion.

.0 Incomplete, complicated by genital tract and pelvic infection

With conditions in O08.0

.1 Incomplete, complicated by delayed or excessive haemorrhage

With conditions in O08.1

.2 Incomplete, complicated by embolism

With conditions in O08.2

.3 Incomplete, with other and unspecified complications

With conditions in O08.3-O08.9

- .4 Incomplete, without complication
- .5 Complete or unspecified, complicated by genital tract and pelvic infection With conditions in O08.0
- .6 Complete or unspecified, complicated by delayed or excessive haemorrhage With conditions in O08.1
- .7 Complete or unspecified, complicated by embolism

With conditions in O08.2

.8 Complete or unspecified, with other and unspecified complications

With conditions in O08.3-O08.9

.9 Complete or unspecified, without complication

O03

Spontaneous abortion

[See above for subdivisions]

Includes: miscarriage

O04 Medical abortion

[See above for subdivisions]

Includes: termination of pregnancy:

• legal

• therapeutic

therapeutic abortion

Other abortion

[See above for subdivisions]

O06 Unspecified abortion

[See above for subdivisions]

Includes: induced abortion NOS

O07 Failed attempted abortion

Includes: failure of attempted induction of abortion

Excludes: incomplete abortion (O03-O06)

O07.0 Failed medical abortion, complicated by genital tract and pelvic infection

With conditions in O08.0

O07.1 Failed medical abortion, complicated by delayed or excessive haemorrhage

With conditions in O08.1

O07.2 Failed medical abortion, complicated by embolism

With conditions in O08.2

O07.3 Failed medical abortion, with other and unspecified complications

With conditions in O08.3-O08.9

O07.4 Failed medical abortion, without complication

Failed medical abortion NOS

O07.5 Other and unspecified failed attempted abortion, complicated by genital tract

and pelvic infection

With conditions in O08.0

O07.6 Other and unspecified failed attempted abortion, complicated by delayed or excessive haemorrhage

With conditions in O08.1

O07.7 Other and unspecified failed attempted abortion, complicated by embolism

With conditions in O08.2

O07.8 Other and unspecified failed attempted abortion, with other and unspecified

complications

With conditions in O08.3-O08.9

007.9Other and unspecified failed attempted abortion, without complication

Failed attempted abortion NOS

Complications following abortion and ectopic and molar pregnancy **O08**

> Note: This code is provided primarily for morbidity coding. For use of this

category, reference should be made to the morbidity coding rules and guidelines in Volume 2 or mortality coding rules and guidelines in Part

2a Instruction Manual (NCHS).

O08.0 Genital tract and pelvic infection following abortion and ectopic and molar

pregnancy

Endometritis **Oophoritis**

Parametritis

Pelvic peritonitis

Salpingitis

Salpingo-oophoritis

Sepsis

Septic shock

Septicaemia

following conditions classifiable

to O00-O07

septic or septicopyaemic embolism (O08.2) Excludes:

urinary tract infection (O08.8)

O08.1 Delayed or excessive haemorrhage following abortion and ectopic and molar

pregnancy

Afibrinogenaemia

Defibrination syndrome
Intravascular coagulation

following conditions
classifiable to O00-O07

O08.2 Embolism following abortion and ectopic and molar pregnancy Embolism:

NOS air amniotic fluid blood-clot pulmonary

following conditions classifiable to O00-O07

- pyaemic
- septic or septicopyaemic
- soap

O08.3 Shock following abortion and ectopic and molar pregnancy

Circulatory collapse following conditions classifiable to O00-O07 Shock (postoperative)

Excludes: septic shock (O08.0)

O08.4 Renal failure following abortion and ectopic and molar pregnancy

Oliguria Renal: • failure (acute) following conditions classifiable to O00-O07 shutdown • tubular necrosis Uraemia

O08.5 Metabolic disorders following abortion and ectopic and molar pregnancy

Electrolyte imbalance following conditions classifiable to O00-O07

O08.6 Damage to pelvic organs and tissues following abortion and ectopic and molar pregnancy

Laceration, perforation, tear or chemical damage of:

 bladder bowel broad ligament following conditions classifiable to O00-O07 cervix periurethral tissue uterus

O08.7 Other venous complications following abortion and ectopic and molar pregnancy

O08.8 Other complications following abortion and ectopic and molar pregnancy

Cardiac arrest following conditions
Urinary tract infection classifiable to O00-O07

O08.9 Complication following abortion and ectopic and molar pregnancy, unspecified

Unspecified complication following conditions classifiable to O00-O07

Oedema, proteinuria and hypertensive disorders in pregnancy, childbirth and the puerperium (O10-O16)

O10

Pre-existing hypertension complicating pregnancy, childbirth and the puerperium

Includes: the listed conditions with pre-existing proteinuria

Excludes: that with increased or superimposed proteinuria (O11)

O10.0 Pre-existing essential hypertension complicating pregnancy, childbirth and the puerperium

Any condition in I10 specified as a reason for obstetric care during pregnancy, childbirth or the puerperium

O10.1 Pre-existing hypertensive heart disease complicating pregnancy, childbirth and the puerperium

Any condition in I11.- specified as a reason for obstetric care during pregnancy, childbirth or the puerperium

O10.2 Pre-existing hypertensive renal disease complicating pregnancy, childbirth and the puerperium

Any condition in I12.- specified as a reason for obstetric care during pregnancy, childbirth or the puerperium

O10.3 Pre-existing hypertensive heart and renal disease complicating pregnancy, childbirth and the puerperium

Any condition in I13.- specified as a reason for obstetric care during pregnancy, childbirth or the puerperium

O10.4	Pre-existing secondary hypertension complicating pregnancy, childbirth and the puerperium
	Any condition in I15 specified as a reason for obstetric care during pregnancy, childbirth or the puerperium
O10.9	Unspecified pre-existing hypertension complicating pregnancy, childbirth and the puerperium
O11	Pre-existing hypertensive disorder with superimposed proteinuria Conditions in O10 complicated by increased proteinuria Superimposed pre-eclampsia
O12	Gestational [pregnancy-induced] oedema and proteinuria without hypertension
O12.0	Gestational oedema
O12.1	Gestational proteinuria
O12.2	Gestational oedema with proteinuria
O13	Gestational [pregnancy-induced] hypertension without significant proteinuria Gestational hypertension NOS Mild pre-eclampsia
O14	Gestational [pregnancy-induced] hypertension with significant proteinuria <i>Excludes:</i> superimposed pre-eclampsia (O11)
O14.0	Moderate pre-eclampsia
O14.1	Severe pre-eclampsia
O14.9	Pre-eclampsia, unspecified
O15	Eclampsia Includes: convulsions following conditions in O10-O14 and O16 eclampsia with pregnancy-induced or pre-existing hypertension
O15.0	Eclampsia in pregnancy
O15.1	Eclampsia in labour

O15.2 Eclampsia in the puerperium

O15.9 Eclampsia, unspecified as to time period

Eclampsia NOS

O16 Unspecified maternal hypertension

Other maternal disorders predominantly related to pregnancy (O20-O29)

Note: Categories O24.- and O25 include the listed conditions even if they occur during

childbirth or the puerperium.

Excludes: maternal:

• care related to the fetus and amniotic cavity and possible delivery problems (O30-O48)

• diseases classifiable elsewhere but complicating pregnancy, labour and delivery, and the puerperium (O98-O99)

O20 Haemorrhage in early pregnancy

Excludes: pregnancy with abortive outcome (O00-O08)

O20.0 Threatened abortion

Haemorrhage specified as due to threatened abortion

O20.8 Other haemorrhage in early pregnancy

O20.9 Haemorrhage in early pregnancy, unspecified

O21 Excessive vomiting in pregnancy

O21.0 Mild hyperemesis gravidarum

Hyperemesis gravidarum, mild or unspecified, starting before the end of the 22nd week of gestation

O21.1 Hyperemesis gravidarum with metabolic disturbance

Hyperemesis gravidarum, starting before the end of the 22nd week of gestation, with metabolic disturbance such as:

- carbohydrate depletion
- dehydration
- electrolyte imbalance

O21.2 Late vomiting of pregnancy

Excessive vomiting starting after 22 completed weeks of gestation

O21.8 Other vomiting complicating pregnancy

Vomiting due to diseases classified elsewhere, complicating pregnancy

Use additional code, if desired, to identify cause.

O21.9 Vomiting of pregnancy, unspecified

O22 Venous complications in pregnancy

Excludes: obstetric pulmonary embolism (O88.-)

the listed conditions as complications of:

- abortion or ectopic or molar pregnancy (O00-O07, O08.7)
- childbirth and the puerperium (O87.-)

O22.0 Varicose veins of lower extremity in pregnancy

Varicose veins NOS in pregnancy

O22.1 Genital varices in pregnancy

Perineal
Vaginal
Vulval
varices in pregnancy

O22.2 Superficial thrombophlebitis in pregnancy

Thrombophlebitis of legs in pregnancy

O22.3 Deep phlebothrombosis in pregnancy

Deep-vein thrombosis, antepartum

O22.4 Haemorrhoids in pregnancy

O22.5	Cerebral venous thrombosis in pregnancy Cerebrovenous sinus thrombosis in pregnancy
O22.8	Other venous complications in pregnancy
O22.9	Venous complication in pregnancy, unspecified Gestational: • phlebitis NOS • phlebopathy NOS • thrombosis NOS
O23	Infections of genitourinary tract in pregnancy
O23.0	Infections of kidney in pregnancy
O23.1	Infections of bladder in pregnancy
O23.2	Infections of urethra in pregnancy
O23.3	Infections of other parts of urinary tract in pregnancy
O23.4	Unspecified infection of urinary tract in pregnancy
O23.5	Infections of the genital tract in pregnancy
O23.9	Other and unspecified genitourinary tract infection in pregnancy Genitourinary tract infection in pregnancy NOS
O24	Diabetes mellitus in pregnancy Includes: in childbirth and the puerperium
O24.0	Pre-existing diabetes mellitus, insulin-dependent
O24.1	Pre-existing diabetes mellitus, non-insulin-dependent
O24.2	Pre-existing malnutrition-related diabetes mellitus
O24.3	Pre-existing diabetes mellitus, unspecified

O24.4	Diabetes mellitus arising in pregnancy Gestational diabetes mellitus NOS
O24.9	Diabetes mellitus in pregnancy, unspecified
O25	Malnutrition in pregnancy Malnutrition in childbirth and the puerperium
O26	Maternal care for other conditions predominantly related to pregnancy
O26.0	Excessive weight gain in pregnancy Excludes: gestational oedema (O12.0, O12.2)
O26.1	Low weight gain in pregnancy
O26.2	Pregnancy care of habitual aborter Excludes: habitual aborter: • with current abortion (O03-O06) • without current pregnancy (N96)
O26.3	Retained intrauterine contraceptive device in pregnancy
O26.4	Herpes gestationis
O26.5	Maternal hypotension syndrome Supine hypotensive syndrome
O26.6	Liver disorders in pregnancy, childbirth and the puerperium <i>Excludes:</i> hepatorenal syndrome following labour and delivery (O90.4)
O26.7	Subluxation of symphysis (pubis) in pregnancy, childbirth and the puerperium <i>Excludes:</i> traumatic separation of symphysis (pubis) during childbirth (O71.6)
O26.8	Other specified pregnancy-related conditions Exhaustion and fatigue Peripheral neuritis Renal disease pregnancy-related pregnancy-related
O26.9	Pregnancy-related condition, unspecified

O28	Abnormal findings on antenatal screening of mother Excludes: diagnostic findings classified elsewhere - see Alphabetical Index maternal care related to the fetus and amniotic cavity and possible delivery problems (O30-O48)
O28.0	Abnormal haematological finding on antenatal screening of mother
O28.1	Abnormal biochemical finding on antenatal screening of mother
O28.2	Abnormal cytological finding on antenatal screening of mother
O28.3	Abnormal ultrasonic finding on antenatal screening of mother
O28.4	Abnormal radiological finding on antenatal screening of mother
O28.5	Abnormal chromosomal and genetic finding on antenatal screening of mother
O28.8	Other abnormal findings on antenatal screening of mother
O28.9	Abnormal finding on antenatal screening of mother, unspecified
O29	Complications of anaesthesia during pregnancy Includes: maternal complications arising from the administration of a general or local anaesthetic, analgesic or other sedation during pregnancy
	 Excludes: complications of anaesthesia during: abortion or ectopic or molar pregnancy (O00-O08) labour and delivery (O74) puerperium (O89)
O29.0	Pulmonary complications of anaesthesia during pregnancy Aspiration pneumonitis Inhalation of stomach contents or secretions NOS Mendelson's syndrome Pressure collapse of lung Pressure collapse of lung

O29.1	Cardiac complications of anaesthesia during pregnancy Cardiac: • arrest • failure due to anaesthesia during pregnancy
O29.2	Central nervous system complications of anaesthesia during pregnancy Cerebral anoxia due to anaesthesia during pregnancy
O29.3	Toxic reaction to local anaesthesia during pregnancy
O29.4	Spinal and epidural anaesthesia-induced headache during pregnancy
O29.5	Other complications of spinal and epidural anaesthesia during pregnancy
O29.6	Failed or difficult intubation during pregnancy
O29.8	Other complications of anaesthesia during pregnancy
O29.9	Complication of anaesthesia during pregnancy, unspecified

Maternal care related to the fetus and amniotic cavity and possible delivery problems (O30-O48)

O30	Multiple gestation <i>Excludes:</i> complications specific to multiple gestation (O31)
O30.0	Twin pregnancy
O30.1	Triplet pregnancy
O30.2	Quadruplet pregnancy
O30.8	Other multiple gestation
O30.9	Multiple gestation, unspecified Multiple pregnancy NOS

r more
us talization or other on before onset of
one fetus or more
•

O32.8	Maternal care for other malpresentation of fetus
O32.9	Maternal care for malpresentation of fetus, unspecified
O33	Maternal care for known or suspected disproportion Includes: the listed conditions as a reason for observation, hospitalization or other obstetric care of the mother, or for caesarean section before onset of labour
	Excludes: the listed conditions with obstructed labour (O65-O66)
O33.0	Maternal care for disproportion due to deformity of maternal pelvic bones Pelvic deformity causing disproportion NOS
033.1	Maternal care for disproportion due to generally contracted pelvis Contracted pelvis NOS causing disproportion
O33.2	Maternal care for disproportion due to inlet contraction of pelvis Inlet contraction (pelvis) causing disproportion
033.3	Maternal care for disproportion due to outlet contraction of pelvis Mid-cavity contraction (pelvis) Outlet contraction (pelvis) causing disproportion
O33.4	Maternal care for disproportion of mixed maternal and fetal origin
O33.5	Maternal care for disproportion due to unusually large fetus Disproportion of fetal origin with normally formed fetus Fetal disproportion NOS
O33.6	Maternal care for disproportion due to hydrocephalic fetus
O33.7	Maternal care for disproportion due to other fetal deformities Conjoined twins Fetal: ascites hydrops meningomyelocele sacral teratoma tumour

O33.8 Maternal care for disproportion of other origin

O33.9 Maternal care for disproportion, unspecified

Cephalopelvic disproportion NOS Fetopelvic disproportion NOS

O34

Maternal care for known or suspected abnormality of pelvic organs

Includes: the listed conditions as a reason for observation, hospitalization or other obstetric care of the mother, or for caesarean section before onset of labour

Excludes: the listed conditions with obstructed labour (O65.5)

O34.0 Maternal care for congenital malformation of uterus

Maternal care for:

- double uterus
- uterus bicornis

O34.1 Maternal care for tumour of corpus uteri

Maternal care for:

- polyp of corpus uteri
- uterine fibroid

Excludes: maternal care for tumour of cervix (O34.4)

O34.2 Maternal care due to uterine scar from previous surgery

Maternal care for scar from previous

Excludes: vaginal delivery following previous caesarean section NOS (O75.7)

O34.3 Maternal care for cervical incompetence

Maternal care for:

- cerclage with or without mention of cervical
- Shirodkar suture \supset incompetence

O34.4 Maternal care for other abnormalities of cervix

Maternal care for:

- polyp of cervix
- previous surgery to cervix
- stricture or stenosis of cervix
- tumour of cervix

O34.5 Maternal care for other abnormalities of gravid uterus

Maternal care for:

• incarceration

retroversion

- prolapse
- of gravid uterus

O34.6 Maternal care for abnormality of vagina

Maternal care for:

- previous surgery to vagina
- septate vagina
- stenosis of vagina (acquired)(congenital)
- stricture of vagina
- tumour of vagina

Excludes: maternal care for vaginal varices in pregnancy (O22.1)

O34.7 Maternal care for abnormality of vulva and perineum

Maternal care for:

- fibrosis of perineum
- previous surgery to perineum or vulva
- rigid perineum
- tumour of vulva

Excludes: maternal care for perineal and vulval varices in pregnancy (O22.1)

O34.8 Maternal care for other abnormalities of pelvic organs

Maternal care for:

- cystocele
- pelvic floor repair (previous)
- pendulous abdomen
- rectocele
- rigid pelvic floor

O34.9 Maternal care for abnormality of pelvic organ, unspecified

O35	Maternal care for known or suspected fetal abnormality and damage Includes: the listed conditions in the fetus as a reason for observation, hospitalization or other obstetric care of the mother, or for termination of pregnancy
	Excludes: maternal care for known or suspected disproportion (O33)
O35.0	 Maternal care for (suspected) central nervous system malformation in fetus Maternal care for (suspected) fetal: anencephaly spina bifida
	Excludes: chromosomal abnormality in fetus (O35.1)
O35.1	Maternal care for (suspected) chromosomal abnormality in fetus
O35.2	Maternal care for (suspected) hereditary disease in fetus Excludes: chromosomal abnormality in fetus (O35.1)
O35.3	 Maternal care for (suspected) damage to fetus from viral disease in mother Maternal care for (suspected) damage to fetus from maternal: cytomegalovirus infection rubella
O35.4	Maternal care for (suspected) damage to fetus from alcohol
O35.5	Maternal care for (suspected) damage to fetus by drugs Maternal care for (suspected) damage to fetus from drug addiction
	Excludes: fetal distress in labour and delivery due to drug administration (O68)

Maternal care for (suspected) damage to fetus by radiation

O35.6

O35.7 Maternal care for (suspected) damage to fetus by other medical procedures

Maternal care for (suspected) damage to fetus by:

- amniocentesis
- biopsy procedures
- haematological investigation
- intrauterine contraceptive device
- intrauterine surgery

O35.8 Maternal care for other (suspected) fetal abnormality and damage

Maternal care for (suspected) damage to fetus from maternal:

- listeriosis
- toxoplasmosis

O35.9 Maternal care for (suspected) fetal abnormality and damage, unspecified

O36 Maternal care for other known or suspected fetal problems

Includes: the listed conditions in the fetus as a reason for observation,

hospitalization or other obstetric care of the mother, or for termination of pregnancy

Excludes: labour and delivery complicated by fetal stress [distress] (O68.-) placental transfusion syndromes (O43.0)

O36.0 Maternal care for rhesus isoimmunization

Anti-D [Rh] antibodies

Rh incompatibility (with hydrops fetalis)

O36.1 Maternal care for other isoimmunization

ABO isoimmunization

Isoimmunization NOS (with hydrops fetalis)

O36.2 Maternal care for hydrops fetalis

Hydrops fetalis:

- NOS
- not associated with isoimmunization

O36.3 Maternal care for signs of fetal hypoxia

O36.4 Maternal care for intrauterine death

Excludes: missed abortion (O02.1)

O36.5	 Maternal care for poor fetal growth Maternal care for known or suspected: light-for-dates placental insufficiency small-for-dates
O36.6	Maternal care for excessive fetal growth Maternal care for known or suspected large-for-dates
O36.7	Maternal care for viable fetus in abdominal pregnancy
O36.8	Maternal care for other specified fetal problems
O36.9	Maternal care for fetal problem, unspecified
O40	Polyhydramnios Hydramnios
O41	Other disorders of amniotic fluid and membranes <i>Excludes:</i> premature rupture of membranes (O42)
O41.0	Oligohydramnios Oligohydramnios without mention of rupture of membranes
O41.1	Infection of amniotic sac and membranes Amnionitis Chorioamnionitis Membranitis Placentitis
O41.8	Other specified disorders of amniotic fluid and membranes
O41.9	Disorder of amniotic fluid and membranes, unspecified
O42	Premature rupture of membranes
O42.0	Premature rupture of membranes, onset of labour within 24 hours
O42.1	Premature rupture of membranes, onset of labour after 24 hours <i>Excludes:</i> with labour delayed by therapy (O42.2)

O42.2 Premature rupture of membranes, labour delayed by therapy

O42.9 Premature rupture of membranes, unspecified

O43 Placental disorders

Excludes: maternal care for poor fetal growth due to placental insufficiency (O36.5) placenta praevia (O44.-) premature separation of placenta [abruptio placentae] (O45.-)

O43.0 Placental transfusion syndromes

Transfusion:

- fetomaternal
- maternofetal
- twin-to-twin

O43.1 Malformation of placenta

Abnormal placenta NOS Circumvallate placenta

O43.8 Other placental disorders

Placental:

- dysfunction
- infarction

O43.9 Placental disorder, unspecified

O44 Placenta praevia

O44.0 Placenta praevia specified as without haemorrhage

Low implantation of placenta specified as without haemorrhage

O44.1 Placenta praevia with haemorrhage

Low implantation of placenta, NOS or with haemorrhage Placenta praevia:

- marginalpartial
- NOS or with haemorrhage
- total

Excludes: labour and delivery complicated by haemorrhage from vasa praevia (O69.4)

O45	Premature separation of placenta [abruptio placentae]
O45.0	Premature separation of placenta with coagulation defect Abruptio placentae with (excessive) haemorrhage associated with: • afibrinogenaemia • disseminated intravascular coagulation • hyperfibrinolysis • hypofibrinogenaemia
O45.8	Other premature separation of placenta
O45.9	Premature separation of placenta, unspecified Abruptio placentae NOS
O46	Antepartum haemorrhage, not elsewhere classified <i>Excludes:</i> haemorrhage in early pregnancy (O20) intrapartum haemorrhage NEC (O67) placenta praevia (O44) premature separation of placenta [abruptio placentae] (O45)
O46.0	 Antepartum haemorrhage with coagulation defect Antepartum haemorrhage (excessive) associated with: afibrinogenaemia disseminated intravascular coagulation hyperfibrinolysis hypofibrinogenaemia
O46.8	Other antepartum haemorrhage
O46.9	Antepartum haemorrhage, unspecified
O47	False labour
O47.0	False labour before 37 completed weeks of gestation
O47.1	False labour at or after 37 completed weeks of gestation
O47.9	False labour, unspecified

O48

Prolonged pregnancy

Post-dates Post-term

Complications of labour and delivery (O60-O75)

O60

Preterm labour

Onset (spontaneous) of labour before 37 completed weeks of gestation

061

Failed induction of labour

O61.0 Failed medical induction of labour

Failed induction (of labour) by:

- oxytocin
- prostaglandins

O61.1 Failed instrumental induction of labour

Failed induction (of labour):

- mechanical
- surgical

O61.8 Other failed induction of labour

O61.9 Failed induction of labour, unspecified

O62 Abnormalities of forces of labour

O62.0 Primary inadequate contractions

Failure of cervical dilatation

Primary hypotonic uterine dysfunction

O62.1 Secondary uterine inertia

Arrested active phase of labour

Secondary hypotonic uterine dysfunction

O62.2 Other uterine inertia Atony of uterus Desultory labour Hypotonic uterine dysfunction NOS Irregular labour Poor contractions Uterine inertia NOS **O62.3** Precipitate labour **O62.4** Hypertonic, incoordinate, and prolonged uterine contractions Contraction ring dystocia Dyscoordinate labour Hour-glass contraction of uterus Hypertonic uterine dysfunction Incoordinate uterine action Tetanic contractions Uterine dystocia NOS Excludes: dystocia (fetal)(maternal) NOS (O66.9) **O62.8** Other abnormalities of forces of labour **O62.9** Abnormality of forces of labour, unspecified Long labour **O63 O63.0 Prolonged first stage (of labour)** 063.1 **Prolonged second stage (of labour) O63.2** Delayed delivery of second twin, triplet, etc. **O63.9** Long labour, unspecified Prolonged labour NOS

O64	Obstructed labour due to malposition and malpresentation of fetus
O64.0	Obstructed labour due to incomplete rotation of fetal head Deep transverse arrest Obstructed labour due to persistent (position): occipitoiliac occipitoposterior occipitosacral occipitotransverse
O64.1	Obstructed labour due to breech presentation
O64.2	Obstructed labour due to face presentation Obstructed labour due to chin presentation
O64.3	Obstructed labour due to brow presentation
O64.4	Obstructed labour due to shoulder presentation Prolapsed arm
	Excludes: impacted shoulders (O66.0) shoulder dystocia (O66.0)
O64.5	Obstructed labour due to compound presentation
O64.8	Obstructed labour due to other malposition and malpresentation
O64.9	Obstructed labour due to malposition and malpresentation, unspecified
O65	Obstructed labour due to maternal pelvic abnormality
O65.0	Obstructed labour due to deformed pelvis
O65.1	Obstructed labour due to generally contracted pelvis
O65.2	Obstructed labour due to pelvic inlet contraction
O65.3	Obstructed labour due to pelvic outlet and mid-cavity contraction

O65.4	Obstructed labour due to fetopelvic disproportion, unspecified <i>Excludes:</i> dystocia due to abnormality of fetus (O66.2-O66.3)
O65.5	Obstructed labour due to abnormality of maternal pelvic organs Obstructed labour due to conditions listed in O34
O65.8	Obstructed labour due to other maternal pelvic abnormalities
O65.9	Obstructed labour due to maternal pelvic abnormality, unspecified
O66	Other obstructed labour
O66.0	Obstructed labour due to shoulder dystocia Impacted shoulders
O66.1	Obstructed labour due to locked twins
O66.2	Obstructed labour due to unusually large fetus
O66.3	Obstructed labour due to other abnormalities of fetus Dystocia due to: conjoined twins fetal: ascites hydrops meningomyelocele sacral teratoma tumour hydrocephalic fetus
O66.4	Failed trial of labour, unspecified Failed trial of labour with subsequent delivery by caesarean section
O66.5	Failed application of vacuum extractor and forceps, unspecified Failed application of ventouse or forceps, with subsequent delivery by forceps or caesarean section respectively

O66.8 Other specified obstructed labour

O66.9 Obstructed labour, unspecified

Dystocia:

- NOS
- fetal NOS
- maternal NOS

O67

Labour and delivery complicated by intrapartum haemorrhage, not elsewhere classified

Excludes: antepartum haemorrhage NEC (O46.-)

placenta praevia (O44.-)

postpartum haemorrhage (O72.-)

premature separation of placenta [abruptio placentae] (O45.-)

O67.0 Intrapartum haemorrhage with coagulation defect

Intrapartum haemorrhage (excessive) associated with:

- afibrinogenaemia
- disseminated intravascular coagulation
- hyperfibrinolysis
- hypofibrinogenaemia

O67.8 Other intrapartum haemorrhage

Excessive intrapartum haemorrhage

O67.9 Intrapartum haemorrhage, unspecified

O68

Labour and delivery complicated by fetal stress [distress]

Includes: fetal distress in labour or delivery due to drug administration

O68.0 Labour and delivery complicated by fetal heart rate anomaly

Fetal:

- bradycardia
- heart rate irregularity
- tachycardia

Excludes: with meconium in amniotic fluid (O68.2)

O68.1 Labour and delivery complicated by meconium in amniotic fluid

Excludes: with fetal heart rate anomaly (O68.2)

O68.2	Labour and delivery complicated by fetal heart rate anomaly with meconium in amniotic fluid
O68.3	Labour and delivery complicated by biochemical evidence of fetal stress Abnormal fetal: • acidaemia • acid-base balance
O68.8	Labour and delivery complicated by other evidence of fetal stress Evidence of fetal distress: • electrocardiographic • ultrasonic
O68.9	Labour and delivery complicated by fetal stress, unspecified
O69	Labour and delivery complicated by umbilical cord complications
O69.0	Labour and delivery complicated by prolapse of cord
O69.1	Labour and delivery complicated by cord around neck, with compression
O69.2	Labour and delivery complicated by other cord entanglement Entanglement of cords of twins in monoamniotic sac Knot in cord
O69.3	Labour and delivery complicated by short cord
O69.4	Labour and delivery complicated by vasa praevia Haemorrhage from vasa praevia
O69.5	 Labour and delivery complicated by vascular lesion of cord Cord: bruising haematoma Thrombosis of umbilical vessels
O69.8	Labour and delivery complicated by other cord complications
O69.9	Labour and delivery complicated by cord complication, unspecified

O70

Perineal laceration during delivery

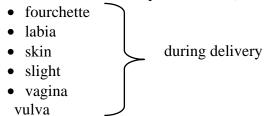
Includes: episiotomy extended by laceration

Excludes: obstetric high vaginal laceration alone (O71.4)

O70.0

First degree perineal laceration during delivery

Perineal laceration, rupture or tear (involving):



O70.1

Second degree perineal laceration during delivery

Perineal laceration, rupture or tear as in O70.0, also involving:

pelvic floor
perineal muscles
vaginal muscles

Excludes: that involving anal sphincter (O70.2)

O70.2

Third degree perineal laceration during delivery

Perineal laceration, rupture or tear as in O70.1, also involving:

anal sphincter
 rectovaginal septum
 sphincter NOS

Excludes: that involving anal or rectal mucosa (O70.3)

O70.3

Fourth degree perineal laceration during delivery

Perineal laceration, rupture or tear as in O70.2, also involving:

anal mucosarectal mucosaduring delivery

O70.9

Perineal laceration during delivery, unspecified

071	Other obstetric trauma Includes: damage from instruments
O71.0	Rupture of uterus before onset of labour
071.1	Rupture of uterus during labour Rupture of uterus not stated as occurring before onset of labour
O71.2	Postpartum inversion of uterus
071.3	Obstetric laceration of cervix Annular detachment of cervix
O71.4	Obstetric high vaginal laceration alone Laceration of vaginal wall without mention of perineal laceration
	Excludes: with perineal laceration (O70)
071.5	Other obstetric injury to pelvic organs Obstetric injury to: • bladder • urethra
O71.6	Obstetric damage to pelvic joints and ligaments Avulsion of inner symphyseal cartilage Damage to coccyx Traumatic separation of symphysis (pubis) obstetric
071.7	Obstetric haematoma of pelvis Obstetric haematoma of: • perineum • vagina • vulva
O71.8	Other specified obstetric trauma
071.9	Obstetric trauma, unspecified

O 72	Includes: haemorrhage after delivery of fetus or infant
O72.0	Third-stage haemorrhage Haemorrhage associated with retained, trapped or adherent placenta Retained placenta NOS
O72.1	Other immediate postpartum haemorrhage Haemorrhage following delivery of placenta Postpartum haemorrhage (atonic) NOS
O72.2	Delayed and secondary postpartum haemorrhage Haemorrhage associated with retained portions of placenta or membranes Retained products of conception NOS, following delivery
072.3	Postpartum coagulation defects Postpartum: • afibrinogenaemia • fibrinolysis
O73	Retained placenta and membranes, without haemorrhage
O73.0	Retained placenta without haemorrhage Placenta accreta without haemorrhage
073.1	Retained portions of placenta and membranes, without haemorrhage Retained products of conception following delivery, without haemorrhage
074	Complications of anaesthesia during labour and delivery Includes: maternal complications arising from the administration of a general or local anaesthetic, analgesic or other sedation during labour and delivery
O74.0	Aspiration pneumonitis due to anaesthesia during labour and delivery Inhalation of stomach contents or secretions NOS Mendelson's syndrome due to anaesthesia during labour and delivery
O74.1	Other pulmonary complications of anaesthesia during labour and delivery Pressure collapse of lung due to anaesthesia during labour and delivery

O74.2	Cardiac complications of anaesthesia during labour and delivery Cardiac:				
	 arrest failure due to anaesthesia during labour and delivery 				
074.3	Central nervous system complications of anaesthesia during labour and deliver Cerebral anoxia due to anaesthesia during labour and delivery				
O74.4	Toxic reaction to local anaesthesia during labour and delivery				
O74.5	Spinal and epidural anaesthesia-induced headache during labour and delivery				
O74.6	Other complications of spinal and epidural anaesthesia during labour and delivery				
O74.7	Failed or difficult intubation during labour and delivery				
O74.8	Other complications of anaesthesia during labour and delivery				
O74.9	Complication of anaesthesia during labour and delivery, unspecified				
O75	Other complications of labour and delivery, not elsewhere classified <i>Excludes:</i> puerperal: • infection (O86) • sepsis (O85)				
O75.0	Maternal distress during labour and delivery				
075.1	Shock during or following labour and delivery Obstetric shock				
O75.2	Pyrexia during labour, not elsewhere classified				
O75.3	Other infection during labour Septicaemia during labour				

075.4 Other complications of obstetric surgery and procedures

Cardiac:

- arrest
- failure

Cerebral anoxia

following caesarean or other obstetric surgery or procedures, including delivery NOS

Excludes: complications of anaesthesia during labour and delivery (O74.-) obstetric (surgical) wound:

- disruption (O90.0-O90.1)
- haematoma (O90.2)
- infection (O86.0)
- **O75.5** Delayed delivery after artificial rupture of membranes
- **O75.6** Delayed delivery after spontaneous or unspecified rupture of membranes

Excludes: spontaneous premature rupture of membranes (O42.-)

- **O75.7** Vaginal delivery following previous caesarean section
- **O75.8** Other specified complications of labour and delivery
- **O75.9** Complication of labour and delivery, unspecified

Delivery (080-084)

Note:

Codes O80-O84 are provided for morbidity coding purposes. Codes from this block should be used for primary morbidity coding only if no other condition classifiable to Chapter XV is recorded. For use of these categories, reference should be made to the morbidity coding rules and guidelines in Volume 2 or mortality coding rules and guidelines in Part 2a Instruction Manual (NCHS).

Single spontaneous delivery **O80**

Includes: cases with minimal or no assistance, with or without episiotomy delivery in a completely normal case

- **O80.0** Spontaneous vertex delivery
- **O80.1** Spontaneous breech delivery

Other single spontaneous delivery
Single spontaneous delivery, unspecified Spontaneous delivery NOS
Single delivery by forceps and vacuum extractor Excludes: failed application of vacuum extractor or forceps (O66.5)
Low forceps delivery
Mid-cavity forceps delivery
Mid-cavity forceps with rotation
Other and unspecified forceps delivery
Vacuum extractor delivery Ventouse delivery
Delivery by combination of forceps and vacuum extractor Forceps and ventouse delivery
Single delivery by caesarean section
Delivery by elective caesarean section Repeat caesarean section NOS
Delivery by emergency caesarean section
Delivery by caesarean hysterectomy
Other single delivery by caesarean section
Delivery by caesarean section, unspecified

PREGNANCY, CHILDBIRTH AND THE PUERPERIUM

O83	Other assisted single delivery		
O83.0	Breech extraction		
O83.1	Other assisted breech delivery Breech delivery NOS		
O83.2	Other manipulation-assisted delivery Version with extraction		
O83.3	Delivery of viable fetus in abdominal pregnancy		
O83.4	Destructive operation for delivery Cleidotomy Craniotomy Embryotomy to facilitate delivery		
O83.8	Other specified assisted single delivery		
O83.9	Assisted single delivery, unspecified Assisted delivery NOS		
O84	Multiple delivery Use additional code (O80-O83), if desired, to indicate the method of delivery of each fetus or infant.		
O84.0	Multiple delivery, all spontaneous		
O84.1	Multiple delivery, all by forceps and vacuum extractor		
O84.2	Multiple delivery, all by caesarean section		
O84.8	Other multiple delivery Multiple delivery by combination of methods		
O84.9	Multiple delivery, unspecified		

Complications predominantly related to the puerperium (O85-O92)

Note: Categories O88.-, O91.- and O92.- include the listed conditions even if they occur

during pregnancy and childbirth.

Excludes: mental and behavioural disorders associated with the puerperium (F53.-)

obstetrical tetanus (A34)

puerperal osteomalacia (M83.0)

O85 Puerperal sepsis

Puerperal:

- endometritis
- fever
- peritonitis
- septicaemia

Use additional code (B95-B97), if desired, to identify infectious agent.

Excludes: obstetric pyaemic and septic embolism (O88.3) septicaemia during labour (O75.3)

Other puerperal infections

Use additional code (B95-B97), if desired, to identify infectious agent.

Excludes: infection during labour (O75.3)

O86.0 Infection of obstetric surgical wound

Infected:

- caesarean section woundperineal repairfollowing delivery
- O86.1 Other infection of genital tract following delivery
 - CervicitisVaginitisFollowing delivery
- **O86.2 Urinary tract infection following delivery** Conditions in N10-N12, N15.-, N30.-, N34.-, N39.0 following delivery

U86.3	Puerperal genitourinary tract infections following deliver the properties of the Puerperal genitourinary tract infection NOS			
O86.4	Pyrexia of unknown origin following deliveryPuerperal:infection NOSpyrexia NOS			
	Excludes: puerperal fever (O85) pyrexia during labour (O75.2)			
O86.8	Other specified puerperal infections			
O87	Venous complications in the puerperium <i>Includes:</i> in labour, delivery and the puerperium			
	Excludes: obstetric embolism (O88) venous complications in pregnancy (O22)			
O87.0	Superficial thrombophlebitis in the puerperium			
O87.1	Deep phlebothrombosis in the puerperium Deep-vein thrombosis, postpartum Pelvic thrombophlebitis, postpartum			
O87.2	Haemorrhoids in the puerperium			
O87.3	Cerebral venous thrombosis in the puerperium Cerebrovenous sinus thrombosis in the puerperium			
O87.8	Other venous complications in the puerperium Genital varices in the puerperium			
O87.9	 Venous complication in the puerperium, unspecified Puerperal: phlebitis NOS phlebopathy NOS 			

• thrombosis NOS

Obstetric embolism **O88** *Includes:* pulmonary emboli in pregnancy, childbirth or the puerperium *Excludes:* embolism complicating abortion or ectopic or molar pregnancy (O00-O07, 008.2) **O88.0** Obstetric air embolism Amniotic fluid embolism 088.1 **O88.2** Obstetric blood-clot embolism Obstetric (pulmonary) embolism NOS Puerperal (pulmonary) embolism NOS 088.3 Obstetric pyaemic and septic embolism **O88.8** Other obstetric embolism Obstetric fat embolism Complications of anaesthesia during the puerperium *Includes:* maternal complications arising from the administration of a general or local anaesthetic, analgesic or other sedation during the puerperium 089.0 Pulmonary complications of anaesthesia during the puerperium Aspiration pneumonitis Inhalation of stomach due to anaesthesia during contents or secretions NOS the puerperium Mendelson's syndrome Pressure collapse of lung 089.1 Cardiac complications of anaesthesia during the puerperium Cardiac: due to anaesthesia during arrest failure the puerperium 089.2 Central nervous system complications of anaesthesia during the puerperium Cerebral anoxia due to anaesthesia during the puerperium 089.3 Toxic reaction to local anaesthesia during the puerperium **O89.4** Spinal and epidural anaesthesia-induced headache during the puerperium

O89.5	Other complications of spinal and epidural anaesthesia during the puerperium
O89.6	Failed or difficult intubation during the puerperium
O89.8	Other complications of anaesthesia during the puerperium
O89.9	Complication of anaesthesia during the puerperium, unspecified
O90	Complications of the puerperium, not elsewhere classified
O90.0	Disruption of caesarean section wound
O90.1	Disruption of perineal obstetric wound Disruption of wound of: • episiotomy • perineal laceration Secondary perineal tear
O90.2	Haematoma of obstetric wound
O90.3	Cardiomyopathy in the puerperium Conditions in I42
O90.4	Postpartum acute renal failure Hepatorenal syndrome following labour and delivery
O90.5	Postpartum thyroiditis
O90.8	Other complications of the puerperium, not elsewhere classified Placental polyp
O90.9	Complication of the puerperium, unspecified
O91	Infections of breast associated with childbirth Includes: the listed conditions during pregnancy, the puerperium or lactation
O91.0	Infection of nipple associated with childbirth Abscess of nipple: • gestational • puerperal

091.1 Abscess of breast associated with childbirth Mammary abscess gestational or puerperal Purulent mastitis Subareolar abscess **O91.2** Nonpurulent mastitis associated with childbirth Lymphangitis of breast Mastitis: • NOS gestational or puerperal • interstitial parenchymatous **O92** Other disorders of breast and lactation associated with childbirth *Includes:* the listed conditions during pregnancy, the puerperium or lactation **O92.0** Retracted nipple associated with childbirth **O92.1** Cracked nipple associated with childbirth Fissure of nipple, gestational or puerperal **O92.2** Other and unspecified disorders of breast associated with childbirth **O92.3 Agalactia** Primary agalactia 092.4 Hypogalactia **O92.5 Suppressed lactation** Agalactia: elective secondary therapeutic

Excludes: galact

Excludes: galactorrhoea not associated with childbirth (N64.3)

O92.7 Other and unspecified disorders of lactation

Puerperal galac

Galactorrhoea

O92.6

Other obstetric conditions, not elsewhere classified (094-099)

Note: For use of categories O94-O97 reference should be made to the mortality coding

rules and guidelines in Part 2a Instruction Manual (NCHS).

Sequelae of complication of pregnancy, childbirth and the puerperium

Note: This category is to be used for morbidity coding only to indicate

> conditions in categories O00-O75 and O85-O92 as the cause of sequelae, which are themselves classified elsewhere. The 'sequelae' include conditions specified as such or as late effects, or those present

one year or more after the onset of the causal condition.

Excludes: that resulting in death (O96, O97)

O95 Obstetric death of unspecified cause

Maternal death from unspecified cause occurring during pregnancy, labour and

delivery, or the puerperium

Death from any obstetric cause occurring more than 42 days but less than one

year after delivery

Use additional code, if desired, to identify obstetric cause of death.

Death from sequelae of direct obstetric causes

Death from any direct obstetric cause occurring one year or more after delivery

O98

Maternal infectious and parasitic diseases classifiable elsewhere but complicating pregnancy, childbirth and the puerperium

Includes: the listed conditions when complicating the pregnant state, when aggravated by the pregnancy, or as a reason for obstetric care

Use additional code (Chapter I), if desired, to identify specific condition.

Excludes: asymptomatic human immunodeficiency virus [HIV] infection status (Z21)

human immunodeficiency virus [HIV] disease (B20-B24) laboratory evidence of human immunodeficiency virus [HIV] (R75) obstetrical tetanus (A34) puerperal:

- infection (O86.-)
- sepsis (O85)

when the reason for maternal care is that the disease is known or suspected to have affected the fetus (O35-O36)

- O98.0 Tuberculosis complicating pregnancy, childbirth and the puerperium Conditions in A15-A19
- O98.1 Syphilis complicating pregnancy, childbirth and the puerperium Conditions in A50-A53
- O98.2 Gonorrhoea complicating pregnancy, childbirth and the puerperium Conditions in A54.-
- O98.3 Other infections with a predominantly sexual mode of transmission complicating pregnancy, childbirth and the puerperium

 Conditions in A55-A64
- **O98.4 Viral hepatitis complicating pregnancy, childbirth and the puerperium** Conditions in B15-B19
- O98.5 Other viral diseases complicating pregnancy, childbirth and the puerperium Conditions in A80-B09, B25-B34

O98.6 Protozoal diseases complicating pregnancy, childbirth and the puerperium Conditions in B50-B64

O98.8 Other maternal infectious and parasitic diseases complicating pregnancy, childbirth and the puerperium

O98.9 Unspecified maternal infectious or parasitic disease complicating pregnancy, childbirth and the puerperium

Other maternal diseases classifiable elsewhere but complicating pregnancy, childbirth and the puerperium

This category includes conditions which complicate the pregnant state, are aggravated by the pregnancy or are a main reason for obstetric care and for which the Alphabetical Index does not indicate a specific rubric in Chapter XV.

Use additional code, if desired, to identify specific condition.

Excludes: infectious and parasitic diseases (O98.-)

injury, poisoning and certain other consequences of external causes (S00-T98)

when the reason for maternal care is that the condition is known or suspected to have affected the fetus (O35-O36)

- O99.0 Anaemia complicating pregnancy, childbirth and the puerperium Conditions in D50-D64
- O99.1 Other diseases of the blood and blood-forming organs and certain disorders involving the immune mechanism complicating pregnancy, childbirth and the puerperium

Conditions in D65-D89

Note:

Excludes: haemorrhage with coagulation defects (O46.0, O67.0, O72.3)

O99.2 Endocrine, nutritional and metabolic diseases complicating pregnancy, childbirth and the puerperium

Conditions in E00-E90

Excludes: diabetes mellitus (O24.-)

malnutrition (O25)

postpartum thyroiditis (O90.5)

O99.3 Mental disorders and diseases of the nervous system complicating pregnancy, childbirth and the puerperium

Conditions in F00-F99 and G00-G99

Excludes: postnatal depression (F53.0)

pregnancy-related peripheral neuritis (O26.8)

puerperal psychosis (F53.1)

O99.4 Diseases of the circulatory system complicating pregnancy, childbirth and the puerperium

Conditions in I00-I99

Excludes: cardiomyopathy in the puerperium (O90.3)

hypertensive disorders (O10-O16)

obstetric embolism (O88.-)

venous complications and cerebrovenous sinus thrombosis in:

- labour, childbirth and the puerperium (O87.-)
- pregnancy (O22.-)

O99.5 Diseases of the respiratory system complicating pregnancy, childbirth and the puerperium

Conditions in J00-J99

O99.6 Diseases of the digestive system complicating pregnancy, childbirth and the puerperium

Conditions in K00-K93

Excludes: liver disorders in pregnancy, childbirth and the puerperium (O26.6)

O99.7 Diseases of the skin and subcutaneous tissue complicating pregnancy, childbirth and the puerperium

Conditions in L00-L99

Excludes: herpes gestationis (O26.4)

O99.8 Other specified diseases and conditions complicating pregnancy, childbirth and the puerperium

Combination of conditions classifiable to O99.0-O99.7 Conditions in C00-D48, H00-H95, M00-M99, N00-N99, and Q00-Q99 not elsewhere classified

Excludes: genitourinary infections in pregnancy (O23.-)

infection of genitourinary tract following delivery (O86.0-O86.3) maternal care for known or suspected abnormality of maternal pelvic

organs (O34.-)

postpartum acute renal failure (O90.4)

postpartum nephritis (O90.8)

Certain conditions originating in the perinatal period (P00-P96)

Includes: conditions that have their origin in the perinatal period even though death or

morbidity occurs later

Excludes: congenital malformations, deformations and chromosomal abnormalities (Q00-Q99)

endocrine, nutritional and metabolic diseases (E00-E90)

injury, poisoning and certain other consequences of external causes (S00-T98)

neoplasms (C00-D48) tetanus neonatorum (A33)

This chapter contains the following blocks:

P00-P04	Fetus and newborn affected by maternal factors and by complications of pregnancy,
	labour and delivery
P05-P08	Disorders related to length of gestation and fetal growth
P10-P15	Birth trauma
P20-P29	Respiratory and cardiovascular disorders specific to the perinatal period
P35-P39	Infections specific to the perinatal period
P50-P61	Haemorrhagic and haematological disorders of fetus and newborn
P70-P74	Transitory endocrine and metabolic disorders specific to fetus and newborn
P75-P78	Digestive system disorders of fetus and newborn
P80-P83	Conditions involving the integument and temperature regulation of fetus and
	newborn
P90-P96	Other disorders originating in the perinatal period

An asterisk category for this chapter is provided as follows:

P75* Meconium ileus

Fetus and newborn affected by maternal factors and by complications of pregnancy, labour and delivery (P00-P04)

Includes: the listed maternal conditions only when specified as a cause of mortality or

morbidity in fetus or newborn

Fetus and newborn affected by maternal conditions that may be unrelated to present pregnancy

Excludes: fetus and newborn affected by:

- maternal complications of pregnancy (P01.-)
- maternal endocrine and metabolic disorders (P70-P74)
- noxious influences transmitted via placenta or breast milk (P04.-)
- **P00.0** Fetus and newborn affected by maternal hypertensive disorders
 Fetus or newborn affected by maternal conditions classifiable to O10-O11, O13-O16
- **P00.1** Fetus and newborn affected by maternal renal and urinary tract diseases
 Fetus or newborn affected by maternal conditions classifiable to N00-N39
- **P00.2** Fetus and newborn affected by maternal infectious and parasitic diseases
 Fetus or newborn affected by maternal infectious disease classifiable to A00-B99
 and J09-J11, but not itself manifesting that disease

Excludes: infections specific to the perinatal period (P35-P39)

maternal genital tract and other localized infections (P00.8)

P00.3 Fetus and newborn affected by other maternal circulatory and respiratory diseases

Fetus or newborn affected by maternal conditions classifiable to I00-I99, J00-J99, Q20-Q34 and not included in P00.0, P00.2

P00.4 Fetus and newborn affected by maternal nutritional disorders

Fetus or newborn affected by maternal disorders classifiable to E40-E64

Maternal malnutrition NOS

P00.5 Fetus and newborn affected by maternal injury

Fetus or newborn affected by maternal conditions classifiable to S00-T79

P00.6 Fetus and newborn affected by surgical procedure on mother

Excludes: caesarean section for present delivery (P03.4)

damage to placenta from amniocentesis, caesarean section or surgical

induction (P02.1)

previous surgery to uterus or pelvic organs (P03.8)

termination of pregnancy, fetus (P96.4)

P00.7 Fetus and newborn affected by other medical procedures on mother, not elsewhere classified

Fetus or newborn affected by radiology on mother

Excludes: damage to placenta from amniocentesis, caesarean section or surgical

induction (P02.1)

fetus or newborn affected by other complications of labour and delivery

(P03.-)

P00.8 Fetus and newborn affected by other maternal conditions

Fetus or newborn affected by:

- conditions classifiable to T80-T88
- maternal genital tract and other localized infections
- maternal systemic lupus erythematosus

Excludes: transitory neonatal endocrine and metabolic disorders (P70-P74)

P00.9 Fetus and newborn affected by unspecified maternal condition

P01 Fetus and newborn affected by maternal complications of pregnancy

P01.0 Fetus and newborn affected by incompetent cervix

P01.1 Fetus and newborn affected by premature rupture of membranes

P01.2 Fetus and newborn affected by oligohydramnios

Excludes: when due to premature rupture of membranes (P01.1)

P01.3 Fetus and newborn affected by polyhydramnios

Hydramnios

P01.4 Fetus and newborn affected by ectopic pregnancy

Abdominal pregnancy

P01.5 Fetus and newborn affected by multiple pregnancy

Triplet (pregnancy)
Twin (pregnancy)

P01.6 Fetus and newborn affected by maternal death

P01.7 Fetus and newborn affected by malpresentation before labour

Breech presentation
External version
Face presentation
Transverse lie
Unstable lie

before labour

P01.8 Fetus and newborn affected by other maternal complications of pregnancy

Spontaneous abortion, fetus

P01.9 Fetus and newborn affected by maternal complication of pregnancy, unspecified

Fetus and newborn affected by complications of placenta, cord and membranes

P02.0 Fetus and newborn affected by placenta praevia

P02.1 Fetus and newborn affected by other forms of placental separation and haemorrhage

Abruptio placentae

Accidental haemorrhage

Antepartum haemorrhage

Damage to placenta from amniocentesis, caesarean section or surgical induction

Maternal blood loss

Premature separation of placenta

P02.2 Fetus and newborn affected by other and unspecified morphological and functional abnormalities of placenta

Placental:

- dysfunction
- infarction
- insufficiency

P02.3 Fetus and newborn affected by placental transfusion syndromes

Placental and cord abnormalities resulting in twin-to-twin or other transplacental transfusion

Use additional code, if desired, to indicate resultant condition in the fetus or newborn.

P02.4 Fetus and newborn affected by prolapsed cord

P02.5 Fetus and newborn affected by other compression of umbilical cord

Cord (tightly) around neck Entanglement of cord

Knot in cord

P02.6 Fetus and newborn affected by other and unspecified conditions of umbilical

cord

Short cord Vasa praevia

Excludes: single umbilical artery (Q27.0)

P02.7 Fetus and newborn affected by chorioamnionitis

Amnionitis Membranitis Placentitis

P02.8 Fetus and newborn affected by other abnormalities of membranes

P02.9 Fetus and newborn affected by abnormality of membranes, unspecified

Fetus and newborn affected by other complications of labour and delivery

P03.0 Fetus and newborn affected by breech delivery and extraction

P03.1 Fetus and newborn affected by other malpresentation, malposition and

disproportion during labour and delivery

Contracted pelvis

Fetus or newborn affected by conditions classifiable to O64-O66

Persistent occipitoposterior

Transverse lie

during labour and delivery

P03.2	Fetus and newborn affected by forceps delivery
P03.3	Fetus and newborn affected by delivery by vacuum extractor [ventouse]
P03.4	Fetus and newborn affected by caesarean delivery
P03.5	Fetus and newborn affected by precipitate delivery Rapid second stage
P03.6	Fetus and newborn affected by abnormal uterine contractions Fetus or newborn affected by conditions classifiable to O62, except O62.3 Hypertonic labour Uterine inertia
P03.8	Fetus and newborn affected by other specified complications of labour an delivery Abnormality of maternal soft tissues Destructive operation to facilitate delivery Fetus or newborn affected by conditions classifiable to O60-O75 and by procedure used in labour and delivery not included in P02 and P03.0-P03.6 Induction of labour
P03.9	Fetus and newborn affected by complication of labour and delivery, unspecifie
P04	Fetus and newborn affected by noxious influences transmitted via placenta of breast milk Includes: nonteratogenic effects of substances transmitted via placenta Excludes: congenital malformations (Q00-Q99) neonatal jaundice due to drugs or toxins transmitted from mother (P58.4)
P04.0	Fetus and newborn affected by maternal anaesthesia and analgesia in pregnancy, labour and delivery Reactions and intoxications from maternal opiates and tranquillizers administered

P04.1 Fetus and newborn affected by other maternal medication Cancer chemotherapy Cytotoxic drugs Excludes: dysmorphism due to warfarin (Q86.2) fetal hydantoin syndrome (Q86.1) maternal use of drugs of addiction (P04.4) P04.2 Fetus and newborn affected by maternal use of tobacco P04.3 Fetus and newborn affected by maternal use of alcohol Excludes: fetal alcohol syndrome (Q86.0) P04.4 Fetus and newborn affected by maternal use of drugs of addiction maternal anaesthesia and analgesia (P04.0) withdrawal symptoms from maternal use of drugs of addiction (P96.1) P04.5 Fetus and newborn affected by maternal use of nutritional chemical substances P04.6 Fetus and newborn affected by maternal exposure to environmental chemical substances P04.8 Fetus and newborn affected by other maternal noxious influences P04.9 Fetus and newborn affected by maternal noxious influence, unspecified Disorders related to length of gestation and fetal growth (P05-P08)

P05	Slow fetal growth and fetal malnutrition
P05	Slow fetal growth and fetal malnutrition

P05.0 Light for gestational age

Usually referred to as weight below but length above 10th centile for gestational age.

Light-for-dates

P05.1 Small for gestational age

Usually referred to as weight and length below 10th centile for gestational age.

Small-for-dates

Small-and-light-for-dates

P05.2 Fetal malnutrition without mention of light or small for gestational age

Infant, not light or small for gestational age, showing signs of fetal malnutrition, such as dry, peeling skin and loss of subcutaneous tissue.

Excludes: fetal malnutrition with mention of:

- light for gestational age (P05.0)
- small for gestational age (P05.1)

P05.9 Slow fetal growth, unspecified

Fetal growth retardation NOS

P07

Disorders related to short gestation and low birth weight, not elsewhere classified

Note: When both birth weight and gestational age are available, priority of

assignment should be given to birth weight.

Includes: the listed conditions, without further specification, as the cause

of mortality, morbidity or additional care, in newborn

Excludes: low birth weight due to slow fetal growth and fetal malnutrition (P05.-)

P07.0 Extremely low birth weight

Birth weight 999 g or less.

P07.1 Other low birth weight

Birth weight 1000-2499 g.

P07.2 Extreme immaturity

Less than 28 completed weeks (less than 196 completed days) of gestation.

P07.3 Other preterm infants

28 completed weeks or more but less than 37 completed weeks (196 completed days but less than 259 completed days) of gestation.

Prematurity NOS

P08

Disorders related to long gestation and high birth weight

Note: When both birth weight and gestational age are available, priority of

assignment should be given to birth weight.

Includes: the listed conditions, without further specification, as causes of

mortality, morbidity or additional care, in fetus or newborn

P08.0 Exceptionally large baby

Usually implies a birth weight of 4500 g or more.

Excludes: syndrome of:

• infant of diabetic mother (P70.1)

• infant of mother with gestational diabetes (P70.0)

P08.1 Other heavy for gestational age infants

Other fetus or infant heavy- or large-for-dates regardless of period of gestation.

P08.2 Post-term infant, not heavy for gestational age

Fetus or infant with gestation period of 42 completed weeks or more (294 days or more), not heavy- or large-for-dates.

Postmaturity NOS

Birth trauma (P10-P15)

P10

Intracranial laceration and haemorrhage due to birth injury

Excludes: intracranial haemorrhage of fetus or newborn:

- NOS (P52.9)
- due to anoxia or hypoxia (P52.-)

P10.0 Subdural haemorrhage due to birth injury

Subdural haematoma (localized) due to birth injury

Excludes: subdural haemorrhage accompanying tentorial tear (P10.4)

P10.1 Cerebral haemorrhage due to birth injury

P10.2	Intraventricular haemorrhage due to birth injury
P10.3	Subarachnoid haemorrhage due to birth injury
P10.4	Tentorial tear due to birth injury
P10.8	Other intracranial lacerations and haemorrhages due to birth injury
P10.9	Unspecified intracranial laceration and haemorrhage due to birth injury
P11	Other birth injuries to central nervous system
P11.0	Cerebral oedema due to birth injury
P11.1	Other specified brain damage due to birth injury
P11.2	Unspecified brain damage due to birth injury
P11.3	Birth injury to facial nerve Facial palsy due to birth injury
P11.4	Birth injury to other cranial nerves

P11.5	Birth injury to spine and spinal cord Fracture of spine due to birth injury
P11.9	Birth injury to central nervous system, unspecified
P12	Birth injury to scalp
P12.0	Cephalhaematoma due to birth injury
P12.1	Chignon due to birth injury
P12.2	Epicranial subaponeurotic haemorrhage due to birth injury
P12.3	Bruising of scalp due to birth injury
P12.4	Monitoring injury of scalp of newborn Sampling incision Scalp clip (electrode) injury
P12.8	Other birth injuries to scalp
P12.9	Birth injury to scalp, unspecified
P13	Birth injury to skeleton Excludes: birth injury to spine (P11.5)
P13.0	Fracture of skull due to birth injury
P13.1	Other birth injuries to skull Excludes: cephalhaematoma (P12.0)
P13.2	Birth injury to femur
P13.3	Birth injury to other long bones
P13.4	Fracture of clavicle due to birth injury
P13.8	Birth injuries to other parts of skeleton
P13.9	Birth injury to skeleton, unspecified

P14	Birth injury to peripheral nervous system
P14.0	Erb's paralysis due to birth injury
P14.1	Klumpke's paralysis due to birth injury
P14.2	Phrenic nerve paralysis due to birth injury
P14.3	Other brachial plexus birth injuries
P14.8	Birth injuries to other parts of peripheral nervous system
P14.9	Birth injury to peripheral nervous system, unspecified
P15	Other birth injuries
P15.0	Birth injury to liver Rupture of liver due to birth injury
P15.1	Birth injury to spleen Rupture of spleen due to birth injury
P15.2	Sternomastoid injury due to birth injury
P15.3	Birth injury to eye Subconjunctival haemorrhage Traumatic glaucoma due to birth injury
P15.4	Birth injury to face Facial congestion due to birth injury
P15.5	Birth injury to external genitalia
P15.6	Subcutaneous fat necrosis due to birth injury
P15.8	Other specified birth injuries
P15.9	Birth injury, unspecified

Respiratory and cardiovascular disorders specific to the perinatal period (P20-P29)

P20 Intrauterine hypoxia

Includes: abnormal fetal heart rate fetal or intrauterine:

- acidosis
- anoxia
- asphyxia
- distress
- hypoxia

meconium in liquor passage of meconium

Excludes: intracranial haemorrhage due to anoxia or hypoxia (P52.-)

P20.0 Intrauterine hypoxia first noted before onset of labour

P20.1 Intrauterine hypoxia first noted during labour and delivery

P20.9 Intrauterine hypoxia, unspecified

P21 Birth asphyxia

Note: This category is not to be used for low Appar score without mention of

asphyxia or other respiratory problems.

Excludes: intrauterine hypoxia or asphyxia (P20.-)

P21.0 Severe birth asphyxia

Pulse less than 100 per minute at birth and falling or steady, respiration absent or gasping, colour poor, tone absent.

Asphyxia with 1-minute Apgar score 0-3

White asphyxia

P21.1 Mild and moderate birth asphyxia

Normal respiration not established within one minute, but heart rate 100 or above, some muscle tone present, some response to stimulation.

Asphyxia with 1-minute Apgar score 4-7 Blue asphyxia

P21.9 Birth asphyxia, unspecified

Anoxia
Asphyxia
Hypoxia
NOS

Respiratory distress of newborn

Excludes: respiratory failure of newborn (P28.5)

P22.0 Respiratory distress syndrome of newborn

Hyaline membrane disease

P22.1 Transient tachypnoea of newborn

P22.8 Other respiratory distress of newborn

P22.9 Respiratory distress of newborn, unspecified

P23 Congenital pneumonia

Includes: infective pneumonia acquired in utero or during birth

Excludes: neonatal pneumonia resulting from aspiration (P24.-)

P23.0 Congenital pneumonia due to viral agent

Excludes: congenital rubella pneumonitis (P35.0)

P23.1 Congenital pneumonia due to *Chlamydia*

P23.2 Congenital pneumonia due to staphylococcus

P23.3 Congenital pneumonia due to streptococcus, group B

P23.4 Congenital pneumonia due to Escherichia coli

P23.5	Congenital pneumonia due to Pseudomonas
P23.6	Congenital pneumonia due to other bacterial agents Haemophilus influenzae Klebsiella pneumoniae Mycoplasma Streptococcus, except group B
P23.8	Congenital pneumonia due to other organisms
P23.9	Congenital pneumonia, unspecified
P24	Neonatal aspiration syndromes Includes: neonatal pneumonia resulting from aspiration
P24.0	Neonatal aspiration of meconium
P24.1	Neonatal aspiration of amniotic fluid and mucus Aspiration of liquor (amnii)
P24.2	Neonatal aspiration of blood
P24.3	Neonatal aspiration of milk and regurgitated food
P24.8	Other neonatal aspiration syndromes
P24.9	Neonatal aspiration syndrome, unspecified Neonatal aspiration pneumonia NOS
P25	Interstitial emphysema and related conditions originating in the perinatal period
P25.0	Interstitial emphysema originating in the perinatal period
P25.1	Pneumothorax originating in the perinatal period
P25.2	Pneumomediastinum originating in the perinatal period
P25.3	Pneumopericardium originating in the perinatal period
P25.8	Other conditions related to interstitial emphysema originating in the perinatal period

P26	Pulmonary haemorrhage originating in the perinatal period
P26.0	Tracheobronchial haemorrhage originating in the perinatal period
P26.1	Massive pulmonary haemorrhage originating in the perinatal period
P26.8	Other pulmonary haemorrhages originating in the perinatal period
P26.9	Unspecified pulmonary haemorrhage originating in the perinatal period
P27	Chronic respiratory disease originating in the perinatal period
P27.0	Wilson-Mikity syndrome Pulmonary dysmaturity
P27.1	Bronchopulmonary dysplasia originating in the perinatal period
P27.8	Other chronic respiratory diseases originating in the perinatal period Congenital pulmonary fibrosis Ventilator lung in newborn
P27.9	Unspecified chronic respiratory disease originating in the perinatal period
P28	Other respiratory conditions originating in the perinatal period <i>Excludes:</i> congenital malformations of the respiratory system (Q30-Q34)
P28.0	 Primary atelectasis of newborn Primary failure to expand terminal respiratory units Pulmonary: hypoplasia associated with short gestation immaturity NOS
P28.1	Other and unspecified atelectasis of newborn Atelectasis: NOS partial secondary Resorption atelectasis without respiratory distress syndrome

P28.2	Cyanotic attacks of newborn
	Excludes: apnoea of newborn (P28.3-28.4)
P28.3	Primary sleep apnoea of newborn
	Sleep apnoea of newborn NOS
P28.4	Other apnoea of newborn
P28.5	Respiratory failure of newborn
P28.8	Other specified respiratory conditions of newborn
	Congenital (laryngeal) stridor NOS
	Snuffles in newborn
	Excludes: early congenital syphilitic rhinitis (A50.0)
P28.9	Respiratory condition of newborn, unspecified
P29	Cardiovascular disorders originating in the perinatal period
	Excludes: congenital malformations of the circulatory system (Q20-Q28)
P29.0	Neonatal cardiac failure
P29.1	Neonatal cardiac dysrhythmia
P29.2	Neonatal hypertension
P29.3	Persistent fetal circulation
	Delayed closure of ductus arteriosus
	(Persistent) Pulmonary hypertension of newborn
P29.4	Transient myocardial ischaemia of newborn
P29.8	Other cardiovascular disorders originating in the perinatal period
P29.9	Cardiovascular disorder originating in the perinatal period, unspecified

Infections specific to the perinatal period (P35-P39)

Includes: infections acquired in utero or during birth

Excludes: asymptomatic human immunodeficiency virus [HIV] infection status (Z21)

congenital:

• gonococcal infection (A54.-)

• pneumonia (P23.-)

• syphilis (A50.-)

human immunodeficiency virus [HIV] disease (B20-B24) infectious diseases acquired after birth (A00-B99, J09-J11)

intestinal infectious diseases (A00-A09)

laboratory evidence of human immunodeficiency virus [HIV] (R75)

maternal infectious disease as a cause of mortality or morbidity in fetus or newborn

not itself manifesting the disease (P00.2)

tetanus neonatorum (A33)

P35	Congenital viral diseases
P35.0	Congenital rubella syndrome Congenital rubella pneumonitis
P35.1	Congenital cytomegalovirus infection
P35.2	Congenital herpesviral [herpes simplex] infection
P35.3	Congenital viral hepatitis
P35.8	Other congenital viral diseases Congenital varicella [chickenpox]
P35.9	Congenital viral disease, unspecified
P36	Bacterial sepsis of newborn Includes: congenital septicaemia
P36.0	Sepsis of newborn due to streptococcus, group B
P36.1	Sepsis of newborn due to other and unspecified streptococci

P36.2	Sepsis of newborn due to Staphylococcus aureus
P36.3	Sepsis of newborn due to other and unspecified staphylococci
P36.4	Sepsis of newborn due to Escherichia coli
P36.5	Sepsis of newborn due to anaerobes
P36.8	Other bacterial sepsis of newborn
P36.9	Bacterial sepsis of newborn, unspecified
P37	Other congenital infectious and parasitic diseases Excludes: congenital syphilis (A50) necrotizing enterocolitis of fetus or newborn (P77) neonatal diarrhoea: • infectious (A00-A09) • noninfective (P78.3) ophthalmia neonatorum due to gonococcus (A54.3) tetanus neonatorum (A33)
P37.0	Congenital tuberculosis
P37.1	Congenital toxoplasmosis Hydrocephalus due to congenital toxoplasmosis
P37.2	Neonatal (disseminated) listeriosis
P37.3	Congenital falciparum malaria
P37.4	Other congenital malaria
P37.5	Neonatal candidiasis
P37.8	Other specified congenital infectious and parasitic diseases
P37.9	Congenital infectious and parasitic disease, unspecified
P38	Omphalitis of newborn with or without mild haemorrhage

P39 Other infections specific to the perinatal period

P39.0 Neonatal infective mastitis

Excludes: breast engorgement of newborn (P83.4)

noninfective mastitis of newborn (P83.4)

P39.1 Neonatal conjunctivitis and dacryocystitis

Neonatal chlamydial conjunctivitis Ophthalmia neonatorum NOS

Excludes: gonococcal conjunctivitis (A54.3)

P39.2 Intra-amniotic infection of fetus, not elsewhere classified

P39.3 Neonatal urinary tract infection

P39.4 Neonatal skin infection

Neonatal pyoderma

Excludes: pemphigus neonatorum (L00)

staphylococcal scalded skin syndrome (L00)

P39.8 Other specified infections specific to the perinatal period

P39.9 Infection specific to the perinatal period, unspecified

Haemorrhagic and haematological disorders of fetus and newborn (P50-P61)

Excludes: congenital stenosis and stricture of bile ducts (Q44.3)

Crigler-Najjar syndrome (E80.5) Dubin-Johnson syndrome (E80.6)

Gilbert's syndrome (E80.4)

hereditary haemolytic anaemias (D55-D58)

P50 Fetal blood loss

Excludes: congenital anaemia from fetal blood loss (P61.3)

P50.0 Fetal blood loss from vasa praevia

P50.1	Fetal blood loss from ruptured cord
P50.2	Fetal blood loss from placenta
P50.3	Haemorrhage into co-twin
P50.4	Haemorrhage into maternal circulation
P50.5	Fetal blood loss from cut end of co-twin's cord
P50.8	Other fetal blood loss
P50.9	Fetal blood loss, unspecified Fetal haemorrhage NOS
P51	Umbilical haemorrhage of newborn Excludes: omphalitis with mild haemorrhage (P38)
P51.0	Massive umbilical haemorrhage of newborn
P51.8	Other umbilical haemorrhages of newborn Slipped umbilical ligature NOS
P51.9	Umbilical haemorrhage of newborn, unspecified
P52	Intracranial nontraumatic haemorrhage of fetus and newborn Includes: intracranial haemorrhage due to anoxia or hypoxia
	 Excludes: intracranial haemorrhage due to injury: birth (P10) maternal (P00.5) other (S06)
P52.0	Intraventricular (nontraumatic) haemorrhage, grade 1, of fetus and newborn Subependymal haemorrhage (without intraventricular extension)
P52.1	Intraventricular (nontraumatic) haemorrhage, grade 2, of fetus and newborn Subependymal haemorrhage with intraventricular extension

P52.2	Intraventricular (nontraumatic) haemorrhage, grade 3, of fetus and newborn Subependymal haemorrhage with both intraventricular and intracerebral extension
P52.3	Unspecified intraventricular (nontraumatic) haemorrhage of fetus and newborn
P52.4	Intracerebral (nontraumatic) haemorrhage of fetus and newborn
P52.5	Subarachnoid (nontraumatic) haemorrhage of fetus and newborn
P52.6	Cerebellar (nontraumatic) and posterior fossa haemorrhage of fetus and newborn
P52.8	Other intracranial (nontraumatic) haemorrhages of fetus and newborn
P52.9	Intracranial (nontraumatic) haemorrhage of fetus and newborn, unspecified
P53	Haemorrhagic disease of fetus and newborn Vitamin K deficiency of newborn
P54	Other neonatal haemorrhages Excludes: fetal blood loss (P50) pulmonary haemorrhage originating in the perinatal period (P26)
P54.0	Neonatal haematemesis Excludes: that due to swallowed maternal blood (P78.2)
P54.1	Neonatal melaena Excludes: that due to swallowed maternal blood (P78.2)
P54.2	Neonatal rectal haemorrhage
P54.3	Other neonatal gastrointestinal haemorrhage
P54.4	Neonatal adrenal haemorrhage

P54.5	Neonatal cutaneous haemorrhage Bruising Ecchymoses Petechiae Superficial haematomata in fetus or newborn		
	Excludes: bruising of scalp due to birth injury (P12.3) cephalhaematoma due to birth injury (P12.0)		
P54.6	Neonatal vaginal haemorrhage Pseudomenses		
P54.8	Other specified neonatal haemorrhages		
P54.9	Neonatal haemorrhage, unspecified		
P55	Haemolytic disease of fetus and newborn		
P55.0	Rh isoimmunization of fetus and newborn		
P55.1	ABO isoimmunization of fetus and newborn		
P55.8	Other haemolytic diseases of fetus and newborn		
P55.9	Haemolytic disease of fetus and newborn, unspecified		
P56	Hydrops fetalis due to haemolytic disease Excludes: hydrops fetalis NOS (P83.2) • not due to haemolytic disease (P83.2)		
P56.0	Hydrops fetalis due to isoimmunization		
P56.9	Hydrops fetalis due to other and unspecified haemolytic disease		
P57	Kernicterus		
P57.0	Kernicterus due to isoimmunization		

P57.8	Other specified kernicterus Excludes: Crigler-Najjar syndrome (E80.5)			
P57.9	Kernicterus, unspecified			
P58	Neonatal jaundice due to other excessive haemolysis <i>Excludes:</i> jaundice due to isoimmunization (P55-P57)			
P58.0	Neonatal jaundice due to bruising			
P58.1	Neonatal jaundice due to bleeding			
P58.2	Neonatal jaundice due to infection			
P58.3	Neonatal jaundice due to polycythaemia			
P58.4	Neonatal jaundice due to drugs or toxins transmitted from mother or given to newborn Use additional external cause code (Chapter XX), if desired, to identify drug, if drug induced.			
P58.5	Neonatal jaundice due to swallowed maternal blood			
P58.8	Neonatal jaundice due to other specified excessive haemolysis			
P58.9	Neonatal jaundice due to excessive haemolysis, unspecified			
P59	Neonatal jaundice from other and unspecified causes Excludes: due to inborn errors of metabolism (E70-E90) kernicterus (P57)			
P59.0	Neonatal jaundice associated with preterm delivery Hyperbilirubinaemia of prematurity Jaundice due to delayed conjugation associated with preterm delivery			
P59.1	Inspissated bile syndrome			
P59.2	Neonatal jaundice from other and unspecified hepatocellular damage <i>Excludes:</i> congenital viral hepatitis (P35.3)			

P59.3	Neonatal jaundice from breast milk inhibitor
P59.8	Neonatal jaundice from other specified causes
P59.9	Neonatal jaundice, unspecified Physiological jaundice (intense)(prolonged) NOS
P60	Disseminated intravascular coagulation of fetus and newborn Defibrination syndrome of fetus or newborn
P61	Other perinatal haematological disorders Excludes: transient hypogammaglobulinaemia of infancy (D80.7)
P61.0	 Transient neonatal thrombocytopenia Neonatal thrombocytopenia due to: exchange transfusion idiopathic maternal thrombocytopenia isoimmunization
P61.1	Polycythaemia neonatorum
P61.2	Anaemia of prematurity
P61.3	Congenital anaemia from fetal blood loss
P61.4	Other congenital anaemias, not elsewhere classified Congenital anaemia NOS
P61.5	Transient neonatal neutropenia
P61.6	Other transient neonatal disorders of coagulation
P61.8	Other specified perinatal haematological disorders
P61.9	Perinatal haematological disorder, unspecified

Transitory endocrine and metabolic disorders specific to fetus and newborn $(P70\mbox{-}P74)$

Includes:	transitory endocrine and metabolic disturbances caused by the infant's response to maternal endocrine and metabolic factors, or its adjustment to extrauterine existence		
P70	Transitory disorders of carbohydrate metabolism specific to fetus and newborn		
P70.0	Syndrome of infant of mother with gestational diabetes		
P70.1	Syndrome of infant of a diabetic mother Maternal diabetes mellitus (pre-existing) affecting fetus or newborn (with hypoglycaemia)		
P70.2	Neonatal diabetes mellitus		
P70.3	Iatrogenic neonatal hypoglycaemia		
P70.4	Other neonatal hypoglycaemia Transitory neonatal hypoglycaemia		
P70.8	Other transitory disorders of carbohydrate metabolism of fetus and newborn		
P70.9	Transitory disorder of carbohydrate metabolism of fetus and newborn unspecified		
P71	Transitory neonatal disorders of calcium and magnesium metabolism		
P71.0	Cow's milk hypocalcaemia in newborn		
P71.1	Other neonatal hypocalcaemia Excludes: neonatal hypoparathyroidism (P71.4)		
P71.2	Neonatal hypomagnesaemia		
P71.3	Neonatal tetany without calcium or magnesium deficiency Neonatal tetany NOS		
P71.4	Transitory neonatal hypoparathyroidism		

P71.8	Other transitory neonatal disorders of calcium and magnesium metabolism		
P71.9	Transitory neonatal disorder of calcium and magnesium metabolism, unspecified		
P72	Other transitory neonatal endocrine disorders Excludes: congenital hypothyroidism with or without goitre (E03.0-E03.1) dyshormogenetic goitre (E07.1) Pendred's syndrome (E07.1)		
P72.0	Neonatal goitre, not elsewhere classified Transitory congenital goitre with normal function		
P72.1	Transitory neonatal hyperthyroidism Neonatal thyrotoxicosis		
P72.2	Other transitory neonatal disorders of thyroid function, not elsewhere classified Transitory neonatal hypothyroidism		
P72.8	Other specified transitory neonatal endocrine disorders		
P72.9	Transitory neonatal endocrine disorder, unspecified		
P74	Other transitory neonatal electrolyte and metabolic disturbances		
P74.0	Late metabolic acidosis of newborn		
P74.1	Dehydration of newborn		
P74.2	Disturbances of sodium balance of newborn		
P74.3	Disturbances of potassium balance of newborn		
P74.4	Other transitory electrolyte disturbances of newborn		
P74.5	Transitory tyrosinaemia of newborn		
P74.8	Other transitory metabolic disturbances of newborn		
P74.9	Transitory metabolic disturbance of newborn, unspecified		

Digestive system disorders of fetus and newborn (P75-P78)

P76 Other intestinal obstruction of newborn P76.0 Meconium plug syndrome			
P76.0 Moconium plug syndromo			
1 70.0 Mecomum plug synurome			
P76.1 Transitory ileus of newborn Excludes: Hirschsprung's disease (Q43.1)			
P76.2 Intestinal obstruction due to inspissated milk	Intestinal obstruction due to inspissated milk		
P76.8 Other specified intestinal obstruction of newborn <i>Excludes:</i> intestinal obstruction classifiable to K56.0-K56.5			
P76.9 Intestinal obstruction of newborn, unspecified	Intestinal obstruction of newborn, unspecified		
P77 Necrotizing enterocolitis of fetus and newborn	Necrotizing enterocolitis of fetus and newborn		
Other perinatal digestive system disorders Excludes: neonatal gastrointestinal haemorrhages (P54.0-P54)	4.3)		
P78.0 Perinatal intestinal perforation Meconium peritonitis	<u>-</u>		
P78.1 Other neonatal peritonitis Neonatal peritonitis NOS	<u>•</u>		
P78.2 Neonatal haematemesis and melaena due to swallowed mate	ernal blood		
P78.3 Noninfective neonatal diarrhoea Neonatal diarrhoea NOS			
Excludes: neonatal diarrhoea NOS in countries where the coupresumed to be of infectious origin (A09)	ndition can be		

P78.8 Other specified perinatal digestive system disorders

Congenital cirrhosis (of liver) Peptic ulcer of newborn

P78.9 Perinatal digestive system disorder, unspecified

Conditions involving the integument and temperature regulation of fetus and newborn (P80-P83)

P80	Hypothermia of newborn		
P80.0	Cold injury syndrome Severe and usually chronic hypothermia associated with a pink flushed appearance oedema and neurological and biochemical abnormalities.		
	Excludes: mild hypothermia of newborn (P80.8)		
P80.8	Other hypothermia of newborn Mild hypothermia of newborn		
P80.9	Hypothermia of newborn, unspecified		
P81	Other disturbances of temperature regulation of newborn		
P81.0	Environmental hyperthermia of newborn		
P81.8	Other specified disturbances of temperature regulation of newborn		
P81.9	Disturbance of temperature regulation of newborn, unspecified Fever of newborn NOS		

P83	Other conditions of integument specific to fetus and newborn		
	Excludes: congenital malformations of skin and integument (Q80-Q84)		
	cradle cap (L21.0)		
	diaper [napkin] dermatitis (L22)		
	hydrops fetalis due to haemolytic disease (P56)		
	neonatal skin infection (P39.4)		
	staphylococcal scalded skin syndrome (L00)		
P83.0	Sclerema neonatorum		
P83.1	Neonatal erythema toxicum		
P83.2	Hydrops fetalis not due to haemolytic disease		
	Hydrops fetalis NOS		
P83.3	Other and unspecified oedema specific to fetus and newborn		
P83.4	Breast engorgement of newborn		
	Noninfective mastitis of newborn		
P83.5	Congenital hydrocele		
P83.6	Umbilical polyp of newborn		
P83.8	Other specified conditions of integument specific to fetus and newborn		
	Bronze baby syndrome		
	Neonatal scleroderma		
	Urticaria neonatorum		
P83.9	Condition of integument specific to fetus and newborn, unspecified		

Other disorders originating in the perinatal period (P90-P96)

Convulsions of newborn Excludes: benign neonatal convulsions (familial) (G40.3)
Other disturbances of cerebral status of newborn
Neonatal cerebral ischaemia
Acquired periventricular cysts of newborn
Neonatal cerebral leukomalacia
Neonatal cerebral irritability
Neonatal cerebral depression
Neonatal coma
Hypoxic ischaemic encephalopathy of newborn
Other specified disturbances of cerebral status of newborn
Disturbance of cerebral status of newborn, unspecified
Feeding problems of newborn
Vomiting in newborn
Regurgitation and rumination in newborn
Slow feeding of newborn
Underfeeding of newborn
Overfeeding of newborn
Neonatal difficulty in feeding at breast
Other feeding problems of newborn

Feeding problem of newborn, unspecified Reactions and intoxications due to drugs administered to fetus and newborn **P93** Grey syndrome from chloramphenicol administration in newborn Excludes: jaundice due to drugs or toxins transmitted from mother or given to newborn (P58.4) reactions and intoxications from maternal opiates, tranquillizers and other medication (P04.0-P04.1, P04.4) withdrawal symptoms from: • maternal use of drugs of addiction (P96.1) • therapeutic use of drugs in newborn (P96.2) Disorders of muscle tone of newborn P94 P94.0 Transient neonatal myasthenia gravis myasthenia gravis (G70.0) Excludes: P94.1 Congenital hypertonia P94.2 Congenital hypotonia Nonspecific floppy baby syndrome P94.8 Other disorders of muscle tone of newborn P94.9 Disorder of muscle tone of newborn, unspecified Fetal death of unspecified cause P95 Deadborn fetus NOS Stillbirth NOS **P96** Other conditions originating in the perinatal period P96.0 Congenital renal failure Uraemia of newborn P96.1 Neonatal withdrawal symptoms from maternal use of drugs of addiction Drug withdrawal syndrome in infant of dependent mother Excludes: reactions and intoxications from maternal opiates and tranquillizers administered during labour and delivery (P04.0)

P92.9

P96.2	Withdrawal symptoms from therapeutic use of drugs in newborn
P96.3	Wide cranial sutures of newborn Neonatal craniotabes
P96.4	Termination of pregnancy, affecting fetus and newborn <i>Excludes:</i> termination of pregnancy (affecting mother) (O04)
P96.5	Complications of intrauterine procedures, not elsewhere classified
P96.8	Other specified conditions originating in the perinatal period
P96.9	Condition originating in the perinatal period, unspecified Congenital debility NOS

CHAPTER XVII

Congenital malformations, deformations and chromosomal abnormalities (Q00-Q99)

Excludes: inborn errors of metabolism (E70-E90)

This chapter contains the following blocks:

Q00-Q07	Congenital malformations of the nervous system
Q10-Q18	Congenital malformations of eye, ear, face and neck
Q20-Q28	Congenital malformations of the circulatory system
Q30-Q34	Congenital malformations of the respiratory system
Q35-Q37	Cleft lip and cleft palate
Q38-Q45	Other congenital malformations of the digestive system
Q50-Q56	Congenital malformations of genital organs
Q60-Q64	Congenital malformations of the urinary system
Q65-Q79	Congenital malformations and deformations of the musculoskeletal system
Q80-Q89	Other congenital malformations
Q90-Q99	Chromosomal abnormalities, not elsewhere classified

$\begin{tabular}{ll} Congenital malformations of the nervous system \\ (Q00-Q07) \end{tabular}$

Q00 Anencephaly and similar malformations

Q00.0 Anencephaly

Acephaly Acrania

Amyelencephaly Hemianencephaly

Hemicephaly

Q00.1 Craniorachischisis

Q00.2 Iniencephaly

Q01 Encephalocele

Includes: encephalomyelocele

hydroencephalocele

hydromeningocele, cranial meningocele, cerebral meningoencephalocele

Excludes: Meckel-Gruber syndrome (Q61.9)

Q01.0 Frontal encephalocele

Q01.1 Nasofrontal encephalocele

Q01.2 Occipital encephalocele

Q01.8 Encephalocele of other sites

Q01.9 Encephalocele, unspecified

Q02 Microcephaly

Hydromicrocephaly Micrencephalon

Excludes: Meckel-Gruber syndrome (Q61.9)

Q03 Congenital hydrocephalus

Includes: hydrocephalus in newborn

Excludes: Arnold-Chiari syndrome (Q07.0)

hydrocephalus:

• acquired (G91.-)

• due to congenital toxoplasmosis (P37.1)

• with spina bifida (Q05.0-Q05.4)

Q03.0 Malformations of aqueduct of Sylvius

Aqueduct of Sylvius:

- anomaly
- obstruction, congenital
- stenosis

MALFORMATIONS, DEFORMATIONS AND CHROMOSOMAL ABNORMALITIES

Q03.1 Atresia of foramina of Magendie and Luschka

Dandy-Walker syndrome

Q03.8 Other congenital hydrocephalus

Q03.9 Congenital hydrocephalus, unspecified

Q04 Other congenital malformations of brain

Excludes: cyclopia (Q87.0)

macrocephaly (Q75.3)

Q04.0 Congenital malformations of corpus callosum

Agenesis of corpus callosum

Q04.1 Arhinencephaly

Q04.2 Holoprosencephaly

Q04.3 Other reduction deformities of brain

Absence Agenesis

Aplasia

of part of brain

Hypoplasia

Agyria

Hydranencephaly

Lissencephaly

Microgyria

Pachygyria

Excludes: congenital malformations of corpus callosum (Q04.0)

Q04.4 Septo-optic dysplasia

Q04.5 Megalencephaly

Q04.6 Congenital cerebral cysts

Porencephaly

Schizencephaly

Excludes: acquired porencephalic cyst (G93.0)

Q04.8 Other specified congenital malformations of brain Macrogyria Q04.9 Congenital malformation of brain, unspecified Congenital: anomaly • deformity NOS of brain • disease or lesion • multiple anomalies Spina bifida Q05 Includes: hydromeningocele (spinal) meningocele (spinal) meningomyelocele myelocele myelomeningocele rachischisis spina bifida (aperta)(cystica) syringomyelocele Excludes: Arnold-Chiari syndrome (Q07.0) spina bifida occulta (Q76.0) Q05.0 Cervical spina bifida with hydrocephalus Thoracic spina bifida with hydrocephalus Q05.1 Spina bifida: • dorsal with hydrocephalus thoracolumbar Q05.2 Lumbar spina bifida with hydrocephalus Lumbosacral spina bifida with hydrocephalus Q05.3 Sacral spina bifida with hydrocephalus Q05.4 Unspecified spina bifida with hydrocephalus Q05.5 Cervical spina bifida without hydrocephalus

Q05.6	Thoracic spina bifida without hydrocephalusSpina bifida:dorsal NOSthoracolumbar NOS		
Q05.7	Lumbar spina bifida without hydrocephalus Lumbosacral spina bifida NOS		
Q05.8	Sacral spina bifida without hydrocephalus		
Q05.9	Spina bifida, unspecified		
Q06	Other congenital malformations of spinal cord		
Q06.0	Amyelia		
Q06.1	Hypoplasia and dysplasia of spinal cord Atelomyelia Myelatelia Myelodysplasia of spinal cord		
Q06.2	Diastematomyelia		
Q06.3	Other congenital cauda equina malformations		
Q06.4	Hydromyelia Hydrorachis		
Q06.8	Other specified congenital malformations of spinal cord		
Q06.9	Congenital malformation of spinal cord, unspecified Congenital: • anomaly • deformity • disease or lesion NOS of spinal cord or meninges		

Q07

Other congenital malformations of nervous system

Excludes: familial dysautonomia [Riley-Day] (G90.1) neurofibromatosis (nonmalignant) (Q85.0)

Q07.0 Arnold-Chiari syndrome

Q07.8 Other specified congenital malformations of nervous system

Agenesis of nerve

Displacement of brachial plexus

Jaw-winking syndrome Marcus Gunn's syndrome

Q07.9 Congenital malformation of nervous system, unspecified

Congenital:

• anomaly

deformity disease or lesion

NOS of nervous system

Congenital malformations of eye, ear, face and neck (Q10-Q18)

Excludes: cleft lip and cleft palate (Q35-Q37)

congenital malformation of:

- cervical spine (Q05.0, Q05.5, Q67.5, Q76.0-Q76.4)
- larynx (Q31.-)
- lip NEC (Q38.0)
- nose (Q30.-)
- parathyroid gland (Q89.2)
- thyroid gland (Q89.2)

Q10

Congenital malformations of eyelid, lacrimal apparatus and orbit

Excludes: cryptophthalmos:

- NOS (Q11.2)
- syndrome (Q87.0)

Q10.0 Congenital ptosis

Q10.1 Congenital ectropion

Q10.2 **Congenital entropion** Q10.3 Other congenital malformations of eyelid Ablepharon Absence or agenesis of: • cilia eyelid Accessory: eyelid • eye muscle Blepharophimosis, congenital Coloboma of eyelid Congenital malformation of eyelid NOS Q10.4 Absence and agenesis of lacrimal apparatus Absence of punctum lacrimale Q10.5 Congenital stenosis and stricture of lacrimal duct Q10.6 Other congenital malformations of lacrimal apparatus Congenital malformation of lacrimal apparatus NOS Q10.7 Congenital malformation of orbit Q11 Anophthalmos, microphthalmos and macrophthalmos **O11.0** Cystic eyeball Q11.1 Other anophthalmos Agenesis of eye Aplasia Q11.2 **Microphthalmos** Cryptophthalmos NOS Dysplasia of eye Hypoplasia of eye Rudimentary eye

Q11.3 Macrophthalmos

Excludes:

Excludes: macrophthalmos in congenital glaucoma (Q15.0)

cryptophthalmos syndrome (Q87.0)

Q12	Congenital lens malformations
Q12.0	Congenital cataract
Q12.1	Congenital displaced lens
Q12.2	Coloboma of lens
Q12.3	Congenital aphakia
Q12.4	Spherophakia
Q12.8	Other congenital lens malformations
Q12.9	Congenital lens malformation, unspecified
Q13	Congenital malformations of anterior segment of eye
Q13.0	Coloboma of iris Coloboma NOS
Q13.1	Absence of iris Aniridia
Q13.2	Other congenital malformations of iris Anisocoria, congenital Atresia of pupil Congenital malformation of iris NOS Corectopia
Q13.3	Congenital corneal opacity
Q13.4	Other congenital corneal malformations Congenital malformation of cornea NOS Microcornea Peter's anomaly
Q13.5	Blue sclera

Q13.8	Other congenital malformations of anterior segment of eye Rieger's anomaly		
Q13.9	Congenital malformation of anterior segment of eye, unspecified		
Q14	Congenital malformations of posterior segment of eye		
Q14.0	Congenital malformation of vitreous humour Congenital vitreous opacity		
Q14.1	Congenital malformation of retina Congenital retinal aneurysm		
Q14.2	Congenital malformation of optic disc Coloboma of optic disc		
Q14.3	Congenital malformation of choroid		
Q14.8	Other congenital malformations of posterior segment of eye Coloboma of the fundus		
Q14.9	Congenital malformation of posterior segment of eye, unspecified		
Q15	Other congenital malformations of eye Excludes: congenital nystagmus (H55) ocular albinism (E70.3) retinitis pigmentosa (H35.5)		
Q15.0	Congenital glaucoma Buphthalmos Glaucoma of newborn Hydrophthalmos Keratoglobus, congenital, with glaucoma Macrocornea with glaucoma Macrophthalmos in congenital glaucoma Megalocornea with glaucoma		

Q15.8	Other specified congenital malformations of eye		
Q15.9	Congenital malformation of eye, unspecified Congenital: • anomaly • deformity NOS of eye		
Q16	Congenital malformations of ear causing impairment of hearing <i>Excludes:</i> congenital deafness (H90)		
Q16.0	Congenital absence of (ear) auricle		
Q16.1	Congenital absence, atresia and stricture of auditory canal (external) Atresia or stricture of osseous meatus		
Q16.2	Absence of eustachian tube		
Q16.3	Congenital malformation of ear ossicles Fusion of ear ossicles		
Q16.4	Other congenital malformations of middle ear Congenital malformation of middle ear NOS		
Q16.5	Congenital malformation of inner ear Anomaly: • membranous labyrinth • organ of Corti		
Q16.9	Congenital malformation of ear causing impairment of hearing, unspecified Congenital absence of ear NOS		
Q17	Other congenital malformations of ear Excludes: preauricular sinus (Q18.1)		
Q17.0	Accessory auricle Accessory tragus Polyotia Preauricular appendage or tag Supernumerary: • ear • lobule		

Q17.1	Macrotia		
Q17.2	Microtia		
Q17.3	Other misshapen ear Pointed ear		
Q17.4	Misplaced ear Low-set ears		
	Excludes: cervical auricle (Q18.2)		
Q17.5	Prominent ear Bat ear		
Q17.8	Other specified congenital malformations of ear Congenital absence of lobe of ear		
Q17.9	Congenital malformation of ear, unspecified Congenital anomaly of ear NOS		
Q18	Other congenital malformations of face and neck Excludes: cleft lip and cleft palate (Q35-Q37)		
Q18.0	Sinus, fistula and cyst of branchial cleft Branchial vestige		
Q18.1	Preauricular sinus and cyst Fistula (of): • auricle, congenital • cervicoaural		

Pretragal sinus and cyst

Q18.2 Other branchial cleft malformations Branchial cleft malformation NOS Cervical auricle Otocephaly Q18.3 Webbing of neck Pterygium colli Q18.4 Macrostomia Q18.5 Microstomia Macrocheilia Q18.6 Hypertrophy of lip, congenital Q18.7 Microcheilia Q18.8 Other specified congenital malformations of face and neck Medial: • cyst of face and neck • fistula sinus Q18.9 Congenital malformation of face and neck, unspecified Congenital anomaly NOS of face and neck

Congenital malformations of the circulatory system (Q20-Q28)

Congenital malformations of cardiac chambers and connections

Excludes: dextrocardia with situs inversus (Q89.3)

mirror-image atrial arrangement with situs inversus (Q89.3)

Common arterial trunk

Persistent truncus arteriosus

Double outlet right ventricle

Taussig-Bing syndrome

Q20.2 **Double outlet left ventricle** Q20.3 **Discordant ventriculoarterial connection** Dextrotransposition of aorta Transposition of great vessels (complete) Q20.4 **Double inlet ventricle** Common ventricle Cor triloculare biatriatum Single ventricle Q20.5 Discordant atrioventricular connection Corrected transposition Laevotransposition Ventricular inversion Q20.6 Isomerism of atrial appendages Isomerism of atrial appendages with asplenia or polysplenia Q20.8 Other congenital malformations of cardiac chambers and connections Q20.9 Congenital malformation of cardiac chambers and connections, unspecified Congenital malformations of cardiac septa **Q21** Excludes: acquired cardiac septal defect (I51.0) Q21.0 Ventricular septal defect Q21.1 **Atrial septal defect** Coronary sinus defect Patent or persistent: • foramen ovale • ostium secundum defect (type II) Sinus venosus defect Q21.2 Atrioventricular septal defect Common atrioventricular canal

Endocardial cushion defect

Ostium primum atrial septal defect (type I)

Q21.3	Tetralogy of Fallot Ventricular septal defect with pulmonary stenosis or atresia, dextroposition of aorta and hypertrophy of right ventricle.		
Q21.4	Aortopulmonary septal defect Aortic septal defect Aortopulmonary window		
Q21.8	Other congenital malformations of cardiac septa Eisenmenger's defect Pentalogy of Fallot		
	Excludes: Eisenmenger's: • complex (I27.8) • syndrome (I27.8)		
Q21.9	Congenital malformation of cardiac septum, unspecified Septal (heart) defect NOS		
Q22	Congenital malformations of pulmonary and tricuspid valves		
Q22.0	Pulmonary valve atresia		
Q22.1	Congenital pulmonary valve stenosis		
Q22.2	Congenital pulmonary valve insufficiency Congenital pulmonary valve regurgitation		
Q22.3	Other congenital malformations of pulmonary valve Congenital malformation of pulmonary valve NOS		
Q22.4	Congenital tricuspid stenosis Tricuspid atresia		
Q22.5	Ebstein's anomaly		
Q22.6	Hypoplastic right heart syndrome		
Q22.8	Other congenital malformations of tricuspid valve		
Q22.9	Congenital malformation of tricuspid valve, unspecified		

Q23 Congenital malformations of aortic and mitral valves

Q23.0 Congenital stenosis of aortic valve

Congenital aortic:

- atresia
- stenosis

Excludes: congenital subaortic stenosis (Q24.4)

that in hypoplastic left heart syndrome (Q23.4)

Q23.1 Congenital insufficiency of aortic valve

Bicuspid aortic valve

Congenital aortic insufficiency

Q23.2 Congenital mitral stenosis

Congenital mitral atresia

Q23.3 Congenital mitral insufficiency

Q23.4 Hypoplastic left heart syndrome

Atresia, or marked hypoplasia of aortic orifice or valve, with hypoplasia of ascending aorta and defective development of left ventricle (with mitral valve stenosis or atresia).

Q23.8 Other congenital malformations of aortic and mitral valves

Q23.9 Congenital malformation of aortic and mitral valves, unspecified

Q24 Other congenital malformations of heart

Excludes: endocardial fibroelastosis (I42.4)

Q24.0 Dextrocardia

Excludes: dextrocardia with situs inversus (Q89.3)

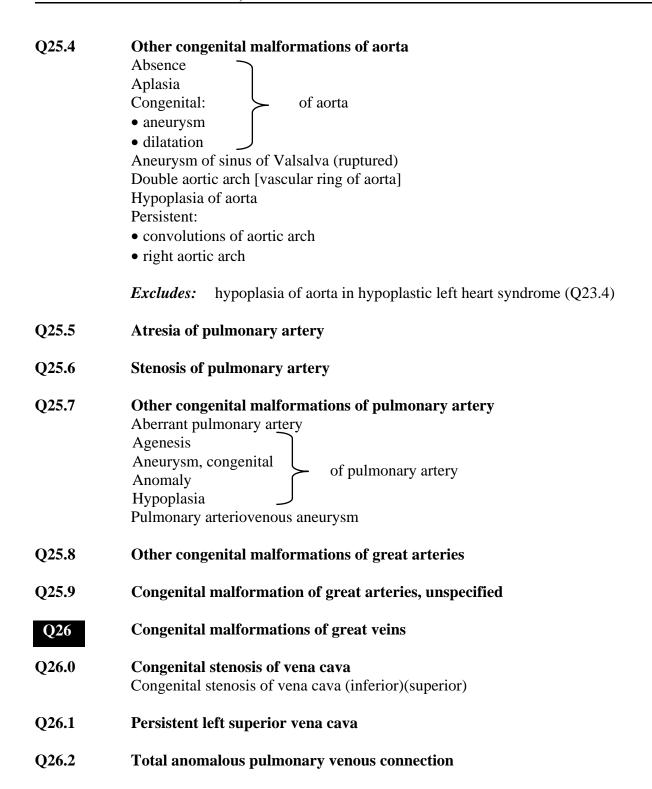
isomerism of atrial appendages (with asplenia or polysplenia) (Q20.6)

mirror-image atrial arrangement with situs inversus (Q89.3)

Q24.1 Laevocardia

Note: Location of heart in left hemithorax with apex pointing to the left, but with situs inversus of other viscera and defects of the heart, or corrected transposition of great vessels.

Q24.2	Cor triatriatum		
Q24.3	Pulmonary infundibular stenosis		
Q24.4	Congenital subaortic stenosis		
Q24.5	Malformation of coronary vessels Congenital coronary (artery) aneurysm		
Q24.6	Congenital heart block		
Q24.8	Other specified congenital malformations of heart Congenital: • diverticulum of left ventricle • malformation of: • myocardium • pericardium Malposition of heart Uhl's disease		
Q24.9	Congenital malformation of heart, unspecified Congenital: • anomaly • disease NOS of heart		
Q25	Congenital malformations of great arteries		
Q25.0	Patent ductus arteriosus Patent ductus Botallo Persistent ductus arteriosus		
Q25.1	Coarctation of aorta Coarctation of aorta (preductal)(postductal)		
Q25.2	Atresia of aorta		
Q25.3	Stenosis of aorta Supravalvular aortic stenosis		
	Excludes: congenital aartic stenosis (Q23.0)		



Q26.3	Partial anomalous pulmonary venous connection		
Q26.4	Anomalous pulmonary venous connection, unspecified		
Q26.5	Anomalous portal venous connection		
Q26.6	Portal vein-hepatic artery fistula		
Q26.8	Other congenital malformations of great veins Absence of vena cava (inferior)(superior) Azygos continuation of inferior vena cava Persistent left posterior cardinal vein Scimitar syndrome		
Q26.9	Congenital malformation of great vein, unspecified Anomaly of vena cava (inferior)(superior) NOS		
Q27	Other congenital malformations of peripheral vascular system		
	Includes:	5 TH DIGIT TO IDENTIFY CONGENITAL ANEURYSMS	
	Excludes:	 anomalies of: cerebral and precerebral vessels (Q28.0-Q28.3) coronary vessels (Q24.5) pulmonary artery (Q25.5-Q25.7) congenital retinal aneurysm (Q14.1) haemangioma and lymphangioma (D18) 	
Q27.0	Congenital absence and hypoplasia of umbilical artery Single umbilical artery		
Q27.1	Congenital renal artery stenosis		
Q27.2	Other congenital malformations of renal artery Congenital malformation of renal artery NOS Multiple renal arteries		

Q27.3 Peripheral arteriovenous malformation

Arteriovenous aneurysm

Excludes: acquired arteriovenous aneurysm (I77.0)

Q27.4 Congenital phlebectasia

Q27.8 Other specified congenital malformations of peripheral vascular system

Aberrant subclavian artery

Absence Atresia

of artery or vein NEC

Congenital:

- aneurysm (peripheral)
- stricture, artery
- varix

Q27.80 Congenital aneurysm NOS (peripheral)

Q27.9 Congenital malformation of peripheral vascular system, unspecified

Anomaly of artery or vein NOS

Q28 Other congenital malformations of circulatory system

Includes: 5th DIGIT TO IDENTIFY CONGENITAL ANEURYSM

Excludes: congenital aneurysm:

- NOS (Q27.8)
- coronary (Q24.5)
- peripheral (Q27.8)
- pulmonary (Q25.7)
- retinal (Q14.1)

ruptured:

- cerebral arteriovenous malformation (I60.8)
- malformation of precerebral vessels (I72.-)

Q28.0 Arteriovenous malformation of precerebral vessels

Congenital arteriovenous precerebral aneurysm (nonruptured)

Q28.1	Other malformations of precerebral vessels Congenital: • malformation of precerebral vessels NOS • precerebral aneurysm (nonruptured)		
Q28.2	Arteriovenous malformation of cerebral vessels Arteriovenous malformation of brain NOS Congenital arteriovenous cerebral aneurysm (nonruptured) O28 20 Congenital arteriovenous cerebral aneurysm (nonruptured)		
Q28.3	 Q28.20 Congenital arteriovenous cerebral aneurysm (nonrupture) Other malformations of cerebral vessels Congenital: cerebral aneurysm (nonruptured) malformation of cerebral vessels NOS 		
	Q28.30 Congenital cerebral aneurysm (nonruptured)		
Q28.8	Other specified congenital malformations of circulatory system Congenital aneurysm, specified site NEC		
Q28.9	Congenital malformation of circulatory system, unspecified		
Congenital 1 (Q30-Q34)	malformations of the respiratory system		
Q30	Congenital malformations of nose Excludes: congenital deviation of nasal septum (Q67.4)		
Q30.0	Choanal atresia Absence Congenital stenosis of nares (anterior)(posterior)		
Q30.1	Agenesis and underdevelopment of nose Congenital absence of nose		
Q30.2	Fissured, notched and cleft nose		
030.3	Congenital perforated pasal septum		

Q30.8	Other congenital malformations of nose Accessory nose		
	Congenital anomaly of nasal sinus wall		
Q30.9	Congenital malformation of nose, unspecified		
Q31	Congenital malformations of larynx Excludes: congenital laryngeal stridor NOS (P28.8)		
Q31.0	Web of larynx Web of larynx: NOS glottic subglottic		
Q31.1	Congenital subglottic stenosis		
Q31.2	Laryngeal hypoplasia		
Q31.3	Laryngocele		
Q31.5	Congenital laryngomalacia		
Q31.8	Other congenital malformations of larynx Absence Agenesis Atresia Cleft thyroid cartilage Congenital stenosis of larynx NEC Fissure of epiglottis Posterior cleft of cricoid cartilage		
Q31.9	Congenital malformation of larynx, unspecified		
Q32	Congenital malformations of trachea and bronchus <i>Excludes:</i> congenital bronchiectasis (Q33.4)		
032.0	Congenital tracheomalacia		

Q32.1 Other congenital malformations of trachea

Anomaly of tracheal cartilage

Atresia of trachea

Congenital:

- dilatation
- malformation
- stenosis
- tracheocele

Q32.2 Congenital bronchomalacia

Q32.3 Congenital stenosis of bronchus

Q32.4 Other congenital malformations of bronchus

Absence
Agenesis
Atresia
Congenital malformation NOS
Diverticulum

of trachea

Q33 Congenital malformations of lung

Q33.0 Congenital cystic lung

Congenital:

- honeycomb lung
- lung disease:
 - cystic
 - polycystic

Excludes: cystic lung disease, acquired or unspecified (J98.4)

Q33.1 Accessory lobe of lung

Q33.2 Sequestration of lung

Q33.3 Agenesis of lung

Absence of lung (lobe)

Q33.4 Congenital bronchiectasis

Q33.5	Ectopic tissue in lung		
Q33.6	Hypoplasia and dysplasia of lung Excludes: pulmonary hypoplasia associated with short gestation (P28.0)		
Q33.8	Other congenital malformations of lung		
Q33.9	Congenital malformation of lung, unspecified		
Q34	Other congenital malformations of respiratory system		
Q34.0	Anomaly of pleura		
Q34.1	Congenital cyst of mediastinum		
Q34.8	Other specified congenital malformations of respiratory system Atresia of nasopharynx		
Q34.9	Congenital malformation of respiratory system, unspecified Congenital: • absence • anomaly NOS of respiratory organ		

Cleft lip and cleft palate (Q35-Q37)

Use additional code (Q30.2), if desired, to identify associated malformations of the nose.

Excludes: Robin's syndrome (Q87.0)

Q35 Cleft palate

Includes: fissure of palate

palatoschisis

Excludes: cleft palate with cleft lip (Q37.-)

Q35.1 Cleft hard palate

Q35.3 Cleft soft palate

Q35.5	Cleft hard palate with cleft soft palate	
Q35.7	Cleft uvula	
Q35.9	Cleft palate, unspecified Cleft palate NOS	
Q36	Cleft lip Includes:	cheiloschisis congenital fissure of lip harelip labium leporinum
	Excludes:	cleft lip with cleft palate (Q37)
Q36.0	Cleft lip, bilateral	
Q36.1	Cleft lip, median	
Q36.9	Cleft lip, unilateral Cleft lip NOS	
Q37	Cleft palate with cleft lip	
Q37.0	Cleft hard palate with bilateral cleft lip	
Q37.1	Cleft hard palate with unilateral cleft lip Cleft hard palate with cleft lip NOS	
Q37.2	Cleft soft palate with bilateral cleft lip	
Q37.3	Cleft soft palate with unilateral cleft lip Cleft soft palate with cleft lip NOS	
Q37.4	Cleft hard and soft palate with bilateral cleft lip	
Q37.5	Cleft hard and soft palate with unilateral cleft lip Cleft hard and soft palate with cleft lip NOS	

Q37.8 Unspecified cleft palate with bilateral cleft lip

Q37.9 Unspecified cleft palate with unilateral cleft lip

Cleft palate with cleft lip NOS

Other congenital malformations of the digestive system (Q38-Q45)

Q38 Other congenital malformations of tongue, mouth and pharynx

Excludes: macrostomia (Q18.4) microstomia (Q18.5)

Q38.0 Congenital malformations of lips, not elsewhere classified

Congenital:

• fistula of lip

• malformation of lip NOS

Van der Woude's syndrome

Excludes: cleft lip (Q36.-)

• with cleft palate (Q37.-) macrocheilia (Q18.6) microcheilia (Q18.7)

Q38.1 Ankyloglossia

Tongue tie

Q38.2 Macroglossia

Q38.3 Other congenital malformations of tongue

Aglossia Bifid tongue

Congenital:

adhesion

• fissure

• malformation NOS

of tongue

· manomanon i

Hypoglossia

Hypoplasia of tongue

Microglossia

Q38.4 Congenital malformations of salivary glands and ducts Absence (of) salivary gland or duct Accessory Atresia Congenital fistula of salivary gland Q38.5 Congenital malformations of palate, not elsewhere classified Absence of uvula Congenital malformation of palate NOS High arched palate Excludes: cleft palate (Q35.-) • with cleft lip (Q37.-) Q38.6 Other congenital malformations of mouth Congenital malformation of mouth NOS Q38.7 Pharyngeal pouch Diverticulum of pharynx Excludes: pharyngeal pouch syndrome (D82.1) Q38.8 Other congenital malformations of pharynx Congenital malformation of pharynx NOS **Congenital malformations of oesophagus** Q39 Q39.0 Atresia of oesophagus without fistula Atresia of oesophagus NOS Q39.1 Atresia of oesophagus with tracheo-oesophageal fistula Atresia of oesophagus with broncho-oesophageal fistula Q39.2 Congenital tracheo-oesophageal fistula without atresia Congenital tracheo-oesophageal fistula NOS Q39.3 Congenital stenosis and stricture of oesophagus Q39.4 Oesophageal web

Q39.5 Congenital dilatation of oesophagus

Q39.6 Diverticulum of oesophagus

Oesophageal pouch

Q39.8 Other congenital malformations of oesophagus

Absent
Congenital displacement
Duplication

(of) oesophagus

Q39.9 Congenital malformation of oesophagus, unspecified

Q40 Other congenital malformations of upper alimentary tract

Q40.0 Congenital hypertrophic pyloric stenosis

Congenital or infantile:

constriction
hypertrophy
spasm
stenosis
stricture

Q40.1 Congenital hiatus hernia

Displacement of cardia through oesophageal hiatus

Excludes: congenital diaphragmatic hernia (Q79.0)

Q40.2 Other specified congenital malformations of stomach

Congenital:

- displacement of stomach
- diverticulum of stomach
- hourglass stomach

Duplication of stomach

Megalogastria

Microgastria

Q40.3 Congenital malformation of stomach, unspecified

Q40.8	Other specified congenital malformations of upper alimentary tract
Q40.9	Congenital malformation of upper alimentary tract, unspecified Congenital: • anomaly • deformity NOS of upper alimentary tract
	deformity 1 105 of upper annientary tract
Q41	Congenital absence, atresia and stenosis of small intestine Includes: congenital obstruction, occlusion and stricture of small intestine or intestine NOS
	Excludes: meconium ileus (E84.1)
Q41.0	Congenital absence, atresia and stenosis of duodenum
Q41.1	Congenital absence, atresia and stenosis of jejunum Apple peel syndrome Imperforate jejunum
Q41.2	Congenital absence, atresia and stenosis of ileum
Q41.8	Congenital absence, atresia and stenosis of other specified parts of smal intestine
Q41.9	Congenital absence, atresia and stenosis of small intestine, part unspecified Congenital absence, atresia and stenosis of intestine NOS
Q42	Congenital absence, atresia and stenosis of large intestine Includes: congenital obstruction, occlusion and stricture of large intestine
Q42.0	Congenital absence, atresia and stenosis of rectum with fistula
Q42.1	Congenital absence, atresia and stenosis of rectum without fistula Imperforate rectum
Q42.2	Congenital absence, atresia and stenosis of anus with fistula
Q42.3	Congenital absence, atresia and stenosis of anus without fistula Imperforate anus

Q42.8 Congenital absence, atresia and stenosis of other parts of large intestine Q42.9 Congenital absence, atresia and stenosis of large intestine, part unspecified Other congenital malformations of intestine **Q43** Q43.0 Meckel's diverticulum Persistent: • omphalomesenteric duct • vitelline duct Q43.1 Hirschsprung's disease Aganglionosis Congenital (aganglionic) megacolon Q43.2 Other congenital functional disorders of colon Congenital dilatation of colon Q43.3 **Congenital malformations of intestinal fixation** Congenital adhesions [bands]: • omental, anomalous • peritoneal Jackson's membrane Malrotation of colon Rotation: • failure of • incomplete of caecum and colon insufficient Universal mesentery Q43.4 **Duplication of intestine** Q43.5 **Ectopic anus** Q43.6 Congenital fistula of rectum and anus Excludes: congenital fistula: • rectovaginal (Q52.2) • urethrorectal (Q64.7) pilonidal fistula or sinus (L05.-) with absence, atresia and stenosis (Q42.0, Q42.2)

Q43.7	Persistent cloaca Cloaca NOS
Q43.8	Other specified congenital malformations of intestine Congenital: • blind loop syndrome • diverticulitis, colon • diverticulum, intestine Dolichocolon Megaloappendix Megaloduodenum Microcolon Transposition of: • appendix • colon • intestine
Q43.9	Congenital malformation of intestine, unspecified
Q44	Congenital malformations of gallbladder, bile ducts and liver
Q44.0	Agenesis, aplasia and hypoplasia of gallbladder Congenital absence of gallbladder
Q44.1	Other congenital malformations of gallbladder Congenital malformation of gallbladder NOS Intrahepatic gallbladder
Q44.2	Atresia of bile ducts
Q44.3	Congenital stenosis and stricture of bile ducts
Q44.4	Choledochal cyst
Q44.5	Other congenital malformations of bile ducts Accessory hepatic duct Congenital malformation of bile duct NOS Duplication: • biliary duct • cystic duct

Q44.6 Cystic disease of liver Fibrocystic disease of liver Q44.7 Other congenital malformations of liver Accessory liver Alagille's syndrome Congenital: absence of liver hepatomegaly malformation of liver NOS Other congenital malformations of digestive system Excludes: congenital: • diaphragmatic hernia (Q79.0) • hiatus hernia (Q40.1) Q45.0 Agenesis, aplasia and hypoplasia of pancreas Congenital absence of pancreas Q45.1 **Annular pancreas** Q45.2 Congenital pancreatic cyst Q45.3 Other congenital malformations of pancreas and pancreatic duct Accessory pancreas Congenital malformation of pancreas or pancreatic duct NOS Excludes: diabetes mellitus: • congenital (E10.-) • neonatal (P70.2) fibrocystic disease of pancreas (E84.-) Q45.8 Other specified congenital malformations of digestive system Absence (complete)(partial) of alimentary tract NOS Duplication Q45.9 Congenital malformation of digestive system, unspecified Congenital: anomalydeformityNOS of digestive system

Congenital malformations of genital organs (Q50-Q56)

Excludes: androgen resistance syndrome (E34.5)

syndromes associated with anomalies in the number and form of chromosomes

(Q90-Q99)

testicular feminization syndrome (E34.5)

Q50 Congenital malformations of ovaries, fallopian tubes and broad ligaments

Q50.0 Congenital absence of ovary

Excludes: Turner's syndrome (Q96.-)

Q50.1 Developmental ovarian cyst

Q50.2 Congenital torsion of ovary

Q50.3 Other congenital malformations of ovary

Accessory ovary

Congenital malformation of ovary NOS

Ovarian streak

Q50.4 Embryonic cyst of fallopian tube

Fimbrial cyst

Q50.5 Embryonic cyst of broad ligament

Cyst:

- epoophoron
- Gartner's duct
- parovarian

Q50.6 Other congenital malformations of fallopian tube and broad ligament

Absence

Accessory Atresia

(of) fallopian tube or broad ligament

Congenital malformation of fallopian tube or broad ligament NOS

Q51	Congenital malformations of uterus and cervix
Q51.0	Agenesis and aplasia of uterus Congenital absence of uterus
Q51.1	Doubling of uterus with doubling of cervix and vagina
Q51.2	Other doubling of uterus Doubling of uterus NOS
Q51.3	Bicornate uterus
Q51.4	Unicornate uterus
Q51.5	Agenesis and aplasia of cervix Congenital absence of cervix
Q51.6	Embryonic cyst of cervix
Q51.7	Congenital fistulae between uterus and digestive and urinary tracts
Q51.8	Other congenital malformations of uterus and cervix Hypoplasia of uterus and cervix
Q51.9	Congenital malformation of uterus and cervix, unspecified
Q52	Other congenital malformations of female genitalia
Q52.0	Congenital absence of vagina
Q52.1	Doubling of vagina Septate vagina
	Excludes: doubling of vagina with doubling of uterus and cervix (Q51.1)
Q52.2	Congenital rectovaginal fistula Excludes: cloaca (Q43.7)
Q52.3	Imperforate hymen

Q52.4	 Other congenital malformations of vagina Congenital malformation of vagina NOS Cyst: canal of Nuck, congenital embryonic vaginal
Q52.5	Fusion of labia
Q52.6	Congenital malformation of clitoris
Q52.7	Other congenital malformations of vulva Congenital: • absence • cyst • malformation NOS of vulva
Q52.8	Other specified congenital malformations of female genitalia
Q52.9	Congenital malformation of female genitalia, unspecified
Q53	Undescended testicle
Q53.0	Ectopic testis Unilateral or bilateral ectopic testes
Q53.1	Undescended testicle, unilateral
Q53.2	Undescended testicle, bilateral
Q53.9	Undescended testicle, unspecified Cryptorchism NOS
Q54	Hypospadias Excludes: epispadias (Q64.0)
Q54.0	Hypospadias, balanicHypospadias:coronalglandular

Q54.1	Hypospadias, penile
Q54.2	Hypospadias, penoscrotal
Q54.3	Hypospadias, perineal
Q54.4	Congenital chordee
Q54.8	Other hypospadias
Q54.9	Hypospadias, unspecified
Q55	Other congenital malformations of male genital organs Excludes: congenital hydrocele (P83.5) hypospadias (Q54)
Q55.0	Absence and aplasia of testis Monorchism
Q55.1	Hypoplasia of testis and scrotum Fusion of testes
Q55.2	Other congenital malformations of testis and scrotum Congenital malformation of testis or scrotum NOS Polyorchism Retractile testis Testis migrans
Q55.3	Atresia of vas deferens
Q55.4	Other congenital malformations of vas deferens, epididymis, seminal vesicles and prostate Absence or aplasia of: • prostate • spermatic cord Congenital malformation of vas deferens, epididymis, seminal vesicles or prostate NOS
Q55.5	Congenital absence and aplasia of penis

Q55.6	Other congenital malformations of penis Congenital malformation of penis NOS Curvature of penis (lateral) Hypoplasia of penis
Q55.8	Other specified congenital malformations of male genital organs
Q55.9	Congenital malformation of male genital organ, unspecified Congenital: • anomaly • deformity NOS of male genital organ
Q56	 Indeterminate sex and pseudohermaphroditism Excludes: pseudohermaphroditism: female, with adrenocortical disorder (E25) male, with androgen resistance (E34.5) with specified chromosomal anomaly (Q96-Q99)
Q56.0	Hermaphroditism, not elsewhere classified Ovotestis
Q56.1	Male pseudohermaphroditism, not elsewhere classified Male pseudohermaphroditism NOS
Q56.2	Female pseudohermaphroditism, not elsewhere classified Female pseudohermaphroditism NOS
Q56.3	Pseudohermaphroditism, unspecified
Q56.4	Indeterminate sex, unspecified Ambiguous genitalia

Congenital malformations of the urinary system $\left(Q60\text{-}Q64\right)$

Q60	Renal agenesis and other reduction defects of kidney Includes: atrophy of kidney: • congenital • infantile congenital absence of kidney
Q60.0	Renal agenesis, unilateral
Q60.1	Renal agenesis, bilateral
Q60.2	Renal agenesis, unspecified
Q60.3	Renal hypoplasia, unilateral
Q60.4	Renal hypoplasia, bilateral
Q60.5	Renal hypoplasia, unspecified
Q60.6	Potter's syndrome
Q61	Cystic kidney disease Excludes: acquired cyst of kidney (N28.1) Potter's syndrome (Q60.6)
Q61.0	Congenital single renal cyst Cyst of kidney (congenital)(single)
Q61.1	Polycystic kidney, autosomal recessive Polycystic kidney, infantile type
Q61.2	Polycystic kidney, autosomal dominant Polycystic kidney, adult type
Q61.3	Polycystic kidney, unspecified
Q61.4	Renal dysplasia

Q61.5	Medullary cystic kidney Sponge kidney NOS
Q61.8	Other cystic kidney diseases Fibrocystic: • kidney • renal degeneration or disease
Q61.9	Cystic kidney disease, unspecified Meckel-Gruber syndrome
Q62	Congenital obstructive defects of renal pelvis and congenital malformations of ureter
Q62.0	Congenital hydronephrosis
Q62.1	Atresia and stenosis of ureter Congenital occlusion of: • ureter • ureteropelvic junction • ureterovesical orifice Impervious ureter
Q62.2	Congenital megaloureter Congenital dilatation of ureter
Q62.3	Other obstructive defects of renal pelvis and ureter Congenital ureterocele
Q62.4	Agenesis of ureter Absent ureter
Q62.5	Duplication of ureter Accessory Double ureter

Q62.6	Malposition of ureter Deviation Displacement Ectopic Implantation, anomalous (of) ureter or ureteric orifice
Q62.7	Congenital vesico-uretero-renal reflux
Q62.8	Other congenital malformations of ureter Anomaly of ureter NOS
Q63	Other congenital malformations of kidney <i>Excludes:</i> congenital nephrotic syndrome (N04)
Q63.0	Accessory kidney
Q63.1	Lobulated, fused and horseshoe kidney
Q63.2	Ectopic kidney Congenital displaced kidney Malrotation of kidney
Q63.3	Hyperplastic and giant kidney
Q63.8	Other specified congenital malformations of kidney Congenital renal calculi
Q63.9	Congenital malformation of kidney, unspecified
Q64	Other congenital malformations of urinary system
Q64.0	Epispadias Excludes: hypospadias (Q54)
Q64.1	Exstrophy of urinary bladder Ectopia vesicae Extroversion of bladder
O64 2	Congenital posterior urethral valves

Q64.3 Other atresia and stenosis of urethra and bladder neck Congenital: • bladder neck obstruction • stricture of: • urethra • urinary meatus • vesicourethral orifice Impervious urethra

Q64.4 Malformation of urachus

Cyst of urachus Patent urachus Prolapse of urachus

Q64.5 Congenital absence of bladder and urethra

Q64.6 Congenital diverticulum of bladder

Q64.7 Other congenital malformations of bladder and urethra

Accessory:

- bladder
- urethra

Congenital:

- hernia of bladder
- malformation of bladder or urethra NOS
- prolapse of:
 - bladder (mucosa)
 - urethra
 - urinary meatus
- urethrorectal fistula

Double:

- urethra
- urinary meatus

Q64.8 Other specified congenital malformations of urinary system

Q64.9 Congenital malformation of urinary system, unspecified Congenital:

anomalydeformityNOS of urinary system

Congenital malformations and deformations of the musculoskeletal system $\left(Q65\text{-}Q79\right)$

Q65	Congenital deformities of hip
	Excludes: clicking hip (R29.4)
Q65.0	Congenital dislocation of hip, unilateral
Q65.1	Congenital dislocation of hip, bilateral
Q65.2	Congenital dislocation of hip, unspecified
Q65.3	Congenital subluxation of hip, unilateral
Q65.4	Congenital subluxation of hip, bilateral
Q65.5	Congenital subluxation of hip, unspecified
Q65.6	Unstable hip Dislocatable hip Subluxatable hip
Q65.8	Other congenital deformities of hip Anteversion of femoral neck Congenital acetabular dysplasia Congenital coxa: • valga • vara
Q65.9	Congenital deformity of hip, unspecified
Q66	Congenital deformities of feet Excludes: reduction defects of feet (Q72) valgus deformities (acquired) (M21.0) varus deformities (acquired) (M21.1)
Q66.0	Talipes equinovarus
Q66.1	Talipes calcaneovarus

Q66.2	Metatarsus varus
Q66.3	Other congenital varus deformities of feet Hallux varus, congenital
Q66.4	Talipes calcaneovalgus
Q66.5	Congenital pes planus Flat foot: • congenital • rigid • spastic (everted)
Q66.6	Other congenital valgus deformities of feet Metatarsus valgus
Q66.7	Pes cavus
Q66.8	Other congenital deformities of feet Clubfoot NOS Hammer toe, congenital Talipes: NOS asymmetric Tarsal coalition Vertical talus
Q66.9	Congenital deformity of feet, unspecified
Q67	Congenital musculoskeletal deformities of head, face, spine and chest <i>Excludes:</i> congenital malformation syndromes classified to Q87Potter's syndrome (Q60.6)
Q67.0	Facial asymmetry
Q67.1	Compression facies
Q67.2	Dolichocephaly
Q67.3	Plagiocephaly

Q67.4 Other congenital deformities of skull, face and jaw

Depressions in skull

Deviation of nasal septum, congenital Hemifacial atrophy or hypertrophy Squashed or bent nose, congenital

Excludes: dentofacial anomalies [including malocclusion] (K07.-)

syphilitic saddle nose (A50.5)

Q67.5 Congenital deformity of spine

Congenital scoliosis:

- NOS
- postural

Excludes: infantile idiopathic scoliosis (M41.0)

scoliosis due to congenital bony malformation (Q76.3)

Q67.6 Pectus excavatum

Congenital funnel chest

Q67.7 Pectus carinatum

Congenital pigeon chest

Q67.8 Other congenital deformities of chest

Congenital deformity of chest wall NOS

Q68 Other congenital musculoskeletal deformities

Excludes: reduction defects of limb(s) (Q71-Q73)

Q68.0 Congenital deformity of sternocleidomastoid muscle

Congenital (sternomastoid) torticollis

Contracture of sternocleidomastoid (muscle)

Sternomastoid tumour (congenital)

Q68.1 Congenital deformity of hand

Congenital clubfinger

Spade-like hand (congenital)

Q68.2	Congenital deformity of knee Congenital: • dislocation of knee • genu recurvatum
Q68.3	Congenital bowing of femur Excludes: anteversion of femur (neck) (Q65.8)
Q68.4	Congenital bowing of tibia and fibula
Q68.5	Congenital bowing of long bones of leg, unspecified
Q68.8	Other specified congenital musculoskeletal deformities Congenital: deformity of: clavicle elbow forearm scapula dislocation of: elbow shoulder
Q69	Polydactyly
Q69.0	Accessory finger(s)
Q69.1	Accessory thumb(s)
Q69.2	Accessory toe(s) Accessory hallux
Q69.9	Polydactyly, unspecified Supernumerary digit(s) NOS
Q70	Syndactyly
Q70.0	Fused fingers Complex syndactyly of fingers with synostosis

Q70.1	Webbed fingers Simple syndactyly of fingers without synostosis
Q70.2	Fused toes Complex syndactyly of toes with synostosis
Q70.3	Webbed toes Simple syndactyly of toes without synostosis
Q70.4	Polysyndactyly
Q70.9	Syndactyly, unspecified Symphalangy NOS
Q71	Reduction defects of upper limb
Q71.0	Congenital complete absence of upper limb(s)
Q71.1	Congenital absence of upper arm and forearm with hand present
Q71.2	Congenital absence of both forearm and hand
Q71.3	Congenital absence of hand and finger(s)
Q71.4	Longitudinal reduction defect of radius Clubhand (congenital) Radial clubhand
Q71.5	Longitudinal reduction defect of ulna
Q71.6	Lobster-claw hand
Q71.8	Other reduction defects of upper limb(s) Congenital shortening of upper limb(s)
Q71.9	Reduction defect of upper limb, unspecified
Q72	Reduction defects of lower limb
072.0	Congenital complete absence of lower limb(s)

Q72.1	Congenital absence of thigh and lower leg with foot present
Q72.2	Congenital absence of both lower leg and foot
Q72.3	Congenital absence of foot and toe(s)
Q72.4	Longitudinal reduction defect of femur Proximal femoral focal deficiency
Q72.5	Longitudinal reduction defect of tibia
Q72.6	Longitudinal reduction defect of fibula
Q72.7	Split foot
Q72.8	Other reduction defects of lower limb(s) Congenital shortening of lower limb(s)
Q72.9	Reduction defect of lower limb, unspecified
Q73	Reduction defects of unspecified limb
Q73.0	Congenital absence of unspecified limb(s) Amelia NOS
Q73.1	Phocomelia, unspecified limb(s) Phocomelia NOS
Q73.8	Other reduction defects of unspecified limb(s) Longitudinal reduction deformity of unspecified limb(s) Ectromelia NOS Hemimelia NOS Reduction defect of limb(s) NOS

Q74

Other congenital malformations of limb(s)

Excludes: polydactyly (Q69.-)

reduction defect of limb (Q71-Q73)

syndactyly (Q70.-)

Q74.0 Other congenital malformations of upper limb(s), including shoulder girdle

Accessory carpal bones

Cleidocranial dysostosis

Congenital pseudarthrosis of clavicle

Macrodactylia (fingers)

Madelung's deformity

Radioulnar synostosis

Sprengel's deformity

Triphalangeal thumb

Q74.1 Congenital malformation of knee

Congenital:

- absence of patella
- dislocation of patella
- genu:
 - valgum
 - varum

Rudimentary patella

Excludes: congenital:

- dislocation of knee (Q68.2)
- genu recurvatum (Q68.2)

nail patella syndrome (Q87.2)

Q74.2 Other congenital malformations of lower limb(s), including pelvic girdle Congenital:

- fusion of sacroiliac joint
- malformation (of):
 - ankle (joint)
 - sacroiliac (joint)

Excludes: anteversion of femur (neck) (Q65.8)

Q74.3 Arthrogryposis multiplex congenital

Q74.8 Other specified congenital malformations of limb(s)

Q74.9 Unspecified congenital malformation of limb(s)

Congenital anomaly of limb(s) NOS

Q75 Other congenital malformations of skull and face bones

Excludes: congenital malformation of face NOS (Q18.-)

congenital malformation syndromes classified to Q87.dentofacial anomalies [including malocclusion] (K07.-) musculoskeletal deformities of head and face (Q67.0-Q67.4)

skull defects associated with congenital anomalies of brain such as:

- anencephaly (Q00.0)
- encephalocele (Q01.-)
- hydrocephalus (Q03.-)
- microcephaly (Q02)

Q75.0 Craniosynostosis

Acrocephaly

Imperfect fusion of skull

Oxycephaly Trigonocephaly

Q75.1 Craniofacial dysostosis

Crouzon's disease

Q75.2 Hypertelorism

Q75.3 Macrocephaly

Q75.4 Mandibulofacial dysostosis

Syndrome:

- Franceschetti
- Treacher Collins

Q75.5 Oculomandibular dysostosis

Q75.8 Other specified congenital malformations of skull and face bones

Absence of skull bone, congenital Congenital deformity of forehead Platybasia

Q75.9 Congenital malformation of skull and face bones, unspecified

Congenital anomaly of:

- face bones NOS
- skull NOS

Q76 Congenital malformations of spine and bony thorax

Excludes: congenital musculoskeletal deformities of spine and chest (Q67.5-Q67.8)

Q76.0 Spina bifida occulta

Excludes: meningocele (spinal) (Q05.-)

spina bifida (aperta)(cystica) (Q05.-)

Q76.1 Klippel-Feil syndrome

Cervical fusion syndrome

Q76.2 Congenital spondylolisthesis

Congenital spondylolysis

Excludes: spondylolisthesis (acquired) (M43.1)

spondylolysis (acquired) (M43.0)

Q76.3 Congenital scoliosis due to congenital bony malformation

Hemivertebra fusion or failure of segmentation with scoliosis

Q76.4 Other congenital malformations of spine, not associated with scoliosis

Congenital:

- absence of vertebra
- fusion of spine
- kyphosis
- lordosis
- malformation of lumbosacral (joint) (region)

Hemivertebra

Malformation of spine

Platyspondylisis

Supernumerary vertebra

unspecified or not associated with scoliosis

Q76.5	Cervical rib Supernumerary rib in cervical region
Q76.6	Other congenital malformations of ribs Accessory rib Congenital: • absence of rib • fusion of ribs • malformation of ribs NOS
	Excludes: short rib syndrome (Q77.2)
Q76.7	Congenital malformation of sternum Congenital absence of sternum Sternum bifidum
Q76.8	Other congenital malformations of bony thorax
Q76.9	Congenital malformation of bony thorax, unspecified
Q77	Osteochondrodysplasia with defects of growth of tubular bones and spine <i>Excludes:</i> mucopolysaccharidosis (E76.0-E76.3)
Q77.0	Achondrogenesis Hypochondrogenesis
Q77.1	Thanatophoric short stature
Q77.2	Short rib syndrome Asphyxiating thoracic dysplasia [Jeune]
Q77.3	Chondrodysplasia punctata
Q77.4	Achondroplasia Hypochondroplasia Osteosclerosis congenita
Q77.5	Dystrophic dysplasia
Q77.6	Chondroectodermal dysplasia Ellis-van Creveld syndrome

Q77.7	Spondyloepiphyseal dysplasia
Q77.8	Other osteochondrodysplasia with defects of growth of tubular bones and spine
Q77.9	Osteochondrodysplasia with defects of growth of tubular bones and spine unspecified
Q78	Other osteochondrodysplasias
Q78.0	Osteogenesis imperfecta Fragilitas ossium Osteopsathyrosis
Q78.1	Polyostotic fibrous dysplasia Albright(-McCune)(-Sternberg) syndrome
Q78.2	Osteopetrosis Albers-Schönberg syndrome
Q78.3	Progressive diaphyseal dysplasia Camurati-Engelmann syndrome
Q78.4	Enchondromatosis Maffucci's syndrome Ollier's disease
Q78.5	Metaphyseal dysplasia Pyle's syndrome
Q78.6	Multiple congenital exostoses Diaphyseal aclasis
Q78.8	Other specified osteochondrodysplasias Osteopoikilosis
Q78.9	Osteochondrodysplasia, unspecified Chondrodystrophy NOS Osteodystrophy NOS

Congenital malformations of the musculoskeletal system, not elsewhere Q79 classified Excludes: congenital (sternomastoid) torticollis (Q68.0) Q79.0 Congenital diaphragmatic hernia Excludes: congenital hiatus hernia (Q40.1) Q79.1 Other congenital malformations of diaphragm Absence of diaphragm Congenital malformation of diaphragm NOS Eventration of diaphragm Q79.2 **Exomphalos Omphalocele** Excludes: umbilical hernia (K42.-) Q79.3 **Gastroschisis** Q79.4 Prune belly syndrome Q79.5 Other congenital malformations of abdominal wall Excludes: umbilical hernia (K42.-) Q79.6 **Ehlers-Danlos syndrome** Q79.8 Other congenital malformations of musculoskeletal system Absence of: • muscle tendon Accessory muscle Amyotrophia congenita Congenital: • constricting bands • shortening of tendon Poland's syndrome Q79.9 Congenital malformation of musculoskeletal system, unspecified Congenital: anomaly NOS of musculoskeletal system NOS deformity NOS

Other congenital malformations (Q80-Q89)

Q80	Congenital ichthyosis Excludes: Refsum's disease (G60.1)
Q80.0	Ichthyosis vulgaris
Q80.1	X-linked ichthyosis
Q80.2	Lamellar ichthyosis Collodion baby
Q80.3	Congenital bullous ichthyosiform erythroderma
Q80.4	Harlequin fetus
Q80.8	Other congenital ichthyosis
Q80.9	Congenital ichthyosis, unspecified
Q81	Epidermolysis bullosa
Q81.0	Epidermolysis bullosa simplex Excludes: Cockayne's syndrome (Q87.1)
Q81.1	Epidermolysis bullosa letalis Herlitz' syndrome
Q81.2	Epidermolysis bullosa dystrophica
Q81.8	Other epidermolysis bullosa
Q81.9	Epidermolysis bullosa, unspecified

Q82 Other congenital malformations of skin

Excludes: acrodermatitis enteropathica (E83.2)

congenital erythropoietic porphyria (E80.0)

pilonidal cyst or sinus (L05.-)

Sturge-Weber(-Dimitri) syndrome (Q85.8)

Q82.0 Hereditary lymphoedema

Q82.1 Xeroderma pigmentosum

Q82.2 Mastocytosis

Urticaria pigmentosa

Excludes: malignant mastocytosis (C96.2)

Q82.3 Incontinentia pigmenti

Q82.4 Ectodermal dysplasia (anhidrotic)

Excludes: Ellis-van Creveld syndrome (Q77.6)

Q82.5 Congenital non-neoplastic naevus

Birthmark NOS

Naevus:

- flammeus
- portwine
- sanguineous
- strawberry
- vascular NOS
- verrucous

Excludes: café au lait spots (L81.3)

lentigo (L81.4)

naevus:

- NOS (D22.-)
- araneus (I78.1)
- melanocytic (D22.-)
- pigmented (D22.-)
- spider (I78.1)
- stellar (I78.1)

Q82.8	Other specified congenital malformations of skin Abnormal palmar creases Accessory skin tags Benign familial pemphigus [Hailey-Hailey] Cutis laxa (hyperelastica) Dermatoglyphic anomalies Inherited keratosis palmaris et plantaris Keratosis follicularis [Darier-White]
	Excludes: Ehlers-Danlos syndrome (Q79.6)
Q82.9	Congenital malformation of skin, unspecified
Q83	Congenital malformations of breast <i>Excludes:</i> absence of pectoral muscle (Q79.8)
Q83.0	Congenital absence of breast with absent nipple
Q83.1	Accessory breast Supernumerary breast
Q83.2	Absent nipple
Q83.3	Accessory nipple Supernumerary nipple
Q83.8	Other congenital malformations of breast Hypoplasia of breast
Q83.9	Congenital malformation of breast, unspecified

Other congenital malformations of integument **Q84** Q84.0 Congenital alopecia Congenital atrichosis **Q84.1** Congenital morphological disturbances of hair, not elsewhere classified Beaded hair Monilethrix Pili annulati Excludes: Menkes' kinky hair syndrome (E83.0) Q84.2 Other congenital malformations of hair Congenital: • hypertrichosis • malformation of hair NOS Persistent lanugo Q84.3 Anonychia Excludes: nail patella syndrome (Q87.2) **Q84.4** Congenital leukonychia Q84.5 **Enlarged and hypertrophic nails** Congenital onychauxis Pachyonychia Q84.6 Other congenital malformations of nails Congenital: • clubnail • koilonychia • malformation of nail NOS **Q84.8** Other specified congenital malformations of integument Aplasia cutis congenita Q84.9 Congenital malformation of integument, unspecified Congenital: • anomaly NOS of integument NOS deformity NOS

Phakomatoses, not elsewhere classified Q85 Excludes: ataxia telangiectasia [Louis-Bar] (G11.3) familial dysautonomia [Riley-Day] (G90.1) Q85.0 **Neurofibromatosis** (nonmalignant) Von Recklinghausen's disease Q85.1 **Tuberous sclerosis** Bourneville's disease **Epiloia** Q85.8 Other phakomatoses, not elsewhere classified Syndrome: Peutz-Jeghers • Sturge-Weber(-Dimitri) • von Hippel-Lindau Excludes: Meckel-Gruber syndrome (Q61.9) **O85.9** Phakomatosis, unspecified Hamartosis NOS Congenital malformation syndromes due to known exogenous causes, not **Q86** elsewhere classified Excludes: iodine-deficiency-related hypothyroidism (E00-E02) nonteratogenic effects of substances transmitted via placenta or breast milk (P04.-) Q86.0 Fetal alcohol syndrome (dysmorphic) **Q86.1** Fetal hydantoin syndrome Meadow's syndrome Q86.2 Dysmorphism due to warfarin Q86.8 Other congenital malformation syndromes due to known exogenous causes

Q87

Other specified congenital malformation syndromes affecting multiple systems

Q87.0 Congenital malformation syndromes predominantly affecting facial appearance

Acrocephalopolysyndactyly

Acrocephalosyndactyly [Apert]

Cryptophthalmos syndrome

Cyclopia

Syndrome:

- Goldenhar
- Moebius
- oro-facial-digital
- Robin

Whistling face

Q87.1 Congenital malformation syndromes predominantly associated with short stature

Syndrome:

- Aarskog
- Cockayne
- De Lange
- Dubowitz
- Noonan
- Prader-Willi
- Robinow-Silverman-Smith
- Russell-Silver
- Seckel
- Smith-Lemli-Opitz

Excludes: Ellis-van Creveld syndrome (Q77.6)

Q87.2 Congenital malformation syndromes predominantly involving limbs

Syndrome:

- Holt-Oram
- Klippel-Trénaunay-Weber
- nail patella
- Rubinstein-Taybi
- sirenomelia
- thrombocytopenia with absent radius [TAR]
- VATER

Q87.3 Congenital malformation syndromes involving early overgrowth Syndrome:

- Beckwith-Wiedemann
- Sotos
- Weaver

Q87.4 Marfan's syndrome

Q87.5 Other congenital malformation syndromes with other skeletal changes

Q87.8 Other specified congenital malformation syndromes, not elsewhere classified Syndrome:

- Alport
- Laurence-Moon(-Bardet)-Biedl
- Zellweger

Q89 Other congenital malformations, not elsewhere classified

Q89.0 Congenital malformations of spleen

Asplenia (congenital) Congenital splenomegaly

Excludes: isomerism of atrial appendages (with asplenia or polysplenia) (Q20.6)

Q89.1 Congenital malformations of adrenal gland

Excludes: congenital adrenal hyperplasia (E25.0)

Q89.2 Congenital malformations of other endocrine glands

Congenital malformation of parathyroid or thyroid gland

Persistent thyroglossal duct

Thyroglossal cyst

Q89.3 Situs inversus

Dextrocardia with situs inversus

Mirror-image atrial arrangement with situs inversus

Situs inversus or transversus:

- abdominalis
- thoracis

Transposition of viscera:

- abdominal
- thoracic

Excludes: dextrocardia NOS (Q24.0)

laevocardia (Q24.1)

Q89.4 Conjoined twins

Craniopagus

Dicephaly

Double monster

Pygopagus

Thoracopagus

Q89.7 Multiple congenital malformations, not elsewhere classified

Monster NOS

Multiple congenital:

- anomalies NOS
- deformities NOS

Excludes: congenital malformation syndromes affecting multiple systems (Q87.-)

Q89.8 Other specified congenital malformations

Q89.9 Congenital malformation, unspecified

Congenital:

- anomaly NOS
- deformity NOS

$Chromosomal\ abnormalities,\ not\ elsewhere\ classified\ (Q90\text{-}Q99)$

Q90	Down's syndrome
Q90.0	Trisomy 21, meiotic nondisjunction
Q90.1	Trisomy 21, mosaicism (mitotic nondisjunction)
Q90.2	Trisomy 21, translocation
Q90.9	Down's syndrome, unspecified Trisomy 21 NOS
Q91	Edwards' syndrome and Patau's syndrome
Q91.0	Trisomy 18, meiotic nondisjunction
Q91.1	Trisomy 18, mosaicism (mitotic nondisjunction)
Q91.2	Trisomy 18, translocation
Q91.3	Edwards' syndrome, unspecified
Q91.4	Trisomy 13, meiotic nondisjunction
Q91.5	Trisomy 13, mosaicism (mitotic nondisjunction)
Q91.6	Trisomy 13, translocation
Q91.7	Patau's syndrome, unspecified
Q92	Other trisomies and partial trisomies of the autosomes, not elsewhere classified <i>Includes:</i> unbalanced translocations and insertions
	Excludes: trisomies of chromosomes 13, 18, 21 (Q90-Q91)
Q92.0	Whole chromosome trisomy, meiotic nondisjunction
Q92.1	Whole chromosome trisomy, mosaicism (mitotic nondisjunction)

Q92.2	Major partial trisomy Whole arm or more duplicated.
Q92.3	Minor partial trisomy Less than whole arm duplicated.
Q92.4	Duplications seen only at prometaphase
Q92.5	Duplications with other complex rearrangements
Q92.6	Extra marker chromosomes
Q92.7	Triploidy and polyploidy
Q92.8	Other specified trisomies and partial trisomies of autosomes
Q92.9	Trisomy and partial trisomy of autosomes, unspecified
Q93	Monosomies and deletions from the autosomes, not elsewhere classified
Q93.0	Whole chromosome monosomy, meiotic nondisjunction
Q93.1	Whole chromosome monosomy, mosaicism (mitotic nondisjunction)
Q93.2	Chromosome replaced with ring or dicentric
Q93.3	Deletion of short arm of chromosome 4 Wolff-Hirschorn syndrome
Q93.4	Deletion of short arm of chromosome 5 Cri-du-chat syndrome
Q93.5	Other deletions of part of a chromosome Angelman syndrome
Q93.6	Deletions seen only at prometaphase
Q93.7	Deletions with other complex rearrangements
Q93.8	Other deletions from the autosomes
Q93.9	Deletion from autosomes, unspecified

Q95	Balanced rearrangements and structural markers, not elsewhere classified <i>Includes:</i> Robertsonian and balanced reciprocal translocations and insertions
Q95.0	Balanced translocation and insertion in normal individual
Q95.1	Chromosome inversion in normal individual
Q95.2	Balanced autosomal rearrangement in abnormal individual
Q95.3	Balanced sex/autosomal rearrangement in abnormal individual
Q95.4	Individuals with marker heterochromatin
Q95.5	Individuals with autosomal fragile site
Q95.8	Other balanced rearrangements and structural markers
Q95.9	Balanced rearrangement and structural marker, unspecified
Q96	Turner's syndrome Excludes: Noonan's syndrome (Q87.1)
Q96.0	Karyotype 45,X
Q96.1	Karyotype 46,X iso (Xq)
Q96.2	Karyotype 46,X with abnormal sex chromosome, except iso (Xq)
Q96.3	Mosaicism, 45,X/46,XX or XY
Q96.4	Mosaicism, 45,X/other cell line(s) with abnormal sex chromosome
Q96.8	Other variants of Turner's syndrome
Q96.9	Turner's syndrome, unspecified

Q97	Other sex chromosome abnormalities, female phenotype, not elsewhere classified Excludes: Turner's syndrome (Q96)
Q97.0	Karyotype 47,XXX
Q97.1	Female with more than three X chromosomes
Q97.2	Mosaicism, lines with various numbers of X chromosomes
Q97.3	Female with 46,XY karyotype
Q97.8	Other specified sex chromosome abnormalities, female phenotype
Q97.9	Sex chromosome abnormality, female phenotype, unspecified
Q98	Other sex chromosome abnormalities, male phenotype, not elsewhere classified
Q98.0	Klinefelter's syndrome karyotype 47,XXY
Q98.1	Klinefelter's syndrome, male with more than two X chromosomes
Q98.2	Klinefelter's syndrome, male with 46,XX karyotype
Q98.3	Other male with 46,XX karyotype
Q98.4	Klinefelter's syndrome, unspecified
Q98.5	Karyotype 47,XYY
Q98.6	Male with structurally abnormal sex chromosome
Q98.7	Male with sex chromosome mosaicism
Q98.8	Other specified sex chromosome abnormalities, male phenotype
Q98.9	Sex chromosome abnormality, male phenotype, unspecified

Q99	Other chromosome abnormalities, not elsewhere classified
Q99.0	Chimera 46,XX/46,XY Chimera 46,XX/46,XY true hermaphrodite
Q99.1	46,XX true hermaphrodite 46,XX with streak gonads 46,XY with streak gonads Pure gonadal dysgenesis
Q99.2	Fragile X chromosome Fragile X syndrome
Q99.8	Other specified chromosome abnormalities
Q99.9	Chromosomal abnormality, unspecified

Symptoms, signs and abnormal clinical and laboratory findings, not elsewhere classified (R00-R99)

This chapter includes symptoms, signs, abnormal results of clinical or other investigative procedures, and ill-defined conditions regarding which no diagnosis classifiable elsewhere is recorded.

Signs and symptoms that point rather definitely to a given diagnosis have been assigned to a category in other chapters of the classification. In general, categories in this chapter include the less well-defined conditions and symptoms that, without the necessary study of the case to establish a final diagnosis, point perhaps equally to two or more diseases or to two or more systems of the body. Practically all categories in the chapter could be designated "not otherwise specified", "unknown etiology" or "transient". The Alphabetical Index should be consulted to determine which symptoms and signs are to be allocated here and which to other chapters. The residual subcategories, numbered .8, are generally provided for other relevant symptoms that cannot be allocated elsewhere in the classification.

The conditions and signs or symptoms included in categories R00-R99 consist of: (a) cases for which no more specific diagnosis can be made even after all the facts bearing on the case have been investigated; (b) signs or symptoms existing at the time of initial encounter that proved to be transient and whose causes could not be determined; (c) provisional diagnoses in a patient who failed to return for further investigation or care; (d) cases referred elsewhere for investigation or treatment before the diagnosis was made; (e) cases in which a more precise diagnosis was not available for any other reason; (f) certain symptoms, for which supplementary information is provided, that represent important problems in medical care in their own right.

Excludes: abnormal findings on antenatal screening of mother (O28.-) certain conditions originating in the perinatal period (P00-P96)

This chapter contains the following blocks:

R00-R09	Symptoms and signs involving the circulatory and respiratory systems
R10-R19	Symptoms and signs involving the digestive system and abdomen
R20-R23	Symptoms and signs involving the skin and subcutaneous tissue
R25-R29	Symptoms and signs involving the nervous and musculoskeletal systems
R30-R39	Symptoms and signs involving the urinary system
R40-R46	Symptoms and signs involving cognition, perception, emotional state and behaviour
R47-R49	Symptoms and signs involving speech and voice
R50-R69	General symptoms and signs

R70-R79	Abnormal findings on examination of blood, without diagnosis
R80-R82	Abnormal findings on examination of urine, without diagnosis
R83-R89	Abnormal findings on examination of other body fluids, substances and tissues,
	without diagnosis
R90-R94	Abnormal findings on diagnostic imaging and in function studies, without diagnosis
R95-R99	Ill-defined and unknown causes of mortality

Symptoms and signs involving the circulatory and respiratory systems (R00-R09)



Abnormalities of heart beat

Excludes: abnormalities originating in the perinatal period (P29.1) specified arrhythmias (I47-I49)

R00.0 Tachycardia, unspecified

Rapid heart beat

Tachycardia:

- sinoauricular NOS
- sinus [sinusal] NOS

R00.1 Bradycardia, unspecified

Bradycardia:

- sinoatrial
- sinus
- vagal

Slow heart beat

Use additional external cause code (Chapter XX), if desired, to identify drug, if drug-induced.

R00.2 Palpitations

Awareness of heart beat

R00.8 Other and unspecified abnormalities of heart beat



Cardiac murmurs and other cardiac sounds

Excludes: those originating in the perinatal period (P29.8)

R01.0 Benign and innocent cardiac murmurs

Functional cardiac murmur

SYMPTOMS, SIGNS AND ABNORMAL CLINICAL AND LABORATORY FINDINGS

R01.1 Cardiac murmur, unspecified

Cardiac bruit NOS

R01.2 Other cardiac sounds

Cardiac dullness, increased or decreased

Precordial friction

R02 Gangrene, not elsewhere classified

Excludes: gangrene in:

- atherosclerosis (I70.2)
- diabetes mellitus (E10-E14 with common fourth character .5)
- other peripheral vascular diseases (I73.-)

gangrene of certain specified sites - see Alphabetical Index

gas gangrene (A48.0)

pyoderma gangrenosum (L88)

R03 Abnormal blood-pressure reading, without diagnosis

R03.0 Elevated blood-pressure reading, without diagnosis of hypertension

Note: This category is to be used to record an episode of elevated blood

pressure in a patient in whom no formal diagnosis of hypertension has

been made, or as an isolated incidental finding.

R03.1 Nonspecific low blood-pressure reading

Excludes: hypotension (I95.-)

• neurogenic orthostatic (G90.3)

maternal hypotension syndrome (O26.5)

R04 Haemorrhage from respiratory passages

R04.0 Epistaxis

Haemorrhage from nose

Nosebleed

R04.1 Haemorrhage from throat

Excludes: haemoptysis (R04.2)

R04.2 Haemoptysis

Blood-stained sputum Cough with haemorrhage

R04.8 Haemorrhage from other sites in respiratory passages

Pulmonary haemorrhage NOS

Excludes: perinatal pulmonary haemorrhage (P26.-)

R04.9 Haemorrhage from respiratory passages, unspecified

R05 Cough

Excludes: cough with haemorrhage (R04.2)

psychogenic cough (F45.3)

R06 Abnormalities of breathing

Excludes: respiratory:

• arrest (R09.2)

• distress:

• syndrome of adult (J80)

• in newborn (P22.-)

• failure (J96.-)

• of newborn (P28.5)

R06.0 Dyspnoea

Orthopnoea

Shortness of breath

Excludes: transient tachypnoea of newborn (P22.1)

R06.1 Stridor

Excludes: congenital laryngeal stridor (P28.8)

laryngismus (stridulus) (J38.5)

R06.2 Wheezing

R06.3 Periodic breathing

Cheyne-Stokes breathing

SYMPTOMS, SIGNS AND ABNORMAL CLINICAL AND LABORATORY FINDINGS

R06.4 Hyperventilation

Excludes: psychogenic hyperventilation (F45.3)

R06.5 Mouth breathing

Snoring

Excludes: dry mouth NOS (R68.2)

R06.6 Hiccough

Excludes: psychogenic hiccough (F45.3)

R06.7 Sneezing

R06.8 Other and unspecified abnormalities of breathing

Apnoea NOS

Breath-holding (spells) Choking sensation

Sighing

Excludes: apnoea (of):

• newborn (P28.4)

• sleep (G47.3)

• newborn (primary) (P28.3)

Pain in throat and chest

Excludes: dysphagia (R13)

epidemic myalgia (B33.0)

pain in:

• breast (N64.4)

• neck (M54.2)

sore throat (acute) NOS (J02.9)

R07.0 Pain in throat

R07.1 Chest pain on breathing

Painful respiration

R07.2 Precordial pain

R07.3 Other chest pain

Anterior chest-wall pain NOS

R07.4 Chest pain, unspecified

R09

Other symptoms and signs involving the circulatory and respiratory systems

Excludes: respiratory:

- distress (syndrome)(of):
 - adult (J80)
 - newborn (P22.-)
- failure (J96.-)
 - newborn (P28.5)

R09.0

Asphyxia

Excludes: asphyxia (due to):

- birth (P21.-)
- carbon monoxide (T58)
- foreign body in respiratory tract (T17.-)
- intrauterine (P20.-)
- traumatic (T71)

R09.1 Pleurisy

Excludes: pleurisy with effusion (J90)

R09.2 Respiratory arrest

Cardiorespiratory failure

R09.3 Abnormal sputum

Abnormal:

- amount
- colour
- odour

Excessive

(of) sputum

Excludes: blood-stained sputum (R04.2)

R09.8 Other specified symptoms and signs involving the circulatory and respiratory systems

Bruit (arterial)

Chest:

- abnormal percussion
- friction sounds
- tympany

Rales

Weak pulse

Symptoms and signs involving the digestive system and abdomen (R10-R19)

Excludes: gastrointestinal haemorrhage (K92.0-K92.2)

• newborn (P54.0-P54.3) intestinal obstruction (K56.-)

• newborn (P76.-) pylorospasm (K31.3)

• congenital or infantile (Q40.0) symptoms and signs involving the urinary system (R30-R39) symptoms referable to genital organs:

- female (N94.-)
- male (N48-N50)

R10 Abdominal and pelvic pain

Excludes: dorsalgia (M54.-)

flatulence and related conditions (R14)

renal colic (N23)

R10.0 Acute abdomen

Severe abdominal pain (generalized)(localized)(with abdominal rigidity)

R10.1 Pain localized to upper abdomen

Epigastric pain

R10.2 Pelvic and perineal pain

R10.3 Pain localized to other parts of lower abdomen

R10.4 Other and unspecified abdominal pain

Abdominal tenderness NOS

Colic:

- NOS
- infantile

R11 Nausea and vomiting

Excludes: haematemesis (K92.0)

- neonatal (P54.0) vomiting (of):
- excessive, in pregnancy (O21.-)
- following gastrointestinal surgery (K91.0)
- newborn (P92.0)
- psychogenic (F50.5)

R12 Heartburn

Excludes: dyspepsia (K30)

R13 Dysphagia

Difficulty in swallowing

R14 Flatulence and related conditions

Abdominal distension (gaseous)

Bloating Eructation Gas pain

Tympanites (abdominal)(intestinal)

Excludes: psychogenic aerophagy (F45.3)

R15 Faecal incontinence

Encopresis NOS

Excludes: that of nonorganic origin (F98.1)

R16 Hepatomegaly and splenomegaly, not elsewhere classified

R16.0 Hepatomegaly, not elsewhere classified

Hepatomegaly NOS

SYMPTOMS, SIGNS AND ABNORMAL CLINICAL AND LABORATORY FINDINGS

R16.1 Splenomegaly, not elsewhere classified

Splenomegaly NOS

R16.2 Hepatomegaly with splenomegaly, not elsewhere classified

Hepatosplenomegaly NOS

R17 Unspecified jaundice

Excludes: neonatal jaundice (P55, P57-P59)

R18 Ascites

Fluid in peritoneal cavity

Other symptoms and signs involving the digestive system and abdomen

Excludes: acute abdomen (R10.0)

R19.0 Intra-abdominal and pelvic swelling, mass and lump

Diffuse or generalized swelling or mass:

• intra-abdominal NOS

pelvic NOS

• umbilical

Excludes: abdominal distension (gaseous) (R14)

ascites (R18)

R19.1 Abnormal bowel sounds

Absent bowel sounds

Hyperactive bowel sounds

R19.2 Visible peristalsis

Hyperperistalsis

R19.3 Abdominal rigidity

Excludes: that with severe abdominal pain (R10.0)

R19.4 Change in bowel habit

Excludes: constipation (K59.0)

functional diarrhoea (K59.1)

R19.5 Other faecal abnormalities

Abnormal stool colour

Bulky stools
Mucus in stools

Occult blood in stools

Excludes: melaena (K92.1)

• neonatal (P54.1)

R19.6 Halitosis

R19.8 Other specified symptoms and signs involving the digestive system and

abdomen

Symptoms and signs involving the skin and subcutaneous tissue (R20-R23)

R20 Disturbances of skin sensation

Excludes: dissociative anaesthesia and sensory loss (F44.6)

psychogenic disturbances (F45.8)

R20.0 Anaesthesia of skin

R20.1 Hypoaesthesia of skin

R20.2 Paraesthesia of skin

Formication Pins and needles Tingling skin

Excludes: acroparaesthesia (I73.8)

R20.3 Hyperaesthesia

R20.8 Other and unspecified disturbances of skin sensation

R21 Rash and other nonspecific skin eruption

R22	Localized swelling, mass and lump of skin and subcutaneous tissue		
	Includes:	subcutaneous nodules (localized)(superficial)	
	Excludes:	abnormal findings on diagnostic imaging (R90-R93) enlarged lymph nodes (R59) localized adiposity (E65) mass and lump: • breast (N63) • intra-abdominal or pelvic (R19.0) oedema (R60) swelling (of): • intra-abdominal or pelvic (R19.0) • joint (M25.4)	
R22.0	Localized swelling, mass and lump, head		
R22.1	Localized swelling, mass and lump, neck		
R22.2	Localized swelling, mass and lump, trunk		
R22.3	Localized swelling, mass and lump, upper limb		
R22.4	Localized swelling, mass and lump, lower limb		
R22.7	Localized swelling, mass and lump, multiple sites		
R22.9	Localized swelling, mass and lump, unspecified		
R23	Other skin changes		
R23.0	Cyanosis Excludes:	acrocyanosis (I73.8) cyanotic attacks of newborn (P28.2)	
R23.1	Pallor Clammy skin	n	

R23.2 Flushing

Excessive blushing

Excludes: menopausal and female climacteric states (N95.1)

R23.3 Spontaneous ecchymoses

Petechiae

Excludes: ecchymoses in fetus and newborn (P54.5)

purpura (D69.-)

R23.4 Changes in skin texture

Desquamation
Induration
Scaling

of skin

Excludes: epidermal thickening NOS (L85.9)

R23.8 Other and unspecified skin changes

Symptoms and signs involving the nervous and musculoskeletal systems (R25-R29)

R25 Abnormal involuntary movements

Excludes: specific movement disorders (G20-G26)

stereotyped movement disorders (F98.4)

tic disorders (F95.-)

R25.0 Abnormal head movements

R25.1 Tremor, unspecified

Excludes: chorea NOS (G25.5)

tremor:

• essential (G25.0)

• hysterical (F44.4)

• intention (G25.2)

R25.2 Cramp and spasm

Excludes: carpopedal spasm (R29.0)

infantile spasms (G40.4)

R25.3	Fasciculation Twitching NOS
R25.8	Other and unspecified abnormal involuntary movements
R26	Abnormalities of gait and mobility Excludes: ataxia: NOS (R27.0) hereditary (G11) locomotor (syphilitic) (A52.1) immobility syndrome (paraplegic) (M62.3)
R26.0	Ataxic gait Staggering gait
R26.1	Paralytic gait Spastic gait
R26.2	Difficulty in walking, not elsewhere classified
R26.3	Immobility Bedfast Chairfast
R26.8	Other and unspecified abnormalities of gait and mobility Unsteadiness on feet NOS
R27	Other lack of coordination Excludes: ataxic gait (R26.0) hereditary ataxia (G11) vertigo NOS (R42)
R27.0	Ataxia, unspecified
R27.8	Other and unspecified lack of coordination

R29

Other symptoms and signs involving the nervous and musculoskeletal systems

R29.0 Tetany

Carpopedal spasm

Excludes: tetany:

- hysterical (F44.5)
- neonatal (P71.3)
- parathyroid (E20.9)
- post-thyroidectomy (E89.2)

R29.1 Meningismus

R29.2 Abnormal reflex

Excludes: abnormal pupillary reflex (H57.0)

hyperactive gag reflex (J39.2)

vasovagal reaction or syncope (R55)

R29.3 Abnormal posture

R29.4 Clicking hip

Excludes: congenital deformities of hip (Q65.-)

R29.6 Tendency to fall, not elsewhere classified

Tendency to fall because of old age or other unclear health problems

Excludes: accidents (X59)

difficulty walking (R26.2) dizziness and giddiness (R42) falls causing injury (W00-W19)

falls due to diseases classified elsewhere

syncope and collapse (R55)

R29.8 Other and unspecified symptoms and signs involving the nervous and musculoskeletal systems

Symptoms and signs involving the urinary system (R30-R39)

R30 Pain associated with micturition

Excludes: psychogenic pain (F45.3)

R30.0 Dysuria

Strangury

R30.1 Vesical tenesmus

R30.9 Painful micturition, unspecified

Painful urination NOS

R31 Unspecified haematuria

Excludes: recurrent or persistent haematuria (N02.-)

R32 Unspecified urinary incontinence

Enuresis NOS

Excludes: nonorganic enuresis (F98.0)

stress incontinence and other specified urinary incontinence

(N39.3-N39.4)

R33 Retention of urine

R34 Anuria and oliguria

Excludes: that complicating:

- abortion or ectopic or molar pregnancy (O00-O07, O08.4)
- pregnancy, childbirth and the puerperium (O26.8, O90.4)

R35 Polyuria

Frequency of micturition

Nocturia

Excludes: psychogenic polyuria (F45.3)

R36 Urethral discharge

Penile discharge Urethrorrhoea

R39 Other symptoms and signs involving the urinary system

R39.0 Extravasation of urine

R39.1 Other difficulties with micturition

Hesitancy of micturition Poor urinary stream

Splitting of urinary stream

R39.2 Extrarenal uraemia

Prerenal uraemia

R39.8 Other and unspecified symptoms and signs involving the urinary system

Symptoms and signs involving cognition, perception, emotional state and behaviour (R40-R46)

Excludes: those constituting part of a pattern of mental disorder (F00-F99)

R40 Somnolence, stupor and coma

Excludes: coma:

- diabetic (E10-E14 with common fourth character .0)
- hepatic (K72.-)
- hypoglycaemic (nondiabetic) (E15)
- neonatal (P91.5)
- uraemic (N19)

R40.0 Somnolence

Drowsiness

R40.1 Stupor

Semicoma

Excludes: stupor:

- catatonic (F20.2)
- depressive (F31-F33)
- dissociative (F44.2)
- manic (F30.2)

R40.2 Coma, unspecified

Unconsciousness NOS

R41 Other symptoms and signs involving cognitive functions and awareness

Excludes: dissociative [conversion] disorders (F44.-)

R41.0 Disorientation, unspecified

Confusion NOS

Excludes: psychogenic disorientation (F44.8)

R41.1 Anterograde amnesia

R41.2 Retrograde amnesia

R41.3 Other amnesia

Amnesia NOS

Excludes: amnesic syndrome:

• due to psychoactive substance use (F10-F19 with common fourth character .6)

• organic (F04)

transient global amnesia (G45.4)

R41.8 Other and unspecified symptoms and signs involving cognitive functions and

awareness

R42 Dizziness and giddiness

Light-headedness Vertigo NOS

Excludes: vertiginous syndromes (H81.-)

R43 Disturbances of smell and taste

R43.0 Anosmia

R43.1 Parosmia

R43.2 Parageusia

R43.8	Other and unspecified disturbances of smell and taste Mixed disturbance of smell and taste
R44	Other symptoms and signs involving general sensations and perceptions <i>Excludes:</i> disturbances of skin sensation (R20)
R44.0	Auditory hallucinations
R44.1	Visual hallucinations
R44.2	Other hallucinations
R44.3	Hallucinations, unspecified
R44.8	Other and unspecified symptoms and signs involving general sensations and perceptions
R45	Symptoms and signs involving emotional state
R45.0	Nervousness Nervous tension
R45.1	Restlessness and agitation
R45.2	Unhappiness Worries NOS
R45.3	Demoralization and apathy
R45.4	Irritability and anger
R45.5	Hostility
R45.6	Physical violence
R45.7	State of emotional shock and stress, unspecified
R45.8	Other symptoms and signs involving emotional state Suicidal ideation (tendencies)
	Excludes: suicidal ideation constituting part of a mental disorder (F00-F99)

R46	Symptoms and signs involving appearance and behaviour	
R46.0	Very low level of personal hygiene	
R46.1	Bizarre personal appearance	
R46.2	Strange and inexplicable behaviour	
R46.3	Overactivity	
R46.4	Slowness and poor responsiveness Excludes: stupor (R40.1)	
R46.5	Suspiciousness and marked evasiveness	
R46.6	Undue concern and preoccupation with stressful events	
R46.7	Verbosity and circumstantial detail obscuring reason for contact	
R46.8	Other symptoms and signs involving appearance and behaviour <i>Includes</i> : self neglect NOS	
	Excludes: insufficient intake of food and water due to self neglect (R63.6)	

Symptoms and signs involving speech and voice (R47-R49)

R47	Speech disturbances, not elsewhere classified Excludes: autism (F84.0-F84.1) cluttering (F98.6) specific developmental disorders of speech and language (F80-) stuttering [stammering] (F98.5)	
R47.0	Dysphasia and aphasia Excludes: progressive isolated aphasia (G31.0)	
R47.1	Dysarthria and anarthria	
R47.8	Other and unspecified speech disturbances	

R48 Dyslexia and other symbolic dysfunctions, not elsewhere classified

Excludes: specific developmental disorders of scholastic skills (F81.-)

R48.0 Dyslexia and alexia

R48.1 Agnosia

R48.2 Apraxia

R48.8 Other and unspecified symbolic dysfunctions

Acalculia Agraphia

R49 Voice disturbances

Excludes: psychogenic voice disturbance (F44.4)

R49.0 Dysphonia

Hoarseness

R49.1 Aphonia

Loss of voice

R49.2 Hypernasality and hyponasality

R49.8 Other and unspecified voice disturbances

Change in voice NOS

General symptoms and signs (R50-R69)

R50 Fever of other and unknown origin

Excludes: fever of unknown origin (during)(in):

- labour (O75.2)
- newborn (P81.9)

puerperal pyrexia NOS (O86.4)

R50.2 Drug-induced fever

Use additional external cause code (Chapter XX), if desired, to identify drug.

R50.8 Other specified fever

Fever with chills Fever with rigors Persistent fever

R50.9 Fever, unspecified

Hyperpyrexia NOS Pyrexia NOS

Excludes: malignant hyperthermia due to anaesthesia (T88.3)

R51 Headache

Facial pain NOS

Excludes: atypical facial pain (G50.1)

migraine and other headache syndromes (G43-G44)

trigeminal neuralgia (G50.0)

R52 Pain, not elsewhere classified

Includes: pain not referable to any one organ or body region

Excludes: chronic pain personality syndrome (F62.8)

headache (R51)

pain (in):

- abdomen (R10.-)
- back (M54.9)
- breast (N64.4)
- chest (R07.1-R07.4)
- ear (H92.0)
- eye (H57.1)
- joint (M25.5)
- limb (M79.6)
- lumbar region (M54.5)
- pelvic and perineal (R10.2)
- psychogenic (F45.4)
- shoulder (M75.8)
- spine (M54.-)
- throat (R07.0)
- tongue (K14.6)
- tooth (K08.8)
- renal colic (N23)

R52.0	Acute pain		
R52.1	Chronic intractable pain		
R52.2	Other chronic pain		
R52.9	Pain, unspecified		
	Generalized pain NOS		
R53	Malaise and fatigue Asthenia NOS Debility: NOS chronic nervous General physical deterioration Lethargy Tiredness Excludes: debility: congenital (P96.9) senile (R54) exhaustion and fatigue (due to)(in): combat (F43.0) excessive exertion (T73.3) exposure (T73.2)		
	 heat (T67) neurasthenia (F48.0) pregnancy (O26.8) senile asthenia (R54) fatigue syndrome (F48.0) postviral (G93.3) 		
R54	Senility Old age Senescence Senile: • asthenia • debility		
	Excludes: senile psychosis (F03)		

R55

Syncope and collapse

Blackout Fainting

Excludes:

neurocirculatory asthenia (F45.3) orthostatic hypotension (I95.1)

• neurogenic (G90.3)

shock:

- NOS (R57.9)
- cardiogenic (R57.0)
- complicating or following:
 - abortion or ectopic or molar pregnancy (O00-O07, O08.3)
 - labour and delivery (O75.1)
- postoperative (T81.1)

Stokes-Adams attack (I45.9)

syncope:

- carotid sinus (G90.0)
- heat (T67.1)
- psychogenic (F48.8)

unconsciousness NOS (R40.2)

R56

Convulsions, not elsewhere classified

Excludes: convulsions and seizures (in):

- dissociative (F44.5)
- epilepsy (G40-G41)
- newborn (P90)

R56.0 Febrile convulsions

R56.8 Other and unspecified convulsions

Fit NOS

Seizure (convulsive) NOS

R57

Shock, not elsewhere classified

Excludes: shock (due to):

- anaesthesia (T88.2)
- anaphylactic (due to):
 - NOS (T78.2)
 - adverse food reaction (T78.0)
 - serum (T80.5)
- complicating or following abortion or ectopic or molar pregnancy (O00-O07, O08.3)
- electric (T75.4)
- lightning (T75.0)
- obstetric (O75.1)
- postoperative (T81.1)
- psychic (F43.0)
- septic (A41.9)
- traumatic (T79.4)

toxic shock syndrome (A48.3)

R57.0 Cardiogenic shock

R57.1 Hypovolaemic shock

R57.8 Other shock

Endotoxic shock

R57.9 Shock, unspecified

Failure of peripheral circulation NOS

R58 Haemorrhage, not elsewhere classified

Includes: 5TH DIGIT TO IDENTIFY HEMORRHAGE OF

UNSPECIFIED SITE

R58.00 Hemorrhage NOS

R59 Enlarged lymph nodes

Includes: swollen glands

Excludes: lymphadenitis:

• NOS (I88.9)

• acute (L04.-)

• chronic (I88.1)

• mesenteric (acute)(chronic) (I88.0)

R59.0 Localized enlarged lymph nodes

R59.1 Generalized enlarged lymph nodes

Lymphadenopathy NOS

Excludes: HIV disease resulting in (persistent) generalized lymphadenopathy

(B23.1)

R59.9 Enlarged lymph nodes, unspecified

R60

Oedema, not elsewhere classified

Excludes: ascites (R18)

hydrops fetalis NOS (P83.2)

hydrothorax (J94.8)

oedema (of):

- angioneurotic (T78.3)
- cerebral (G93.6)
 - due to birth injury (P11.0)
- gestational (O12.0)
- hereditary (Q82.0)
- larynx (J38.4)
- malnutrition (E40-E46)
- nasopharynx (J39.2)
- newborn (P83.3)
- pharynx (J39.2)
- pulmonary (J81)

Localized oedema

Physical retardation

R60.0

R60.1 Generalized oedema Oedema, unspecified R60.9 Fluid retention NOS **Hyperhidrosis R61 R61.0** Localized hyperhidrosis R61.1 **Generalized hyperhidrosis** R61.9 Hyperhidrosis, unspecified Excessive sweating Night sweats **R62** Lack of expected normal physiological development Excludes: delayed puberty (E30.0) R62.0 **Delayed milestone** Delayed attainment of expected physiological developmental stage Late: talker walker **R62.8** Other lack of expected normal physiological development Failure to: • gain weight • thrive Infantilism NOS Lack of growth

Excludes: HIV disease resulting in failure to thrive (B22.2)

physical retardation due to malnutrition (E45)

R62.9 Lack of expected normal physiological development, unspecified

R63 Symptoms and signs concerning food and fluid intake

Excludes: bulimia NOS (F50.2)

eating disorders of nonorganic origin (F50.-)

malnutrition (E40-E46)

R63.0 Anorexia

Loss of appetite

Excludes: anorexia nervosa (F50.0)

loss of appetite of nonorganic origin (F50.8)

R63.1 Polydipsia

Excessive thirst

R63.2 Polyphagia

Excessive eating

Hyperalimentation NOS

R63.3 Feeding difficulties and mismanagement

Feeding problem NOS

Excludes: feeding problems of newborn (P92.-)

infant feeding disorder of nonorganic origin (F98.2)

R63.4 Abnormal weight loss

R63.5 Abnormal weight gain

Excludes: excessive weight gain in pregnancy (O26.0)

obesity (E66.-)

R63.6 Insufficient intake of food and water due to self neglect

Excludes: self neglect NOS (R46.8)

starvation due to anorexia (R63.0) starvation due to privation of food (X53) thirst due to privation of water (X54)

R63.8 Other symptoms and signs concerning food and fluid intake

R64 Cachexia

Excludes: HIV disease resulting in wasting syndrome (B22.2)

malignant cachexia (C80) nutritional marasmus (E41

R68 Other general symptoms and signs

R68.0 Hypothermia, not associated with low environmental temperature

Excludes: hypothermia (due to)(of):

• NOS (accidental) (T68)

• anaesthesia (T88.5)

• low environmental temperature (T68)

• newborn (P80.-)

R68.1 Nonspecific symptoms peculiar to infancy

Excessive crying of infant

Irritable infant

Excludes: neonatal cerebral irritability (P91.3)

teething syndrome (K00.7)

R68.2 Dry mouth, unspecified

Excludes: dry mouth due to:

• dehydration (E86)

• sicca syndrome [Sjögren] (M35.0) salivary gland hyposecretion (K11.7)

R68.3 Clubbing of fingers

Clubbing of nails

Excludes: congenital clubfinger (Q68.1)

congenital clubnail (Q84.6)

R68.8 Other specified general symptoms and signs

R69 Unknown and unspecified causes of morbidity

Illness NOS

Undiagnosed disease, not specified as to the site or system involved

Abnormal findings on examination of blood, without diagnosis (R70-R79)

Excludes: abnormalities (of)(on):

- antenatal screening of mother (O28.-)
- coagulation (D65-D68)
- lipids (E78.-)
- platelets and thrombocytes (D69.-)
- white blood cells classified elsewhere (D70-D72)

diagnostic abnormal findings classified elsewhere - see Alphabetical Index haemorrhagic and haematological disorders of fetus and newborn (P50-P61)

R70 Elevated erythrocyte sedimentation rate and abnormality of plasma viscosity

R70.0 Elevated erythrocyte sedimentation rate

R70.1 Abnormal plasma viscosity

R71

Abnormality of red blood cells

Abnormal red-cell:

- morphology NOS
- volume NOS

Anisocytosis

Poikilocytosis

Excludes:

anaemias (D50-D64)

polycythaemia:

- benign (familial) (D75.0)
- neonatorum (P61.1)
- secondary (D75.1)
- vera (D45)

R72

Abnormality of white blood cells, not elsewhere classified

Abnormal leukocyte differential NOS

Excludes: leukocytosis (D72.8)

R73

Elevated blood glucose level

Excludes: diabetes mellitus (E10-E14)

• in pregnancy, childbirth and the puerperium (O24.-)

neonatal disorders (P70.0-P70.2)

postsurgical hypoinsulinaemia (E89.1)

R73.0

Abnormal glucose tolerance test

Diabetes:

- chemical
- latent

Impaired glucose tolerance

Prediabetes

R73.9

Hyperglycaemia, unspecified

Abnormal serum enzyme levels

R74.0 Elevation of levels of transaminase and lactic acid dehydrogenase [LDH]

R74.8 Abnormal levels of other serum enzymes

Abnormal level of:

- acid phosphatase
- alkaline phosphatase
- amylase

R75

• lipase [triacylglycerol lipase]

R74.9 Abnormal level of unspecified serum enzyme

Laboratory evidence of human immunodeficiency virus [HIV]

Nonconclusive HIV-test finding in infants

Excludes: asymptomatic human immunodeficiency virus [HIV] infection status

(Z21)

human immunodeficiency virus [HIV] disease (B20-B24)

R76 Other abnormal immunological findings in serum

R76.0 Raised antibody titre

Excludes: isoimmunization, in pregnancy (O36.0-O36.1)

• affecting fetus or newborn (P55.-)

R76.1	Abnormal reaction to tuberculin test Abnormal result of Mantoux test
R76.2	False-positive serological test for syphilis False-positive Wassermann reaction
R76.8	Other specified abnormal immunological findings in serum Raised level of immunoglobulins NOS
R76.9	Abnormal immunological finding in serum, unspecified
R77	Other abnormalities of plasma proteins Excludes: disorders of plasma-protein metabolism (E88.0)
R77.0	Abnormality of albumin
R77.1	Abnormality of globulin Hyperglobulinaemia NOS
R77.2	Abnormality of alphafetoprotein
R77.8	Other specified abnormalities of plasma proteins
R77.9	Abnormality of plasma protein, unspecified
R78	Findings of drugs and other substances, not normally found in blood <i>Excludes:</i> mental and behavioural disorders due to psychoactive substance use (F10-F19)
R78.0	Finding of alcohol in blood Use additional external cause code (Y90), if desired, for detail regarding alcohol level.

Finding of opiate drug in blood		
Finding of cocaine in blood		
Finding of hallucinogen in blood		
Finding of other drugs of addictive potential in blood		
Finding of psychotropic drug in blood		
Finding of steroid agent in blood		
Finding of abnormal level of heavy metals in blood		
Finding of other specified substances, not normally found in blood Finding of abnormal level of lithium in blood		
Finding of unspecified substance, not normally found in blood		
Other abnormal findings of blood chemistry Excludes: abnormality of fluid, electrolyte or acid-base balance (E86-E8' asymptomatic hyperuricaemia (E79.0) hyperglycaemia NOS (R73.9) hypoglycaemia NOS (E16.2) • neonatal (P70.3-P70.4) specific findings indicating disorder of: • amino-acid metabolism (E70-E72) • carbohydrate metabolism (E73-E74)		

R79.0 Abnormal level of blood mineral

Abnormal blood level of:

- cobalt
- copper
- iron
- magnesium
- mineral NEC
- zinc

Excludes: abnormal level of lithium (R78.8)

disorders of mineral metabolism (E83.-) neonatal hypomagnesaemia (P71.2) nutritional mineral deficiency (E58-61)

R79.8 Other specified abnormal findings of blood chemistry

Abnormal blood-gas level

R79.9 Abnormal finding of blood chemistry, unspecified

Abnormal findings on examination of urine, without diagnosis (R80-R82)

Excludes:

abnormal findings on antenatal screening of mother (O28.-) diagnostic abnormal findings classified elsewhere - see Alphabetical Index specific findings indicating disorder of:

- amino-acid metabolism (E70-E72)
- carbohydrate metabolism (E73-E74)

R80

Isolated proteinuria

Albuminuria NOS Bence Jones proteinuria Proteinuria NOS

Excludes: proteinuria:

- gestational (O12.1)
- isolated, with specified morphological lesion (N06.-)
- orthostatic (N39.2)
- persistent (N39.1)

R81 Glycosuria

Excludes: renal glycosuria (E74.8)

R82 Other abnormal findings in urine

Excludes: haematuria (R31)

R82.0 Chyluria

Excludes: filarial chyluria (B74.-)

R82.1 Myoglobinuria

R82.2 Biliuria

R82.3 Haemoglobinuria

Excludes: haemoglobinuria:

- due to haemolysis from external causes NEC (D59.6)
- paroxysmal nocturnal [Marchiafava-Micheli] (D59.5)
- **R82.4** Acetonuria

Ketonuria

R82.5 Elevated urine levels of drugs, medicaments and biological substances

Elevated urine levels of:

- catecholamines
- indoleacetic acid
- 17-ketosteroids
- steroids

R82.6 Abnormal urine levels of substances chiefly nonmedicinal as to source

Abnormal urine level of heavy metals

R82.7 Abnormal findings on microbiological examination of urine

Positive culture findings

R82.8 Abnormal findings on cytological and histological examination of urine

R82.9 Other and unspecified abnormal findings in urine

Cells and casts in urine

Crystalluria Melanuria

Abnormal findings on examination of other body fluids, substances and tissues, without diagnosis (R83-R89)

Excludes:

abnormal findings on:

- antenatal screening of mother (O28.-)
- examination of:
 - blood, without diagnosis (R70-R79)
 - urine, without diagnosis (R80-R82)

diagnostic abnormal findings classified elsewhere - see Alphabetical Index

The following fourth-character subdivisions are for use with categories R83-R89:

- .0 Abnormal level of enzymes
- .1 Abnormal level of hormones
- .2 Abnormal level of other drugs, medicaments and biological substances
- .3 Abnormal level of substances chiefly nonmedicinal as to source
- .4 Abnormal immunological findings
- .5 Abnormal microbiological findings Positive culture findings
- .6 Abnormal cytological findings Abnormal Papanicolaou smear
- .7 Abnormal histological findings
- .8 Other abnormal findings
 Abnormal chromosomal findings
- .9 Unspecified abnormal finding

R83

Abnormal findings in cerebrospinal fluid

[See before R83 for subdivisions]

R84

Abnormal findings in specimens from respiratory organs and thorax

[See before R83 for subdivisions]

Abnormal findings in:

- bronchial washings
- nasal secretions
- pleural fluid
- sputum
- throat scrapings

Excludes: blood-stained sputum (R04.2)

R85

Abnormal findings in specimens from digestive organs and abdominal cavity [See before R83 for subdivisions]

Abnormal findings in:

- peritoneal fluid
- saliva

Excludes: faecal abnormalities (R19.5)

R86

Abnormal findings in specimens from male genital organs

[See before R83 for subdivisions]

Abnormal findings in:

- prostatic secretions
- · semen, seminal fluid

Abnormal spermatozoa

Excludes: azoospermia (N46)

oligospermia (N46)

R87

Abnormal findings in specimens from female genital organs

[See before R83 for subdivisions]

Abnormal findings in secretions and smears from:

- cervix uteri
- vagina
- vulva

Excludes:

carcinoma in situ (D05-D07.3)

dysplasia of:

- cervix uteri (N87.-)
- vagina (N89.0-N89.3)
- vulva (N90.0-N90.3)

R89

Abnormal findings in specimens from other organs, systems and tissues

[See before R83 for subdivisions]

Abnormal findings in:

- nipple discharge
- synovial fluid
- wound secretions

Abnormal findings on diagnostic imaging and in function studies, without diagnosis (R90-R94)

Includes: nonspecific abnormal findings on diagnostic imaging by:

- computerized axial tomography [CAT scan]
- magnetic resonance imaging [MRI][NMR]
- positron emission tomography [PET scan]
- thermography
- ultrasound [echogram]
- X-ray examination

Excludes: abnormal findings on antenatal screening of mother (O28.-)

diagnostic abnormal findings classified elsewhere - see Alphabetical Index

R90 Abnormal findings on diagnostic imaging of central nervous system

R90.0 Intracranial space-occupying lesion

R90.8 Other abnormal findings on diagnostic imaging of central nervous system

Abnormal echoencephalogram White matter disease NOS

R91 Abnormal findings on diagnostic imaging of lung

Coin lesion NOS Lung mass NOS

R92 Abnormal findings on diagnostic imaging of breast

R93 Abnormal findings on diagnostic imaging of other body structures

R93.0 Abnormal findings on diagnostic imaging of skull and head, not elsewhere

classified

Excludes: intracranial space-occupying lesion (R90.0)

R93.1 Abnormal findings on diagnostic imaging of heart and coronary circulation

Abnormal:

- echocardiogram NOS
- heart shadow

R93.2	Abnormal findings on diagnostic imaging of liver and biliary tract Nonvisualization of gallbladder	
R93.3	Abnormal findings on diagnostic imaging of other parts of digestive tract	
R93.4	Abnormal findings on diagnostic imaging of urinary organs Filling defect of: • bladder • kidney • ureter	
	Excludes: hypertrophy of kidney (N28.8)	
R93.5	Abnormal findings on diagnostic imaging of other abdominal regions, including retroperitoneum	
R93.6	Abnormal findings on diagnostic imaging of limbs Excludes: abnormal finding in skin and subcutaneous tissue (R93.8)	
R93.7	Abnormal findings on diagnostic imaging of other parts of musculoskeletal system Excludes: abnormal findings on diagnostic imaging of skull (R93.0)	
R93.8	Abnormal findings on diagnostic imaging of other specified body structures Abnormal radiological finding in skin and subcutaneous tissue Mediastinal shift	
R94	Abnormal results of function studies Includes: abnormal results of: • radionuclide [radioisotope] uptake studies • scintigraphy	
R94.0	Abnormal results of function studies of central nervous system Abnormal electroencephalogram [EEG]	

R94.1 Abnormal results of function studies of peripheral nervous system and special senses

Abnormal:

- electromyogram [EMG]
- electro-oculogram [EOG]
- electroretinogram [ERG]
- response to nerve stimulation
- visually evoked potential [VEP]

R94.2 Abnormal results of pulmonary function studies

Reduced:

- ventilatory capacity
- vital capacity

R94.3 Abnormal results of cardiovascular function studies

Abnormal:

- electrocardiogram [ECG][EKG]
- electrophysiological intracardiac studies
- phonocardiogram
- vectorcardiogram

R94.4 Abnormal results of kidney function studies

Abnormal renal function test

R94.5 Abnormal results of liver function studies

R94.6 Abnormal results of thyroid function studies

R94.7 Abnormal results of other endocrine function studies

Excludes: abnormal glucose tolerance test (R73.0)

R94.8 Abnormal results of function studies of other organs and systems

Abnormal:

- basal metabolic rate [BMR]
- bladder function test
- splenic function test

Ill-defined and unknown causes of mortality (R95-R99)

Excludes: fetal death of unspecified cause (P95)

obstetric death NOS (O95)

R95 Sudden infant death syndrome

Other sudden death, cause unknown

Excludes: sudden:

• cardiac death, so described (I46.1)

• infant death syndrome (R95)

R96.0 Instantaneous death

R96.1 Death occurring less than 24 hours from onset of symptoms, not otherwise

explained

Death known not to be violent or instantaneous for which no cause can

be discovered

Death without sign of disease

R97 Unknown cause of mortality

Unattended death

Death in circumstances where the body of the deceased was found and no cause

could be discovered

Found dead

R99 Other ill-defined and unspecified causes of mortality

Excludes: CREATED CODE R97 TO IDENTIFY CAUSE UNKNOWN

Death NOS

Injury, poisoning and certain other consequences of external causes (S00-T98)

Excludes: birth trauma (P10-P15)

obstetric trauma (O70-O71)

This chapter contains the following blocks:

S00-S09	Injuries to the head
S10-S19	Injuries to the neck
S20-S29	Injuries to the thorax
S30-S39	Injuries to the abdomen, lower back, lumbar spine and pelvis
S40-S49	Injuries to the shoulder and upper arm
S50-S59	Injuries to the elbow and forearm
S60-S69	Injuries to the wrist and hand
S70-S79	Injuries to the hip and thigh
S80-S89	Injuries to the knee and lower leg
S90-S99	Injuries to the ankle and foot
T00-T07	Injuries involving multiple body regions
T08-T14	Injuries to unspecified parts of trunk, limb or body region
T15-T19	Effects of foreign body entering through natural orifice
T20-T32	Burns and corrosions
T33-T35	Frostbite
T36-T50	Poisoning by drugs, medicaments and biological substances
T51-T65	Toxic effects of substances chiefly nonmedicinal as to source
T66-T78	Other and unspecified effects of external causes
T79	Certain early complications of trauma
T80-T88	Complications of surgical and medical care, not elsewhere classified
T90-T98	Sequelae of injuries, of poisoning and of other consequences of external causes

The chapter uses the S-section for coding different types of injuries related to single body regions and the T-section to cover injuries to multiple or unspecified body regions as well as poisoning and certain other consequences of external causes.

Where multiple sites of injury are specified in the titles, the word "with" indicates involvement of both sites, and the word "and" indicates involvement of either or both sites.

The principle of multiple coding of injuries should be followed wherever possible. Combination categories for multiple injuries are provided for use when there is insufficient detail as to the nature of the individual conditions, or for primary tabulation purposes when it is more convenient to record a single code; otherwise, the component injuries should be coded separately. Reference should also be made to the morbidity coding rules and guidelines in Volume 2 or mortality coding rules and guidelines in Part 2a Instruction Manual (NCHS).

The blocks of the S-section as well as T00-T14 and T90-T98 contain injuries at the three-character level classified by type as follows:

Superficial injury including:

abrasion blister (nonthermal) contusion, including bruise and haematoma injury from superficial foreign body (splinter) without major open wound insect bite (nonvenomous)

Open wound including:

animal bite

cut

laceration

puncture wound:

- NOS
- with (penetrating) foreign body

Fracture including:

Fracture:

- closed:
 - comminuted
 - depressed
 - elevated
 - fissured
 - greenstick
 - impacted
 - linear
 - simple
 - march
 - slipped epiphysis
 - spiral
- dislocated
- displaced

with or without delayed healing

Fracture:

- open:
 - compound
 infected
 missile
 puncture
 with or without delayed healing

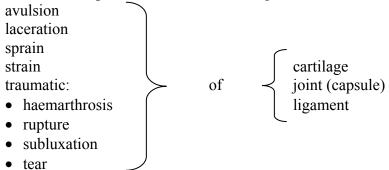
Excludes: fracture:

- pathological (M84.4)
 - with osteoporosis (M80.-)
- stress (M84.3)

malunion of fracture (M84.0)

nonunion of fracture [pseudoarthrosis] (M84.1)

Dislocation, sprain and strain including:



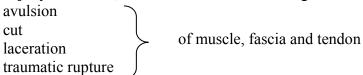
Injury to nerves and spinal cord including: complete or incomplete lesion of spinal cord lesion in continuity of nerves and spinal cord

traumatic:

- division of nerve
- haematomyelia
- paralysis (transient)
- paraplegia
- quadriplegia

Injury to blood vessels including: avulsion cut laceration traumatic: of blood vessels aneurysm or fistula (arteriovenous) arterial haematoma rupture


Injury to muscle, fascia and tendon including:



Crushing injury

Traumatic amputation

Injury to internal organs including:



Injuries to the head (S00-S09)

Includes:

injuries of:

- ear
- eye
- face [any part]
- gum
- jaw
- temporomandibular joint area
- oral cavity
- palate
- periocular area
- scalp
- tongue
- tooth

Excludes:

burns and corrosions (T20-T32)

effects of foreign body:

- in:
 - ear (T16)
 - larynx (T17.3)
 - mouth (T18.0)
 - nose (T17.0-T17.1)
 - pharynx (T17.2)
- on external eye (T15.-)

frostbite (T33-T35)

insect bite or sting, venomous (T63.4)

S00

Superficial injury of head

Excludes: cerebral contusion (diffuse) (S06.2)

• focal (S06.3)

injury of eye and orbit (S05.-)

S00.0 Superficial injury of scalp

S00.1 Contusion of eyelid and periocular area

Black eye

Excludes: contusion of eyeball and orbital tissues (S05.1)

S00.2	Other superficial injuries of eyelid and periocular area <i>Excludes:</i> superficial injury of conjunctiva and cornea (S05.0)
S00.3	Superficial injury of nose
S00.4	Superficial injury of ear
S00.5	Superficial injury of lip and oral cavity
S00.7	Multiple superficial injuries of head
S00.8	Superficial injury of other parts of head
S00.9	Superficial injury of head, part unspecified
S01	Open wound of head Excludes: decapitation (S18)
S01.0	Open wound of scalp Excludes: avulsion of scalp (S08.0)
S01.1	Open wound of eyelid and periocular area Open wound of eyelid and periocular area with or without involvement of lacrima passages
S01.2	Open wound of nose
S01.3	Open wound of ear
S01.4	Open wound of cheek and temporomandibular area
S01.5	Open wound of lip and oral cavity Excludes: tooth: • dislocation (S03.2) • fracture (S02.5)
S01.7	Multiple open wounds of head

S01.8 Open wound of other parts of head

S01.9 Open wound of head, part unspecified

Fracture of skull and facial bones

Note: For primary coding of fracture of skull and facial bones with associated intracranial injury, reference should be made to the morbidity coding rules and guidelines in Volume 2 or mortality coding rules and guidelines in Part 2a Instruction Manual (NCHS).

The following subdivisions are provided for optional use in a supplementary character position where it is not possible or not desired to use multiple coding to identify fracture and open wound; a fracture not indicated as closed or open should be classified as closed.

0 closed 1 open

S02.0 Fracture of vault of skull

Frontal bone Parietal bone

S02.1 Fracture of base of skull

Fossa:

- anterior
- middle
- posterior

Occiput

Orbital roof

Sinus:

- ethmoid
- frontal

Sphenoid

Temporal bone

Excludes: orbit NOS (S02.8)

orbital floor (S02.3)

S02.2 Fracture of nasal bones

S02.3 Fracture of orbital floor Excludes: orbit NOS (S02.8) orbital roof (S02.1) S02.4 Fracture of malar and maxillary bones Superior maxilla Upper jaw (bone) Zygoma **S02.5** Fracture of tooth Broken tooth **S02.6** Fracture of mandible Lower jaw (bone) S02.7 Multiple fractures involving skull and facial bones Fractures of other skull and facial bones **S02.8** Alveolus **Orbit NOS** Palate Excludes: orbital: • floor (S02.3) • roof (S02.1) S02.9 Fracture of skull and facial bones, part unspecified Dislocation, sprain and strain of joints and ligaments of head **S03** S03.0 Dislocation of jaw Jaw (cartilage)(meniscus) Mandible Temporomandibular (joint) S03.1 Dislocation of septal cartilage of nose S03.2 **Dislocation of tooth** S03.3 Dislocation of other and unspecified parts of head

S03.4 Sprain and strain of jaw Temporomandibular (joint)(ligament) **S03.5** Sprain and strain of joints and ligaments of other and unspecified parts of head Injury of cranial nerves **S04** S04.0 Injury of optic nerve and pathways Optic chiasm 2nd cranial nerve Visual cortex **S04.1** Injury of oculomotor nerve 3rd cranial nerve S04.2 Injury of trochlear nerve 4th cranial nerve S04.3 Injury of trigeminal nerve 5th cranial nerve S04.4 Injury of abducent nerve 6th cranial nerve **S04.5** Injury of facial nerve 7th cranial nerve **S04.6** Injury of acoustic nerve Auditory nerve 8th cranial nerve S04.7 Injury of accessory nerve 11th cranial nerve **S04.8** Injury of other cranial nerves Glossopharyngeal [9th] nerve Hypoglossal [12th] nerve Olfactory [1st] nerve Vagus [10th] nerve

Injury of unspecified cranial nerve

S04.9

S05	Injury of eye and orbit Excludes: injury of: oculomotor [3rd] nerve (S04.1) optic [2nd] nerve (S04.0) open wound of eyelid and periocular area (S01.1) orbital bone fracture (S02.1, S02.3, S02.8) superficial injury of eyelid (S00.1-S00.2)
S05.0	Injury of conjunctiva and corneal abrasion without mention of foreign bod Excludes: foreign body in: • conjunctival sac (T15.1) • cornea (T15.0)
S05.1	Contusion of eyeball and orbital tissues Traumatic hyphaema
	Excludes: black eye (S00.1) contusion of eyelid and periocular area (S00.1)
S05.2	Ocular laceration and rupture with prolapse or loss of intraocular tissue
S05.3	Ocular laceration without prolapse or loss of intraocular tissue Laceration of eye NOS
S05.4	Penetrating wound of orbit with or without foreign body Excludes: retained (old) foreign body following penetrating wound of orbit (H05.5)
S05.5	Penetrating wound of eyeball with foreign body Excludes: retained (old) intraocular foreign body (H44.6-H44.7)
S05.6	Penetrating wound of eyeball without foreign body Ocular penetration NOS
S05.7	Avulsion of eye Traumatic enucleation
S05.8	Other injuries of eye and orbit Lacrimal duct injury
S05.9	Injury of eye and orbit, unspecified Injury of eye NOS

S06 Intracranial injury

Note: For primary coding of intracranial injuries with associated fractures, reference should be made to the morbidity coding rules and guidelines in Volume 2 or mortality coding rules and guidelines in Part 2a Instruction Manual (NCHS).

The following subdivisions are provided for optional use in a supplementary character position where it is not possible or not desired to use multiple coding to identify intracranial injury and open wound:

0 without open intracranial wound1 with open intracranial wound

S06.0 Concussion

Commotio cerebri

S06.1 Traumatic cerebral oedema

S06.2 Diffuse brain injury

Cerebral:

- contusion NOS
- laceration NOS

Traumatic compression of brain NOS

S06.3 Focal brain injury

Focal:

- cerebral:
 - contusion
 - laceration
- traumatic intracerebral haemorrhage

S06.4 Epidural haemorrhage

Extradural haemorrhage (traumatic)

S06.5 Traumatic subdural haemorrhage

S06.6 Traumatic subarachnoid haemorrhage

S06.7 Intracranial injury with prolonged coma

S06.8	Other intracranial injuries Traumatic haemorrhage: • cerebellar • intracranial NOS
S06.9	Intracranial injury, unspecified Brain injury NOS
	Excludes: head injury NOS (S09.9)
S07	Crushing injury of head
S07.0	Crushing injury of face
S07.1	Crushing injury of skull
S07.8	Crushing injury of other parts of head
S07.9	Crushing injury of head, part unspecified
S08	Traumatic amputation of part of head
S08.0	Avulsion of scalp
S08.1	Traumatic amputation of ear
S08.8	Traumatic amputation of other parts of head
S08.9	Traumatic amputation of unspecified part of head <i>Excludes:</i> decapitation (S18)
S09	Other and unspecified injuries of head
S09.0	Injury of blood vessels of head, not elsewhere classified Excludes: injury of: • cerebral blood vessels (S06) • precerebral blood vessels (S15)
S09.1	Injury of muscle and tendon of head

S09.2 Traumatic rupture of ear drum

S09.7 Multiple injuries of head

Injuries classifiable to more than one of the categories S00-S09.2

S09.8 Other specified injuries of head

S09.9 Unspecified injury of head

Injury of:

- face NOS
- ear NOS
- nose NOS

Injuries to the neck (S10-S19)

Includes: injuries of:

- nape
- supraclavicular region
- throat

Excludes: burns and corrosions (T20-T32)

effects of foreign body in:

- larynx (T17.3)
- oesophagus (T18.1)
- pharynx (T17.2)
- trachea (T17.4)

fracture of spine NOS (T08)

frostbite (T33-T35)

injury of:

- spinal cord NOS (T09.3)
- trunk NOS (T09.-)

insect bite or sting, venomous (T63.4)

S10	Superficial injury of neck
S10.0	Contusion of throat Cervical oesophagus Larynx Pharynx Trachea
S10.1	Other and unspecified superficial injuries of throat
S10.7	Multiple superficial injuries of neck
S10.8	Superficial injury of other parts of neck
S10.9	Superficial injury of neck, part unspecified
S11	Open wound of neck Excludes: decapitation (S18)
S11.0	Open wound involving larynx and trachea Trachea: NOS cervical
	Excludes: thoracic trachea (S27.5)
S11.1	Open wound involving thyroid gland
S11.2	Open wound involving pharynx and cervical oesophagus <i>Excludes:</i> oesophagus NOS (S27.8)
S11.7	Multiple open wounds of neck
S11.8	Open wound of other parts of neck
S11.9	Open wound of neck, part unspecified

S12

Fracture of neck

Includes: cervical:

- neural arch
- spine
- spinous process
- transverse process
- vertebra
- vertebral arch

The following subdivisions are provided for optional use in a supplementary character position where it is not possible or not desired to use multiple coding to identify fracture and open wound; a fracture not indicated as closed or open should be classified as closed.

0 closed

1 open

S12.0 Fracture of first cervical vertebra

Atlas

S12.1 Fracture of second cervical vertebra

Axis

S12.2 Fracture of other specified cervical vertebra

Excludes: multiple fractures of cervical spine (S12.7)

S12.7 Multiple fractures of cervical spine

S12.8 Fracture of other parts of neck

Hyoid bone

Larynx

Thyroid cartilage

Trachea

S12.9 Fracture of neck, part unspecified

Fracture of cervical:

- spine NOS
- vertebra NOS

S13	Dislocation, sprain and strain of joints and ligaments at neck level Excludes: rupture or displacement (nontraumatic) of cervical intervertebral disc (M50)
S13.0	Traumatic rupture of cervical intervertebral disc
S13.1	Dislocation of cervical vertebra Cervical spine NOS
S13.2	Dislocation of other and unspecified parts of neck
S13.3	Multiple dislocations of neck
S13.4	Sprain and strain of cervical spine Anterior longitudinal (ligament), cervical Atlanto-axial (joints) Atlanto-occipital (joints) Whiplash injury
S13.5	Sprain and strain of thyroid region Cricoarytenoid (joint)(ligament) Cricothyroid (joint)(ligament) Thyroid cartilage
S13.6	Sprain and strain of joints and ligaments of other and unspecified parts of neck
S14	Injury of nerves and spinal cord at neck level
S14.0	Concussion and oedema of cervical spinal cord
S14.1	Other and unspecified injuries of cervical spinal cord Injury of cervical spinal cord NOS
S14.2	Injury of nerve root of cervical spine
S14.3	Injury of brachial plexus
S14.4	Injury of peripheral nerves of neck

S14.5	Injury of cervical sympathetic nerves
S14.6	Injury of other and unspecified nerves of neck
S15	Injury of blood vessels at neck level
S15.0	Injury of carotid artery Carotid artery (common) (external) (internal)
S15.1	Injury of vertebral artery
S15.2	Injury of external jugular vein
S15.3	Injury of internal jugular vein
S15.7	Injury of multiple blood vessels at neck level
S15.8	Injury of other blood vessels at neck level
S15.9	Injury of unspecified blood vessel at neck level
S16	Injury of muscle and tendon at neck level
S17	Crushing injury of neck
S17.0	Crushing injury of larynx and trachea
S17.8	Crushing injury of other parts of neck
S17.9	Crushing injury of neck, part unspecified
S18	Traumatic amputation at neck level Decapitation
S19	Other and unspecified injuries of neck
S19.7	Multiple injuries of neck Injuries classifiable to more than one of the categories S10-S18
S19.8	Other specified injuries of neck
S19.9	Unspecified injury of neck

Injuries to the thorax (S20-S29)

,	
Includes:	injuries of:breastchest (wall)interscapular area
Excludes:	burns and corrosions (T20-T32) effects of foreign body in: • bronchus (T17.5) • lung (T17.8) • oesophagus (T18.1) • trachea (T17.4) fracture of spine NOS (T08) frostbite (T33-T35) injuries of: • axilla • clavicle • scapular region • shoulder • spinal cord NOS (T09.3) • trunk NOS (T09) insect bite or sting, venomous (T63.4)
S20	Superficial injury of thorax
S20.0	Contusion of breast
S20.1	Other and unspecified superficial injuries of breast
S20.2	Contusion of thorax
S20.3	Other superficial injuries of front wall of thorax
S20.4	Other superficial injuries of back wall of thorax
S20.7	Multiple superficial injuries of thorax

Superficial injury of other and unspecified parts of thorax

Thoracic wall NOS

S20.8

S21	Open wound of thorax Excludes: traumatic: • haemopneumothorax (S27.2) • haemothorax (S27.1) • pneumothorax (S27.0)
S21.0	Open wound of breast
S21.1	Open wound of front wall of thorax
S21.2	Open wound of back wall of thorax
S21.7	Multiple open wounds of thoracic wall
S21.8	Open wound of other parts of thorax
S21.9	Open wound of thorax, part unspecified Thoracic wall NOS

S22

Fracture of rib(s), sternum and thoracic spine

Includes: thoracic:

- neural arch
- spinous process
- transverse process
- vertebra
- vertebral arch

The following subdivisions are provided for optional use in a supplementary character position where it is not possible or not desired to use multiple coding to identify fracture and open wound; a fracture not indicated as closed or open should be classified as closed.

0 closed1 open

Excludes: fracture of:

- clavicle (S42.0)
- scapula (S42.1)
- **S22.0** Fracture of thoracic vertebra Fracture of thoracic spine NOS
- **S22.1** Multiple fractures of thoracic spine
- **S22.2** Fracture of sternum
- **S22.3** Fracture of rib
- **S22.4** Multiple fractures of ribs
- S22.5 Flail chest
- **S22.8** Fracture of other parts of bony thorax
- S22.9 Fracture of bony thorax, part unspecified

S23	Dislocation, sprain and strain of joints and ligaments of thorax Excludes: dislocation, sprain and strain of sterno-clavicular joint (S43.2, S43.6) rupture or displacement (nontraumatic) of thoracic intervertebral disc (M51)
S23.0	Traumatic rupture of thoracic intervertebral disc
S23.1	Dislocation of thoracic vertebra Thoracic spine NOS
S23.2	Dislocation of other and unspecified parts of thorax
S23.3	Sprain and strain of thoracic spine
S23.4	Sprain and strain of ribs and sternum
S23.5	Sprain and strain of other and unspecified parts of thorax
S24	Injury of nerves and spinal cord at thorax level <i>Excludes:</i> injury of brachial plexus (S14.3)
S24.0	Concussion and oedema of thoracic spinal cord
S24.1	Other and unspecified injuries of thoracic spinal cord
S24.2	Injury of nerve root of thoracic spine
S24.3	Injury of peripheral nerves of thorax
S24.4	Injury of thoracic sympathetic nerves Cardiac plexus Oesophageal plexus Pulmonary plexus Stellate ganglion Thoracic sympathetic ganglion
S24.5	Injury of other nerves of thorax
S24.6	Injury of unspecified nerve of thorax

S25	Injury of blood vessels of thorax
S25.0	Injury of thoracic aorta Aorta NOS
S25.1	Injury of innominate or subclavian artery
S25.2	Injury of superior vena cava Vena cava NOS
S25.3	Injury of innominate or subclavian vein
S25.4	Injury of pulmonary blood vessels
S25.5	Injury of intercostal blood vessels
S25.7	Injury of multiple blood vessels of thorax
S25.8	Injury of other blood vessels of thorax Azygos vein Mammary artery or vein
S25.9	Injury of unspecified blood vessel of thorax
S26	Injury of heart Includes: contusion laceration puncture traumatic rupture of heart
	The following subdivisions are provided for optional use in a supplementary character position where it is not possible or not desired to use multiple coding:
	0 without open wound into thoracic cavity1 with open wound into thoracic cavity
S26.0	Injury of heart with haemopericardium
S26.8	Other injuries of heart
S26.9	Injury of heart, unspecified

S27	The following subdivisions are provided for optional use in a supplementary character position where it is not possible or not desired to use multiple coding:
	0 without open wound into thoracic cavity1 with open wound into thoracic cavity
	 Excludes: injury of: cervical oesophagus (S10-S19) trachea (cervical) (S10-S19)
S27.0	Traumatic pneumothorax
S27.1	Traumatic haemothorax
S27.2	Traumatic haemopneumothorax
S27.3	Other injuries of lung
S27.4	Injury of bronchus
S27.5	Injury of thoracic trachea
S27.6	Injury of pleura
S27.7	Multiple injuries of intrathoracic organs
S27.8	Injury of other specified intrathoracic organs Diaphragm Lymphatic thoracic duct Oesophagus (thoracic part) Thymus gland
S27.9	Injury of unspecified intrathoracic organ
S28	Crushing injury of thorax and traumatic amputation of part of thorax
S28.0	Crushed chest Excludes: flail chest (S22.5)
S28.1	Traumatic amputation of part of thorax Excludes: transection of thorax (T05.8)

S29 Other and unspecified injuries of thorax

S29.0 Injury of muscle and tendon at thorax level

S29.7 Multiple injuries of thorax

Injuries classifiable to more than one of the categories S20-S29.0

S29.8 Other specified injuries of thorax

S29.9 Unspecified injury of thorax

Injuries to the abdomen, lower back, lumbar spine and pelvis (S30-S39)

Includes: abdominal wall

anus buttock

external genitalia

flank groin

Excludes: burns and corrosions (T20-T32)

effects of foreign body in:

- anus and rectum (T18.5)
- genitourinary tract (T19.-)
- stomach, small intestine and colon (T18.2-T18.4)

fracture of spine NOS (T08)

frostbite (T33-T35)

injuries of:

- back NOS (T09.-)
- spinal cord NOS (T09.3)
- trunk NOS (T09.-)

insect bite or sting, venomous (T63.4)

Superficial injury of abdomen, lower back and pelvis **S30** Excludes: superficial injury of hip (S70.-) S30.0 Contusion of lower back and pelvis **Buttock** S30.1 Contusion of abdominal wall Flank Groin S30.2 Contusion of external genital organs Labium (majus)(minus) Penis Perineum Scrotum **Testis** Vagina Vulva S30.7 Multiple superficial injuries of abdomen, lower back and pelvis **S30.8** Other superficial injuries of abdomen, lower back and pelvis S30.9 Superficial injury of abdomen, lower back and pelvis, part unspecified Open wound of abdomen, lower back and pelvis **S31** Excludes: open wound of hip (S71.0) traumatic amputation of part of abdomen, lower back and pelvis (S38.2-S38.3) S31.0 Open wound of lower back and pelvis **Buttock** S31.1 Open wound of abdominal wall Flank Groin S31.2 Open wound of penis S31.3 Open wound of scrotum and testes

S31.4	Open wound of vagina and vulva
S31.5	Open wound of other and unspecified external genital organs Excludes: traumatic amputation of external genital organs (S38.2)
S31.7	Multiple open wounds of abdomen, lower back and pelvis
S31.8	Open wound of other and unspecified parts of abdomen
S32	Fracture of lumbar spine and pelvis Includes: lumbosacral: • neural arch • spinous process • transverse process • vertebra • vertebral arch The following subdivisions are provided for optional use in a supplementary character position where it is not possible or not desired to use multiple coding to identify fracture and open wound; a fracture not indicated as closed or open should be classified as closed. O closed 1 open Excludes: fracture of hip NOS (S72.0)
S32.0	Fracture of lumbar vertebra Fracture of lumbar spine
S32.1	Fracture of sacrum
S32.2	Fracture of coccyx
S32.3	Fracture of ilium
S32.4	Fracture of acetabulum

S32.5

Fracture of pubis

S32.7	Multiple fractures of lumbar spine and pelvis
S32.8	 Fracture of other and unspecified parts of lumbar spine and pelvis Fracture of: ischium lumbosacral spine NOS pelvis NOS
S33	Dislocation, sprain and strain of joints and ligaments of lumbar spine and
	Excludes: dislocation, sprain and strain of joint and ligaments of hip (S73) obstetric damage to pelvic joints and ligaments (O71.6) rupture or displacement (nontraumatic) of lumbar intervertebral disc (M51)
S33.0	Traumatic rupture of lumbar intervertebral disc
S33.1	Dislocation of lumbar vertebra Dislocation of lumbar spine NOS
S33.2	Dislocation of sacroiliac and sacrococcygeal joint
S33.3	Dislocation of other and unspecified parts of lumbar spine and pelvis
S33.4	Traumatic rupture of symphysis pubis
S33.5	Sprain and strain of lumbar spine
S33.6	Sprain and strain of sacroiliac joint
S33.7	Sprain and strain of other and unspecified parts of lumbar spine and pelvis
S34	Injury of nerves and lumbar spinal cord at abdomen, lower back and pelvis level
S34.0	Concussion and oedema of lumbar spinal cord
S34.1	Other injury of lumbar spinal cord
S34.2	Injury of nerve root of lumbar and sacral spine

S34.3	Injury of cauda equina
S34.4	Injury of lumbosacral plexus
S34.5	Injury of lumbar, sacral and pelvic sympathetic nerves Coeliac ganglion or plexus Hypogastric plexus Mesenteric plexus (inferior)(superior) Splanchnic nerve
S34.6	Injury of peripheral nerve(s) of abdomen, lower back and pelvis
S34.8	Injury of other and unspecified nerves at abdomen, lower back and pelvis level
S35	Injury of blood vessels at abdomen, lower back and pelvis level
S35.0	Injury of abdominal aorta Excludes: aorta NOS (S25.0)
S35.1	Injury of inferior vena cava Hepatic vein
	Excludes: vena cava NOS (S25.2)
S35.2	Injury of coeliac or mesenteric artery Gastric artery Gastroduodenal artery Hepatic artery Mesenteric artery (inferior)(superior) Splenic artery
S35.3	Injury of portal or splenic vein Mesenteric vein (inferior)(superior)
S35.4	Injury of renal blood vessels Renal artery or vein

S35.5	Injury of iliac blood vessels Hypogastric artery or vein Iliac artery or vein Uterine artery or vein
S35.7	Injury of multiple blood vessels at abdomen, lower back and pelvis level
S35.8	Injury of other blood vessels at abdomen, lower back and pelvis level Ovarian artery or vein
S35.9	Injury of unspecified blood vessel at abdomen, lower back and pelvis level
S36	Injury of intra-abdominal organs The following subdivisions are provided for optional use in a supplementary character position where it is not possible or not desired to use multiple coding:
	0 without open wound into cavity1 with open wound into cavity
S36.0	Injury of spleen
S36.1	Injury of liver or gallbladder Bile duct
S36.2	Injury of pancreas
S36.3	Injury of stomach
S36.4	Injury of small intestine
S36.5	Injury of colon
S36.6	Injury of rectum
S36.7	Injury of multiple intra-abdominal organs
S36.8	Injury of other intra-abdominal organs Peritoneum Retroperitoneum
S36.9	Injury of unspecified intra-abdominal organ

S 37	The following subdivisions are provided for optional use in a supplementary character position where it is not possible or not desired to use multiple coding:
	0 without open wound into cavity1 with open wound into cavity
	Excludes: peritoneum and retroperitoneum (S36.8)
S37.0	Injury of kidney
S37.1	Injury of ureter
S37.2	Injury of bladder
S37.3	Injury of urethra
S37.4	Injury of ovary
S37.5	Injury of fallopian tube
S37.6	Injury of uterus
S37.7	Injury of multiple pelvic organs
S37.8	Injury of other pelvic organs Adrenal gland Prostate Seminal vesicle Vas deferens
S37.9	Injury of unspecified pelvic organ
S38	Crushing injury and traumatic amputation of part of abdomen, lower back and pelvis
S38.0	Crushing injury of external genital organs
S38.1	Crushing injury of other and unspecified parts of abdomen, lower back and pelvis

S38.2 Traumatic amputation of external genital organs

Labium (majus)(minus)

Penis Scrotum Testis Vulva

S38.3 Traumatic amputation of other and unspecified parts of abdomen, lower

back and pelvis

Excludes: transection of abdomen (T05.8)

Other and unspecified injuries of abdomen, lower back and pelvis

S39.0 Injury of muscle and tendon of abdomen, lower back and pelvis

S39.6 Injury of intra-abdominal organ(s) with pelvic organ(s)

S39.7 Other multiple injuries of abdomen, lower back and pelvis

Injuries classifiable to more than one of the categories S30-S39.6

Excludes: injuries in S36.- with injuries in S37.- (S39.6)

S39.8 Other specified injuries of abdomen, lower back and pelvis

S39.9 Unspecified injury of abdomen, lower back and pelvis

Injuries to the shoulder and upper arm (\$40-\$49)

Includes: injuries of:

- axilla
- scapular region

Excludes: bilateral involvement of shoulder and upper arm (T00-T07)

burns and corrosions (T20-T32)

frostbite (T33-T35)

injuries of:

• arm, level unspecified (T10-T11)

• elbow (S50-S59)

insect bite or sting, venomous (T63.4)

S40	Superficial injury of shoulder and upper arm
S40.0	Contusion of shoulder and upper arm
S40.7	Multiple superficial injuries of shoulder and upper arm
S40.8	Other superficial injuries of shoulder and upper arm
S40.9	Superficial injury of shoulder and upper arm, unspecified
S41	Open wound of shoulder and upper arm Excludes: traumatic amputation of shoulder and upper arm (S48)
S41.0	Open wound of shoulder
S41.1	Open wound of upper arm
S41.7	Multiple open wounds of shoulder and upper arm
S41.8	Open wound of other and unspecified parts of shoulder girdle
S42	Fracture of shoulder and upper arm The following subdivisions are provided for optional use in a supplementary character position where it is not possible or not desired to use multiple coding to identify fracture and open wound; a fracture not indicated as closed or open should be classified as closed.
	0 closed 1 open
S42.0	Fracture of clavicle Clavicle: • acromial end • shaft Collar bone
S42.1	Fracture of scapula Acromial process

Acromion (process)

Scapula (body)(glenoid cavity)(neck)
Shoulder blade

S42.2	Fracture of upper end of humerus Anatomical neck Great tuberosity Proximal end Surgical neck Upper epiphysis
S42.3	Fracture of shaft of humerus Humerus NOS Upper arm NOS
S42.4	Fracture of lower end of humerus Articular process Distal end External condyle Intercondylar Internal epicondyle Lower epiphysis Supracondylar Excludes: fracture of elbow NOS (S52.0)
S42.7	Multiple fractures of clavicle, scapula and humerus
S42.8	Fracture of other parts of shoulder and upper arm
S42.9	Fracture of shoulder girdle, part unspecified Fracture of shoulder NOS
S43	Dislocation, sprain and strain of joints and ligaments of shoulder girdle
S43.0	Dislocation of shoulder joint Glenohumeral joint
S43.1	Dislocation of acromioclavicular joint
S43.2	Dislocation of sternoclavicular joint
S43.3	Dislocation of other and unspecified parts of shoulder girdle Dislocation of shoulder girdle NOS

S43.4	Sprain and strain of shoulder joint Coracohumeral (ligament) Rotator cuff capsule
S43.5	Sprain and strain of acromioclavicular joint Acromioclavicular ligament
S43.6	Sprain and strain of sternoclavicular joint
S43.7	Sprain and strain of other and unspecified parts of shoulder girdle Sprain and strain of shoulder girdle NOS
S44	Injury of nerves at shoulder and upper arm level <i>Excludes:</i> injury of brachial plexus (S14.3)
S44.0	Injury of ulnar nerve at upper arm level Excludes: ulnar nerve NOS (S54.0)
S44.1	Injury of median nerve at upper arm level Excludes: median nerve NOS (S54.1)
S44.2	Injury of radial nerve at upper arm level Excludes: radial nerve NOS (S54.2)
S44.3	Injury of axillary nerve
S44.4	Injury of musculocutaneous nerve
S44.5	Injury of cutaneous sensory nerve at shoulder and upper arm level
S44.7	Injury of multiple nerves at shoulder and upper arm level
S44.8	Injury of other nerves at shoulder and upper arm level
S44.9	Injury of unspecified nerve at shoulder and upper arm level

S45	Injury of blood vessels at shoulder and upper arm level Excludes: injury of subclavian: • artery (S25.1) • vein (S25.3)
S45.0	Injury of axillary artery
S45.1	Injury of brachial artery
S45.2	Injury of axillary or brachial vein
S45.3	Injury of superficial vein at shoulder and upper arm level
S45.7	Injury of multiple blood vessels at shoulder and upper arm level
S45.8	Injury of other blood vessels at shoulder and upper arm level
S45.9	Injury of unspecified blood vessel at shoulder and upper arm level
S46	Injury of muscle and tendon at shoulder and upper arm level <i>Excludes:</i> injury of muscle and tendon at or below elbow (S56)
S46.0	Injury of tendon of the rotator cuff of shoulder
S46.1	Injury of muscle and tendon of long head of biceps
S46.2	Injury of muscle and tendon of other parts of biceps
S46.3	Injury of muscle and tendon of triceps
S46.7	Injury of multiple muscles and tendons at shoulder and upper arm level
S46.8	Injury of other muscles and tendons at shoulder and upper arm level
S46.9	Injury of unspecified muscle and tendon at shoulder and upper arm level
S47	Crushing injury of shoulder and upper arm Excludes: crushing injury of elbow (S57.0)

S48	Traumatic amputation of shoulder and upper arm Excludes: traumatic amputation: • at elbow level (S58.0) • of arm, level unspecified (T11.6)
S48.0	Traumatic amputation at shoulder joint
S48.1	Traumatic amputation at level between shoulder and elbow
S48.9	Traumatic amputation of shoulder and upper arm, level unspecified
S49	Other and unspecified injuries of shoulder and upper arm
S49.7	Multiple injuries of shoulder and upper arm Injuries classifiable to more than one of the categories S40-S48
S49.8	Other specified injuries of shoulder and upper arm
S49.9	Unspecified injury of shoulder and upper arm
Injuries to t (S50-S59)	he elbow and forearm
Excludes:	bilateral involvement of elbow and forearm (T00-T07) burns and corrosions (T20-T32) frostbite (T33-T35) injuries of: • arm, level unspecified (T10-T11) • wrist and hand (S60-S69) insect bite or sting, venomous (T63.4)
S50	Superficial injury of forearm Excludes: superficial injury of wrist and hand (S60)
S50.0	Contusion of elbow
S50.1	Contusion of other and unspecified parts of forearm
S50.7	Multiple superficial injuries of forearm

S50.8 Other superficial injuries of forearm

S50.9 Superficial injury of forearm, unspecified

Superficial injury of elbow NOS

S51 Open wound of forearm

Excludes: open wound of wrist and hand (S61.-)

traumatic amputation of forearm (S58.-)

S51.0 Open wound of elbow

S51.7 Multiple open wounds of forearm

S51.8 Open wound of other parts of forearm

S51.9 Open wound of forearm, part unspecified

S52 Fracture of forearm

The following subdivisions are provided for optional use in a supplementary character position where it is not possible or not desired to use multiple coding to identify fracture and open wound; a fracture not indicated as closed or open should be classified as closed.

0 closed 1 open

Excludes: fracture at wrist and hand level (S62.-)

S52.0 Fracture of upper end of ulna

Coronoid process

Elbow NOS

Monteggia's fracture-dislocation

Olecranon process

Proximal end

S52.1 Fracture of upper end of radius

Head

Neck

Proximal end

S52.2	Fracture of shaft of ulna
S52.3	Fracture of shaft of radius
S52.4	Fracture of shafts of both ulna and radius
S52.5	Fracture of lower end of radius Colles' fracture Smith's fracture
S52.6	Fracture of lower end of both ulna and radius
S52.7	Multiple fractures of forearm Excludes: fractures of both ulna and radius: • lower end (S52.6) • shafts (S52.4)
S52.8	Fracture of other parts of forearm Lower end of ulna Head of ulna
S52.9	Fracture of forearm, part unspecified
S53	Dislocation, sprain and strain of joints and ligaments of elbow
S53.0	Dislocation of radial head Radiohumeral joint
	Excludes: Monteggia's fracture-dislocation (S52.0)
S53.1	Dislocation of elbow, unspecified Ulnohumeral joint
	Excludes: dislocation of radial head alone (S53.0)
S53.2	Traumatic rupture of radial collateral ligament
S53.3	Traumatic rupture of ulnar collateral ligament
S53.4	Sprain and strain of elbow

S54	Injury of nerves at forearm level Excludes: injury of nerves at wrist and hand level (S64)
S54.0	Injury of ulnar nerve at forearm level Ulnar nerve NOS
S54.1	Injury of median nerve at forearm level Median nerve NOS
S54.2	Injury of radial nerve at forearm level Radial nerve NOS
S54.3	Injury of cutaneous sensory nerve at forearm level
S54.7	Injury of multiple nerves at forearm level
S54.8	Injury of other nerves at forearm level
S54.9	Injury of unspecified nerve at forearm level
S55	Injury of blood vessels at forearm level Excludes: injury of: • blood vessels at wrist and hand level (S65) • brachial vessels (S45.1-S45.2)
S55.0	Injury of ulnar artery at forearm level
S55.1	Injury of radial artery at forearm level
S55.2	Injury of vein at forearm level
S55.7	Injury of multiple blood vessels at forearm level
S55.8	Injury of other blood vessels at forearm level
S55.9	Injury of unspecified blood vessel at forearm level

S56	Injury of muscle and tendon at forearm level <i>Excludes:</i> injury of muscle and tendon at or below wrist (S66)
S56.0	Injury of flexor muscle and tendon of thumb at forearm level
S56.1	Injury of long flexor muscle and tendon of other finger(s) at forearm level
S56.2	Injury of other flexor muscle and tendon at forearm level
S56.3	Injury of extensor or abductor muscles and tendons of thumb at forearm level
S56.4	Injury of extensor muscle and tendon of other finger(s) at forearm level
S56.5	Injury of other extensor muscle and tendon at forearm level
S56.7	Injury of multiple muscles and tendons at forearm level
S56.8	Injury of other and unspecified muscles and tendons at forearm level
S57	Crushing injury of forearm Excludes: crushing injury of wrist and hand (S67)
S57.0	Crushing injury of elbow
S57.8	Crushing injury of other parts of forearm
S57.9	Crushing injury of forearm, part unspecified
S58	Traumatic amputation of forearm Excludes: traumatic amputation of wrist and hand (S68)
S58.0	Traumatic amputation at elbow level
S58.1	Traumatic amputation at level between elbow and wrist
S58.9	Traumatic amputation of forearm, level unspecified

Other and unspecified injuries of forearm **S59** Excludes: other and unspecified injuries of wrist and hand (S69.-) S59.7 Multiple injuries of forearm Injuries classifiable to more than one of the categories S50-S58 **S59.8** Other specified injuries of forearm **S59.9** Unspecified injury of forearm Injuries to the wrist and hand (S60-S69)Excludes: bilateral involvement of wrist and hand (T00-T07) burns and corrosions (T20-T32) frostbite (T33-T35) injuries of arm, level unspecified (T10-T11) insect bite or sting, venomous (T63.4) Superficial injury of wrist and hand **S60 S60.0** Contusion of finger(s) without damage to nail Contusion of finger(s) NOS Excludes: contusion involving nail (matrix) (S60.1) S60.1 Contusion of finger(s) with damage to nail

Contusion of other parts of wrist and hand

Multiple superficial injuries of wrist and hand

Other superficial injuries of wrist and hand

S60.9 Superficial injury of wrist and hand, unspecified

S60.2

S60.7

S60.8

S61 Open wound of wrist and hand

Excludes: traumatic amputation of wrist and hand (S68.-)

S61.0 Open wound of finger(s) without damage to nail

Open wound of finger(s) NOS

Excludes: open wound involving nail (matrix) (S61.1)

S61.1 Open wound of finger(s) with damage to nail

S61.7 Multiple open wounds of wrist and hand

S61.8 Open wound of other parts of wrist and hand

S61.9 Open wound of wrist and hand part, part unspecified

S62 Fracture at wrist and hand level

The following subdivisions are provided for optional use in a supplementary character position where it is not possible or not desired to use multiple coding to identify fracture and open wound; a fracture not indicated as closed or open should be classified as closed.

0 closed 1 open

Excludes: fracture of distal parts of ulna and radius (S52.-)

S62.0 Fracture of navicular [scaphoid] bone of hand

S62.1 Fracture of other carpal bone(s)

Capitate [os magnum]
Hamate [unciform]
Lunate [semilunar]

Pisiform

Trapezium [greater multangular]
Trapezoid [lesser multangular]
Triquetrum [cuneiform of carpus]

S62.2 Fracture of first metacarpal bone

Bennett's fracture

S62.3	Fracture of other metacarpal bone
S62.4	Multiple fractures of metacarpal bones
S62.5	Fracture of thumb
S62.6	Fracture of other finger
S62.7	Multiple fractures of fingers
S62.8	Fracture of other and unspecified parts of wrist and hand
S63	Dislocation, sprain and strain of joints and ligaments at wrist and hand level
S63.0	Dislocation of wrist Carpal (bone) Carpometacarpal (joint) Metacarpal (bone), proximal end Midcarpal (joint) Radiocarpal (joint) Radioulnar (joint), distal Radius, distal end Ulna, distal end
S63.1	Dislocation of finger Interphalangeal (joint), hand Metacarpal (bone), distal end Metacarpophalangeal (joint) Phalanx, hand Thumb
S63.2	Multiple dislocations of fingers
S63.3	Traumatic rupture of ligament of wrist and carpus Collateral, wrist Radiocarpal (ligament) Ulnocarpal (palmar)

S63.4	Traumatic rupture of ligament of finger at metacarpophalangeal and interphalangeal joint(s) Collateral Palmar Volar plate
S63.5	Sprain and strain of wrist Carpal (joint) Radiocarpal (joint) (ligament)
S63.6	Sprain and strain of finger(s) Interphalangeal (joint), hand Metacarpophalangeal (joint) Phalanx, hand Thumb
S63.7	Sprain and strain of other and unspecified parts of hand
S64	Injury of nerves at wrist and hand level
S64.0	Injury of ulnar nerve at wrist and hand level
S64.1	Injury of median nerve at wrist and hand level
S64.2	Injury of radial nerve at wrist and hand level
S64.3	Injury of digital nerve of thumb
S64.4	Injury of digital nerve of other finger
S64.7	Injury of multiple nerves at wrist and hand level
S64.8	Injury of other nerves at wrist and hand level
S64.9	Injury of unspecified nerve at wrist and hand level

S65	Injury of blood vessels at wrist and hand level
S65.0	Injury of ulnar artery at wrist and hand level
S65.1	Injury of radial artery at wrist and hand level
S65.2	Injury of superficial palmar arch
S65.3	Injury of deep palmar arch
S65.4	Injury of blood vessel(s) of thumb
S65.5	Injury of blood vessel(s) of other finger
S65.7	Injury of multiple blood vessels at wrist and hand level
S65.8	Injury of other blood vessels at wrist and hand level
S65.9	Injury of unspecified blood vessel at wrist and hand level
S66	Injury of muscle and tendon at wrist and hand level
S66.0	Injury of long flexor muscle and tendon of thumb at wrist and hand level
S66.1	Injury of flexor muscle and tendon of other finger at wrist and hand level
S66.2	Injury of extensor muscle and tendon of thumb at wrist and hand level
S66.3	Injury of extensor muscle and tendon of other finger at wrist and hand level
S66.4	Injury of intrinsic muscle and tendon of thumb at wrist and hand level
S66.5	Injury of intrinsic muscle and tendon of other finger at wrist and hand level
S66.6	Injury of multiple flexor muscles and tendons at wrist and hand level
S66.7	Injury of multiple extensor muscles and tendons at wrist and hand level
S66.8	Injury of other muscles and tendons at wrist and hand level
S66.9	Injury of unspecified muscle and tendon at wrist and hand level

S67	Crushing injury of wrist and hand
S67.0	Crushing injury of thumb and other finger(s)
S67.8	Crushing injury of other and unspecified parts of wrist and hand
S68	Traumatic amputation of wrist and hand
S68.0	Traumatic amputation of thumb (complete)(partial)
S68.1	Traumatic amputation of other single finger (complete)(partial)
S68.2	Traumatic amputation of two or more fingers alone (complete)(partial)
S68.3	Combined traumatic amputation of (part of) finger(s) with other parts of wrist and hand
S68.4	Traumatic amputation of hand at wrist level
S68.8	Traumatic amputation of other parts of wrist and hand
S68.9	Traumatic amputation of wrist and hand, level unspecified
S69	Other and unspecified injuries of wrist and hand
S69.7	Multiple injuries of wrist and hand Injuries classifiable to more than one of the categories S60-S68
S69.8	Other specified injuries of wrist and hand
S69.9	Unspecified injury of wrist and hand

Injuries to the hip and thigh (S70-S79)

S71.7

S71.8

Excludes: bilateral involvement of hip and thigh (T00-T07)

burns and corrosions (T20-T32)

frostbite (T33-T35)

injuries of leg, level unspecified (T12-T13) insect bite or sting, venomous (T63.4)

	insect one of sting, venomous (103.1)
S70	Superficial injury of hip and thigh
S70.0	Contusion of hip
S70.1	Contusion of thigh
S70.7	Multiple superficial injuries of hip and thigh
S70.8	Other superficial injuries of hip and thigh
S70.9	Superficial injury of hip and thigh, unspecified
S71	Open wound of hip and thigh Excludes: traumatic amputation of hip and thigh (S78)
S71.0	Open wound of hip
S71.1	Open wound of thigh

Multiple open wounds of hip and thigh

Open wound of other and unspecified parts of pelvic girdle

Fracture of femur **S72** The following subdivisions are provided for optional use in a supplementary character position where it is not possible or not desired to use multiple coding to identify fracture and open wound; a fracture not indicated as closed or open should be classified as closed. 0 closed 1 open S72.0 Fracture of neck of femur Fracture of hip NOS S72.1 Pertrochanteric fracture Intertrochanteric fracture Trochanteric fracture S72.2 **Subtrochanteric fracture** S72.3 Fracture of shaft of femur S72.4 Fracture of lower end of femur S72.7 Multiple fractures of femur S72.8 Fractures of other parts of femur S72.9 Fracture of femur, part unspecified Dislocation, sprain and strain of joint and ligaments of hip **S73** S73.0 Dislocation of hip S73.1 Sprain and strain of hip

S74	Injury of nerves at hip and thigh level
S74.0	Injury of sciatic nerve at hip and thigh level
S74.1	Injury of femoral nerve at hip and thigh level
S74.2	Injury of cutaneous sensory nerve at hip and thigh level
S74.7	Injury of multiple nerves at hip and thigh level
S74.8	Injury of other nerves at hip and thigh level
S74.9	Injury of unspecified nerve at hip and thigh level
S75	Injury of blood vessels at hip and thigh level Excludes: popliteal artery (S85.0)
S75.0	Injury of femoral artery
S75.1	Injury of femoral vein at hip and thigh level
S75.2	Injury of greater saphenous vein at hip and thigh level <i>Excludes:</i> greater saphenous vein NOS (S85.3)
S75.7	Injury of multiple blood vessels at hip and thigh level
S75.8	Injury of other blood vessels at hip and thigh level
S75.9	Injury of unspecified blood vessel at hip and thigh level
S76	Injury of muscle and tendon at hip and thigh level
S76.0	Injury of muscle and tendon of hip
S76.1	Injury of quadriceps muscle and tendon Patellar ligament (tendon)
S76.2	Injury of adductor muscle and tendon of thigh

S76.3	Injury of muscle and tendon of the posterior muscle group at thigh level
S76.4	Injury of other and unspecified muscles and tendons at thigh level
S76.7	Injury of multiple muscles and tendons at hip and thigh level
S77	Crushing injury of hip and thigh
S77.0	Crushing injury of hip
S77.1	Crushing injury of thigh
S77.2	Crushing injury of hip with thigh
S78	Traumatic amputation of hip and thigh <i>Excludes:</i> traumatic amputation of lower limb, level unspecified (T13.6)
S78.0	Traumatic amputation at hip joint
S78.1	Traumatic amputation at level between hip and knee
S78.9	Traumatic amputation of hip and thigh, level unspecified
S79	Other and specified injuries of hip and thigh
S79.7	Multiple injuries of hip and thigh Injuries classifiable to more than one of the categories S70-S78
S79.8	Other specified injuries of hip and thigh
S79.9	Unspecified injury of hip and thigh

Injuries to the knee and lower leg (S80-S89)

Includes: fracture of ankle and malleolus

Excludes: bilateral involvement of knee and lower leg (T00-T07)

burns and corrosions (T20-T32)

frostbite (T33-T35)

injuries of:

• ankle and foot, except fracture of ankle and malleolus (S90-S99)

• leg, level unspecified (T12-T13) insect bite or sting, venomous (T63.4)

Superficial injury of lower leg

Excludes: superficial injury of ankle and foot (S90.-)

S80.0 Contusion of knee

S80.1 Contusion of other and unspecified parts of lower leg

S80.7 Multiple superficial injuries of lower leg

S80.8 Other superficial injuries of lower leg

S80.9 Superficial injury of lower leg, unspecified

S81 Open wound of lower leg

Excludes: open wound of ankle and foot (S91.-)

traumatic amputation of lower leg (S88.-)

S81.0 Open wound of knee

S81.7 Multiple open wounds of lower leg

S81.8 Open wound of other parts of lower leg

S81.9 Open wound of lower leg, part unspecified

S82

Fracture of lower leg, including ankle

Includes: malleolus

The following subdivisions are provided for optional use in a supplementary character position where it is not possible or not desired to use multiple coding to identify fracture and open wound; a fracture not indicated as closed or open should be classified as closed.

0 closed 1 open

Excludes: fracture of foot, except ankle (S92.-)

S82.0 Fracture of patella

Knee cap

S82.1 Fracture of upper end of tibia

Tibial:

- condyles
- head
- proximal end
- tuberosity

with or without mention of fracture of

fibula

S82.2 Fracture of shaft of tibia

With or without mention of fracture of fibula

S82.3 Fracture of lower end of tibia

With or without mention of fracture of fibula

Excludes: medial malleolus (S82.5)

S82.4 Fracture of fibula alone

Excludes: lateral malleolus (S82.6)

S82.5 Fracture of medial malleolus

Tibia involving:

- ankle
- malleolus

S82.6 Fracture of lateral malleolus

Fibula involving:

- ankle
- malleolus

S82.7 Multiple fractures of lower leg

Excludes: fractures of both tibia and fibula:

- lower end (S82.3)
- shafts (S82.2)
- upper end (S82.1)

S82.8 Fractures of other parts of lower leg

Fracture (of):

- ankle NOS
- bimalleolar
- trimalleolar

S82.9 Fracture of lower leg, part unspecified

Dislocation, sprain and strain of joints and ligaments of knee

Excludes: derangement of:

- knee, internal (M23.-)
 - patella (M22.0-M22.3)

dislocation of knee:

- old (M24.3)
- pathological (M24.3)
- recurrent (M24.4)

S83.0 Dislocation of patella

S83

S83.1 Dislocation of knee

Tibiofibular (joint)

S83.2 Tear of meniscus, current

Bucket-handle tear (of):

- NOS
- lateral meniscus
- medial meniscus

Excludes: old bucket-handle tear (M23.2)

S83.3	Tear of articular cartilage of knee, current
S83.4	Sprain and strain involving (fibular)(tibial) collateral ligament of knee
S83.5	Sprain and strain involving (anterior)(posterior) cruciate ligament of knee
S83.6	Sprain and strain of other and unspecified parts of knee Tibiofibular joint and ligament, superior
	Excludes: sprain of patellar ligament (S76.1)
S83.7	Injury to multiple structures of knee Injury to (lateral)(medial) meniscus in combination with (collateral)(cruciate) ligaments
S84	Injury of nerves at lower leg level <i>Excludes:</i> injury of nerves at ankle and foot level (S94)
S84.0	Injury of tibial nerve at lower leg level
S84.1	Injury of peroneal nerve at lower leg level
S84.2	Injury of cutaneous sensory nerve at lower leg level
S84.7	Injury of multiple nerves at lower leg level
S84.8	Injury of other nerves at lower leg level
S84.9	Injury of unspecified nerve at lower leg level
S85	Injury of blood vessels at lower leg level <i>Excludes:</i> injury of blood vessels at ankle and foot level (S95)
S85.0	Injury of popliteal artery
S85.1	Injury of (anterior)(posterior) tibial artery
S85.2	Injury of peroneal artery

S85.3	Injury of greater saphenous vein at lower leg level Greater saphenous vein NOS
S85.4	Injury of lesser saphenous vein at lower leg level
S85.5	Injury of popliteal vein
S85.7	Injury of multiple blood vessels at lower leg level
S85.8	Injury of other blood vessels at lower leg level
S85.9	Injury of unspecified blood vessel at lower leg level
S86	Injury of muscle and tendon at lower leg level Excludes: injury of: • muscle and tendon at or below ankle (S96) • patellar ligament (S76.1)
S86.0	Injury of Achilles tendon
S86.1	Injury of other muscle(s) and tendon(s) of posterior muscle group at lower leg level
S86.2	Injury of muscle(s) and tendon(s) of anterior muscle group at lower leg level
S86.3	Injury of muscle(s) and tendon(s) of peroneal muscle group at lower leg level
S86.7	Injury of multiple muscles and tendons at lower leg level
S86.8	Injury of other muscles and tendons at lower leg level
S86.9	Injury of unspecified muscle and tendon at lower leg level
S87	Crushing injury of lower leg Excludes: crushing injury of ankle and foot (S97)
S87.0	Crushing injury of knee
S87.8	Crushing injury of other and unspecified parts of lower leg

Contusion of toe(s) NOS

Traumatic amputation of lower leg **S88** Excludes: traumatic amputation of: • ankle and foot (S98.-) • leg, level unspecified (T13.6) **S88.0** Traumatic amputation at knee level **S88.1** Traumatic amputation at level between knee and ankle **S88.9** Traumatic amputation of lower leg, level unspecified **S89** Other and unspecified injuries of lower leg other and unspecified injuries of ankle and foot (S99.-) Excludes: S89.7 Multiple injuries of lower leg Injuries classifiable to more than one of the categories S80-S88 **S89.8** Other specified injuries of lower leg **S89.9** Unspecified injury of lower leg Injuries to the ankle and foot (S90-S99)Excludes: bilateral involvement of ankle and foot (T00-T07) burns and corrosions (T20-T32) fracture of ankle and malleolus (S82.-) frostbite (T33-T35) injuries of leg, level unspecified (T12-T13) insect bite or sting, venomous (T63.4) Superficial injury of ankle and foot **S90** S90.0 Contusion of ankle S90.1 Contusion of toe(s) without damage to nail

S90.2	Contusion of toe(s) with damage to nail
S90.3	Contusion of other and unspecified parts of foot
S90.7	Multiple superficial injuries of ankle and foot
S90.8	Other superficial injuries of ankle and foot
S90.9	Superficial injury of ankle and foot, unspecified
S91	Open wound of ankle and foot Excludes: traumatic amputation of ankle and foot (S98)
S91.0	Open wound of ankle
S91.1	Open wound of toe(s) without damage to nail Open wound of toe(s) NOS
S91.2	Open wound of toe(s) with damage to nail
S91.3	Open wound of other parts of foot Open wound of foot NOS
S91.7	Multiple open wounds of ankle and foot
S92	Fracture of foot, except ankle The following subdivisions are provided for optional use in a supplementary character position where it is not possible or not desired to use multiple cause coding to identify fracture and open wound; a fracture not indicated as closed or open should be classified as closed.
	0 closed 1 open
	Excludes: ankle (S82) malleolus (S82)
S92.0	Fracture of calcaneus Heel bone

Os calcis

S92.1	Fracture of talus Astragalus
S92.2	Fracture of other tarsal bone(s) Cuboid Cuneiform, foot (intermediate)(lateral)(medial) Navicular, foot
S92.3	Fracture of metatarsal bone
S92.4	Fracture of great toe
S92.5	Fracture of other toe
S92.7	Multiple fractures of foot
S92.9	Fracture of foot, unspecified
S93	Dislocation, sprain and strain of joints and ligaments at ankle and foot level
S93.0	Dislocation of ankle joint Astragalus Fibula, lower end Talus Tibia, lower end
S93.1	Dislocation of toe(s) Interphalangeal (joint(s)) Metatarsophalangeal (joint(s))
S93.2	Rupture of ligaments at ankle and foot level
S93.3	Dislocation of other and unspecified parts of foot Navicular, foot Tarsal (joint(s)) Tarsometatarsal (joint(s))

S93.4	Sprain and strain of ankle Calcaneofibular (ligament) Deltoid (ligament) Internal collateral (ligament) Talofibular (ligament) Tibiofibular (ligament), distal
	Excludes: injury of Achilles tendon (S86.0)
S93.5	Sprain and strain of toe(s) Interphalangeal (joint(s)) Metatarsophalangeal (joint(s))
S93.6	Sprain and strain of other and unspecified parts of foot Tarsal (ligament) Tarsometatarsal (ligament)
S94	Injury of nerves at ankle and foot level
S94.0	Injury of lateral plantar nerve
S94.1	Injury of medial plantar nerve
S94.2	Injury of deep peroneal nerve at ankle and foot level Terminal, lateral branch of deep peroneal nerve
S94.3	Injury of cutaneous sensory nerve at ankle and foot level
S94.7	Injury of multiple nerves at ankle and foot level
S94.8	Injury of other nerves at ankle and foot level
S94.9	Injury of unspecified nerve at ankle and foot level
S95	Injury of blood vessels at ankle and foot level Excludes: injury of posterior tibial artery and vein (S85)
S95.0	Injury of dorsal artery of foot
S95.1	Injury of plantar artery of foot

S95.2	Injury of dorsal vein of foot
S95.7	Injury of multiple blood vessels at ankle and foot level
S95.8	Injury of other blood vessels at ankle and foot level
S95.9	Injury of unspecified blood vessel at ankle and foot level
S96	Injury of muscle and tendon at ankle and foot level <i>Excludes:</i> injury of Achilles tendon (S86.0)
S96.0	Injury of muscle and tendon of long flexor muscle of toe at ankle and foot level
S96.1	Injury of muscle and tendon of long extensor muscle of toe at ankle and foot level
S96.2	Injury of intrinsic muscle and tendon at ankle and foot level
S96.7	Injury of multiple muscles and tendons at ankle and foot level
S96.8	Injury of other muscles and tendons at ankle and foot level
S96.9	Injury of unspecified muscle and tendon at ankle and foot level
S97	Crushing injury of ankle and foot
S97.0	Crushing injury of ankle
S97.1	Crushing injury of toe(s)
S97.8	Crushing injury of other parts of ankle and foot Crushing injury of foot NOS
S98	Traumatic amputation of ankle and foot
S98.0	Traumatic amputation of foot at ankle level
S98.1	Traumatic amputation of one toe

S98.2	Traumatic amputation of two or more toes
S98.3	Traumatic amputation of other parts of foot Combined traumatic amputation of toe(s) and other parts of foot
S98.4	Traumatic amputation of foot, level unspecified
S99	Other and unspecified injuries of ankle and foot
S99.7	Multiple injuries of ankle and foot Injuries classifiable to more than one of the categories S90-S98
S99.8	Other specified injuries of ankle and foot
S99.9	Unspecified injury of ankle and foot

Injuries involving multiple body regions (T00-T07)

Includes: bilateral involvement of limbs of the same body region

injuries by type involving two or more body regions classifiable within S00-S99

Excludes: burns and corrosions (T20-T32)

frostbite (T33-T35)

insect bite or sting, venomous (T63.4)

multiple injuries involving only one body region - see S-section

sunburn (L55.-)

T00 Superficial injuries involving multiple body regions

T00.0 Superficial injuries involving head with neck

Superficial injuries of sites classifiable to S00.- and S10.-

Excludes: with involvement of other body region(s) (T00.8)

T00.1 Superficial injuries involving thorax with abdomen, lower back and pelvis

Superficial injuries of sites classifiable to S20.-, S30.- and T09.0

Excludes: with involvement of other body region(s) (T00.8)

T00.2 Superficial injuries involving multiple regions of upper limb(s)

Superficial injuries of sites classifiable to S40.-, S50.-, S60.- and T11.0

Excludes: with involvement of:

- lower limb(s) (T00.6)
- thorax, abdomen, lower back and pelvis (T00.8)

T00.3 Superficial injuries involving multiple regions of lower limb(s)

Superficial injuries of sites classifiable to S70.-, S80.-, S90.- and T13.0

Excludes: with involvement of:

- thorax, abdomen, lower back and pelvis (T00.8)
- upper limb(s) (T00.6)

T00.6 Superficial injuries involving multiple regions of upper limb(s) with lower limb(s)

Superficial injuries of sites classifiable to T00.2 and T00.3

Excludes: with involvement of thorax, abdomen, lower back and pelvis (T00.8)

NOS

T00.8 Superficial injuries involving other combinations of body regions

T00.9 Multiple superficial injuries, unspecified

Multiple:

- abrasions
- blisters (nonthermal)
- bruises
- contusions
- haematomas
- insect bites (nonvenomous)

T01 Open wounds involving multiple body regions

Excludes: traumatic amputations involving multiple body regions (T05.-)

T01.0 Open wounds involving head with neck

Open wounds of sites classifiable to S01.- and S11.-

Excludes: with involvement of other body region(s) (T01.8)

T01.1 Open wounds involving thorax with abdomen, lower back and pelvis

Open wounds of sites classifiable to S21.-, S31.- and T09.1

Excludes: with involvement of other body region(s) (T01.8)

T01.2 Open wounds involving multiple regions of upper limb(s)

Open wounds of sites classifiable to S41.-, S51.-, S61.- and T11.1

Excludes: with involvement of:

- lower limb(s) (T01.6)
- thorax, abdomen, lower back and pelvis (T01.8)

T01.3 Open wounds involving multiple regions of lower limb(s)

Open wounds of sites classifiable to S71.-, S81.-, S91.- and T13.1

Excludes: with involvement of:

- thorax, abdomen, lower back and pelvis (T01.8)
- upper limb(s) (T01.6)

T01.6 Open wounds involving multiple regions of upper limb(s) with lower limb(s)

Open wounds of sites classifiable to T01.2 and T01.3

Excludes: with involvement of thorax, abdomen, lower back and pelvis (T01.8)

T01.8 Open wounds involving other combinations of body regions

T01.9 Multiple open wounds, unspecified

Multiple:

- animal bites
- cuts
- lacerations
- puncture wounds

NOS

T02 Fractures involving multiple body regions

The following subdivisions are provided for optional use in a supplementary character position where it is not possible or not desired to use multiple coding to identify fracture and open wound; a fracture not indicated as closed or open should be classified as closed.

0 closed

1 open

T02.0 Fractures involving head with neck

Fractures of sites classifiable to S02.- and S12.-

Excludes: with involvement of other body region(s) (T02.8)

T02.1 Fractures involving thorax with lower back and pelvis

Fractures of sites classifiable to S22.-, S32.- and T08

Excludes: when combined with fractures of:

- limb(s) (T02.7)
- other body region(s) (T02.8)

T02.2 Fractures involving multiple regions of one upper limb

Fractures of sites classifiable to S42.-, S52.-, S62.- and T10 of one upper limb

Excludes: when combined with fractures of:

- lower limb(s) (T02.6)
- other upper limb (T02.4)
- thorax, lower back and pelvis (T02.7)

T02.3 Fractures involving multiple regions of one lower limb

Fractures of sites classifiable to S72.-, S82.-, S92.- and T12 of one lower limb

Excludes: when combined with fractures of:

- other lower limb (T02.5)
- thorax, lower back and pelvis (T02.7)
- upper limb(s) (T02.6)

T02.4 Fractures involving multiple regions of both upper limbs

Fractures of sites classifiable to S42.-, S52.-, S62.- and T10 specified as bilateral

Excludes: when combined with fractures of:

- lower limb(s) (T02.6)
- thorax, lower back and pelvis (T02.7)

T02.5 Fractures involving multiple regions of both lower limbs

Fractures of sites classifiable to S72.-, S82.-, S92.- and T12 specified as bilateral

Excludes: when combined with fractures of:

- thorax, lower back and pelvis (T02.7)
- upper limb(s) (T02.6)

T02.6 Fractures involving multiple regions of upper limb(s) with lower limb(s)

Excludes: when combined with fractures of thorax, lower back and pelvis (T02.7)

- T02.7 Fractures involving thorax with lower back and pelvis with limb(s)
- T02.8 Fractures involving other combinations of body regions
- T02.9 Multiple fractures, unspecified

T03 Dislocations, sprains and strains involving multiple body regions

T03.0 Dislocations, sprains and strains involving head with neck Dislocations, sprains and strains of sites classifiable to S03.- and S13.-

Excludes: when combined with dislocations, sprains and strains of other body region(s) (T03.8)

Dislocations, sprains and strains involving thorax with lower back and pelvis Dislocations, sprains and strains of sites classifiable to S23.-, S33.- and T09.2

Excludes: when combined with dislocations, sprains and strains of other body region(s) (T03.8)

Dislocations, sprains and strains involving multiple regions of upper limb(s)Dislocations, sprains and strains of sites classifiable to S43.-, S53.-, S63.- and T11.2

Excludes: when combined with dislocations, sprains and strains of:

- lower limb(s) (T03.4)
- thorax, lower back and pelvis (T03.8)
- **Dislocations, sprains and strains involving multiple regions of lower limb(s)**Dislocations, sprains and strains of sites classifiable to S73.-, S83.-, S93.- and T13.2

Excludes: when combined with dislocations, sprains and strains of:

- thorax, lower back and pelvis (T03.8)
- upper limb(s) (T03.4)
- T03.4 Dislocations, sprains and strains involving multiple regions of upper limb(s) with lower limb(s)

Excludes: when combined with dislocations, sprains and strains of thorax, lower back and pelvis (T03.8)

- T03.8 Dislocations, sprains and strains involving other combinations of body regions
- T03.9 Multiple dislocations, sprains and strains, unspecified

T04 Crushing injuries involving multiple body regions

T04.0 Crushing injuries involving head with neck

Crushing injuries of sites classifiable to S07.- and S17.-

Excludes: with involvement of other body region(s) (T04.8)

T04.1 Crushing injuries involving thorax with abdomen, lower back and pelvis

Crushing injury of:

- sites classifiable to S28.- and S38.-
- trunk NOS

Excludes: with involvement of:

- limbs (T04.7)
- other body regions (T04.8)

T04.2 Crushing injuries involving multiple regions of upper limb(s)

Crushing injury of:

- sites classifiable to S47.-, S57.- and S67.-
- upper limb NOS

Excludes: with involvement of:

- lower limb(s) (T04.4)
- thorax, abdomen, lower back and pelvis (T04.7)

T04.3 Crushing injuries involving multiple regions of lower limb(s)

Crushing injury of:

- lower limb NOS
- sites classifiable to S77.-, S87.- and S97.-

Excludes: with involvement of:

- thorax, abdomen, lower back and pelvis (T04.7)
- upper limb(s) (T04.4)

T04.4 Crushing injuries involving multiple regions of upper limb(s) with lower limb(s)

Excludes: with involvement of thorax, abdomen, lower back and pelvis (T04.7)

T04.7	Crushing injuries of thorax with abdomen, lower back and pelvis with limb(s)
T04.8	Crushing injuries involving other combinations of body regions
T04.9	Multiple crushing injuries, unspecified
T05	Traumatic amputations involving multiple body regions Includes: avulsion involving multiple body regions
	 Excludes: decapitation (S18) open wounds involving multiple body regions (T01) traumatic amputation of: arm NOS (T11.6) leg NOS (T13.6) trunk NOS (T09.6)
T05.0	Traumatic amputation of both hands
T05.1	Traumatic amputation of one hand and other arm [any level, except hand]
T05.2	Traumatic amputation of both arms [any level]
T05.3	Traumatic amputation of both feet
T05.4	Traumatic amputation of one foot and other leg [any level, except foot]
T05.5	Traumatic amputation of both legs [any level]
T05.6	Traumatic amputation of upper and lower limbs, any combination [any level]
T05.8	 Traumatic amputations involving other combinations of body regions Transection of: abdomen thorax
T05.9	Multiple traumatic amputations, unspecified

T06	Other injuries involving multiple body regions, not elsewhere classified
T06.0	Injuries of brain and cranial nerves with injuries of nerves and spinal cord at neck level Injuries classifiable to S04 and S06 with injuries classifiable to S14
T06.1	Injuries of nerves and spinal cord involving other multiple body regions
T06.2	Injuries of nerves involving multiple body regions Multiple injuries of nerves NOS
	Excludes: with spinal cord involvement (T06.0-T06.1)
T06.3	Injuries of blood vessels involving multiple body regions
T06.4	Injuries of muscles and tendons involving multiple body regions
T06.5	Injuries of intrathoracic organs with intra-abdominal and pelvic organs
T06.8	Other specified injuries involving multiple body regions
T07	Unspecified multiple injuries Excludes: injury NOS (T14.9)

Injuries to unspecified part of trunk, limb or body region (T08-T14)

Excludes: burns and corrosions (T20-T32)

frostbite (T33-T35)

injuries involving multiple body regions (T00-T07)

insect bite or sting, venomous (T63.4)

T08 Fracture of spine, level unspecified

The following subdivisions are provided for optional use in a supplementary character position where it is not possible or not desired to use multiple coding to identify fracture and open wound; a fracture not indicated as closed or open should be classified as closed.

0 closed

1 open

Excludes: multiple fractures of spine, level unspecified (T02.1)

Other injuries of spine and trunk, level unspecified

Excludes: crushing injury of trunk NOS (T04.1)

multiple injuries of trunk (T00-T06)

transection of trunk (T05.8)

T09.0 Superficial injury of trunk, level unspecified

T09.1 Open wound of trunk, level unspecified

T09.2 Dislocation, sprain and strain of unspecified joint and ligament of trunk

T09.3 Injury of spinal cord, level unspecified

T09.4 Injury of unspecified nerve, spinal nerve root and plexus of trunk

T09.5 Injury of unspecified muscle and tendon of trunk

To Traumatic amputation of trunk, level unspecified

T09.8 Other specified injuries of trunk, level unspecified

T09.9 Unspecified injury of trunk, level unspecified

T09

T10 Fracture of upper limb, level unspecified

Broken arm NOS Fracture of arm NOS

The following subdivisions are provided for optional use in a supplementary character position where it is not possible or not desired to use multiple coding to identify fracture and open wound; a fracture not indicated as closed or open should be classified as closed.

0 closed 1 open

T11

Excludes: multiple fractures of arm, level unspecified (T02.-)

Other injuries of upper limb, level unspecified

Excludes: crushing injury of upper limb NOS (T04.2)

fracture of upper limb, level unspecified (T10) injuries involving multiple body regions (T00-T06)

- T11.0 Superficial injury of upper limb, level unspecified
- T11.1 Open wound of upper limb, level unspecified
- T11.2 Dislocation, sprain and strain of unspecified joint and ligament of upper limb, level unspecified
- T11.3 Injury of unspecified nerve of upper limb, level unspecified
- T11.4 Injury of unspecified blood vessel of upper limb, level unspecified
- T11.5 Injury of unspecified muscle and tendon of upper limb, level unspecified
- T11.6 Traumatic amputation of upper limb, level unspecified

Traumatic amputation of arm NOS

- T11.8 Other specified injuries of upper limb, level unspecified
- T11.9 Unspecified injury of upper limb, level unspecified

Injury of arm NOS

T12 Fracture of lower limb, level unspecified

Broken leg NOS Fracture of leg NOS

The following subdivisions are provided for optional use in a supplementary character position where it is not possible or not desired to use multiple coding to identify fracture and open wound; a fracture not indicated as closed or open should be classified as closed.

0 closed 1 open

Excludes: multiple fractures of leg, level unspecified (T02.-)

Other injuries of lower limb, level unspecified

Excludes: crushing injury of lower limb NOS (T04.3)

fracture of lower limb, level unspecified (T12) injuries involving multiple body regions (T00-T06)

- T13.0 Superficial injury of lower limb, level unspecified
- T13.1 Open wound of lower limb, level unspecified
- T13.2 Dislocation, sprain and strain of unspecified joint and ligament of lower limb, level unspecified
- T13.3 Injury of unspecified nerve of lower limb, level unspecified
- T13.4 Injury of unspecified blood vessel of lower limb, level unspecified
- T13.5 Injury of unspecified muscle and tendon of lower limb, level unspecified
- T13.6 Traumatic amputation of lower limb, level unspecified

Traumatic amputation of leg NOS

- T13.8 Other specified injuries of lower limb, level unspecified
- T13.9 Unspecified injury of lower limb, level unspecified

Injury of leg NOS

T13

T14 Injury of unspecified body region

Excludes: injuries involving multiple body regions (T00-T07)

T14.0 Superficial injury of unspecified body region

Abrasion
Blister (nonthermal)
Bruise
Contusion
Haematoma
Injury from superficial foreign body
(splinter) without major open wound
Insect bite (nonvenomous)
Superficial injury

Excludes: multiple superficial injuries NOS (T00.9)

T14.1 Open wound of unspecified body region

Animal bite
Cut
Laceration
Open wound
Puncture wound with (penetrating) foreign body

Excludes: multiple:

- open wounds NOS (T01.9)
- traumatic amputations NOS (T05.9) traumatic amputation NOS (T14.7)

T14.2 Fracture of unspecified body region

The following subdivisions are provided for optional use in a supplementary character position where it is not possible or not desired to use multiple coding to identify fracture and open wound; a fracture not indicated as closed or open should be classified as closed.

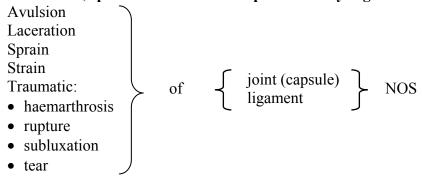
0 closed 1 open

Fracture:

- NOS
- closed NOS
- dislocated NOS
- displaced NOS
- open NOS

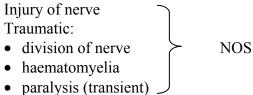
Excludes: multiple fractures NOS (T02.9)

T14.3 Dislocation, sprain and strain of unspecified body region



Excludes: multiple dislocations, sprains and strains NOS (T03.9)

T14.4 Injury of nerve(s) of unspecified body region



Excludes: multiple injuries of nerves NOS (T06.2)

T14.5 Injury of blood vessel(s) of unspecified body region

Avulsion
Cut
Injury
Laceration
Traumatic:
• aneurysm or fistula
(arteriovenous)
• arterial haematoma
• rupture

Excludes: multiple injuries of blood vessels NOS (T06.3)

T14.6 Injury of muscles and tendons of unspecified body region

Avulsion
Cut
Injury
Laceration
Traumatic rupture

of muscle(s) NOS and tendon(s) NOS

Excludes: multiple injuries of tendons and muscles NOS (T06.4)

T14.7 Crushing injury and traumatic amputation of unspecified body region

Crushing injury NOS

Traumatic amputation NOS

Excludes: multiple:

- crushing injuries NOS (T04.9)
- traumatic amputations NOS (T05.9)

T14.8 Other injuries of unspecified body region

T14.9 Injury, unspecified

Excludes: multiple injuries NOS (T07)

Effects of foreign body entering through natural orifice (T15-T19)

Excludes: foreign body:

- accidentally left in operation wound (T81.5)
- in puncture wound see open wound by body region
- residual, in soft tissue (M79.5)

splinter, without major open wound - see superficial injury by body region

T15 Foreign body on external eye

Excludes: foreign body in penetrating wound of:

- orbit and eyeball (S05.4-S05.5)
- retained (old) (H05.5, H44.6-H44.7) retained foreign body in eyelid (H02.8)
- T15.0 Foreign body in cornea
- T15.1 Foreign body in conjunctival sac
- T15.8 Foreign body in other and multiple parts of external eye

Foreign body in lacrimal punctum

- T15.9 Foreign body on external eye, part unspecified
- T16 Foreign body in ear

Auditory canal

T17 Foreign body in respiratory tract

Includes: asphyxia due to foreign body

choked on:

- food (regurgitated)
- phlegm

inhalation of liquid or vomitus NOS

- T17.0 Foreign body in nasal sinus
- T17.1 Foreign body in nostril

Nose NOS

T17.2	Foreign body in pharynx Nasopharynx Throat NOS
Т17.3	Foreign body in larynx
Т17.4	Foreign body in trachea
Т17.5	Foreign body in bronchus
T17.8	Foreign body in other and multiple parts of respiratory tract Bronchioles Lung
Т17.9	Foreign body in respiratory tract, part unspecified
T18	Foreign body in alimentary tract Excludes: foreign body in pharynx (T17.2)
Т18.0	Foreign body in mouth
Т18.1	Foreign body in oesophagus
Т18.2	Foreign body in stomach
Т18.3	Foreign body in small intestine
Т18.4	Foreign body in colon
T18.5	Foreign body in anus and rectum Rectosigmoid (junction)
T18.8	Foreign body in other and multiple parts of alimentary tract
Т18.9	Foreign body in alimentary tract, part unspecified Digestive system NOS Swallowed foreign body NOS

Foreign body in genitourinary tract

	 Excludes: contraceptive device (intrauterine)(vaginal): mechanical complication of (T83.3) presence of (Z97.5) 	
T19.0	Foreign body in urethra	
T19.1	Foreign body in bladder	
T19.2	Foreign body in vulva and vagina	
T19.3	Foreign body in uterus [any part]	
T19.8	Foreign body in other and multiple parts of genitourinary tract	
T19.9	Foreign body in genitourinary tract, part unspecified	
Burns and (T20-T32)	corrosions	
Includes:	burns (thermal) from: • electrical heating appliances • electricity • flame • friction • hot air and hot gases • hot objects • lightning	

chemical burns [corrosions] (external)(internal)

Excludes: erythema [dermatitis] ab igne (L59.0)

• radiation

scalds

radiation-related disorders of the skin and subcutaneous tissue (L55-L59)

sunburn (L55.-)

T19

Burns and corrosions of external body surface, specified by site (T20-T25)

Includes: burns and corrosions of:

- first degree [erythema]
- second degree [blisters] [epidermal loss]
- third degree [deep necrosis of underlying tissue] [full-thickness skin loss]

T20

Burn and corrosion of head and neck

Includes: ear [any part]

eye with other parts of face, head and neck

lip

nose (septum) scalp [any part] temple (region)

Excludes: burn and corrosion (of):

- confined to eye and adnexa (T26.-)
- mouth and pharynx (T28.-)

T20.0 Burn of unspecified degree of head and neck

T20.1 Burn of first degree of head and neck

T20.2 Burn of second degree of head and neck

T20.3 Burn of third degree of head and neck

T20.4 Corrosion of unspecified degree of head and neck

T20.5 Corrosion of first degree of head and neck

T20.6 Corrosion of second degree of head and neck

T20.7 Corrosion of third degree of head and neck

T21	Burn and	corrosion of trunk
	Includes:	abdominal wall
		anus
		back [any part]
		breast
		buttock
		chest wall
		flank
		groin
		interscapular region
		labium (majus)(minus)
		penis
		perineum
		scrotum
		testis
		vulva
	Excludes:	burn and corrosion of:
		• axilla (T22)
		• scapular region (T22)
T21.0	Burn of un	specified degree of trunk
T21.1	Burn of fir	est degree of trunk
T21.2	Burn of sec	cond degree of trunk
T21.3	Burn of th	ird degree of trunk
T21.4	Corrosion	of unspecified degree of trunk
T21.5	Corrosion	of first degree of trunk
T21.6	Corrosion	of second degree of trunk

Corrosion of third degree of trunk

T21.7

T22	Burn and corrosion of shoulder and upper limb, except wrist and hand Includes: arm [any part, except wrist and hand alone] axilla scapular region	
	 Excludes: burn and corrosion of: interscapular region (T21) wrist and hand alone (T23) 	
T22.0	Burn of unspecified degree of shoulder and upper limb, except wrist and hand	
T22.1	Burn of first degree of shoulder and upper limb, except wrist and hand	
T22.2	Burn of second degree of shoulder and upper limb, except wrist and hand	
T22.3	Burn of third degree of shoulder and upper limb, except wrist and hand	
T22.4	Corrosion of unspecified degree of shoulder and upper limb, except wrist and hand	
T22.5	Corrosion of first degree of shoulder and upper limb, except wrist and hand	
T22.6	Corrosion of second degree of shoulder and upper limb, except wrist and hand	
T22.7	Corrosion of third degree of shoulder and upper limb, except wrist and hand	
T23	Burn and corrosion of wrist and hand Includes: finger (nail) palm thumb (nail)	
T23.0	Burn of unspecified degree of wrist and hand	
T23.1	Burn of first degree of wrist and hand	
T23.2	Burn of second degree of wrist and hand	
T23.3	Burn of third degree of wrist and hand	

T23.4	Corrosion of unspecified degree of wrist and hand		
T23.5	Corrosion of first degree of wrist and hand		
T23.6	Corrosion of second degree of wrist and hand		
T23.7	Corrosion of third degree of wrist and hand		
T24	Burn and corrosion of hip and lower limb, except ankle and foot <i>Includes:</i> leg [any part, except ankle and foot alone]		
	Excludes: burn and corrosion of ankle and foot alone (T25)		
T24.0	Burn of unspecified degree of hip and lower limb, except ankle and foot		
T24.1	Burn of first degree of hip and lower limb, except ankle and foot		
T24.2	Burn of second degree of hip and lower limb, except ankle and foot		
T24.3	Burn of third degree of hip and lower limb, except ankle and foot		
T24.4	Corrosion of unspecified degree of hip and lower limb, except ankle and foot		
T24.5	Corrosion of first degree of hip and lower limb, except ankle and foot		
T24.6	Corrosion of second degree of hip and lower limb, except ankle and foot		
T24.7	Corrosion of third degree of hip and lower limb, except ankle and foot		
T25	Burn and corrosion of ankle and foot <i>Includes:</i> toe(s)		
T25.0	Burn of unspecified degree of ankle and foot		
T25.1	Burn of first degree of ankle and foot		
T25.2	Burn of second degree of ankle and foot		
T25.3	Burn of third degree of ankle and foot		

T25.4	Corrosion of unspecified degree of ankle and foot		
T25.5	Corrosion of first degree of ankle and foot		
T25.6	Corrosion of second degree of ankle and foot		
T25.7	Corrosion of third degree of ankle and foot		
Burns and c (T26-T28)	orrosions confined to eye and internal organs		
T26	Burn and corrosion confined to eye and adnexa		
T26.0	Burn of eyelid and periocular area		
T26.1	Burn of cornea and conjunctival sac		
T26.2	Burn with resulting rupture and destruction of eyeball		
T26.3	Burn of other parts of eye and adnexa		
T26.4	Burn of eye and adnexa, part unspecified		
T26.5	Corrosion of eyelid and periocular area		
T26.6	Corrosion of cornea and conjunctival sac		
T26.7	Corrosion with resulting rupture and destruction of eyeball		
T26.8	Corrosion of other parts of eye and adnexa		
T26.9	Corrosion of eye and adnexa, part unspecified		
T27	Burn and corrosion of respiratory tract		
T27.0	Burn of larynx and trachea		
T27.1	Burn involving larynx and trachea with lung Excludes: blast injury syndrome (T70.8)		

T27.2	Burn of other parts of respiratory tract Thoracic cavity
T27.3	Burn of respiratory tract, part unspecified
T27.4	Corrosion of larynx and trachea
T27.5	Corrosion involving larynx and trachea with lung
T27.6	Corrosion of other parts of respiratory tract
T27.7	Corrosion of respiratory tract, part unspecified
T28	Burn and corrosion of other internal organs
T28.0	Burn of mouth and pharynx
T28.1	Burn of oesophagus
T28.2	Burn of other parts of alimentary tract
T28.3	Burn of internal genitourinary organs
T28.4	Burn of other and unspecified internal organs
T28.5	Corrosion of mouth and pharynx
T28.6	Corrosion of oesophagus
T28.7	Corrosion of other parts of alimentary tract
T28.8	Corrosion of internal genitourinary organs
T28.9	Corrosion of other and unspecified internal organs

Burns and corrosions of multiple and unspecified body regions (T29-T32)

T29	Burns and corrosions of multiple body regions Includes: burns and corrosions classifiable to more than one of the categories T20-T28
T29.0	Burns of multiple regions, unspecified degree Multiple burns NOS
T29.1	Burns of multiple regions, no more than first-degree burns mentioned
T29.2	Burns of multiple regions, no more than second-degree burns mentioned
T29.3	Burns of multiple regions, at least one burn of third degree mentioned
T29.4	Corrosions of multiple regions, unspecified degree Multiple corrosions NOS
T29.5	Corrosions of multiple regions, no more than first-degree corrosions mentioned
T29.6	Corrosions of multiple regions, no more than second-degree corrosions mentioned
T29.7	Corrosions of multiple regions, at least one corrosion of third degree mentioned
T30	Burn and corrosion, body region unspecified Excludes: burn and corrosion with statement of the extent of body surface involved (T31-T32)
T30.0	Burn of unspecified body region, unspecified degree Burn NOS
T30.1	Burn of first degree, body region unspecified First-degree burn NOS
T30.2	Burn of second degree, body region unspecified Second-degree burn NOS

T30.3	Burn of third degree, body region unspecified Third-degree burn NOS		
T30.4	Corrosion of unspecified body region, unspecified degree Corrosion NOS		
T30.5	Corrosion of first degree, body region unspecified First-degree corrosion NOS		
Т30.6	Corrosion of second degree, body region unspecified Second-degree corrosion NOS		
Т30.7	Corrosion of third degree, body region unspecified Third-degree corrosion NOS		
T31	Burns classified according to extent of body surface involved		
	Note: This category is to be used as the primary code only when the site of the burn is unspecified. It may be used as a supplementary code, it desired, with categories T20-T29 when the site is specified.		
T31.0	Burns involving less than 10% of body surface		
T31.1	Burns involving 10-19% of body surface		
T31.2	Burns involving 20-29% of body surface		
T31.3	Burns involving 30-39% of body surface		
T31.4	Burns involving 40-49% of body surface		
T31.5	Burns involving 50-59% of body surface		
T31.6	Burns involving 60-69% of body surface		
T31.7	Burns involving 70-79% of body surface		
T31.8	Burns involving 80-89% of body surface		
T31.9	Burns involving 90% or more of body surface		

T32	Corrosions classified according to extent of body surface involved	
	Note:	This category is to be used as the primary code only when the site of the corrosion is unspecified. It may be used as a supplementary code, if desired, with categories T20-T29 when the site is specified.
T32.0	Corrosions	involving less than 10% of body surface
T32.1	Corrosions involving 10-19% of body surface	
T32.2	Corrosions involving 20-29% of body surface	
T32.3	Corrosions involving 30-39% of body surface	
T32.4	Corrosions involving 40-49% of body surface	
T32.5	Corrosions	involving 50-59% of body surface
T32.6	Corrosions	involving 60-69% of body surface
T32.7	Corrosions	involving 70-79% of body surface
T32.8	Corrosions involving 80-89% of body surface	
T32.9	Corrosions involving 90% or more of body surface	
Frostbite (T33-T35)		
Excludes:	hypothermia and other effects of reduced temperature (T68-T69)	
T33	Superficial <i>Includes:</i>	frostbite frostbite with partial-thickness skin loss
	Excludes:	superficial frostbite involving multiple body regions (T35.0)
Т33.0	Superficial	frostbite of head
T33.1	Superficial frostbite of neck	

T33.2	Superficial frostbite of thorax
Т33.3	Superficial frostbite of abdominal wall, lower back and pelvis
T33.4	Superficial frostbite of arm Excludes: superficial frostbite of wrist and hand alone (T33.5)
T33.5	Superficial frostbite of wrist and hand
Т33.6	Superficial frostbite of hip and thigh
T33.7	Superficial frostbite of knee and lower leg Excludes: superficial frostbite of ankle and foot alone (T33.8)
T33.8	Superficial frostbite of ankle and foot
T33.9	Superficial frostbite of other and unspecified sites Superficial frostbite (of): NOS leg NOS trunk NOS
T34	Frostbite with tissue necrosis Excludes: frostbite with tissue necrosis involving multiple body regions (T35.1)
T34.0	Frostbite with tissue necrosis of head
T34.1	Frostbite with tissue necrosis of neck
T34.2	Frostbite with tissue necrosis of thorax
T34.3	Frostbite with tissue necrosis of abdominal wall, lower back and pelvis
T34.4	Frostbite with tissue necrosis of arm Excludes: frostbite with tissue necrosis of wrist and hand alone (T34.5)
T34.5	Frostbite with tissue necrosis of wrist and hand
T34.6	Frostbite with tissue necrosis of hip and thigh

T34.7	Frostbite with tissue necrosis of knee and lower leg <i>Excludes:</i> frostbite with tissue necrosis of ankle and foot alone (T34.8)
T34.8	Frostbite with tissue necrosis of ankle and foot
T34.9	Frostbite with tissue necrosis of other and unspecified sites Frostbite with tissue necrosis (of): NOS leg NOS trunk NOS
T35	Frostbite involving multiple body regions and unspecified frostbite
T35.0	Superficial frostbite involving multiple body regions Multiple superficial frostbite NOS
T35.1	Frostbite with tissue necrosis involving multiple body regions Multiple frostbite with tissue necrosis NOS
T35.2	Unspecified frostbite of head and neck
T35.3	Unspecified frostbite of thorax, abdomen, lower back and pelvis Frostbite of trunk NOS
T35.4	Unspecified frostbite of upper limb
T35.5	Unspecified frostbite of lower limb
T35.6	Unspecified frostbite involving multiple body regions Multiple frostbite NOS
T35.7	Unspecified frostbite of unspecified site Frostbite NOS

Poisoning by drugs, medicaments and biological substances (T36-T50)

Includes: overdose of these substances

wrong substance given or taken in error

Excludes: abuse of non-dependence-producing substances (F55)

adverse effects ["hypersensitivity", "reaction", etc.] of correct substance properly administered; such cases are to be classified according to the nature of the adverse effect, such as:

- aspirin gastritis (K29.-)
- blood disorders (D50-D76)
- dermatitis:
 - contact (L23-L25)
 - due to substances taken internally (L27.-)
- nephropathy (N14.0-N14.2)
- unspecified adverse effect of drug (T88.7)

drug reaction and poisoning affecting the fetus and newborn (P00-P96) intoxication meaning inebriation (F10-F19) pathological drug intoxication (F10-F19)

T36

Poisoning by systemic antibiotics

Excludes: antibiotics:

- antineoplastic (T45.1)
- locally applied NEC (T49.0)
- topically used for:
 - ear, nose and throat (T49.6)
 - eye (T49.5)
- T36.0 Penicillins
- T36.1 Cefalosporins and other β-lactam antibiotics
- T36.2 Chloramphenicol group
- T36.3 Macrolides
- T36.4 Tetracyclines

Т36.5	Aminoglycosides Streptomycin
Т36.6	Rifamycins
Т36.7	Antifungal antibiotics, systemically used
T36.8	Other systemic antibiotics
Т36.9	Systemic antibiotic, unspecified
T37	Poisoning by other systemic anti-infectives and antiparasition Excludes: anti-infectives: locally applied NEC (T49.0) topically used (for): ear, nose and throat (T49.6) eye (T49.5)
Т37.0	Sulfonamides
Т37.1	Antimycobacterial drugs Excludes: rifamycins (T36.6) streptomycin (T36.5)
Т37.2	Antimalarials and drugs acting on other blood protozoa <i>Excludes:</i> hydroxyquinoline derivatives (T37.8)
Т37.3	Other antiprotozoal drugs
Т37.4	Anthelminthics
Т37.5	Antiviral drugs Excludes: amantadine (T42.8) cytarabine (T45.1)
Т37.8	Other specified systemic anti-infectives and antiparasitics Hydroxyquinoline derivatives
	Excludes: antimalarial drugs (T37.2)
Т37.9	Systemic anti-infective and antiparasitic, unspecified

T38	Poisoning by hormones and their synthetic substitutes and antagonists, not elsewhere classified Excludes: mineralocorticoids and their antagonists (T50.0) oxytocic hormones (T48.0) parathyroid hormones and derivatives (T50.9)
T38.0	Glucocorticoids and synthetic analogues Excludes: glucocorticoids, topically used (T49)
T38.1	Thyroid hormones and substitutes
T38.2	Antithyroid drugs
T38.3	Insulin and oral hypoglycaemic [antidiabetic] drugs
T38.4	Oral contraceptives Multiple-and single-ingredient preparations
T38.5	Other estrogens and progestogens Mixtures and substitutes
T38.6	Antigonadotrophins, antiestrogens, antiandrogens, not elsewhere classified Tamoxifen
T38.7	Androgens and anabolic congeners
T38.8	Other and unspecified hormones and their synthetic substitutes Anterior pituitary [adenohypophyseal] hormones
T38.9	Other and unspecified hormone antagonists
T39	Poisoning by nonopioid analgesics, antipyretics and antirheumatics
T39.0	Salicylates
T39.1	4-Aminophenol derivatives
T39.2	Pyrazolone derivatives
Т39.3	Other nonsteroidal anti-inflammatory drugs [NSAID]

T39.4	Antirheumatics, not elsewhere classified Excludes: glucocorticoids (T38.0) salicylates (T39.0)
T39.8	Other nonopioid analgesics and antipyretics, not elsewhere classified
T39.9	Nonopioid analgesic, antipyretic and antirheumatic, unspecified
T40	Poisoning by narcotics and psychodysleptics [hallucinogens] Excludes: intoxication meaning inebriation (F10-F19)
T40.0	Opium
T40.1	Heroin
T40.2	Other opioids Codeine Morphine
T40.3	Methadone
T40.4	Other synthetic narcotics Pethidine
T40.5	Cocaine
T40.6	Other and unspecified narcotics
T40.7	Cannabis (derivatives)
T40.8	Lysergide [LSD]
T40.9	Other and unspecified psychodysleptics [hallucinogens] Mescaline Psilocin Psilocybine

141	Excludes: benzodiazepines (T42.4) cocaine (T40.5) opioids (T40.0-T40.2)
T41.0	Inhaled anaesthetics Excludes: oxygen (T41.5)
T41.1	Intravenous anaesthetics Thiobarbiturates
T41.2	Other and unspecified general anaesthetics
T41.3	Local anaesthetics
T41.4	Anaesthetic, unspecified
T41.5	Therapeutic gases Carbon dioxide Oxygen
T42	Poisoning by antiepileptic, sedative-hypnotic and antiparkinsonism drugs <i>Excludes:</i> intoxication meaning inebriation (F10-F19)
T42.0	Hydantoin derivatives
T42.1	Iminostilbenes Carbamazepine
T42.2	Succinimides and oxazolidinediones
T42.3	Barbiturates Excludes: thiobarbiturates (T41.1)
T42.4	Benzodiazepines
T42.5	Mixed antiepileptics, not elsewhere classified

T42.6 Other antiepileptic and sedative-hypnotic drugs Methaqualone Valproic acid carbamazepine (T42.1) Excludes: T42.7 Antiepileptic and sedative-hypnotic drugs, unspecified Sleeping: • draught **NOS** drug • tablet T42.8 Antiparkinsonism drugs and other central muscle-tone depressants Amantadine Poisoning by psychotropic drugs, not elsewhere classified T43 Excludes: appetite depressants (T50.5) barbiturates (T42.3) benzodiazepines (T42.4) intoxication meaning inebriation (F10-F19) methaqualone (T42.6) psychodysleptics [hallucinogens] (T40.7-T40.9) T43.0 Tricyclic and tetracyclic antidepressants T43.1 Monoamine-oxidase-inhibitor antidepressants T43.2 Other and unspecified antidepressants T43.3 Phenothiazine antipsychotics and neuroleptics T43.4 Butyrophenone and thioxanthene neuroleptics T43.5 Other and unspecified antipsychotics and neuroleptics Excludes: rauwolfia (T46.5) T43.6 Psychostimulants with abuse potential Excludes: cocaine (T40.5)

T43.8	Other psychotropic drugs, not elsewhere classified
T43.9	Psychotropic drug, unspecified
T44	Poisoning by drugs primarily affecting the autonomic nervous system
T44.0	Anticholinesterase agents
T44.1	Other parasympathomimetics [cholinergics]
T44.2	Ganglionic blocking drugs, not elsewhere classified
T44.3	Other parasympatholytics [anticholinergics and antimuscarinics] and spasmolytics, not elsewhere classified Papaverine
T44.4	Predominantly α -adrenoreceptor agonists, not elsewhere classified Metaraminol
T44.5	Predominantly β-adrenoreceptor agonists, not elsewhere classified <i>Excludes:</i> β-adrenoreceptor agonists used in asthma therapy (T48.6)
T44.6	α-Adrenoreceptor antagonists, not elsewhere classified Excludes: ergot alkaloids (T48.0)
T44.7	β-Adrenoreceptor antagonists, not elsewhere classified
T44.8	Centrally acting and adrenergic-neuron-blocking agents, not elsewhere classified Excludes: clonidine (T46.5) guanethidine (T46.5)
T44.9	Other and unspecified drugs primarily affecting the autonomic nervous system Drug stimulating both α - and β -adrenoreceptors
T45	Poisoning by primarily systemic and haematological agents, not elsewhere classified
T45.0	Antiallergic and antiemetic drugs Excludes: phenothiazine-based neuroleptics (T43.3)

T45.1	Antineoplastic and immunosuppressive drugs Antineoplastic antibiotics Cytarabine
	Excludes: tamoxifen (T38.6)
Т45.2	Vitamins, not elsewhere classified Excludes: nicotinic acid (derivatives) (T46.7) vitamin K (T45.7)
T45.3	Enzymes, not elsewhere classified
Т45.4	Iron and its compounds
T45.5	Anticoagulants
Т45.6	Fibrinolysis-affecting drugs
T45.7	Anticoagulant antagonists, vitamin K and other coagulants
T45.8	Other primarily systemic and haematological agents Liver preparations and other antianaemic agents Natural blood and blood products Plasma substitute
	Excludes: immunoglobulin (T50.9) iron (T45.4)
Т45.9	Primarily systemic and haematological agent, unspecified
T46	Poisoning by agents primarily affecting the cardiovascular system <i>Excludes:</i> metaraminol (T44.4)
Т46.0	Cardiac-stimulant glycosides and drugs of similar action
Т46.1	Calcium-channel blockers
Т46.2	Other antidysrhythmic drugs, not elsewhere classified Excludes: β-adrenoreceptor antagonists (T44.7)

T46.3	Coronary vasodilators, not elsewhere classified Dipyridamole	
	Excludes: β-adrenoreceptor antagonists (T44.7) calcium-channel blockers (T46.1)	
T46.4	Angiotensin-converting-enzyme inhibitors	
T46.5	Other antihypertensive drugs, not elsewhere classified Clonidine Guanethidine Rauwolfia	
	Excludes: β-adrenoreceptor antagonists (T44.7) calcium-channel blockers (T46.1) diuretics (T50.0-T50.2)	
T46.6	Antihyperlipidaemic and antiarteriosclerotic drugs	
T46.7	Peripheral vasodilators Nicotinic acid (derivatives)	
	Excludes: papaverine (T44.3)	
T46.8	Antivaricose drugs, including sclerosing agents	
T46.9	Other and unspecified agents primarily affecting the cardiovascular sys	tem
T47	Poisoning by agents primarily affecting the gastrointestinal system	
T47.0	Histamine H ₂ -receptor antagonists	
T47.1	Other antacids and anti-gastric-secretion drugs	
T47.2	Stimulant laxatives	
T47.3	Saline and osmotic laxatives	
T47.4	Other laxatives Intestinal atonia drugs	

T47.5	Digestants
T47.6	Antidiarrhoeal drugs Excludes: systemic antibiotics and other anti-infectives (T36-T37)
T47.7	Emetics
T47.8	Other agents primarily affecting the gastrointestinal system
T47.9	Agent primarily affecting the gastrointestinal system, unspecified
T48	Poisoning by agents primarily acting on smooth and skeletal muscles and the respiratory system
T48.0	Oxytocic drugs Excludes: estrogens, progestogens and antagonists (T38.4-T38.6)
T48.1	Skeletal muscle relaxants [neuromuscular blocking agents]
T48.2	Other and unspecified agents primarily acting on muscles
T48.3	Antitussives
T48.4	Expectorants
T48.5	Anti-common-cold drugs
T48.6	Antiasthmatics, not elsewhere classified β-adrenoreceptor agonists used in asthma therapy Salbutamol
	<i>Excludes:</i> β-adrenoreceptor agonists not used in asthma therapy (T44.5) anterior pituitary [adenohypophyseal] hormones (T38.8)
T48.7	Other and unspecified agents primarily acting on the respiratory system

T49	Poisoning by topical agents primarily affecting skin and mucous membrane and by ophthalmological, otorhinolaryngological and dental drugs <i>Includes:</i> glucocorticoids, topically used
T49.0	Local antifungal, anti-infective and anti-inflammatory drugs, not elsewhere classified
T49.1	Antipruritics
T49.2	Local astringents and local detergents
T49.3	Emollients, demulcents and protectants
T49.4	Keratolytics, keratoplastics and other hair treatment drugs and preparation
T49.5	Ophthalmological drugs and preparations Eye anti-infectives
T49.6	Otorhinolaryngological drugs and preparations Ear, nose and throat anti-infectives
T49.7	Dental drugs, topically applied
T49.8	Other topical agents Spermicides
T49.9	Topical agent, unspecified
T50	Poisoning by diuretics and other and unspecified drugs, medicaments and biological substances
T50.0	Mineralocorticoids and their antagonists
T50.1	Loop [high-ceiling] diuretics
T50.2	Carbonic-anhydrase inhibitors, benzothiadiazides and other diuretics Acetazolamide
T50.3	Electrolytic, caloric and water-balance agents Oral rehydration salts

T50.4 Drugs affecting uric acid metabolism

T50.5 Appetite depressants

T50.6 Antidotes and chelating agents, not elsewhere classified

Alcohol deterrents

T50.7 Analeptics and opioid receptor antagonists

T50.8 Diagnostic agents

T50.9 Other and unspecified drugs, medicaments and biological substances

Acidifying agents Alkalizing agents Immunoglobulin Immunologicals Lipotropic drugs

Parathyroid hormones and derivatives

Toxic effects of substances chiefly nonmedicinal as to source (T51-T65)

Excludes: corrosions (T20-T32)

localized toxic effects classified elsewhere (A00-R99) respiratory conditions due to external agents (J60-J70)

Toxic effect of alcohol

T51.0 Ethanol

Ethyl alcohol

Excludes: acute alcohol intoxication or "hangover" effects (F10.0)

drunkenness (F10.0)

pathological alcohol intoxication (F10.0)

T51.1 Methanol

Methyl alcohol

T51.2 2-Propanol

Isopropyl alcohol

T51.3 Fusel oil

Alcohol:

- amyl
- butyl [1-butanol]
- propyl [1-propanol]

T51.8 Other alcohols

T51.9 Alcohol, unspecified

Toxic effect of organic solvents

Excludes: halogen derivatives of aliphatic and aromatic hydrocarbons (T53.-)

T52.0 Petroleum products

Gasoline [petrol]

Kerosine [paraffin oil]

Paraffin wax

Petroleum:

- ether
- naphtha
- spirits

T52.1 Benzene

Excludes: homologues of benzene (T52.2)

nitroderivatives and aminoderivatives of benzene and its

homologues (T65.3)

T52.2 Homologues of benzene

Toluene [methylbenzene] Xylene [dimethylbenzene]

T52.3 Glycols

T52.4 Ketones

T52.8 Other organic solvents

T52.9 Organic solvent, unspecified

T53	Toxic effect of halogen derivatives of aliphatic and aromatic hydrocarbons
T53.0	Carbon tetrachloride Tetrachloromethane
T53.1	Chloroform Trichloromethane
T53.2	Trichloroethylene Trichloroethene
T53.3	Tetrachloroethylene Perchloroethylene Tetrachloroethene
T53.4	Dichloromethane Methylene chloride
T53.5	Chlorofluorocarbons
T53.6	Other halogen derivatives of aliphatic hydrocarbons
T53.7	Other halogen derivatives of aromatic hydrocarbons
T53.9	Halogen derivative of aliphatic and aromatic hydrocarbons, unspecified
T54	Toxic effect of corrosive substances
T54.0	Phenol and phenol homologues
T54.1	Other corrosive organic compounds
T54.2	Corrosive acids and acid-like substances Acid: • hydrochloric • sulfuric
T54.3	Corrosive alkalis and alkali-like substances Potassium hydroxide Sodium hydroxide
T54.9	Corrosive substance, unspecified

T55	Toxic effect of soaps and detergents
T56	Toxic effect of metals Includes: fumes and vapours of metals metals from all sources, except medicinal substance
	Excludes: arsenic and its compounds (T57.0) manganese and its compounds (T57.2) thallium (T60.4)
T56.0	Lead and its compounds
T56.1	Mercury and its compounds
T56.2	Chromium and its compounds
T56.3	Cadmium and its compounds
T56.4	Copper and its compounds
T56.5	Zinc and its compounds
T56.6	Tin and its compounds
T56.7	Beryllium and its compounds
T56.8	Other metals
T56.9	Metal, unspecified
T57	Toxic effect of other inorganic substances
T57.0	Arsenic and its compounds
T57.1	Phosphorus and its compounds Excludes: organophosphate insecticides (T60.0)
T57.2	Manganese and its compounds

T57.3	Hydrogen cyanide
T57.8	Other specified inorganic substances
T57.9	Inorganic substance, unspecified
T58	Toxic effect of carbon monoxide From all sources
T59	Toxic effect of other gases, fumes and vapours <i>Includes:</i> aerosol propellants
	Excludes: chlorofluorocarbons (T53.5)
T59.0	Nitrogen oxides
T59.1	Sulfur dioxide
T59.2	Formaldehyde
T59.3	Lacrimogenic gas Tear gas
T59.4	Chlorine gas
T59.5	Fluorine gas and hydrogen fluoride
T59.6	Hydrogen sulfide
T59.7	Carbon dioxide
T59.8	Other specified gases, fumes and vapours
T59.9	Gases, fumes and vapours, unspecified

Toxic effect of pesticides T60 Includes: wood preservatives T60.0 Organophosphate and carbamate insecticides T60.1 Halogenated insecticides chlorinated hydrocarbons (T53.-) Excludes: T60.2 Other insecticides T60.3 Herbicides and fungicides T60.4 **Rodenticides** Thallium Excludes: strychnine and its salts (T65.1) T60.8 Other pesticides Pesticide, unspecified T60.9 Toxic effect of noxious substances eaten as seafood T61 Excludes: allergic reaction to food, such as: • anaphylactic shock due to adverse food reaction (T78.0) • dermatitis (L23.6, L25.4, L27.2) • gastroenteritis (noninfective) (K52.-) bacterial foodborne intoxications (A05.-) toxic effect of food contaminants, such as: • aflatoxin and other mycotoxins (T64) • cyanides (T65.0) • hydrogen cyanide (T57.3) • mercury (T56.1)

T61.1 Scombroid fish poisoning

Histamine-like syndrome

T61.2	Other fish and shellfish poisoning
T61.8	Toxic effect of other seafoods
T61.9	Toxic effect of unspecified seafood
T62	Toxic effect of other noxious substances eaten as food Excludes: anaphylactic shock due to adverse food reaction (T78.0) dermatitis (L23.6, L25.4, L27.2) gastroenteritis (noninfective) (K52) bacterial foodborne intoxications (A05) toxic effect of food contaminants, such as: aflatoxin and other mycotoxins (T64) cyanides (T65.0) hydrogen cyanide (T57.3) mercury (T56.1)
T62.0	Ingested mushrooms
T62.1	Ingested berries
T62.2	Other ingested (parts of) plant(s)
T62.8	Other specified noxious substances eaten as food
T62.9	Noxious substance eaten as food, unspecified
T63	Toxic effect of contact with venomous animals
T63.0	Snake venom Sea-snake venom
T63.1	Venom of other reptiles Lizard venom
T63.2	Venom of scorpion
T63.3	Venom of spider

T63.4	Venom of other arthropods Insect bite or sting, venomous
T63.5	Toxic effect of contact with fish Excludes: poisoning by ingestion of fish (T61.0-T61.2)
Т63.6	Toxic effect of contact with other marine animals Jellyfish Sea anemone Shellfish Starfish
	Excludes: poisoning by ingestion of shellfish (T61.2) sea-snake venom (T63.0)
T63.8	Toxic effect of contact with other venomous animals Venom of amphibian
T63.9	Toxic effect of contact with unspecified venomous animal
T64	Toxic effect of aflatoxin and other mycotoxin food contaminants
T65	Toxic effect of other and unspecified substances
T65.0	Cyanides Excludes: hydrogen cyanide (T57.3)
T65.1	Strychnine and its salts
T65.2	Tobacco and nicotine
T65.3	Nitroderivatives and aminoderivatives of benzene and its homologues Aniline [benzenamine] Nitrobenzene Trinitrotoluene
T65.4	Carbon disulfide
T65.5	Nitroglycerin and other nitric acids and esters 1,2,3-Propanetriol trinitrate

1 03.0 1 aints and tryes, not cisewhere classing	Т65.6	Paints and dyes, not elsewhere class	sified
--	-------	--------------------------------------	--------

T65.8 Toxic effect of other specified substances

T65.9 Toxic effect of unspecified substance

Poisoning NOS

Other and unspecified effects of external causes (T66-T78)

T66

Unspecified effects of radiation

Radiation sickness

Excludes: specified adverse effects of radiation, such as:

- burns (T20-T31)
- leukaemia (C91-C95)
- radiation:
 - gastroenteritis and colitis (K52.0)
 - pneumonitis (J70.0)
 - related disorders of the skin and subcutaneous tissue (L55-L59)
- sunburn (L55.-)

T67

Effects of heat and light

Excludes: burns (T20-T31)

erythema [dermatitis] ab igne (L59.0)

malignant hyperthermia due to anaesthesia (T88.3)

radiation-related disorders of the skin and subcutaneous tissue

(L55-L59) sunburn (L55.-)

sweat disorders due to heat (L74-L75)

T67.0 Heatstroke and sunstroke

Heat:

- apoplexy
- pyrexia

Siriasis

Thermoplegia

T67.1	Heat syncope Heat collapse
T67.2	Heat cramp
Т67.3	Heat exhaustion, anhydrotic Heat prostration due to water depletion
	Excludes: heat exhaustion due to salt depletion (T67.4)
Т67.4	Heat exhaustion due to salt depletion Heat prostration due to salt (and water) depletion
Т67.5	Heat exhaustion, unspecified Heat prostration NOS
T67.6	Heat fatigue, transient
T67.7	Heat oedema
T67.8	Other effects of heat and light
T67.9	Effect of heat and light, unspecified
T68	Hypothermia Accidental hypothermia
	 Excludes: frostbite (T33-T35) hypothermia (of): following anaesthesia (T88.5) newborn (P80) not associated with low environmental temperature (R68.0)
T69	Other effects of reduced temperature Excludes: frostbite (T33-T35)
Т69.0	Immersion hand and foot Trench foot
T69.1	Chilblains

T69.8 Other specified effects of reduced temperature

T69.9 Effect of reduced temperature, unspecified

Effects of air pressure and water pressure

T70.0 Otitic barotrauma

Aero-otitis media

Effects of change in ambient atmospheric pressure or water pressure on ears

T70.1 Sinus barotrauma

Aerosinusitis

Effects of change in ambient atmospheric pressure on sinuses

T70.2 Other and unspecified effects of high altitude

Alpine sickness

Anoxia due to high altitude

Barotrauma NOS Hypobaropathy Mountain sickness

Excludes: polycythaemia due to high altitude (D75.1)

T70.3 Caisson disease [decompression sickness]

Compressed-air disease Diver's palsy or paralysis

T70.4 Effects of high-pressure fluids

Traumatic jet injection (industrial)

T70.8 Other effects of air pressure and water pressure

Blast injury syndrome

T70.9 Effect of air pressure and water pressure, unspecified

T71 Asphyxiation

Suffocation (by strangulation)

Systemic oxygen deficiency due to:

- low oxygen content in ambient air
- mechanical threat to breathing

Excludes: anoxia due to high altitude (T70.2) asphyxia from:

- carbon monoxide (T58)
- inhalation of food or foreign body ((T17.-)
- other gases, fumes and vapours (T59.-) respiratory:
- distress:
 - syndrome in adult (J80)
 - in newborn (P22.-)

T73 Effects of other deprivation

T73.0 Effects of hunger

Deprivation of food

Starvation

T73.1 Effects of thirst

Deprivation of water

T73.2 Exhaustion due to exposure

T73.3 Exhaustion due to excessive exertion

Overexertion

T73.8 Other effects of deprivation

T73.9 Effect of deprivation, unspecified

174	Use additional code, if desired, to identify current injury.				
T74.0	Neglect or abandonment				
T74.1	Physical abuse Battered: • baby or child syndrome NOS • spouse syndrome NOS				
T74.2	Sexual abuse				
T74.3	Psychological abuse				
T74.8	Other maltreatment syndromes Mixed forms				
T74.9	Maltreatment syndrome, unspecifiedEffects of:abuse of adult NOSchild abuse NOS				
T75	Effects of other external causes Excludes: adverse effects NEC (T78) burns (electric) (T20-T31)				
T75.0	Effects of lightning Shock from lightning Struck by lightning NOS				
T75.1	Drowning and nonfatal submersion Immersion Swimmer's cramp				
T75.2	Effects of vibration Pneumatic hammer syndrome Traumatic vasospastic syndrome Vertigo from infrasound				

T75.3 Motion sickness

Airsickness Seasickness Travel sickness

T75.4 Effects of electric current

Electrocution

Shock from electric current

T75.8 Other specified effects of external causes

Effects of:

- abnormal gravitation [G] forces
- weightlessness

T78 Adverse effects, not elsewhere classified

Note: This category is to be used as the primary code to identify the

effects, not elsewhere classifiable, of unknown, undetermined or illdefined causes. For multiple coding purposes this category may be used as an additional code to identify the effects of conditions

classified elsewhere.

Excludes: complications of surgical and medical care NEC (T80-T88)

T78.0 Anaphylactic shock due to adverse food reaction

T78.1 Other adverse food reactions, not elsewhere classified

Excludes: bacterial foodborne intoxications (A05.-)

dermatitis due to food (L27.2)

• in contact with the skin (L23.6, L24.6, L25.4)

T78.2 Anaphylactic shock, unspecified

Allergic shock
Anaphylactic reaction
Anaphylaxis

Excludes: anaphylactic shock due to:

- adverse effect of correct medicinal substance properly administered (T88.6)
- adverse food reaction (T78.0)
- serum (T80.5)

T78.3 Angioneurotic oedema

Giant urticaria Quincke's oedema

Excludes: urticaria (L50.-)

• serum (T80.6)

T78.4 Allergy, unspecified

Allergic reaction NOS Hypersensitivity NOS Idiosyncracy NOS

Excludes: allergic reaction NOS to correct medicinal substance properly

administered (T88.7)

specified types of allergic reaction such as:

- allergic gastroenteritis and colitis (K52.2)
- dermatitis (L23-L25, L27.-)
- hay fever (J30.1)

T78.8 Other adverse effects, not elsewhere classified

T78.9 Adverse effect, unspecified

Excludes: adverse effect of surgical and medical care NOS (T88.9)

Certain early complications of trauma (T79)

T79

Certain early complications of trauma, not elsewhere classified

Excludes: complications of surgical and medical care NEC (T80-T88)

- respiratory distress:
 syndrome of adult (J80)
- in newborn (P22.-)

when occurring during or following medical procedures (T80-T88)

T79.0 Air embolism (traumatic)

Excludes: air embolism complicating:

- abortion or ectopic or molar pregnancy (O00-O07, O08.2)
- pregnancy, childbirth and the puerperium (O88.0)

T79.1 Fat embolism (traumatic)

Excludes: fat embolism complicating:

- abortion or ectopic or molar pregnancy (O00-O07, O08.2)
- pregnancy, childbirth and the puerperium (O88.8)

T79.2 Traumatic secondary and recurrent haemorrhage

T79.3 Post-traumatic wound infection, not elsewhere classified

Use additional code (B95-B97), if desired, to identify infectious agent.

T79.4 Traumatic shock

Shock (immediate)(delayed) following injury

Excludes: shock:

- anaesthetic (T88.2)
- anaphylactic:
 - NOS (T78.2)
 - due to:
 - adverse food reaction (T78.0)
 - correct medicinal substance properly administered (T88.6)
 - serum (T80.5)
- complicating abortion or ectopic or molar pregnancy (O00-O07, O08.3)
- electric (T75.4)
- lightning (T75.0)
- nontraumatic NEC (R57.-)
- obstetric (O75.1)
- postoperative (T81.1)

T79.5 Traumatic anuria

Crush syndrome

Renal failure following crushing

T79.6 Traumatic ischaemia of muscle

Compartment syndrome

Volkmann's ischaemic contracture

Excludes: anterior tibial syndrome (M76.8)

T79.7 Traumatic subcutaneous emphysema

Excludes: emphysema (subcutaneous) resulting from a procedure (T81.8)

T79.8 Other early complications of trauma

T79.9 Unspecified early complication of trauma

Complications of surgical and medical care, not elsewhere classified (T80-T88)

Use additional external cause code (Chapter XX), if desired, to identify devices involved and details of circumstances

Use additional code (B95-B97), if desired, to identify infectious agent.

Excludes:

adverse effects of drugs and medicaments (A00-R99, T78.-) any encounters with medical care for postoperative conditions in which no complications are present, such as:

- artificial opening status (Z93.-)
- closure of external stoma (Z43.-)
- fitting and adjustment of external prosthetic device (Z44.-)

burns and corrosions from local applications and irradiation (T20-T32) complications of surgical procedures during pregnancy, childbirth and the puerperium (O00-O99)

poisoning and toxic effects of drugs and chemicals (T36-T65) specified complications classified elsewhere, such as:

- cerebrospinal fluid leak from spinal puncture (G97.0)
- colostomy malfunction (K91.4)
- disorders of fluid and electrolyte balance (E86-E87)
- functional disturbances following cardiac surgery (I97.0-I97.1)
- postgastric surgery syndromes (K91.1)
- postlaminectomy syndrome NEC (M96.1)
- postmastectomy lymphoedema syndrome (I97.2)
- postsurgical blind-loop syndrome (K91.2)

T80

Complications following infusion, transfusion and therapeutic injection

Includes: perfusion

Excludes: bone-marrow transplant rejection (T86.0)

T80.0 Air embolism following infusion, transfusion and therapeutic injection

T80.1 Vascular complications following infusion, transfusion and therapeutic injection

Phlebitis Thromboembolism Thrombophlebitis

following infusion, transfusion and therapeutic injection

Excludes: the listed conditions when specified as:

- due to prosthetic devices, implants and grafts (T82.8, T83.8, T84.8, T85.8)
- postprocedural (T81.7)

T80.2 Infections following infusion, transfusion and therapeutic injection

Infection Sepsis Septicaemia Septic shock

following infusion, transfusion and therapeutic injection

Excludes: the listed conditions when specified as:

- due to prosthetic devices, implants and grafts (T82.6-T82.7, T83.5-T83.6, T84.5-T84.7, T85.7)
- postprocedural (T81.4)

T80.3 ABO incompatibility reaction

Incompatible blood transfusion

Reaction to blood-group incompatibility in infusion or transfusion

T80.4 Rh incompatibility reaction

Reaction due to Rh factor in infusion or transfusion

T80.5 Anaphylactic shock due to serum

Excludes: shock:

- allergic NOS (T78.2)
- anaphylactic:
 - NOS (T78.2)
 - due to adverse effect of correct medicinal substance properly administered (T88.6)

T80.6 Other serum reactions

Intoxication by serum

Protein sickness

Serum:

- rash
- sickness
- urticaria

Excludes: serum hepatitis (B16.-)

T80.8 Other complications following infusion, transfusion and therapeutic injection

T80.9 Unspecified complication following infusion, transfusion and therapeutic injection

Transfusion reaction NOS

T81

Complications of procedures, not elsewhere classified

Excludes: adverse effect of drug NOS (T88.7) complication following:

- immunization (T88.0-T88.1)
- infusion, transfusion and therapeutic injection (T80.-) specified complications classified elsewhere, such as:
- complications of prosthetic devices, implants and grafts (T82-T85)
- dermatitis due to drugs and medicaments (L23.3, L24.4, L25.1, L27.0-L27.1)
- poisoning and toxic effects of drugs and chemicals (T36-T65)

T81.0 Haemorrhage and haematoma complicating a procedure, not elsewhere classified

Haemorrhage at any site resulting from a procedure

Excludes: haematoma of obstetric wound (O90.2)

haemorrhage due to prosthetic devices, implants and grafts (T82.8, T83.8, T84.8, T85.8)

T81.1 Shock during or resulting from a procedure, not elsewhere classified

Collapse NOS

Shock (endotoxic)(hypovolaemic) (septic)

during or following a procedure

Postoperative shock NOS

Excludes: shock:

- anaesthetic (T88.2)
- anaphylactic:
 - NOS (T78.2)
 - due to:
 - correct medicinal substance properly administered (T88.6)
 - serum (T80.5)
- electric (T75.4)
- following abortion or ectopic or molar pregnancy (O00-O07, O08.3)
- obstetric (O75.1)
- traumatic (T79.4)

T81.2 Accidental puncture and laceration during a procedure, not elsewhere classified

Accidental perforation of:

blood vessel
 nerve
 organ
 by
 catheter endoscope instrument probe
 during a procedure

Excludes: damage from instruments during delivery (O70-O71) perforation, puncture or laceration caused by device or implant intentionally left in operation wound (T82-T85) specified complications classified elsewhere, such as broad ligament laceration syndrome [Allen-Masters] (N83.8)

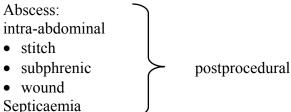
T81.3 Disruption of operation wound, not elsewhere classified

Dehiscence Rupture of operation wound

Excludes: disruption of:

- caesarean-section wound (O90.0)
- perineal obstetric wound (O90.1)

T81.4 Infection following a procedure, not elsewhere classified



Excludes: infection due to:

- infusion, transfusion and therapeutic injection (T80.2)
- prosthetic devices, implants and grafts (T82.6-T82.7, T83.5-T83.6, T84.5-T84.7, T85.7) obstetric surgical wound infection (O86.0)

T81.5 Foreign body accidentally left in body cavity or operation wound following a procedure

Adhesions Obstruction Perforation due to foreign body accidentally left in operation wound or body cavity

Excludes:

obstruction or perforation due to prosthetic devices and implants intentionally left in body (T82.0-T82.5, T83.0-T83.4, T84.0-T84.4, T85.0-T85.6)

T81.6 Acute reaction to foreign substance accidentally left during a procedure Peritonitis:

- aseptic
- chemical

T81.7 Vascular complications following a procedure, not elsewhere classified Air embolism following procedure NEC

Excludes: embolism:

- complicating:
 - abortion or ectopic or molar pregnancy (O00-O07, O08.2)
 - pregnancy, childbirth and the puerperium (O88.-)
- due to prosthetic devices, implants and grafts (T82.8, T83.8, T84.8, T85.8)
- following infusion, transfusion and therapeutic injection (T80.0)
- traumatic (T79.0)

T81.8 Other complications of procedures, not elsewhere classified

Complication of inhalation therapy Emphysema (subcutaneous) resulting from a procedure Persistent postoperative fistula

Excludes: hypothermia following anaesthesia (T88.5) malignant hyperthermia due to anaesthesia (T88.3)

T81.9 Unspecified complication of procedure

T82

Complications of cardiac and vascular prosthetic devices, implants and grafts

Excludes: failure and rejection of transplanted organs and tissues (T86.-)

T82.0 Mechanical complication of heart valve prosthesis

Breakdown (mechanical)
Displacement
Failure
Leakage
Malposition
Obstruction, mechanical
Perforation
Protrusion

due to heart valve prosthesis

T82.1 Mechanical complication of cardiac electronic device

Conditions listed in T82.0 due to:

• electrodes

Rupture

• pulse generator (battery)

T82.2 Mechanical complication of coronary artery bypass and valve grafts Conditions listed in T82.0 due to coronary artery bypass and valve grafts

T82.3 Mechanical complication of other vascular grafts

Conditions listed in T82.0 due to:

- aortic (bifurcation) graft (replacement)
- arterial (carotid) (femoral) graft (bypass)

T82.4 Mechanical complication of vascular dialysis catheter

Conditions listed in T82.0 due to vascular dialysis catheter

Excludes: mechanical complication of intraperitoneal dialysis catheter (T85.6)

T82.5 Mechanical complication of other cardiac and vascular devices and implants Conditions listed in T82.0 due to:

- arteriovenous:
 - fistulashuntsurgically created
- artificial heart
- balloon (counterpulsation) device
- infusion catheter
- umbrella device

Excludes: mechanical complication of epidural and subdural infusion catheter (T85.6)

T82.6 Infection and inflammatory reaction due to cardiac valve prosthesis

T82.7 Infection and inflammatory reaction due to other cardiac and vascular devices, implants and grafts

T82.8 Other complications of cardiac and vascular prosthetic devices, implants and grafts

Complication Embolism Fibrosis Haemorrhage Pain Stenosis Thrombosis

due to cardiac and vascular prosthetic devices, implants and grafts

T82.9 Unspecified complication of cardiac and vascular prosthetic device, implant and graft

Complications of genitourinary prosthetic devices, implants and grafts Excludes: failure and rejection of transplanted organs and tissues (T86.-)

T83.0 Mechanical complication of urinary (indwelling) catheter Conditions listed in T82.0 due to:

- catheter:
 - cystostomy
 - urethral, indwelling

T83.1	Mechanical complication of other urinary devices and implants Conditions listed in T82.0 due to: • urinary: • electronic stimulator device • sphincter implant • stent				
T83.2	Mechanical complication of graft of urinary organ Conditions listed in T82.0 due to graft of urinary organ				
T83.3	Mechanical complication of intrauterine contraceptive device Conditions listed in T82.0 due to intrauterine contraceptive device				
T83.4	Mechanical complication of other prosthetic devices, implants and grafts in genital tract Conditions listed in T82.0 due to (implanted) penile prosthesis				
T83.5	Infection and inflammatory reaction due to prosthetic device, implant and graft in urinary system				
T83.6	Infection and inflammatory reaction due to prosthetic device, implant and graft in genital tract				
T83.8	Other complications of genitourinary prosthetic devices, implants and grafts Conditions listed in T82.8 due to genitourinary prosthetic devices, implants and grafts				
T83.9	Unspecified complication of genitourinary prosthetic device, implant and graft				
T84	Complications of internal orthopaedic prosthetic devices, implants and grafts <i>Excludes:</i> failure and rejection of transplanted organs and tissues (T86) fracture of bone following insertion of orthopaedic implant, joint prosthesis or bone plate (M96.6)				
T84.0	Mechanical complication of internal joint prosthesis Conditions listed in T82.0 due to joint prosthesis				
T84.1	Mechanical complication of internal fixation device of bones of limb Conditions listed in T82.0 due to internal fixation device of bones of limb				

T84.2	Mechanical complication of internal fixation device of other bones Conditions listed in T82.0 due to internal fixation device of other bones					
T84.3	 Mechanical complication of other bone devices, implants and grafts Conditions listed in T82.0 due to: bone graft electronic bone stimulator 					
T84.4	Mechanical complication of other internal orthopaedic devices, implants and grafts Conditions listed in T82.0 due to muscle and tendon graft					
T84.5	Infection and inflammatory reaction due to internal joint prosthesis					
T84.6	Infection and inflammatory reaction due to internal fixation device [any site]					
T84.7	Infection and inflammatory reaction due to other internal orthopaedic prosthetic devices, implants and grafts					
T84.8	Other complications of internal orthopaedic prosthetic devices, implants and grafts Conditions listed in T82.8 due to internal orthopaedic prosthetic devices, implants and grafts					
T84.9	Unspecified complication of internal orthopaedic prosthetic device, implant and graft					
T85	Complications of other internal prosthetic devices, implants and grafts <i>Excludes:</i> failure and rejection of transplanted organs and tissues (T86)					
T85.0	Mechanical complication of ventricular intracranial (communicating) shunt Conditions listed in T82.0 due to ventricular intracranial (communicating) shunt					
T85.1	Mechanical complication of implanted electronic stimulator of nervous system Conditions listed in T82.0 due to electronic neurostimulator (electrode) of: • brain • peripheral nerve • spinal cord					

T85.2 Mechanical complication of intraocular lens

Conditions listed in T82.0 due to intraocular lens

T85.3 Mechanical complication of other ocular prosthetic devices, implants and grafts

Conditions listed in T82.0 due to:

- corneal graft
- prosthetic orbit of eye

T85.4 Mechanical complication of breast prosthesis and implant

Conditions listed in T82.0 due to breast prosthesis and implant

T85.5 Mechanical complication of gastrointestinal prosthetic devices, implants and grafts

Conditions listed in T82.0 due to:

- bile-duct prosthesis
- oesophageal anti-reflux device

T85.6 Mechanical complication of other specified internal prosthetic devices, implants and grafts

Conditions listed in T82.0 due to:

- epidural and subdural infusion catheter
- intraperitoneal dialysis catheter
- nonabsorbable surgical material NOS
- permanent sutures

Excludes: mechanical complication of permanent (wire) suture used in bone repair (T84.1-T84.2)

T85.7 Infection and inflammatory reaction due to other internal prosthetic devices, implants and grafts

T85.8 Other complications of internal prosthetic devices, implants and grafts, not elsewhere classified

Conditions listed in T82.8 due to internal prosthetic devices, implants and grafts NEC

T85.9 Unspecified complication of internal prosthetic device, implant and graft Complication of internal prosthetic device, implant and graft NOS

INTERNATIONAL CLASSIFICATION OF DISEASES

T86	Failure and rejection of transplanted organs and tissues					
T86.0	Bone-marrow transplant rejection Graft-versus-host reaction or disease					
T86.1	Kidney transplant failure and rejection					
T86.2	Heart transplant failure and rejection Excludes: complication of: • artificial heart device (T82.5) • heart-lung transplant (T86.3)					
T86.3	Heart-lung transplant failure and rejection					
T86.4	Liver transplant failure and rejection					
T86.8	Failure and rejection of other transplanted organs and tissues Transplant failure or rejection of: • bone • intestine • lung • pancreas • skin (allograft) (autograft)					
T86.9	Failure and rejection of unspecified transplanted organ and tissue					
T87	Complications peculiar to reattachment and amputation					
T87.0	Complications of reattached (part of) upper extremity					
T87.1	Complications of reattached (part of) lower extremity					
T87.2	Complications of other reattached body part					
T87.3	Neuroma of amputation stump					
T87.4	Infection of amputation stump					

T87.5 Necrosis of amputation stump

T87.6 Other and unspecified complications of amputation stump

Amputation stump:

- contracture (flexion)(of next proximal joint)
- haematoma
- oedema

T88

Excludes: phantom limb syndrome (G54.6-G54.7)

Other complications of surgical and medical care, not elsewhere classified

Excludes: accidental puncture or laceration during a procedure (T81.2) complications following:

- infusion, transfusion and therapeutic injection (T80.-)
- procedure NEC (T81.-)

specified complications classified elsewhere, such as:

- complications of:
 - anaesthesia in:
 - labour and delivery (O74.-)
 - pregnancy (O29.-)
 - puerperium (O89.-)
 - devices, implants and grafts (T82-T85)
 - obstetric surgery and procedures (O75.4)
- dermatitis due to drugs and medicaments (L23.3, L24.4, L25.1, L27.0-L27.1)
- poisoning and toxic effects of drugs and chemicals (T36-T65)

T88.0 Infection following immunization

Sepsis Septicaemia following immunization

T88.1 Other complications following immunization, not elsewhere classified

Rash following immunization

Excludes: anaphylactic shock due to serum (T80.5) other serum reactions (T80.6)

postimmunization:

- arthropathy (M02.2)
- encephalitis (G04.0)

T88.2 Shock due to anaesthesia

Shock due to anaesthesia in which the correct substance was properly administered

Excludes: complications of anaesthesia (in):

- from overdose or wrong substance given (T36-T50)
- labour and delivery (O74.-)
- pregnancy (O29.-)
- puerperium (O89.-)

postoperative shock NOS (T81.1)

T88.3 Malignant hyperthermia due to anaesthesia

T88.4 Failed or difficult intubation

T88.5 Other complications of anaesthesia

Hypothermia following anaesthesia

T88.6 Anaphylactic shock due to adverse effect of correct drug or medicament

properly administered

Excludes: anaphylactic shock due to serum (T80.5)

T88.7 Unspecified adverse effect of drug or medicament

Adverse effect of Allergic reaction to Hypersensitivity to Idiosyncracy to

correct drug or medicament properly administered

Drug:

- hypersensitivity NOS
- reaction NOS

Excludes: specified adverse effects of drugs and medicaments

(A00-R99,T80-T88.6, T88.8)

T88.8 Other specified complications of surgical and medical care, not elsewhere classified

T88.9 Complication of surgical and medical care, unspecified

Excludes: adverse effect NOS (T78.9)

Sequelae of injuries, of poisoning and of other consequences of external causes (T90-T98)

Note:

Categories T90-T98 are to be used to indicate conditions in S00-S99 and T00-T88 as the cause of late effects, which are themselves classified elsewhere. The "sequelae" include those specified as such, or as late effects, and those present one year or more after the acute injury.

Not to be used for chronic poisoning and harmful exposure. Code these to current poisoning and harmful exposure.

T90	Sequelae of injuries of head
Т90.0	Sequelae of superficial injury of head Sequelae of injury classified to S00
T90.1	Sequelae of open wound of head Sequelae of injury classifiable to S01
T90.2	Sequelae of fracture of skull and facial bones Sequelae of injury classifiable to S02
T90.3	Sequelae of injury of cranial nerves Sequelae of injury classifiable to S04
T90.4	Sequelae of injury of eye and orbit Sequelae of injury classifiable to S05
T90.5	Sequelae of intracranial injury Sequelae of injury classifiable to S06
T90.8	Sequelae of other specified injuries of head Sequelae of injury classifiable to S03, S07-S08 and S09.0-S09.8
T90.9	Sequelae of unspecified injury of head Sequelae of injury classifiable to S09.9

T91	Sequelae of injuries of neck and trunk				
T91.0	Sequelae of superficial injury and open wound of neck and trunk Sequelae of injury classifiable to S10-S11, S20-S21, S30-S31 and T09.0-T09.1				
T91.1	Sequelae of fracture of spine Sequelae of injury classifiable to S12, S22.0-S22.1, S32.0, S32.7 and T08				
T91.2	Sequelae of other fracture of thorax and pelvis Sequelae of injury classifiable to S22.2-S22.9, S32.1-S32.5 and S32.8				
T91.3	Sequelae of injury of spinal cord Sequelae of injury classifiable to S14.0-S14.1, S24.0-S24.1, S34.0-S34.1 and T09.3				
T91.4	Sequelae of injury of intrathoracic organs Sequelae of injury classifiable to S26-S27				
T91.5	Sequelae of injury of intra-abdominal and pelvic organs Sequelae of injury classifiable to S36-S37				
Т91.8	Sequelae of other specified injuries of neck and trunk Sequelae of injury classifiable to S13, S14.2-S14.6, S15-S18, S19.7-S19.8, S23, S24.2-S24.6, S25, S28, S29.0-S29.8, S33, S34.2-S34.8, S35, S38 S39.0-S39.8, T09.2 and T09.4 -T09.8				
T91.9	Sequelae of unspecified injury of neck and trunk Sequelae of injury classifiable to S19.9, S29.9, S39.9 and T09.9				
T92	Sequelae of injuries of upper limb				
T92.0	Sequelae of open wound of upper limb Sequelae of injury classifiable to S41, S51, S61 and T11.1				
T92.1	Sequelae of fracture of arm Sequelae of injury classifiable to S42, S52 and T10				
T92.2	Sequelae of fracture at wrist and hand level Sequelae of injury classifiable to S62				

Т92.3	Sequelae of dislocation, sprain and strain of upper limb Sequelae of injury classifiable to S43, S53, S63 and T11.2					
Т92.4	Sequelae of injury of nerve of upper limb Sequelae of injury classifiable to S44, S54, S64 and T11.3					
T92.5	Sequelae of injury of muscle and tendon of upper limb Sequelae of injury classifiable to S46, S56, S66 and T11.5					
Т92.6	Sequelae of crushing injury and traumatic amputation of upper limb Sequelae of injury classifiable to S47-S48, S57-S58, S67-S68 and T11.6					
T92.8	Sequelae of other specified injuries of upper limb Sequelae of injury classifiable to S40, S45, S49.7-S49.8, S50, S55, S59.7-S59.8, S60, S65, S69.7-S69.8, T11.0, T11.4 and T11.8					
Т92.9	Sequelae of unspecified injury of upper limb Sequelae of injury classifiable to S49.9, S59.9, S69.9 and T11.9					
T93	Sequelae of injuries of lower limb					
Т93.0	Sequelae of open wound of lower limb Sequelae of injury classifiable to S71, S81, S91 and T13.1					
T93.1	Sequelae of fracture of femur Sequelae of injury classifiable to S72					
Т93.2	Sequelae of other fractures of lower limb Sequelae of injury classifiable to S82, S92 and T12					
Т93.3	Sequelae of dislocation, sprain and strain of lower limb Sequelae of injury classifiable to S73, S83, S93 and T13.2					
Т93.4	Sequelae of injury of nerve of lower limb Sequelae of injury classifiable to S74, S84, S94 and T13.3					
T93.5	Sequelae of injury of muscle and tendon of lower limb Sequelae of injury classifiable to S76, S86, S96 and T13.5					

INTERNATIONAL CLASSIFICATION OF DISEASES

Т93.6	Sequelae of crushing injury and traumatic amputation of lower limb Sequelae of injury classifiable to S77-S78, S87-S88, S97-S98 and T13.6					
Т93.8	Sequelae of other specified injuries of lower limb Sequelae of injury classifiable to S70, S75, S79.7-S79.8, S80, S85, S89.7-S89.8, S90, S95, S99.7-S99.8, T13.0, T13.4 and T13.8					
Т93.9	Sequelae of unspecified injury of lower limb Sequelae of injury classifiable to S79.9, S89.9, S99.9 and T13.9					
T94	Sequelae of injuries involving multiple and unspecified body regions					
T94.0	Sequelae of injuries involving multiple body regions Sequelae of injury classifiable to T00-T07					
T94.1	Sequelae of injuries, not specified by body regions Sequelae of injury classifiable to T14					
T95	Sequelae of burns, corrosions and frostbite					
T95.0	Sequelae of burn, corrosion and frostbite of head and neck Sequelae of injury classifiable to T20, T33.01, T34.01 and T35.2					
T95.1	Sequelae of burn, corrosion and frostbite of trunk Sequelae of injury classifiable to T21, T33.23, T34.23 and T35.3					
T95.2	Sequelae of burn, corrosion and frostbite of upper limb Sequelae of injury classifiable to T22-T23, T33.45, T34.45 and T35.4					
T95.3	Sequelae of burn, corrosion and frostbite of lower limb Sequelae of injury classifiable to T24-T25, T33.68, T34.68 and T35.5					
T95.4	Sequelae of burn and corrosion classifiable only according to extent of body surface involved Sequelae of injury classifiable to T31-T32					
T95.8	Sequelae of other specified burn, corrosion and frostbite Sequelae of injury classifiable T26-T29, T35.0-T35.1 and T35.6					
T95.9	Sequelae of unspecified burn, corrosion and frostbite Sequelae of injury classifiable to T30, T33.9, T34.9 and T35.7					

T96	Sequelae of poisoning by drugs, medicaments and biological substances Sequelae of poisoning classifiable to T36-T50
T97	Sequelae of toxic effects of substances chiefly nonmedicinal as to source Sequelae of toxic effects classifiable to T51-T65
T98	Sequelae of other and unspecified effects of external causes
T98.0	Sequelae of effects of foreign body entering through natural orifice Sequelae of effects classifiable to T15-T19
T98.1	Sequelae of other and unspecified effects of external causes Sequelae of effects classifiable to T66-T78
T98.2	Sequelae of certain early complications of trauma Sequelae of complications classifiable to T79
Т98.3	Sequelae of complications of surgical and medical care, not elsewhere classified Sequelae of complications classifiable to T80-T88

External causes of morbidity and mortality (V01-Y89)

This chapter, which in previous revisions of ICD constituted a supplementary classification, permits the classification of environmental events and circumstances as the cause of injury, poisoning and other adverse effects. Where a code from this section is applicable, it is intended that it shall be used in addition to a code from another chapter of the Classification indicating the nature of the condition. Most often, the condition will be classifiable to Chapter XIX, Injury, poisoning and certain other consequences of external causes (S00-T98). Causes of death should preferably be tabulated according to both Chapter XIX and Chapter XX, but if only one code is tabulated then the code from Chapter XX should be used in preference. Other conditions that may be stated to be due to external causes are classified in Chapters I to XVIII. For these conditions, codes from Chapter XX should be used to provide additional information for multiple-condition analysis only.

Categories for sequelae of external causes of morbidity and mortality are included at Y85-Y89.

This chapter contains the following blocks:

V01-X59	Accidents		
	V01-V99	Transport a	ccidents
		V01-V09	Pedestrian injured in transport accident
		V10-V19	Pedal cyclist injured in transport accident
		V20-V29	Motorcycle rider injured in transport accident
		V30-V39	Occupant of three-wheeled motor vehicle injured in transport accident
		V40-V49	Car occupant injured in transport accident
		V50-V59	Occupant of pick-up truck or van injured in transport accident
		V60-V69	Occupant of heavy transport vehicle injured in transport accident
		V70-V79	Bus occupant injured in transport accident
		V80-V89	Other land transport accidents
		V90-V94	Water transport accidents
		V95-V97	Air and space transport accidents
		V98-V99	Other and unspecified transport accidents

INTERNATIONAL CLASSIFICATION OF DISEASES

	W00-X59	Other extern	nal causes of accidental injury	
		W00-W19		
	,	W20-W49	Exposure to inanimate mechanical forces	
		W50-W64		
	,	W65-W74	Accidental drowning and submersion	
		W75-W84	Other accidental threats to breathing	
		W85-W99	Exposure to electric current, radiation and extreme ambient air	
			temperature and pressure	
	-	X00-X09	Exposure to smoke, fire and flames	
	-	X10-X19	Contact with heat and hot substances	
	-	X20-X29	Contact with venomous animals and plants	
	-	X30-X39	Exposure to forces of nature	
	-	X40-X49	Accidental poisoning by and exposure to noxious substances	
	-	X50-X57	Overexertion, travel and privation	
	•	X58-X59	Accidental exposure to other and unspecified factors	
X60-X84	Intentional	self-harm		
X85-Y09	Assault	Assault		
Y10-Y34	Event of undetermined intent			
Y35-Y36	Legal intervention and operations of war			
Y40-Y84	Complication	ons of medi	cal and surgical care	
	Y40-Y59 Drugs, medicaments and biological substances causing adverse effects in			
		therapeutic		
	Y60-Y69	Misadventu	res to patients during surgical and medical care	
		Medical de therapeutic	evices associated with adverse incidents in diagnostic and use	
	Y83-Y84	Surgical and	d other medical procedures as the cause of abnormal reaction of or of later complication, without mention of misadventure at the	
Y85-Y89	Sequelae of external causes of morbidity and mortality			

Place of occurrence code

The following fourth-character subdivisions are for use with categories W00-Y34 except Y06.- and Y07.- to identify the place of occurrence of the external cause where relevant:

.0 Home

Apartment

Boarding-house

Caravan [trailer] park, residential

Farmhouse

Home premises

House (residential)

Noninstitutional place of residence

Private:

- driveway to home
- garage
- garden to home
- yard to home

Swimming-pool in private house or garden

Excludes: abandoned or derelict house (.8)

home under construction but not yet occupied (.6)

institutional place of residence (.1)

.1 Residential institution

Children's home

Dormitory

Home for the sick

Hospice

Military camp

Nursing home

Old people's home

Orphanage

Pensioner's home

Prison

Reform school

.2 School, other institution and public administrative area

Building (including adjacent grounds) used by the general public or by a particular group of the public such as:

- assembly hall
- campus
- church
- cinema
- clubhouse
- college
- court-house
- dancehall
- day nursery
- gallery
- hospital
- institute for higher education
- kindergarten
- library
- movie-house
- museum
- music-hall
- opera-house
- post office
- public hall
- school (private)(public)(state)
- theatre
- university
- youth centre

Excludes: building under construction (.6)

residential institution (.1) sports and athletics area (.3)

.3 Sports and athletics area

Baseball field

Basketball-court

Cricket ground

Football field

Golf-course

Gymnasium

Hockey field

Riding-school

Skating-rink

Squash-court

Stadium

Swimming-pool, public

Tennis-court

Excludes: swimming-pool or tennis-court in private home or garden (.0)

.4 Street and highway

Freeway

Motorway

Pavement

Road

Sidewalk

.5 Trade and service area

Airport

Bank

Café

Casino

Garage (commercial)

Gas station

Hotel

Market

Office building

Petrol station

Radio or television station

Restaurant

Service station

Shop (commercial)

Shopping mall

Station (bus)(railway)

Store

Supermarket

Warehouse

Excludes: garage in private home (.0)

.6 Industrial and construction area

Building [any] under construction

Dockyard

Dry dock

Factory:

- building
- premises

Gasworks

Industrial yard

Mine

Oil rig and other offshore installations

Pit (coal)(gravel)(sand)

Power-station (coal)(nuclear)(oil)

Shipyard

Tunnel under construction

Workshop

.7 Farm

Farm:

- buildings
- land under cultivation

Ranch

Excludes: farmhouse and home premises of farm (.0)

.8 Other specified places

Beach

Campsite

Canal

Caravan site NOS

Derelict house

Desert

Dock NOS

Forest

Harbour

Hill

Lake

Marsh

Military training ground

Mountain

Park (amusement) (public)

Parking-lot and parking-place

Pond or pool

Prairie

Public place NOS

Railway line

River

Sea

Seashore

Stream

Swamp

Water reservoir

Zoo

.9 Unspecified place

Activity code

The following subclassification is provided for optional use in a supplementary character position with categories V01-Y34 to indicate the activity of the injured person at the time the event occurred. This subclassification should not be confused with, or be used instead of, the recommended fourth-character subdivisions provided to indicate the place of occurrence of events classifiable to W00-Y34.

0 While engaged in sports activity

Physical exercise with a described functional element such as:

- golf
- jogging
- riding
- school athletics
- skiing
- swimming
- trekking
- water-skiing

1 While engaged in leisure activity

Hobby activities

Leisure-time activities with an entertainment element such as going to the cinema, to a dance or to a party

Participation in sessions and activities of voluntary organizations

Excludes: sports activities (0)

2 While working for income

Paid work (manual)(professional) Transportation (time) to and from such activities Work for salary, bonus and other types of income

3 While engaged in other types of work

Domestic duties such as:

- caring for children and relatives
- cleaning
- cooking
- gardening
- household maintenance

Duties for which one would not normally gain an income Learning activities, e.g. attending school session or lesson Undergoing education

- 4 While resting, sleeping, eating or engaging in other vital activities Personal hygiene
- 8 While engaged in other specified activities
- 9 During unspecified activity

Accidents (V01-X59) Transport accidents (V01-V99)

Note:

This section is structured in 12 groups. Those relating to land transport accidents (V01-V89) reflect the victim's mode of transport and are subdivided to identify the victim's "counterpart" or the type of event. The vehicle of which the injured person is an occupant is identified in the first two characters since it is seen as the most important factor to identify for prevention purposes.

Excludes:

accidents to persons engaged in the maintenance or repair of transport equipment or vehicle not in motion unless injured by another vehicle in motion (W00-X59) accidents involving vehicles, but unrelated to the hazards associated with the means of transportation [e.g., injuries received in a fight on board ship; transport vehicle involved in a cataclysm; finger crushed when shutting car door] (W00-W59)

assault by crashing of motor vehicle (Y03.-) event of undetermined intent (Y31-Y33)

intentional self-harm (X81-X83)

Definitions related to transport accidents

- (a) A *transport accident* (V01-V99) is any accident involving a device designed primarily for, or being used at the time primarily for, conveying persons or goods from one place to another. Any object such as a coaster, skateboard, sled, trailer, or wagon being towed by any such device is considered a part of the specified device.
- (b) A *public highway* [trafficway] or *street* is the entire width between property lines (or other boundary lines) of land open to the public as a matter of right or custom for purposes of moving persons or property from one place to another. A *roadway* is that part of the public highway designed, improved and customarily used for vehicular traffic.

INTERNATIONAL CLASSIFICATION OF DISEASES

- (c) A *traffic accident* is any vehicle accident occurring on the public highway [i.e. originating on, terminating on, or involving a vehicle partially on the highway]. A vehicle accident is assumed to have occurred on the public highway unless another place is specified, except in the case of accidents involving only off-road motor vehicles, which are classified as nontraffic accidents unless the contrary is stated.
- (d) A *nontraffic accident* is any vehicle accident that occurs entirely in any place other than a public highway.
- (e) A *pedestrian* is any person involved in an accident who was not at the time of the accident riding in or on a motor vehicle, railway train, streetcar or animal-drawn or other vehicle, or on a pedal cycle or animal.

Includes: person:

- changing tire of vehicle
- making adjustment to motor of vehicle
- on foot

user of a pedestrian conveyance such as:

- baby carriage
- ice-skates
- perambulator
- push-cart
- push-chair
- roller-skates
- scooter
- skateboard
- skis
- sled
- wheelchair (powered)
- (f) A *driver* is an occupant of a transport vehicle who is operating or intending to operate it.
- (g) A passenger is any occupant of a transport vehicle other than the driver.

Excludes: person travelling on outside of vehicle - see definition (h)

(h) A *person on outside of vehicle* is any person being transported by a vehicle but not occupying the space normally reserved for the driver or passengers, or the space intended for the transport of property.

Includes: person (travelling on):

- bodywork
- bumper [fender]
- hanging on outside
- roof (rack)
- running-board
- step
- (i) A *pedal cycle* is any land transport vehicle operated solely by pedals.

Includes: bicycle

tricycle

Excludes: motorized bicycle - see definition (k)

- (j) A *pedal cyclist* is any person riding on a pedal cycle or in a sidecar or trailer attached to such a vehicle.
- (k) A *motorcycle* is a two-wheeled motor vehicle with one or two riding saddles and sometimes with a third wheel for the support of a sidecar. The sidecar is considered part of the motorcycle.

Includes: moped

motor scooter motorcycle:

- NOS
- combination
- with sidecar motorized bicycle

speed-limited motor-driven cycle

Excludes: motor-driven tricycle - see definition (n)

(l) A *motorcycle rider* is any person riding on a motorcycle or in a sidecar or trailer attached to such a vehicle.

INTERNATIONAL CLASSIFICATION OF DISEASES

(m) A *motorcyclist* is the driver of a motorcycle.

(n) A three-wheeled motor vehicle is a motorized tricycle designed primarily for on-road use.

Includes: motor-driven tricycle

motorized rickshaw three-wheeled motor car

Excludes: motorcycle with sidecar - see definition (k)

special all-terrain vehicle - see definition (y)

(o) A *car* [*automobile*] is a four-wheeled motor vehicle designed primarily for carrying up to 10 persons. A trailer or caravan being towed by a car is considered a part of the car.

Includes: minibus

- (p) A motor vehicle may refer to various transport vehicles. The local usage of the terms should be established to determine the appropriate code. If the terms are used ambiguously, use the code for "unspecified". A trailer or caravan being towed by a vehicle is considered a part of the vehicle.
- (q) A *pick-up truck* or *van* is a four- or six-wheeled motor vehicle designed primarily for carrying property, weighing less than the local limit for classification as a heavy goods vehicle, and not requiring a special driver's license.
- (r) A *heavy transport vehicle* is a motor vehicle designed primarily for carrying property, meeting local criteria for classification as a heavy goods vehicle in terms of curbside weight (usually above 3500 kg), and requiring a special driver's license.
- (s) A *bus* is a motor vehicle designed or adapted primarily for carrying more than 10 persons, and requiring a special driver's license.

Includes: coach

(t) A *railway train* or *railway vehicle* is any device, with or without cars coupled to it, designed for traffic on a railway.

Includes: interurban:

- electric car \(\) (operated chiefly on its own right-of-way,
- streetcar not open to other traffic) railway train, any power [diesel] [electric] [steam]:
- funicular
- monorail or two-rail
- subterranean or elevated

other vehicle designed to run on a railway track

Excludes: interurban electric cars [streetcars] specified to be operating on a

right-of-way that forms part of the public street or highway -

see definition (u)

(u) A *streetcar* is a device designed and used primarily for transporting persons within a municipality, running on rails, usually subject to normal traffic control signals, and operated principally on a right-of-way that forms part of the roadway. A trailer being towed by a streetcar is considered a part of the streetcar.

Includes: interurban electric car or streetcar, when specified to be operating on a

street or public highway

tram (car) trolley (car)

(v) A *special vehicle mainly used on industrial premises* is a motor vehicle designed primarily for use within the buildings and premises of industrial or commercial establishments.

Includes: battery-powered:

• airport passenger vehicle

• truck (baggage) (mail)

coal-car in mine forklift (truck) logging car

self-propelled truck, industrial station baggage truck (powered)

tram, truck or tub (powered) in mine or quarry

Excludes: accident(s) not occurring on highway (W31)

(w) A special vehicle mainly used in agriculture is a motor vehicle designed specifically for use in farming and agriculture (horticulture), for example to work the land, tend and harvest crops and transport materials on the farm.

Includes: combine harvester

self-propelled farm machinery

tractor (and trailer)

Excludes: accident(s) not occurring on highway (W30)

(x) A *special construction vehicle* is a motor vehicle designed specifically for use in the construction (and demolition) of roads, buildings and other structures.

Includes: bulldozer

digger

dumper truck earth-leveller mechanical shovel

road-roller

Excludes: accident(s) not occurring on highway (W31)

(y) A *special all-terrain vehicle* is a motor vehicle of special design to enable it to negotiate rough or soft terrain or snow. Examples of special design are high construction, special wheels and tires, tracks, and support on a cushion of air.

Includes: hovercraft on land or swamp

snowmobile

Excludes: hovercraft on open water - see definition (aa)

- (z) A vehicle is considered to be a motor vehicle when accident occurred on a public highway [i.e., originating, terminating or involving vehicle partially on the highway].
- (aa) A watercraft is any device for transporting passengers or goods on water.

Includes: hovercraft NOS

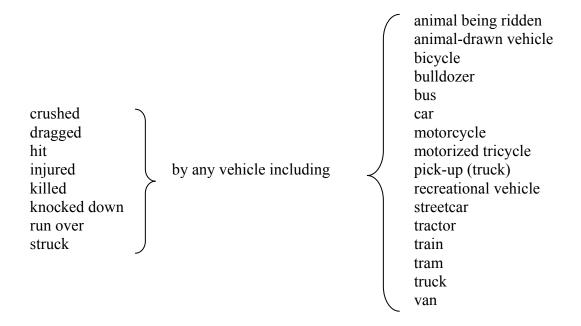
(bb) An *aircraft* is any device for transporting passengers or goods in the air.

Classification and coding instructions for transport accidents

- 1. If an event is unspecified as to whether it was a traffic or a nontraffic accident, it is assumed to be:
 - (a) A traffic accident when the event is classifiable to categories V02-V04, V10-V82 and V87
 - (b) A nontraffic accident when the event is classifiable to categories V83-V86. For these categories the victim is either a pedestrian, or an occupant of a vehicle designed primarily for off-road use.
- 2. When accidents involving more than one kind of transport are reported, the following order of precedence should be used:

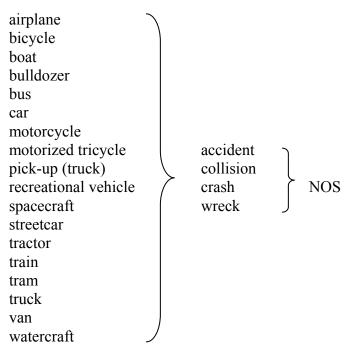
```
aircraft and spacecraft (V95-V97) watercraft (V90-V94) other modes of transport (V01-V89, V98-V99)
```

3. Where transport accident descriptions do not specify the victim as being a vehicle occupant and the victim is described as:



classify the victim as a pedestrian (categories V01-V09).

4. Where transport accident descriptions do not indicate the victim's role, such as:



classify the victim as an occupant or rider of the vehicle mentioned.

If more than one vehicle is mentioned, do not make any assumption as to which vehicle was occupied by the victim unless the vehicles are the same. Instead, code to the appropriate categories V87-V88, V90-V94, V95-V97, taking into account the order of precedence given in note 2.

5. Where a transport accident, such as:

vehicle (motor) (nonmotor):

- failing to make curve
- going out of control (due to):
 - burst tire [blowout]
 - driver falling asleep
 - driver inattention
 - excessive speed
 - failure of mechanical part

resulted in a subsequent collision, classify the accident as a collision. If an accident other than a collision resulted, classify it as a noncollision accident according to the vehicle type involved.

6. Where a transport accident involving a vehicle in motion for these listed conditions:

```
accidental poisoning from exhaust gas generated by breakage of any part of explosion of any part of fall, jump or being accidentally pushed from fire starting in hit by object thrown into or onto injured by being thrown against some part of, or object in injury from moving part of object falling in or on
```

resulted in a subsequent collision, classify the accident as a collision. If an accident other than a collision resulted, classify it as a noncollision accident according to the vehicle type involved.

7. Land transport accidents described as:

collision (due to loss of control) (on highway) between vehicle and:

```
abutment (bridge) (overpass)
fallen stone
guard rail or boundary fence
inter-highway divider
landslide (not moving)
                                                       are included in
object thrown in front of motor vehicle
                                                         V17.-, V27.-,
safety island
                                                         V37.-, V47.-, V57.-,
                                                         V67.- and V77.-
tree
traffic sign or marker (temporary)
utility pole
wall of cut made for road
other object, fixed, movable or moving
```

overturning (without collision) are included in V18.-, V28.-, V38.-, V48.-, V58.-, V68.-, and V78.-

collision with animal (herded) (unattended) are included in V10.-, V20.-, V30.-, V40.-, V50.-, V60.-, and V70.-

collision with animal-drawn vehicle or animal being ridden are included in V16.-, V26.-, V36.-, V46.-, V56.-, V66.-, and V76.-.

Pedestrian injured in transport accident (V01-V09)

Excludes: collision of pedestrian (conveyance) with other pedestrian (conveyance) (W51.-)

• with subsequent fall (W03.-)

The following fourth-character subdivisions are for use with categories V01-V06:

- .0 Nontraffic accident
- .1 Traffic accident
- .9 Unspecified whether traffic or nontraffic accident

	.9 Unspecified whether traffic or nontraffic accident
V01	Pedestrian injured in collision with pedal cycle
V02	Pedestrian injured in collision with two- or three-wheeled motor vehicle
V03	Pedestrian injured in collision with car, pick-up truck or van
V04	Pedestrian injured in collision with heavy transport vehicle or bus
V05	Pedestrian injured in collision with railway train or railway vehicle
V06	Pedestrian injured in collision with other nonmotor vehicle Includes: collision with animal-drawn vehicle, animal being ridden, streetcar
V09	Pedestrian injured in other and unspecified transport accidents Includes: pedestrian injured by special vehicle
V09.0	Pedestrian injured in nontraffic accident involving other and unspecified motor vehicles
V09.1	Pedestrian injured in unspecified nontraffic accident
V09.2	Pedestrian injured in traffic accident involving other and unspecified motor vehicles
V09.3	Pedestrian injured in unspecified traffic accident
V09.9	Pedestrian injured in unspecified transport accident

Pedal cyclist injured in transport accident (V10-V19)

The following fourth-character subdivisions are for use with categories V10-V18:

- .0 Driver injured in nontraffic accident
- .1 Passenger injured in nontraffic accident
- .2 Unspecified pedal cyclist injured in nontraffic accident
- .3 Person injured while boarding or alighting
- .4 Driver injured in traffic accident
- .5 Passenger injured in traffic accident
- .9 Unspecified pedal cyclist injured in traffic accident

	is careful to the point of the
V10	Pedal cyclist injured in collision with pedestrian or animal <i>Excludes:</i> collision with animal-drawn vehicle or animal being ridden (V16)
V11	Pedal cyclist injured in collision with other pedal cycle
V12	Pedal cyclist injured in collision with two- or three-wheeled motor vehicle
V13	Pedal cyclist injured in collision with car, pick-up truck or van
V14	Pedal cyclist injured in collision with heavy transport vehicle or bus
V15	Pedal cyclist injured in collision with railway train or railway vehicle

V16 Pedal cyclist injured in collision with other nonmotor vehicle

Includes: collision with animal-drawn vehicle, animal being ridden, streetcar

- Pedal cyclist injured in collision with fixed or stationary object
- Pedal cyclist injured in noncollision transport accident

 Includes: fall or thrown from pedal cycle (without antecedent collision) overturning:
 - NOS
 - without collision

V19	Pedal cyclist injured in other and unspecified transport accidents
V19.0	Driver injured in collision with other and unspecified motor vehicles in nontraffic accident
V19.1	Passenger injured in collision with other and unspecified motor vehicles in nontraffic accident
V19.2	Unspecified pedal cyclist injured in collision with other and unspecified motor vehicles in nontraffic accident Pedal cycle collision NOS, nontraffic
V19.3	Pedal cyclist [any] injured in unspecified nontraffic accident Pedal cycle accident NOS, nontraffic Pedal cyclist injured in nontraffic accident NOS
V19.4	Driver injured in collision with other and unspecified motor vehicles in traffic accident
V19.5	Passenger injured in collision with other and unspecified motor vehicles in traffic accident
V19.6	Unspecified pedal cyclist injured in collision with other and unspecified motor vehicles in traffic accident Pedal cycle collision NOS (traffic)
V19.8	Pedal cyclist [any] injured in other specified transport accidents Trapped by part of pedal cycle
V19.9	Pedal cyclist [any] injured in unspecified traffic accident Pedal cycle accident NOS

Motorcycle rider injured in transport accident (V20-V29)

Includes: moped

motorcycle with sidecar motorized bicycle motor scooter

Excludes: three-wheeled motor vehicle (V30-V39)

The following fourth-character subdivisions are for use with categories V20-V28:

- .0 Driver injured in nontraffic accident
- .1 Passenger injured in nontraffic accident
- .2 Unspecified motorcycle rider injured in nontraffic accident
- .3 Person injured while boarding or alighting
- .4 Driver injured in traffic accident
- .5 Passenger injured in traffic accident
- .9 Unspecified motorcycle rider injured in traffic accident
- Motorcycle rider injured in collision with pedestrian or animal Excludes: collision with animal-drawn vehicle or animal being ridden (V26.-) Motorcycle rider injured in collision with pedal cycle Motorcycle rider injured in collision with two- or three-wheeled motor vehicle **V22** Motorcycle rider injured in collision with car, pick-up truck or van **V23** V24 Motorcycle rider injured in collision with heavy transport vehicle or bus V25 Motorcycle rider injured in collision with railway train or railway vehicle Motorcycle rider injured in collision with other nonmotor vehicle **V26** Includes: collision with animal-drawn vehicle, animal being ridden, streetcar
 - Motorcycle rider injured in collision with fixed or stationary object

V28	Motorcycle rider injured in noncollision transport accident Includes: fall or thrown from motorcycle (without antecedent collision) overturning: • NOS • without collision
V29	Motorcycle rider injured in other and unspecified transport accidents
V29.0	Driver injured in collision with other and unspecified motor vehicles in nontraffic accident
V29.1	Passenger injured in collision with other and unspecified motor vehicles in nontraffic accident
V29.2	Unspecified motorcycle rider injured in collision with other and unspecified motor vehicles in nontraffic accident Motorcycle collision NOS, nontraffic
V29.3	Motorcycle rider [any] injured in unspecified nontraffic accident Motorcycle accident NOS, nontraffic Motorcycle rider injured in nontraffic accident NOS
V29.4	Driver injured in collision with other and unspecified motor vehicles in traffic accident
V29.5	Passenger injured in collision with other and unspecified motor vehicles in traffic accident
V29.6	Unspecified motorcycle rider injured in collision with other and unspecified motor vehicles in traffic accident Motorcycle collision NOS (traffic)
V29.8	Motorcycle rider [any] injured in other specified transport accidents Trapped by part of motorcycle
V29.9	Motorcycle rider [any] injured in unspecified traffic accident Motorcycle accident NOS

Occupant of three-wheeled motor vehicle injured in transport accident (V30-V39)

Includes: motorized tricycle

Excludes: motorcycle with sidecar (V20-V29)

vehicle designed primarily for off-road use (V86.-)

The following fourth-character subdivisions are for use with categories V30-V38:

- .0 Driver injured in nontraffic accident
- .1 Passenger injured in nontraffic accident
- .2 Person on outside of vehicle injured in nontraffic accident
- .3 Unspecified occupant of three-wheeled motor vehicle injured in nontraffic accident
- .4 Person injured while boarding or alighting
- .5 Driver injured in traffic accident
- .6 Passenger injured in traffic accident
- .7 Person on outside of vehicle injured in traffic accident
- .9 Unspecified occupant of three-wheeled motor vehicle injured in traffic accident
- Occupant of three-wheeled motor vehicle injured in collision with pedestrian or animal

Excludes: collision with animal-drawn vehicle or animal being ridden (V36.-)

- Occupant of three-wheeled motor vehicle injured in collision with pedal cycle
- Occupant of three-wheeled motor vehicle injured in collision with two- or three-wheeled motor vehicle
- Occupant of three-wheeled motor vehicle injured in collision with car, pick-up truck or van
- Occupant of three-wheeled motor vehicle injured in collision with heavy transport vehicle or bus
- Occupant of three-wheeled motor vehicle injured in collision with railway train or railway vehicle
- Occupant of three-wheeled motor vehicle injured in collision with other nonmotor vehicle

Includes: collision with animal-drawn vehicle, animal being ridden, streetcar

V37	Occupant of three-wheeled motor vehicle injured in collision with fixed or stationary object
V38	Occupant of three-wheeled motor vehicle injured in noncollision transport accident Includes: fall or thrown from three-wheeled motor vehicle overturning: • NOS • without collision
V39	Occupant of three-wheeled motor vehicle injured in other and unspecified transport accidents
V39.0	Driver injured in collision with other and unspecified motor vehicles in nontraffic accident
V39.1	Passenger injured in collision with other and unspecified motor vehicles in nontraffic accident
V39.2	Unspecified occupant of three-wheeled motor vehicle injured in collision with other and unspecified motor vehicles in nontraffic accident Collision NOS involving three-wheeled motor vehicle, nontraffic
V39.3	Occupant [any] of three-wheeled motor vehicle injured in unspecified nontraffic accident Accident NOS involving three-wheeled motor vehicle, nontraffic Occupant of three-wheeled motor vehicle injured in nontraffic accident NOS
V39.4	Driver injured in collision with other and unspecified motor vehicles in traffic accident
V39.5	Passenger injured in collision with other and unspecified motor vehicles in traffic accident
V39.6	Unspecified occupant of three-wheeled motor vehicle injured in collision with other and unspecified motor vehicles in traffic accident Collision NOS involving three-wheeled motor vehicle (traffic)

V39.8 Occupant [any] of three-wheeled motor vehicle injured in other specified transport accidents

Trapped by door or other part of three-wheeled motor vehicle

V39.9 Occupant [any] of three-wheeled motor vehicle injured in unspecified traffic accident

Accident NOS involving three-wheeled motor vehicle

Car occupant injured in transport accident (V40-V49)

Includes: minibus

The following fourth-character subdivisions are for use with categories V40-V48:

- .0 Driver injured in nontraffic accident
- .1 Passenger injured in nontraffic accident
- .2 Person on outside of vehicle injured in nontraffic accident
- .3 Unspecified car occupant injured in nontraffic accident
- .4 Person injured while boarding or alighting
- .5 Driver injured in traffic accident
- .6 Passenger injured in traffic accident
- .7 Person on outside of vehicle injured in traffic accident
- .9 Unspecified car occupant injured in traffic accident
- Car occupant injured in collision with pedestrian or animal Excludes: collision with animal-drawn vehicle or animal being ridden (V46.-)
- Car occupant injured in collision with pedal cycle
- Car occupant injured in collision with two- or three-wheeled motor vehicle
- Car occupant injured in collision with car, pick-up truck or van
- Car occupant injured in collision with heavy transport vehicle or bus
- Car occupant injured in collision with railway train or railway vehicle
- Car occupant injured in collision with other nonmotor vehicle

 Includes: collision with animal-drawn vehicle, animal being ridden, streetcar

V47	Car occupant injured in collision with fixed or stationary object
V48	Car occupant injured in noncollision transport accident Includes: overturning: NOS without collision
V49	Car occupant injured in other and unspecified transport accidents
V49.0	Driver injured in collision with other and unspecified motor vehicles in nontraffic accident
V49.1	Passenger injured in collision with other and unspecified motor vehicles in nontraffic accident
V49.2	Unspecified car occupant injured in collision with other and unspecified motor vehicles in nontraffic accident Car collision NOS, nontraffic
V49.3	Car occupant [any] injured in unspecified nontraffic accident Car accident NOS, nontraffic Car occupant injured in nontraffic accident NOS
V49.4	Driver injured in collision with other and unspecified motor vehicles in traffic accident
V49.5	Passenger injured in collision with other and unspecified motor vehicles in traffic accident
V49.6	Unspecified car occupant injured in collision with other and unspecified motor vehicles in traffic accident Car collision NOS (traffic)
V49.8	Car occupant [any] injured in other specified transport accidents Trapped by door or other part of car
V49.9	Car occupant [any] injured in unspecified traffic accident Car accident NOS

Occupant of pick-up truck or van injured in transport accident (V50-V59)

Excludes: heavy transport vehicle (V60-V69)

The following fourth-character subdivisions are for use with categories V50-V58:

- .0 Driver injured in nontraffic accident
- .1 Passenger injured in nontraffic accident
- .2 Person on outside of vehicle injured in nontraffic accident
- .3 Unspecified occupant of pick-up truck or van injured in nontraffic accident
- .4 Person injured while boarding or alighting
- .5 Driver injured in traffic accident
- .6 Passenger injured in traffic accident
- .7 Person on outside of vehicle injured in traffic accident
- .9 Unspecified occupant of pick-up truck or van injured in traffic accident
- Occupant of pick-up truck or van injured in collision with pedestrian or animal *Excludes:* collision with animal-drawn vehicle or animal being ridden (V56.-)
- V51 Occupant of pick-up truck or van injured in collision with pedal cycle
- Occupant of pick-up truck or van injured in collision with two- or threewheeled motor vehicle
- Occupant of pick-up truck or van injured in collision with car, pick-up truck or van
- Occupant of pick-up truck or van injured in collision with heavy transport vehicle or bus
- Occupant of pick-up truck or van injured in collision with railway train or railway vehicle
- Occupant of pick-up truck or van injured in collision with other nonmotor vehicle

Includes: collision with animal-drawn vehicle, animal being ridden, streetcar

Occupant of pick-up truck or van injured in collision with fixed or stationary object

V58	Occupant of pick-up truck or van injured in noncollision transport accident Includes: overturning: NOS without collision
V59	Occupant of pick-up truck or van injured in other and unspecified transport accidents
V59.0	Driver injured in collision with other and unspecified motor vehicles in nontraffic accident
V59.1	Passenger injured in collision with other and unspecified motor vehicles in nontraffic accident
V59.2	Unspecified occupant of pick-up truck or van injured in collision with other and unspecified motor vehicles in nontraffic accident Collision NOS involving pick-up truck or van, nontraffic
V59.3	Occupant [any] of pick-up truck or van injured in unspecified nontraffic accident Accident NOS involving pick-up truck or van, nontraffic Occupant of pick-up truck or van injured in nontraffic accident NOS
V59.4	Driver injured in collision with other and unspecified motor vehicles in traffic accident
V59.5	Passenger injured in collision with other and unspecified motor vehicles in traffic accident
V59.6	Unspecified occupant of pick-up truck or van injured in collision with other and unspecified motor vehicles in traffic accident Collision NOS involving pick-up truck or van (traffic)
V59.8	Occupant [any] of pick-up truck or van injured in other specified transport accidents Trapped by door or other part of pick-up truck or van
V59.9	Occupant [any] of pick-up truck or van injured in unspecified traffic accident Accident NOS involving pick-up truck or van

Occupant of heavy transport vehicle injured in transport accident (V60-V69)

The following fourth-character subdivisions are for use with categories V60-V68:

- .0 Driver injured in nontraffic accident
- .1 Passenger injured in nontraffic accident
- .2 Person on outside of vehicle injured in nontraffic accident
- .3 Unspecified occupant of heavy transport vehicle injured in nontraffic accident
- .4 Person injured while boarding or alighting
- .5 Driver injured in traffic accident
- .6 Passenger injured in traffic accident
- .7 Person on outside of vehicle injured in traffic accident
- .9 Unspecified occupant of heavy transport vehicle injured in traffic accident
- Occupant of heavy transport vehicle injured in collision with pedestrian or animal

Excludes: collision with animal-drawn vehicle or animal being ridden (V66.-)

- Occupant of heavy transport vehicle injured in collision with pedal cycle
- Occupant of heavy transport vehicle injured in collision with two- or three-wheeled motor vehicle
- Occupant of heavy transport vehicle injured in collision with car, pick-up truck or van
- Occupant of heavy transport vehicle injured in collision with heavy transport vehicle or bus
- Occupant of heavy transport vehicle injured in collision with railway train or railway vehicle
- Occupant of heavy transport vehicle injured in collision with other nonmotor vehicle

Includes: collision with animal-drawn vehicle, animal being ridden, streetcar

Occupant of heavy transport vehicle injured in collision with fixed or stationary object

V68	Occupant of heavy transport vehicle injured in noncollision transport accident <i>Includes:</i> • NOS • without collision
V69	Occupant of heavy transport vehicle injured in other and unspecified transport accidents
V69.0	Driver injured in collision with other and unspecified motor vehicles in nontraffic accident
V69.1	Passenger injured in collision with other and unspecified motor vehicles in nontraffic accident
V69.2	Unspecified occupant of heavy transport vehicle injured in collision with other and unspecified motor vehicles in nontraffic accident Collision NOS involving heavy transport vehicle, nontraffic
V69.3	Occupant [any] of heavy transport vehicle injured in unspecified nontraffic accident Accident NOS involving heavy transport vehicle, nontraffic Occupant of heavy transport vehicle injured in nontraffic accident NOS
V69.4	Driver injured in collision with other and unspecified motor vehicles in traffic accident
V69.5	Passenger injured in collision with other and unspecified motor vehicles in traffic accident
V69.6	Unspecified occupant of heavy transport vehicle injured in collision with other and unspecified motor vehicles in traffic accident Collision NOS involving heavy transport vehicle (traffic)
V69.8	Occupant [any] of heavy transport vehicle injured in other specified transport accidents Trapped by door or other part of heavy transport vehicle
V69.9	Occupant [any] of heavy transport vehicle injured in unspecified traffic accident Accident NOS involving heavy transport vehicle

Bus occupant injured in transport accident (V70-V79)

Excludes: minibus (V40-V49)

The following fourth-character subdivisions are for use with categories V70-V78:

- .0 Driver injured in nontraffic accident
- .1 Passenger injured in nontraffic accident
- .2 Person on outside of vehicle injured in nontraffic accident
- .3 Unspecified bus occupant injured in nontraffic accident
- .4 Person injured while boarding or alighting
- .5 Driver injured in traffic accident
- .6 Passenger injured in traffic accident
- .7 Person on outside of vehicle injured in traffic accident
- .9 Unspecified bus occupant injured in traffic accident
- Bus occupant injured in collision with pedestrian or animal collision with animal-drawn vehicle or animal being ridden (V76.-)
- Bus occupant injured in collision with pedal cycle
- Bus occupant injured in collision with two- or three-wheeled motor vehicle V72
- Bus occupant injured in collision with car, pick-up truck or van V73
- Bus occupant injured in collision with heavy transport vehicle or bus V74
- Bus occupant injured in collision with railway train or railway vehicle V75
- Bus occupant injured in collision with other nonmotor vehicle V76 collision with animal-drawn vehicle, animal being ridden, streetcar Includes:
- Bus occupant injured in collision with fixed or stationary object
- Bus occupant injured in noncollision transport accident

Includes: overturning:

- NOS
- without collision

V79	Bus occupant injured in other and unspecified transport accidents
V79.0	Driver injured in collision with other and unspecified motor vehicles in nontraffic accident
V79.1	Passenger injured in collision with other and unspecified motor vehicles in nontraffic accident
V79.2	Unspecified bus occupant injured in collision with other and unspecified motor vehicles in nontraffic accident Bus collision NOS, nontraffic
V79.3	Bus occupant [any] injured in unspecified nontraffic accident Bus accident NOS, nontraffic Bus occupant injured in nontraffic accident NOS
V79.4	Driver injured in collision with other and unspecified motor vehicles in traffic accident
V79.5	Passenger injured in collision with other and unspecified motor vehicles in traffic accident
V79.6	Unspecified bus occupant injured in collision with other and unspecified motor vehicles in traffic accident Bus collision NOS (traffic)
V79.8	Bus occupant [any] injured in other specified transport accidents Trapped by door or other part of bus
V79.9	Bus occupant [any] injured in unspecified traffic accident Bus accident NOS

Other land transport accidents (V80-V89)

V80	Animal-rider or occupant of animal-drawn vehicle injured in transport accident
V80.0	Rider or occupant injured by fall from or being thrown from animal or animal-drawn vehicle in noncollision accident Overturning: NOS without collision
V80.1	Rider or occupant injured in collision with pedestrian or animal <i>Excludes:</i> collision with animal-drawn vehicle or animal being ridden (V80.7)
V80.2	Rider or occupant injured in collision with pedal cycle
V80.3	Rider or occupant injured in collision with two-or three-wheeled motor vehicle
V80.4	Rider or occupant injured in collision with car, pick-up truck, van, heavy transport vehicle or bus
V80.5	Rider or occupant injured in collision with other specified motor vehicle
V80.6	Rider or occupant injured in collision with railway train or railway vehicle
V80.7	Rider or occupant injured in collision with other nonmotor vehicle Collision with: • animal being ridden • animal-drawn vehicle • streetcar
V80.8	Rider or occupant injured in collision with fixed or stationary object
V80.9	Rider or occupant injured in other and unspecified transport accidents Animal-drawn vehicle accident NOS Animal-rider accident NOS
V81	Occupant of railway train or railway vehicle injured in transport accident <i>Includes:</i> person on outside of train
V81.0	Occupant of railway train or railway vehicle injured in collision with motor vehicle in nontraffic accident

V81.1	Occupant of railway train or railway vehicle injured in collision with motor
	vehicle in traffic accident

- V81.2 Occupant of railway train or railway vehicle injured in collision with or hit by rolling stock
- V81.3 Occupant of railway train or railway vehicle injured in collision with other object

Railway collision NOS

- V81.4 Person injured while boarding or alighting from railway train or railway vehicle
- V81.5 Occupant of railway train or railway vehicle injured by fall in railway train or railway vehicle

Excludes: fall:

- during derailment:
 - with antecedent collision (V81.0-V81.3)
 - without antecedent collision (V81.7)
- while boarding or alighting (V81.4)
- V81.6 Occupant of railway train or railway vehicle injured by fall from railway train or railway vehicle

Excludes: fall:

- during derailment:
 - with antecedent collision (V81.0-V81.3)
 - without antecedent collision (V81.7)
- while boarding or alighting (V81.4)
- V81.7 Occupant of railway train or railway vehicle injured in derailment without antecedent collision

V81.8 Occupant of railway train or railway vehicle injured in other specified railway accidents

Explosion or fire

Hit by falling:

- earth
- rock
- tree

Excludes: derailment:

- with antecedent collision (V81.0-V81.3)
- without antecedent collision (V81.7)

V81.9 Occupant of railway train or railway vehicle injured in unspecified railway accident

Railway accident NOS

V82 Occupant of streetcar injured in transport accident

Includes: person on outside of streetcar

- V82.0 Occupant of streetcar injured in collision with motor vehicle in nontraffic accident
- V82.1 Occupant of streetcar injured in collision with motor vehicle in traffic accident
- V82.2 Occupant of streetcar injured in collision with or hit by rolling stock
- V82.3 Occupant of streetcar injured in collision with other object

Excludes: collision with animal-drawn vehicle or animal being ridden (V82.8)

- V82.4 Person injured while boarding or alighting from streetcar
- V82.5 Occupant of streetcar injured by fall in streetcar

Excludes: fall:

- while boarding or alighting (V82.4)
- with antecedent collision (V82.0-V82.3)

V82.6 Occupant of streetcar injured by fall from streetcar

Excludes: fall:

- while boarding or alighting (V82.4)
- with antecedent collision (V82.0-V82.3)

V82.7	Occupant of streetcar injured in derailment without antecedent collision
V82.8	Occupant of streetcar injured in other specified transport accidents Collision with train or other nonmotor vehicle
V82.9	Occupant of streetcar injured in unspecified traffic accident Streetcar accident NOS
V83	Occupant of special vehicle mainly used on industrial premises injured in transport accident <i>Excludes:</i> vehicle in stationary use or maintenance (W31)
V83.0	Driver of special industrial vehicle injured in traffic accident
V83.1	Passenger of special industrial vehicle injured in traffic accident
V83.2	Person on outside of special industrial vehicle injured in traffic accident
V83.3	Unspecified occupant of special industrial vehicle injured in traffic accident
V83.4	Person injured while boarding or alighting from special industrial vehicle
V83.5	Driver of special industrial vehicle injured in nontraffic accident
V83.6	Passenger of special industrial vehicle injured in nontraffic accident
V83.7	Person on outside of special industrial vehicle injured in nontraffic accident
V83.9	Unspecified occupant of special industrial vehicle injured in nontraffic accident Special-industrial-vehicle accident NOS
V84	Occupant of special vehicle mainly used in agriculture injured in transport accident <i>Excludes:</i> vehicle in stationary use or maintenance (W30)
V84.0	Driver of special agricultural vehicle injured in traffic accident
V84.1	Passenger of special agricultural vehicle injured in traffic accident
V84.2	Person on outside of special agricultural vehicle injured in traffic accident

EXTERNAL CAUSES OF MORBIDITY AND MORTALITY

V84.3	Unspecified occupant of special agricultural vehicle injured in traffic accident
V84.4	Person injured while boarding or alighting from special agricultural vehicle
V84.5	Driver of special agricultural vehicle injured in nontraffic accident
V84.6	Passenger of special agricultural vehicle injured in nontraffic accident
V84.7	Person on outside of special agricultural vehicle injured in nontraffic accident
V84.9	Unspecified occupant of special agricultural vehicle injured in nontraffic accident Special-agricultural-vehicle accident NOS
V85	Occupant of special construction vehicle injured in transport accident <i>Excludes:</i> vehicle in stationary use or maintenance (W31)
V85.0	Driver of special construction vehicle injured in traffic accident
V85.1	Passenger of special construction vehicle injured in traffic accident
V85.2	Person on outside of special construction vehicle injured in traffic accident
V85.3	Unspecified occupant of special construction vehicle injured in traffic accident
V85.4	Person injured while boarding or alighting from special construction vehicle
V85.5	Driver of special construction vehicle injured in nontraffic accident
V85.6	Passenger of special construction vehicle injured in nontraffic accident
V85.7	Person on outside of special construction vehicle injured in nontraffic accident
V85.9	Unspecified occupant of special construction vehicle injured in nontraffic accident Special-construction-vehicle accident NOS

V86	Occupant of special all-terrain or other motor vehicle designed primarily for off-road use, injured in transport accident <i>Excludes:</i> vehicle in stationary use or maintenance (W31)
V86.0	Driver of all-terrain or other off-road motor vehicle injured in traffic accident
V86.1	Passenger of all-terrain or other off-road motor vehicle injured in traffic accident
V86.2	Person on outside of all-terrain or other off-road motor vehicle injured in traffic accident
V86.3	Unspecified occupant of all-terrain or other off-road motor vehicle injured in traffic accident
V86.4	Person injured while boarding or alighting from all-terrain or other off-road motor vehicle
V86.5	Driver of all-terrain or other off-road motor vehicle injured in nontraffic accident
V86.6	Passenger of all-terrain or other off-road motor vehicle injured in nontraffic accident
V86.7	Person on outside of all-terrain or other off-road motor vehicle injured in nontraffic accident
V86.9	Unspecified occupant of all-terrain or other off-road motor vehicle injured in nontraffic accident All-terrain motor-vehicle accident NOS Off-road motor-vehicle accident NOS

V87	Traffic accident of specified type but victim's mode of transport unknown Excludes: collision involving: • pedal cyclist (V10-V19) • pedestrian (V01-V09)
V87.0	Person injured in collision between car and two- or three-wheeled motor vehicle (traffic)
V87.1	Person injured in collision between other motor vehicle and two-or three- wheeled motor vehicle (traffic)
V87.2	Person injured in collision between car and pick-up truck or van (traffic)
V87.3	Person injured in collision between car and bus (traffic)
V87.4	Person injured in collision between car and heavy transport vehicle (traffic)
V87.5	Person injured in collision between heavy transport vehicle and bus (traffic)
V87.6	Person injured in collision between railway train or railway vehicle and car (traffic)
V87.7	Person injured in collision between other specified motor vehicles (traffic)
V87.8	Person injured in other specified noncollision transport accidents involving motor vehicle (traffic)
V87.9	Person injured in other specified (collision)(noncollision) transport accidents involving nonmotor vehicle (traffic)
V88	Nontraffic accident of specified type but victim's mode of transport unknown <i>Excludes:</i> collision involving: • pedal cyclist (V10-V19) • pedestrian (V01-V09)
V88.0	Person injured in collision between car and two- or three-wheeled motor vehicle, nontraffic
V88.1	Person injured in collision between other motor vehicle and two- or three-wheeled motor vehicle, nontraffic

V88.2	Person injured in collision between car and pick-up truck or van, nontraffic
V88.3	Person injured in collision between car and bus, nontraffic
V88.4	Person injured in collision between car and heavy transport vehicle, nontraffic
V88.5	Person injured in collision between heavy transport vehicle and bus, nontraffic
V88.6	Person injured in collision between railway train or railway vehicle and car, nontraffic
V88.7	Person injured in collision between other specified motor vehicles, nontraffic
V88.8	Person injured in other specified noncollision transport accidents involving motor vehicle, nontraffic
V88.9	Person injured in other specified (collision)(noncollision) transport accidents involving nonmotor vehicle, nontraffic
V89	Motor- or nonmotor-vehicle accident, type of vehicle unspecified
V89.0	Person injured in unspecified motor-vehicle accident, nontraffic Motor-vehicle accident NOS, nontraffic
V89.1	Person injured in unspecified nonmotor-vehicle accident, nontraffic Nonmotor-vehicle accident NOS (nontraffic)
V89.2	Person injured in unspecified motor-vehicle accident, traffic Motor-vehicle accident [MVA] NOS Road (traffic) accident [RTA] NOS
V89.3	Person injured in unspecified nonmotor-vehicle accident, traffic Nonmotor-vehicle traffic accident NOS
V89.9	Person injured in unspecified vehicle accident Collision NOS

Water transport accidents (V90-V94)

Includes: watercraft accidents in the course of recreational activities

The following fourth-character subdivisions are for use with categories V90-V94:

- .0 Merchant ship
- .1 Passenger ship

Ferry-boat

Liner

- .2 Fishing boat
- .3 Other powered watercraft

Hovercraft (on open water)

Jet skis

.4 Sailboat

Yacht

- .5 Canoe or kayak
- .6 Inflatable craft (nonpowered)
- .7 Water-skis
- .8 Other unpowered watercraft

Surf-board

Windsurfer

.9 Unspecified watercraft

Boat (motor) (powered) NOS

Ship NOS

Watercraft NOS

V90

Accident to watercraft causing drowning and submersion

Includes: drowning and submersion due to:

- boat:
 - overturning
 - sinking
- falling or jumping from:
 - burning ship
 - crushed watercraft
- other accident to watercraft

Excludes: water-transport-related drowning or submersion without accident to watercraft (V92.-)

V91

Accident to watercraft causing other injury

Includes: any injury except drowning and submersion as a result of an accident

to watercraft

burned while ship on fire

crushed between ships by collision

crushed by lifeboat after abandoning ship

fall due to collision or other accident to watercraft hit by falling object due to accident to watercraft

injured in watercraft accident involving collision of watercraft struck by boat or part thereof after fall or jump from damaged boat

Excludes: burns from localized fire or explosion on board ship (V93.-)

V92

Water-transport-related drowning and submersion without accident to watercraft

Includes: drowning and submersion as a result of an accident, such as:

- fall:
 - from gangplank
 - from ship
 - overboard
- thrown overboard by motion of ship
- · washed overboard

Excludes: drowning or submersion of swimmer or diver who voluntarily jumps from boat not involved in an accident (W69.-, W73.-)

Accident on board watercraft without accident to watercraft, not causing drowning and submersion

Includes:

accidental poisoning by gases or fumes on ship atomic reactor malfunction in watercraft crushed by falling object on ship excessive heat in:

- boiler room
- engine room
- evaporator room
- fire room

explosion of boiler on steamship fall from one level to another in watercraft fall on stairs or ladders in watercraft injuries in watercraft caused by:

 deck • engine room galley machinery • laundry loading localized fire on ship machinery accident in watercraft

Other and unspecified water transport accidents

Includes: accident to nonoccupant of watercraft

hit by boat while water-skiing

Air and space transport accidents (V95-V97)

Accident to powered aircraft causing injury to occupant

collision with any object, Includes: fixed, movable or moving crash of or on (powered) aircraft explosion fire forced landing

V95.0 Helicopter accident injuring occupant

V95.1 Ultralight, microlight or powered-glider accident injuring occupant

V95.2	Accident to other private fixed-wing aircraft, injuring occupant
V95.3	Accident to commercial fixed-wing aircraft, injuring occupant
V95.4	Spacecraft accident injuring occupant
V95.8	Other aircraft accidents injuring occupant
V95.9	Unspecified aircraft accident injuring occupant Aircraft accident NOS Air transport accident NOS
V96	Accident to nonpowered aircraft causing injury to occupant Includes: collision with any object, fixed, movable or moving crash explosion fire forced landing of or on nonpowered aircraft
V96.0	Balloon accident injuring occupant
V96.1	Hang-glider accident injuring occupant
V96.2	Glider (nonpowered) accident injuring occupant
V96.8	Other nonpowered-aircraft accidents injuring occupant Kite carrying a person
V96.9	Unspecified nonpowered-aircraft accident injuring occupant Nonpowered-aircraft accident NOS
V97	Other specified air transport accidents Includes: accidents to nonoccupants of aircraft
V97.0	Occupant of aircraft injured in other specified air transport accidents Fall in, on or from aircraft in air transport accident
	Excludes: accident while boarding or alighting (V97.1)
V97.1	Person injured while boarding or alighting from aircraft

EXTERNAL CAUSES OF MORBIDITY AND MORTALITY

V97.2 Parachutist injured in air transport accident

Excludes: person making descent after accident to aircraft (V95-V96)

V97.3 Person on ground injured in air transport accident

Hit by object falling from aircraft Injured by rotating propeller

Sucked into jet

V97.8 Other air transport accidents, not elsewhere classified

Injury from machinery on aircraft

Excludes: aircraft accident NOS (V95.9)

exposure to changes in air pressure during ascent or descent (W94.-)

Other and unspecified transport accidents (V98-V99)

Excludes: vehicle accident, type of vehicle unspecified (V89.-)

V98

Other specified transport accidents

Includes: accident to, on or involving:

- cable-car, not on rails
- ice-yacht
- land-yacht
- ski chair-lift
- ski-lift with gondola caught or dragged by fall or jump from

object thrown from or in

cable-car, not on rails

V99

Unspecified transport accident

Other external causes of accidental injury (W00-X59)

Falls (W00-W19)

[See pages XX-3—XX-7 for fourth-character place of occurrence codes]

Excludes: assault (Y01-Y02)

fall (in)(from):

- animal (V80.-)
- burning building (X00.-)
- into fire (X00-X04, X08-X09)
- into water (with drowning or submersion) (W65-W74)
- machinery (in operation) (W28-W31)
- repeated falls not resulting from accident (R29.6)
- transport vehicle (V01-V99) intentional self-harm (X80-X81)

W00 Fall on same level involving ice and snow

Excludes: fall with mention of:

- ice-skates and skis (W02.-)
- stairs and steps (W10.-)

W01 Fall on same level from slipping, tripping and stumbling

Excludes: fall involving ice or snow (W00.-)

W02 Fall involving ice-skates, skis, roller-skates or skateboards

Other fall on same level due to collision with, or pushing by, another person *Includes:* fall due to collision of pedestrian (conveyance) with another pedestrian

(conveyance)

Excludes: crushed or pushed by crowd or human stampede (W52.-)

fall involving ice or snow (W00.-)

Fall while being carried or supported by other persons

Includes: accidentally dropped while being carried

W04

W05 Fall involving wheelchair

W06 Fall involving bed

W07 Fall involving chair

W08 Fall involving other furniture

W09 Fall involving playground equipment

Excludes: fall involving recreational machinery (W31.-)

W10 Fall on and from stairs and steps

Includes: fall (on)(from):

escalator

• incline

• involving ice or snow on stairs and steps

• ramp

W11 Fall on and from ladder

W12 Fall on and from scaffolding

Fall from, out of or through building or structure

Includes: fall from, out of or through:

balcony

• bridge

• building

• flag-pole

• floor

railing

• roof

• tower

turret

• viaduct

• wall

• window

Excludes: collapse of a building or structure (W20.-)

fall or jump from burning building or structure (X00.-)

W14 Fall from tree

W15 Fall from cliff

W16 Diving or jumping into water causing injury other than drowning or submersion

Includes: striking or hitting:

- against bottom when jumping or diving into shallow water
- wall or diving board of swimming-pool
- water surface

Excludes: accidental drowning and submersion (W65-W74)

diving with insufficient air supply (W81.-) effects of air pressure from diving (W94.-)

W17 Other fall from one level to another

Includes: fall from or into:

- cavity
- dock
- haystack
- hole
- pit
- quarry
- shaft
- tank
- well

W18 Other fall on same level

Includes: fall:

- from bumping against object
- from or off toilet
- on same level NOS

W19 Unspecified fall

Includes: accidental fall NOS

Exposure to inanimate mechanical forces (W20-W49)

[See pages XX-3—XX-7 for fourth-character place of occurrence codes]

Excludes: assault (X85-Y09)

contact or collision with animals or persons (W50-W64)

intentional self-harm (X60-X84)

W20 Struck by thrown, projected or falling object

Includes: cave-in without asphyxiation or suffocation

collapse of building, except on fire

falling:

rock

stone

tree

Excludes: collapse or burning building (X00.-)

falling object in:

• cataclysm (X34-X39)

• machinery accident (W24.-, W28-W31)

• transport accident (V01-V99)

object set in motion by:

• explosion (W35-W40)

• firearm (W32-W34)

sports equipment (W21.-)

W21 Striking against or struck by sports equipment

Includes: struck by:

• hit or thrown ball

hockey stick or puck

22 Striking against or struck by other objects

Includes: walked into wall

W23

Caught, crushed, jammed or pinched in or between objects

Includes: caught, crushed, jammed or pinched:

- between:
 - moving objects
 - stationary and moving objects

• in object

such as folding object
sliding door and door-frame
packing crate and floor,
after losing grip

washing-machine wringer

injury caused by:

- cutting or piercing instruments (W25-W27)
- lifting and transmission devices (W24.-)
- machinery (W28-W31)
- nonpowered hand tools (W27.-)
- transport vehicle being used as a means of transportation (V01-V99) struck by thrown, projected or falling object (W20.-)

W24

Contact with lifting and transmission devices, not elsewhere classified

Includes: chain hoist

Excludes:

drive belt pulley (block)

rope

transmission belt or cable

winch wire

Excludes: transport accidents (V01-V99)

W25

Contact with sharp glass

Excludes: fall involving glass (W00-W19)

flying glass due to explosion or firearm discharge (W32-W40)

W26

Contact with knife, sword or dagger

W27

Contact with nonpowered hand tool

Includes: axe

can-opener NOS

chisel fork handsaw hoe ice-pick needle paper-cutter pitchfork

pitchfork rake scissors

scissors screwdriver

sewing-machine, nonpowered

shovel

Excludes: hypodermic needle (W46.-)

W28

Contact with powered lawnmower

Excludes: exposure to electric current (W86.-)

W29

Contact with other powered hand tools and household machinery

Includes: blender

- powered:
- can-openerchain-saw
- do-it-yourself tool
- garden tool
- hedge-trimmer
- knife
- sewing-machine
- spin-drier

washing-machine

Excludes: exposure to electric current (W86.-)

W30 Contact with agricultural machinery

Includes: animal-powered farm machine

combine harvester

derrick, hay

farm machinery NOS

reaper thresher

Excludes: accident(s) involving agricultural machinery occurring on

highway (V01-V99)

exposure to electric current (W86.-)

W31 Contact with other and unspecified machinery

Includes: machine NOS

recreational machinery

Excludes: accident(s) involving machinery occurring on highway (V01-V99)

exposure to electric current (W86.-)

W32 Handgun discharge

Includes: gun for single hand use

pistol revolver

Excludes: Very pistol (W34.-)

Rifle, shotgun and larger firearm discharge

Includes: army rifle

hunting rifle machine gun

Excludes: airgun (W34.-)

Discharge from other and unspecified firearms

Includes: airgun

BB gun

gunshot wound NOS

shot NOS

Very pistol [flare]

W35 Explosion and rupture of boiler

W36 Explosion and rupture of gas cylinder

Includes: aerosol can air tank

pressurized-gas tank

W37 Explosion and rupture of pressurized tire, pipe or hose

W38 Explosion and rupture of other specified pressurized devices

W39 Discharge of firework

W40 Explosion of other materials

Includes: blasting material

explosion (in):

• NOS

• dump

factory

• grain store

munitions

explosive gas

W41 Exposure to high-pressure jet

Includes: hydraulic jet

pneumatic jet

W42 Exposure to noise

Includes: sound waves

supersonic waves

W43 Exposure to vibration

Includes: infrasound waves

W44 Foreign body entering into or through eye or natural orifice

Excludes: corrosive fluid (X49.-)

inhalation or ingestion of foreign body with obstruction of respiratory

tract (W78-W80)

W45

Foreign body or object entering through skin

Includes: edge of stiff paper

nail splinter tin-can lid

Excludes: contact with:

• hand tools (nonpowered)(powered) (W27-W29)

• hypodermic needle (W46.-)

• knife, sword or dagger (W26.-)

• sharp glass (W25.-)

struck by objects (W20-W22)

W46

Contact with hypodermic needle

W49

Exposure to other and unspecified inanimate mechanical forces

Includes: abnormal gravitational [G] forces

Exposure to animate mechanical forces (W50-W64)

[See pages XX-3—XX-7 for fourth-character place of occurrence codes]

Excludes: bites, venomous (X20-X29)

stings (venomous) (X20-X29)

W50 Hit, struck, kicked, twisted, bitten or scratched by another person

Excludes: assault (X85-Y09)

struck by objects (W20-W22)

W51 Striking against or bumped into by another person

Excludes: fall due to collision of pedestrian (conveyance) with another

pedestrian (conveyance) (W03.-)

W52 Crushed, pushed or stepped on by crowd or human stampede

W53 Bitten by rat

W54 Bitten or struck by dog

W55 Bitten or struck by other mammals

Excludes: contact with marine mammal (W56.-)

W56 Contact with marine animal

Bitten or struck by marine animal

W57 Bitten or stung by nonvenomous insect and other nonvenomous arthropods

W58 Bitten or struck by crocodile or alligator

W59 Bitten or crushed by other reptiles

Includes: lizard

snake, nonvenomous

W60 Contact with plant thorns and spines and sharp leaves

W64 Exposure to other and unspecified animate mechanical forces

Accidental drowning and submersion (W65-W74)

[See pages XX-3—XX-7 for fourth-character place of occurrence codes]

Excludes: drowning and submersion due to:

• cataclysm (X34-X39)

• transport accidents (V01-V99)

• water transport accident (V90.-, V92.-)

W65 Drowning and submersion while in bath-tub

W66 Drowning and submersion following fall into bath-tub

W67 Drowning and submersion while in swimming-pool

W68 Drowning and submersion following fall into swimming-pool

W69 Drowning and submersion while in natural water

Includes: lake

open sea river stream

W70 Drowning and submersion following fall into natural water

Other specified drowning and submersion

Includes: quenching tank

reservoir

W74 Unspecified drowning and submersion

Includes: drowning NOS

fall into water NOS

Other accidental threats to breathing (W75-W84)

[See pages XX-3—XX-7 for fourth-character place of occurrence codes]

Accidental suffocation and strangulation in bed

Includes: suffocation and strangulation due to:

• bed linen

• mother's body

• pillow

V76 Other accidental hanging and strangulation

Threat to breathing due to cave-in, falling earth and other substances

Includes: cave-in NOS

Excludes: cave-in caused by cataclysm (X34-X39)

cave-in without asphyxiation or suffocation (W20.-)

W75

Inhalation of gastric contents

Includes:

asphyxia by vomitus [regurgitated food] choked on suffocation by

aspiration and inhalation of vomitus (into respiratory tract) NOS

compression of trachea interruption of respiration obstruction of respiration

by vomitus in oesophagus

Excludes:

injury, except asphyxia or obstruction of respiratory tract, caused by vomitus (W44.-)

obstruction of oesophagus by vomitus without mention of asphyxia or

obstruction of respiratory tract (W44.-)

Inhalation and ingestion of food causing obstruction of respiratory tract

Includes:

asphyxia by food [including bone or seed] choked on suffocation by

aspiration and inhalation of food [any] (into respiratory tract) NOS

compression of trachea interruption of respiration by food in oesophagus obstruction of respiration

obstruction of pharynx by food (bolus)

Excludes:

inhalation of vomitus (W78.-)

injury, except asphyxia or obstruction of respiratory tract, caused by

food (W44.-)

obstruction of oesophagus by food without mention of asphyxia or

obstruction of respiratory tract (W44.-)

W80

Inhalation and ingestion of other objects causing obstruction of respiratory tract

Includes:

asphyxia by choked on suffocation by aspiration NOS

any object, except food or vomitus entering by nose or mouth

aspiration and inhalation of foreign body, except food or vomitus

(into respiratory tract), NOS compression of trachea interruption of respiration obstruction of respiration

by foreign body in oesophagus

foreign object in nose

obstruction of pharynx by foreign body

Excludes: inhalation of vomitus or food (W78-W79)

injury, except asphyxia or obstruction of respiratory tract, caused

by foreign body (W44.-)

obstruction of oesophagus by foreign body without mention of

asphyxia or obstruction of respiratory tract (W44.-)

W81

Confined to or trapped in a low-oxygen environment

Includes: accidentally shut in refrigerator or other airtight space

diving with insufficient air supply

Excludes: suffocation by plastic bag (W83.-)

W83

Other specified threats to breathing *Includes:* suffocation by plastic bag

W84

Unspecified threat to breathing

Includes: asphyxiation NOS

suffocation NOS

Exposure to electric current, radiation and extreme ambient air temperature and pressure (W85-W99)

[See pages XX-3—XX-7 for fourth-character place of occurrence codes]

Excludes: abnormal reaction to a complication of treatment,

without mention of misadventure (Y84.2)

exposure to:

- natural:
 - cold (X31.-)
 - heat (X30.-)
- radiation NOS (X39.-)
- sunlight (X32.-)

misadventure to patient in surgical and medical procedures (Y63.2-Y63.5) victim of lightning (X33.-)

W85 Exposure to electric transmission lines

W86 Exposure to other specified electric current

W87 Exposure to unspecified electric current

Includes: burns or other injury from electric current NOS

electric shock NOS electrocution NOS

W88 Exposure to ionizing radiation

Includes: radioactive isotopes

X-rays

W89 Exposure to man-made visible and ultraviolet light

Includes: welding light (arc)

Exposure to other nonionizing radiation

Includes: infrared laser radiofrequency radiation

W91 Exposure to unspecified type of radiation

W92

Exposure to excessive heat of man-made origin

W93

Exposure to excessive cold of man-made origin

Includes: contact with or inhalation of:

- dry ice
- liquid:
 - air
 - hydrogen
 - nitrogen

prolonged exposure in deep-freeze unit

W94

Exposure to high and low air pressure and changes in air pressure

Includes: high air pressure from rapid descent in water

reduction in atmospheric pressure while surfacing from:

- deep-water diving
- underground

residence or prolonged visit at high altitude as the cause of:

- anoxia
- barodontalgia
- barotitis
- hypoxia
- mountain sickness

sudden change in air pressure in aircraft during ascent or descent

W99

Exposure to other and unspecified man-made environmental factors

Exposure to smoke, fire and flames (X00-X09)

[See pages XX-3—XX-7 for fourth-character place of occurrence codes]

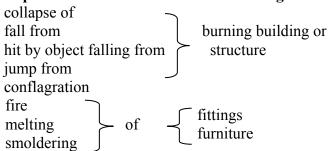
Includes: fire caused by lightning

Excludes: arson (X97.-)

secondary fire resulting from explosion (W35-W40)

transport accidents (V01-V99)

X00 Exposure to uncontrolled fire in building or structure



Exposure to uncontrolled fire, not in building or structure

Includes: forest fire

Exposure to controlled fire in building or structure

Includes: fire in:

- fireplace
 - stove

Exposure to controlled fire, not in building or structure

Includes: camp-fire

X04 Exposure to ignition of highly flammable material

Includes: ignition of:

- gasoline
- kerosene
- petrol

Exposure to ignition or melting of nightwear

Exposure to ignition or melting of other clothing and apparel

Includes: ignition melting of plastic jewelry

Exposure to other specified smoke, fire and flames

Exposure to unspecified smoke, fire and flames

Includes: burning NOS incineration NOS

Contact with heat and hot substances (X10-X19)

[See pages XX-3—XX-7 for fourth-character place of occurrence codes]

Excludes: exposure to:

- excessive natural heat (X30.-)
- fire and flames (X00-X09)
- X10 Contact with hot drinks, food, fats and cooking oils
- X11 Contact with hot tap-water

Includes: hot water in:

- bath
- bucket
- tub

hot water running out of:

- hose
- tap
- **X12** Contact with other hot fluids

Includes: water heated on stove

Excludes: hot (liquid) metals (X18.-)

X13 Contact with steam and hot vapours

EXTERNAL CAUSES OF MORBIDITY AND MORTALITY

X14 Contact with hot air and gases

Includes: inhalation of hot air and gases

X15 Contact with hot household appliances

Includes: cooker hotplate kettle

saucepan (glass)(metal)

stove (kitchen)

toaster

Excludes: heating appliances (X16.-)

X16 Contact with hot heating appliances, radiators and pipes

X17 Contact with hot engines, machinery and tools

Excludes: hot heating appliances, radiators and pipes (X16.-)

hot household appliances (X15.-)

X18 Contact with other hot metals

Includes: liquid metal

Contact with other and unspecified heat and hot substances

Excludes: objects that are not normally hot, e.g., an object made hot by a house

fire (X00-X09)

Contact with venomous animals and plants (X20-X29)

[See pages XX-3—XX-7 for fourth-character place of occurrence codes]

Includes: chemical released by:

animal

insect

release of venom through fangs, hairs, spines, tentacles and other venom apparatus

venomous bites and stings

Excludes: ingestion of poisonous animals or plants (X49.-)

Contact with venomous snakes and lizards

Includes: cobra

fer de lance Gila monster

krait

rattlesnake sea snake

snake (venomous)

viper

Excludes: lizard (nonvenomous) (W59.-)

snake, nonvenomous (W59.-)

X21 Contact with venomous spiders

Includes: black widow spider

tarantula

Contact with scorpions

X23 Contact with hornets, wasps and bees

Includes: yellow jacket

Contact with centipedes and venomous millipedes (tropical)

X25 Contact with other venomous arthropods

Includes: ant

caterpillar

X20

Contact with venomous marine animals and plants

Includes: coral

jellyfish nematocysts

sea:

anemone

• cucumber

• urchin

Excludes: nonvenomous marine animals (W56.-)

sea snakes (X20.-)

X27

Contact with other specified venomous animals

X28

Contact with other specified venomous plants

Includes: injection of poisons or toxins into or through skin by plant thorns, spines

or other mechanisms

Excludes: ingestion of poisonous plants (X49.-)

puncture wound NOS caused by plant thorns or spines (W60.-)

X29

Contact with unspecified venomous animal or plant

Includes: sting (venomous) NOS

venomous bite NOS

Exposure to forces of nature (X30-X39)

[See pages XX-3—XX-7 for fourth-character place of occurrence codes]

X30

Exposure to excessive natural heat

Includes: excessive heat as the cause of sunstroke

exposure to heat NOS

Excludes: excessive heat of man-made origin (W92.-)

Exposure to excessive natural cold

Includes: excessive cold as the cause of:

• chilblains NOS

• immersion foot or hand

exposure to:

• cold NOS

• weather conditions

Excludes: cold of man-made origin (W93.-)

contact with or inhalation of:

• dry ice (W93.-)

• liquefied gas (W93.-)

Exposure to sunlight

Victim of lightning

Excludes: fire caused by lightning (X00-X09)

injury from fall of tree or other object caused by lightning (W20.-)

Victim of earthquake

Victim of volcanic eruption

Victim of avalanche, landslide and other earth movements

Includes: mudslide of cataclysmic nature

Excludes: earthquake (X34.-)

transport accident involving collision with avalanche or landslide not in

motion (V01-V99)

Victim of cataclysmic storm

Includes: blizzard

cloudburst cyclone hurricane

tidal wave caused by storm

tornado torrential rain

transport vehicle washed off road by storm

Excludes: collapse of dam or man-made structure causing earth movement (X36.-)

transport accident occurring after storm (V01-V99)

X38

Victim of flood

Includes: flood:

- arising from remote storm
- of cataclysmic nature arising from melting snow
- resulting directly from storm

Excludes: collar

collapse of dam or man-made structure causing earth movement (X36.-)

tidal wave:

- NOS (X39.-)
- caused by storm (X37.-)

X39

Exposure to other and unspecified forces of nature

Includes: natural radiation NOS

tidal wave NOS tsunami NOS

Excludes: exposure NOS X59.9

Accidental poisoning by and exposure to noxious substances (X40-X49)

[See pages XX-3—XX-7 for fourth-character place of occurrence codes]

Note: For list of specific drugs and other substances classified under the three-character

categories, see Table of drugs and chemicals in Alphabetical Index.

Includes: accidental overdose of drug, wrong drug given or taken in error, and drug taken

inadvertently

accidents in the use of drugs, medicaments and biological substances in medical

and surgical procedures

(self-inflicted) poisoning, when not specified whether accidental or with intent to

harm. Follow legal rulings when available (see note following "Event of

undetermined intent (Y10-Y34)")

Excludes: administration with suicidal or homicidal intent, or intent to harm, or in other

circumstances classifiable to X60-X69, X85-X90, Y10-Y19

correct drug properly administered in therapeutic or prophylactic dosage as the cause

of any adverse effect (Y40-Y59)

Accidental poisoning by and exposure to nonopioid analgesics, antipyretics and antirheumatics

Includes: 4-aminophenol derivatives

nonsteroidal anti-inflammatory drugs [NSAID]

pyrazolone derivatives

salicylates

Accidental poisoning by and exposure to antiepileptic, sedative-hypnotic, antiparkinsonism and psychotropic drugs, not elsewhere classified

antipal kinsonisin and psychotropic drugs, not eisewi

Includes: antidepressants

barbiturates

hydantoin derivatives

iminostilbenes

methaqualone compounds

neuroleptics

psychostimulants

succinimides and oxazolidinediones

tranquillizers

X41

Accidental poisoning by and exposure to narcotics and psychodysleptics [hallucinogens], not elsewhere classified

Includes: cannabis (derivatives)

cocaine codeine heroin

lysergide [LSD] mescaline methadone morphine

opium (alkaloids)

X43

Accidental poisoning by and exposure to other drugs acting on the autonomic nervous system

Includes: parasympatholytics [anticholinergies and antimuscarinics] and

spasmolytics

parasympathomimetics [cholinergics] sympatholytics [antiadrenergics] sympathomimetics [adrenergics]

X44

Accidental poisoning by and exposure to other and unspecified drugs, medicaments and biological substances

Includes: agents primarily acting on smooth and skeletal muscles and the

respiratory system

anaesthetics (general)(local)

drugs affecting the:

- cardiovascular system
- gastrointestinal system

hormones and synthetic substitutes systemic and haematological agents

systemic antibiotics and other anti-infectives

therapeutic gases topical preparations

vaccines

water-balance agents and drugs affecting mineral and uric acid metabolism

Accidental poisoning by and exposure to alcohol

Includes: alcohol:

- NOS
- butyl [1-butanol]
- ethyl [ethanol]
- isopropyl [2-propanol]
- methyl [methanol]
- propyl [1-propanol]

fusel oil

X46

Accidental poisoning by and exposure to organic solvents and halogenated hydrocarbons and their vapours

Includes: benzene and homologues

carbon tetrachloride [tetrachloromethane]

chlorofluorocarbons petroleum (derivatives)

X47

Accidental poisoning by and exposure to other gases and vapours

Includes: carbon monoxide

lacrimogenic gas [tear gas] motor (vehicle) exhaust gas

nitrogen oxides sulfur dioxide utility gas

Excludes: metal fumes and vapours (X49.-)

X48

Accidental poisoning by and exposure to pesticides

Includes: fumigants

fungicides herbicides insecticides rodenticides

wood preservatives

Excludes: plant foods and fertilizers (X49.-)

Accidental poisoning by and exposure to other and unspecified chemicals and noxious substances

Includes: corrosive aromatics, acids and caustic alkalis

glues and adhesives

metals including fumes and vapours

paints and dyes

plant foods and fertilizers

poisoning NOS

poisonous foodstuffs and poisonous plants

soaps and detergents

Excludes: contact with venomous animals and plants (X20-X29)

Overexertion, travel and privation (X50-X57)

[See pages XX-3—XX-7 for fourth-character place of occurrence codes]

Excludes: assault (X85-Y09)

transport accidents (V01-V99)

X50

Overexertion and strenuous or repetitive movements

Includes: lifting:

• heavy objects

• weights

marathon running

rowing

X51

Travel and motion

X52

Prolonged stay in weightless environment

Includes: weightlessness in spacecraft (simulator)

X53 Lack of food

Includes: lack of food as the cause of:

inanition

• insufficient nourishment

starvation

Excludes: neglect or abandonment (Y06.-)

insufficient intake of food and water due to self neglect (R63.6)

self neglect NOS (R46.8)

X54 Lack of water

Includes: lack of water as the cause of:

dehydrationinanition

Excludes: neglect or abandonment (Y06.-)

X57 Unspecified privation

Includes: destitution

Accidental exposure to other and unspecified factors (X58-X59)

[See pages XX-3—XX-7 for fourth-character place of occurrence codes]

Exposure to other specified factors

Exposure to unspecified factor

X59.0 Exposure to unspecified factor causing fracture

X59.9 Exposure to unspecified factor causing other and unspecified injury

Includes: accident NOS

exposure NOS

Intentional self-harm (X60-X84)

X61

X62

[See pages XX-3—XX-7 for fourth-character place of occurrence codes]

Includes: purposely self-inflicted poisoning or injury

suicide (attempted)

Intentional self-poisoning by and exposure to nonopioid analgesics, antipyretics and antirheumatics

Includes: 4-aminophenol derivatives

nonsteroidal anti-inflammatory drugs [NSAID]

pyrazolone derivatives

salicylates

Intentional self-poisoning by and exposure to antiepileptic, sedative-hypnotic, antiparkinsonism and psychotropic drugs, not elsewhere classified

Includes: antidepressants

barbiturates

hydantoin derivatives

iminostilbenes

methaqualone compounds

neuroleptics psychostimulants

succinimides and oxazolidinediones

tranquillizers

Intentional self-poisoning by and exposure to narcotics and psychodysleptics [hallucinogens], not elsewhere classified

Includes: cannabis (derivatives)

cocaine codeine heroin

lysergide [LSD] mescaline methadone morphine

opium (alkaloids)

Intentional self-poisoning by and exposure to other drugs acting on the autonomic nervous system

Includes: parasympatholytics [anticholinergics] and antimuscarinics] and

spasmolytics

parasympathomimetics [cholinergics] sympatholytics [antiadrenergics] sympathomimetics [adrenergics]

X64

Intentional self-poisoning by and exposure to other and unspecified drugs, medicaments and biological substances

Includes: agents primarily acting on smooth and skeletal muscles and the

respiratory system

anaesthetics (general)(local)

drugs affecting the:

- cardiovascular system
- gastrointestinal system

hormones and synthetic substitutes systemic and haematological agents

systemic antibiotics and other anti-infectives

therapeutic gases topical preparations

vaccines

water-balance agents and drugs affecting mineral and uric acid metabolism

X65

Intentional self-poisoning by and exposure to alcohol

Includes:

- alcohol:NOS
- butyl [1-butanol]
- ethyl [ethanol]
- isopropyl [2-propanol]
- methyl [methanol]
- propyl [1-propanol]

fusel oil

Intentional self-poisoning by and exposure to organic solvents and halogenated hydrocarbons and their vapours

Includes: benzene and homologues

carbon tetrachloride [tetrachloromethane]

chlorofluorocarbons petroleum (derivatives)

X67 Intentional self-poisoning by and exposure to other gases and vapours

Includes: carbon monoxide

lacrimogenic gas [tear gas] motor (vehicle) exhaust gas

nitrogen oxides sulfur dioxide utility gas

Excludes: metal fumes and vapours (X69.-)

X68 Intentional self-poisoning by and exposure to pesticides

Includes: fumigants

fungicides herbicides insecticides rodenticides

wood preservatives

Excludes: plant foods and fertilizers (X69.-)

Intentional self-poisoning by and exposure to other and unspecified chemicals and noxious substances

Includes: corrosive aromatics, acids and caustic alkalis

glues and adhesives

metals including fumes and vapours

paints and dyes

plant foods and fertilizers

poisonous foodstuffs and poisonous plants

soaps and detergents

X70 Intentional self-harm by hanging, strangulation and suffocation

X71 Intentional self-harm by drowning and submersion

X72	Intentional self-harm by handgun discharge		
X73	Intentional self-harm by rifle, shotgun and larger firearm discharge		
X74	Intentional self-harm by other and unspecified firearm discharge		
X75	Intentional self-harm by explosive material		
X76	Intentional self-harm by smoke, fire and flames		
X77	Intentional self-harm by steam, hot vapours and hot objects		
X78	Intentional self-harm by sharp object		
X79	Intentional self-harm by blunt object		
X80	Intentional self-harm by jumping from a high place Includes: intentional fall from one level to another		
X81	Intentional self-harm by jumping or lying before moving object		
X82	Intentional self-harm by crashing of motor vehicle Includes: • motor vehicle • train • tram (streetcar)		
	Excludes: crashing of aircraft (X83)		
X83	Intentional self-harm by other specified means Includes: • caustic substances, except poisoning • crashing of aircraft • electrocution		
X84	Intentional self-harm by unspecified means		

Assault (X85-Y09)

X85

[See pages XX-3—XX-7 for fourth-character place of occurrence codes]

Includes: homicide

injuries inflicted by another person with intent to injure or kill, by any means

Excludes: injuries due to:

• legal intervention (Y35.-)

• operations of war (Y36.-)

Assault by drugs, medicaments and biological substances

Includes: homicidal poisoning by (any):

• biological substance

drug

• medicament

X86 Assault by corrosive substance

Excludes: corrosive gas (X88.-)

X87 Assault by pesticides

Includes: wood preservatives

Excludes: plant food and fertilizers (X89.-)

X88 Assault by gases and vapours

X89 Assault by other specified chemicals and noxious substances

Includes: plant food and fertilizers

X90 Assault by unspecified chemical or noxious substance

Includes: homicidal poisoning NOS

X91 Assault by hanging, strangulation and suffocation

Assault by drowning and submersion

X93 Assault by handgun discharge

X94 Assault by rifle, shotgun and larger firearm discharge

X95 Assault by other and unspecified firearm discharge

Assault by explosive material

Excludes: incendiary device (X97.-)

Assault by smoke, fire and flames

Includes: arson

cigarettes

incendiary device

X98 Assault by steam, hot vapours and hot objects

Assault by sharp object

Includes: stabbed NOS

EXTERNAL CAUSES OF MORBIDITY AND MORTALITY

Y00 Assault by blunt object

Y01 Assault by pushing from high place

Y02 Assault by pushing or placing victim before moving object

Y03 Assault by crashing of motor vehicle

Includes: deliberately hitting or running over with motor vehicle

Y04 Assault by bodily force

Includes: unarmed brawl or fight

Excludes: assault by:

• strangulation (X91.-)

• submersion (X92.-)

• use of weapon (X93-X95, X99.-, Y00.-) sexual assault by bodily force (Y05.-)

Y05 Sexual assault by bodily force

Includes: rape (attempted)

sodomy (attempted)

Y06 Neglect and abandonment

Y06.0 By spouse or partner

Y06.1 By parent

Y06.2 By acquaintance or friend

Y06.8 By other specified persons

Y06.9 By unspecified person

Y07	Other mal	mental cruelty physical abuse sexual abuse torture	
	Excludes:	neglect and abandonment (Y06) sexual assault by bodily force (Y05)	
Y07.0	By spouse or partner		
Y07.1	By parent		
Y07.2	By acquaintance or friend		
Y07.3	By official authorities		
Y07.8	By other specified persons		
Y07.9	By unspecified person		
Y08	Assault by other specified means		
Y09	Assault by Includes:	unspecified means assassination (attempt) NOS homicide (attempt) NOS manslaughter (nonaccidental)	

murder (attempt) NOS

Event of undetermined intent (Y10-Y34)

[See pages XX-3—XX-7 for fourth-character place of occurrence codes]

Note:

This section covers events where available information is insufficient to enable a medical or legal authority to make a distinction between accident, self-harm and assault. It includes self-inflicted injuries, but not poisoning, when not specified whether accidental or with intent to harm (X40-X49). Follow legal rulings when available.

Y10

Poisoning by and exposure to nonopioid analgesics, antipyretics and antirheumatics, undetermined intent

Includes: 4-aminophenol derivatives

nonsteroidal anti-inflammatory drugs [NSAID]

pyrazolone derivatives

salicylates

Y11

Poisoning by and exposure to antiepileptic, sedative-hypnotic, antiparkinsonism and psychotropic drugs, not elsewhere classified, undetermined intent

Includes: antidepressants

barbiturates

hydantoin derivatives

iminostilbenes

methaqualone compounds

neuroleptics psychostimulants

succinimides and oxazolidinediones

tranquillizers

Y12

Poisoning by and exposure to narcotics and psychodysleptics [hallucinogens], not elsewhere classified, undetermined intent

Includes: cannabis (derivatives)

cocaine codeine heroin

lysergide [LSD] mescaline methadone morphine

opium (alkaloids)

Y13

Poisoning by and exposure to other drugs acting on the autonomic nervous system, undetermined intent

Includes: parasympatholytics [anticholinergies and antimuscarinies] spasmolytics

parasympathomimetics [cholinergics] sympatholytics [antiadrenergics] sympathomimetics [adrenergics]

Y14

Poisoning by and exposure to other and unspecified drugs, medicaments and biological substances, undetermined intent

Includes: agents primarily acting on smooth and skeletal muscles and the

respiratory system

anaesthetics (general)(local)

drugs affecting the:

- cardiovascular system
- gastrointestinal system

hormones and synthetic substitutes systemic and haematological agents

systemic antibiotics and other anti-infectives

therapeutic gases topical preparations

vaccines

water-balance agents and drugs affecting mineral and uric acid metabolism

Y15

Poisoning by and exposure to alcohol, undetermined intent

Includes: alcohol:

- NOS
- butyl [1-butanol]
- ethyl [ethanol]
- isopropyl [2-propanol]
- methyl [methanol]
- propyl [1-propanol]

fusel oil

Y16

Poisoning by and exposure to organic solvents and halogenated hydrocarbons and their vapours, undetermined intent

Includes: benzene and homologues

carbon tetrachloride [tetrachloromethane]

chlorofluorocarbons petroleum (derivatives) Y17 Poisoning by and exposure to other gases and vapours, undetermined intent

Includes: carbon monoxide

lacrimogenic gas [tear gas] motor (vehicle) exhaust gas

nitrogen oxides sulfur dioxide utility gas

Excludes: metal fumes and vapours (Y19.-)

Poisoning by and exposure to pesticides, undetermined intent

Includes: fumigants

fungicides herbicides insecticides rodenticides

wood preservatives

Excludes: plant foods and fertilizers (Y19.-)

Poisoning by and exposure to other and unspecified chemicals and noxious substances, undetermined intent

Includes: corrosive aromatics, acids and caustic alkalis

glues and adhesives

metals including fumes and vapours

paints and dyes

plant foods and fertilizers

poisonous foodstuffs and poisonous plants

soaps and detergents

Y20 Hanging, strangulation and suffocation, undetermined intent

Y21 Drowning and submersion, undetermined intent

Y22 Handgun discharge, undetermined intent

Y23 Rifle, shotgun and larger firearm discharge, undetermined intent

Y24 Other and unspecified firearm discharge, undetermined intent

Y25	Contact with explosive material, undetermined intent
Y26	Exposure to smoke, fire and flames, undetermined intent
Y27	Contact with steam, hot vapours and hot objects, undetermined intent
Y28	Contact with sharp object, undetermined intent
Y29	Contact with blunt object, undetermined intent
Y30	Falling, jumping or pushed from a high place, undetermined intent <i>Includes:</i> victim falling from one level to another, undetermined intent
Y31	Falling, lying or running before or into moving object, undetermined intent
Y32	Crashing of motor vehicle, undetermined intent
Y33	Other specified events, undetermined intent
Y34	Unspecified event, undetermined intent

Legal intervention and operations of war (Y35-Y36)

Y35 Legal intervention

Includes: injuries inflicted by the police or other law-enforcing agents,

including military on duty, in the course of arresting or attempting to arrest lawbreakers, suppressing disturbances, maintaining order, and

other legal action legal execution

Excludes: injuries to military personnel and civilians caused by war and civil

insurrection (Y36.0-Y36.9)

Y35.0 Legal intervention involving firearm discharge

Legal intervention with:

- machine gun
- revolver
- rifle pellet or rubber bullet

Y35.1 Legal intervention involving explosives

Legal intervention with:

- dynamite
- explosive shell
- grenade
- mortar bomb

Y35.2 Legal intervention involving gas

Asphyxiation by gas
Injury by tear gas
Poisoning by gas

due to legal intervention

Y35.3 Legal intervention involving blunt objects

Hit, struck by:

baton
 blunt object
 stave

during legal intervention

Y35.4 Legal intervention involving sharp objects

Cut
Injured by bayonet
Stabbed

during legal intervention

Y35.5 Legal execution

Any execution performed at the behest of the judiciary or ruling authority [whether permanent or temporary], such as:

- asphyxiation by gas
- beheading, decapitation (by guillotine)
- capital punishment
- electrocution
- hanging
- poisoning
- shooting

Y35.6 Legal intervention involving other specified means

Manhandling

Y35.7 Legal intervention, means unspecified

Y36 Operations of war

Note: Injuries due to operations of war occurring after cessation of hostilities

are classified to Y36.8.

Includes: injuries to military personnel and civilians caused by war and civil

insurrection

Y36.0 War operations involving explosion of marine weapons

Depth-charge Marine mine

Mine NOS, at sea or in harbour

Sea-based artillery shell

Torpedo

Underwater blast

Y36.1 War operations involving destruction of aircraft

Aircraft:

- burned
- exploded
- shot down

Crushed by falling aircraft

Y36.2 War operations involving other explosions and fragments

Accidental explosion of:

- munitions being used in war
- own weapons

Antipersonnel bomb (fragments)

Explosion (of):

- artillery shell
- breech-block
- cannon block
- mortar bomb

Fragments from:

- artillery shell
- bomb
- grenade
- guided missile
- land-mine
- rocket
- shell
- shrapnel

Mine NOS

during war operations

Y36.3 War operations involving fires, conflagrations and hot substances

Asphyxia
Burns
Other injury

originating from fire caused directly by a fire-producing device or indirectly by any conventional weapon

Petrol bomb

War operations involving firearm discharge and other forms of conventional warfare

Battle wounds

Bayonet injury

Bullet:

- carbine
- machine gun
- pistol
- rifle
- rubber (rifle)

Drowned in war operations NOS

Pellets (shotgun)

Y36.5 War operations involving nuclear weapons

Blast effects

Exposure to ionizing radiation from nuclear weapon

Fireball effects

Heat

Other direct and secondary effects of nuclear weapons

Y36.6 War operations involving biological weapons

War operations involving chemical weapons and other forms of unconventional

warfare

Gases, fumes and chemicals

Lasers

Y36.8 War operations occurring after cessation of hostilities

Injuries by explosion of bombs or mines placed in the course of operations of war, if the explosion occurred after cessation of

hostilities

Injuries due to operations of war and classifiable to Y36.0-Y36.7 or

Y36.9 but occurring after cessation of hostilities

War operations, unspecified

Complications of medical and surgical care (Y40-Y84)

Includes: complications of medical devices

correct drug properly administered in therapeutic or prophylactic dosage as the cause

of any adverse effect

misadventures to patients during surgical and medical care

surgical and medical procedures as the cause of abnormal reaction of the patient, or of later complication, without mention of misadventure at the time of the procedure

Excludes: accidental overdose of drug or wrong drug given or taken in error (X40-X44)

Drugs, medicaments and biological substances causing adverse effects in therapeutic use (Y40-Y59)

Note: For list of specific drugs classified under the fourth-character place of occurrence

codes, see Table of drugs and chemicals in Alphabetical Index.

Excludes: accidents in the technique of administration of drugs, medicaments and biological

substances in medical and surgical procedures (Y60-Y69)

Y40 Systemic antibiotics

Excludes: antibiotics, topically used (Y56.-)

antineoplastic antibiotics (Y43.3)

Y40.0 Penicillins

Y40.1 Cefalosporins and other β-lactam antibiotics

Y40.2 Chloramphenicol group

Y40.3 Macrolides

Y40.4 Tetracyclines

Y40.5 Aminoglycosides

Streptomycin

Y40.6 Rifamycins

Y40.7 Antifungal antibiotics, systemically used

Y40.8 Other systemic antibiotics

Y40.9 Systemic antibiotic, unspecified

Y41	Other systemic anti-infectives and antiparasitics Excludes: anti-infectives, topically used (Y56)	
Y41.0	Sulfonamides	
Y41.1	Antimycobacterial drugs Excludes: rifamycins (Y40.6) streptomycin (Y40.5)	
Y41.2	Antimalarials and drugs acting on other blood protozoa Excludes: hydroxyquinoline derivatives (Y41.8)	
Y41.3	Other antiprotozoal drugs	
Y41.4	Anthelminthics	
Y41.5	Antiviral drugs Excludes: amantadine (Y46.7) cytarabine (Y43.1)	
Y41.8	Other specified systemic anti-infectives and antiparasitics Hydroxyquinoline derivatives	
	Excludes: antimalarial drugs (Y41.2)	
Y41.9	Systemic anti-infective and antiparasitic, unspecified	
Y42	Hormones and their synthetic substitutes and antagonists, not elsewhere classified Excludes: mineralocorticoids and their antagonists (Y54.0-Y54.1) oxytocic hormones (Y55.0) parathyroid hormones and derivatives (Y54.7)	
Y42.0	Glucocorticoids and synthetic analogues Excludes: glucocorticoids, topically used (Y56)	
Y42.1	Thyroid hormones and substitutes	
Y42.2	Antithyroid drugs	

Y42.3	Insulin and oral hypoglycaemic [antidiabetic] drugs
Y42.4	Oral contraceptives Multiple- and single-ingredient preparations
Y42.5	Other estrogens and progestogens Mixtures and substitutes
Y42.6	Antigonadotrophins, antiestrogens, antiandrogens, not elsewhere classified Tamoxifen
Y42.7	Androgens and anabolic congeners
Y42.8	Other and unspecified hormones and their synthetic substitutes Anterior pituitary [adenohypophyseal] hormones
Y42.9	Other and unspecified hormone antagonists
Y43	Primarily systemic agents Excludes: vitamins NEC (Y57.7)
Y43.0	Antiallergic and antiemetic drugs Excludes: phenothiazine-based neuroleptics (Y49.3)
Y43.1	Antineoplastic antimetabolites Cytarabine
Y43.2	Antineoplastic natural products
Y43.3	Other antineoplastic drugs Antineoplastic antibiotics
	Excludes: tamoxifen (Y42.6)
Y43.4	Immunosuppressive agents
Y43.5	Acidifying and alkalizing agents
Y43.6	Enzymes, not elsewhere classified

Y43.8	Other primarily systemic agents, not elsewhere classified Heavy-metal antagonists
Y43.9	Primarily systemic agent, unspecified
Y44	Agents primarily affecting blood constituents
Y44.0	Iron preparations and other anti-hypochromic-anaemia preparations
Y44.1	Vitamin B_{12} , folic acid and other anti-megaloblastic-anaemia preparations
Y44.2	Anticoagulants
Y44.3	Anticoagulant antagonists, vitamin K and other coagulants
Y44.4	Antithrombotic drugs [platelet-aggregation inhibitors] Excludes: acetylsalicylic acid (Y45.1) dipyridamole (Y52.3)
Y44.5	Thrombolytic drugs
Y44.6	Natural blood and blood products Excludes: immunoglobulin (Y59.3)
Y44.7	Plasma substitutes
Y44.9	Other and unspecified agents affecting blood constituents
Y45	Analgesics, antipyretics and anti-inflammatory drugs
Y45.0	Opioids and related analgesics
Y45.1	Salicylates
Y45.2	Propionic acid derivatives Propanoic acid derivatives
Y45.3	Other nonsteroidal anti-inflammatory drugs [NSAID]

Y45.4	Antirheumatics		
	Excludes:	chloroquine (Y41.2)	
		glucocorticoids (Y42.0)	
		salicylates (Y45.1)	
Y45.5	4-Aminoph	enol derivatives	
Y45.8	Other anal	gesics and antipyretics	
Y45.9	Analgesic, antipyretic and anti-inflammatory drug, unspecified		
Y46	Antiepilept	ics and antiparkinsonism drugs	
	Excludes:	acetazolamide (Y54.2)	
		barbiturates NEC (Y47.0)	
		benzodiazepines (Y47.1)	
		paraldehyde (Y47.3)	
Y46.0	Succinimides		
Y46.1	Oxazolidin	ediones	
Y46.2	Hydantoin	derivatives	
Y46.3	Deoxybarb	iturates	
Y46.4	Iminostilbe	enes	
	Carbamazer	pine	
Y46.5	Valproic ac	eid	
Y46.6	Other and	unspecified antiepileptics	
Y46.7	-	sonism drugs	
	Amantadine		
Y46.8	Antispastic	ity drugs	
	Excludes:	benzodiazepines (Y47.1)	

Y47	Sedatives, hypnotics and antianxiety drugs
Y47.0	Barbiturates, not elsewhere classified Excludes: deoxybarbiturates (Y46.3) thiobarbiturates (Y48.1)
Y47.1	Benzodiazepines
Y47.2	Cloral derivatives
Y47.3	Paraldehyde
Y47.4	Bromine compounds
Y47.5	Mixed sedatives and hypnotics, not elsewhere classified
Y47.8	Other sedatives, hypnotics and antianxiety drugs Methaqualone
Y47.9	Sedative, hypnotic and antianxiety drug, unspecified Sleeping: • draught • drug • tablet NOS
Y48	Anaesthetics and therapeutic gases
Y48.0	Inhaled anaesthetics
Y48.1	Parenteral anaesthetics Thiobarbiturates
Y48.2	Other and unspecified general anaesthetics
Y48.3	Local anaesthetics
Y48.4	Anaesthetic, unspecified
Y48.5	Therapeutic gases

Y49	Psychotropic drugs, not elsewhere classified		
	Excludes:	appetite depressants [anorectics] (Y57.0)	
		barbiturates NEC (Y47.0)	
		benzodiazepines (Y47.1)	
		caffeine (Y50.2)	
		cocaine (Y48.3)	
		methaqualone (Y47.8)	
Y49.0	Tricyclic a	nd tetracyclic antidepressants	
Y49.1	Monoamin	e-oxidase-inhibitor antidepressants	
Y49.2	Other and	unspecified antidepressants	
Y49.3	Phenothiaz	ine antipsychotics and neuroleptics	
Y49.4	Butyrophe	none and thioxanthene neuroleptics	
Y49.5	Other antip	psychotics and neuroleptics	
	Excludes:	rauwolfia (Y52.5)	
Y49.6	Psychodysl	eptics [hallucinogens]	
Y49.7	Psychostim	ulants with abuse potential	
Y49.8	Other psyc	hotropic drugs, not elsewhere classified	
Y49.9	Psychotrop	oic drug, unspecified	
Y50	Central ne	rvous system stimulants, not elsewhere classified	
Y50.0	Analeptics		
Y50.1	Opioid reco	eptor antagonists	
Y50.2	Methylxan Caffeine	thines, not elsewhere classified	
	Excludes:	aminophylline (Y55.6)	
		theobromine (Y55.6)	
		theophylline (Y55.6)	

Y50.8	Other central nervous system stimulants	
Y50.9	Central nervous system stimulant, unspecified	
Y51	Drugs primarily affecting the autonomic nervous system	
Y51.0	Anticholinesterase agents	
Y51.1	Other parasympathomimetics [cholinergics]	
Y51.2	Ganglionic blocking drugs, not elsewhere classified	
Y51.3	Other parasympatholytics [anticholinergics and antimuscarinics] and spasmolytics, not elsewhere classified Papaverine	
Y51.4	Predominantly α-adrenoreceptor agonists, not elsewhere classified Metaraminol	
Y51.5	Predominantly β-adrenoreceptor agonists, not elsewhere classified <i>Excludes:</i> salbutamol (Y55.6)	
Y51.6	α-Adrenoreceptor antagonists, not elsewhere classified <i>Excludes</i> : ergot alkaloids (Y55.0)	
Y51.7	β-Adrenoreceptor antagonists, not elsewhere classified	
Y51.8	Centrally acting and adrenergic-neuron-blocking agents, not elsewhere classified Excludes: clonidine (Y52.5) guanethidine (Y52.5)	
Y51.9	Other and unspecified drugs primarily affecting the autonomic nervous system Drugs stimulating both α - and β -adrenoreceptors	
Y52	Agents primarily affecting the cardiovascular system Excludes: metaraminol (Y51.4)	
Y52.0	Cardiac-stimulant glycosides and drugs of similar action	
Y52.1	Calcium-channel blockers	

Y52.2	Other antidysrhythmic drugs, not elsewhere classified <i>Excludes</i> : β-adrenoreceptor antagonists (Y51.7)		
Y52.3	Coronary vasodilators, not elsewhere classified Dipyridamole		
	Excludes: β-adrenoreceptor antagonists (Y51.7) calcium-channel blockers (Y52.1)		
Y52.4	Angiotensin-converting-enzyme inhibitors		
Y52.5	Other antihypertensive drugs, not elsewhere classified Clonidine Guanethidine Rauwolfia		
	Excludes: β-adrenoreceptor antagonists (Y51.7) calcium-channel blockers (Y52.1) diuretics (Y54.0-Y54.5)		
Y52.6	Antihyperlipidaemic and antiarteriosclerotic drugs		
Y52.7	Peripheral vasodilators Nicotinic acid (derivatives)		
	Excludes: papaverine (Y51.3)		
Y52.8	Antivaricose drugs, including sclerosing agents		
Y52.9	Other and unspecified agents primarily affecting the cardiovascular system		
Y53	Agents primarily affecting the gastrointestinal system		
Y53.0	Histamine H ₂ -receptor antagonists		
Y53.1	Other antacids and anti-gastric-secretion drugs		
Y53.2	Stimulant laxatives		
Y53.3	Saline and osmotic laxatives		

Y53.4	Other laxatives Intestinal atonia drugs
Y53.5	Digestants
Y53.6	Antidiarrhoeal drugs Excludes: systemic antibiotics and other anti-infectives (Y40-Y41)
Y53.7	Emetics
Y53.8	Other agents primarily affecting the gastrointestinal system
Y53.9	Agent primarily affecting the gastrointestinal system, unspecified
Y54	Agents primarily affecting water-balance and mineral and uric acid metabolism
Y54.0	Mineralocorticoids
Y54.1	Mineralocorticoid antagonists [aldosterone antagonists]
Y54.2	Carbonic-anhydrase inhibitors Acetazolamide
Y54.3	Benzothiadiazine derivatives
Y54.4	Loop [high-ceiling] diuretics
Y54.5	Other diuretics
Y54.6	Electrolytic, caloric and water-balance agents Oral rehydration salts
Y54.7	Agents affecting calcification Parathyroid hormones and derivatives Vitamin D group
Y54.8	Agents affecting uric acid metabolism
Y54.9	Mineral salts, not elsewhere classified

Y55	Agents primarily acting on smooth and skeletal muscles and the respiratory system	
Y55.0	Oxytocic drugs Ergot alkaloids	
	Excludes: estrogens, progestogens and antagonists (Y42.5-Y42.6)	
Y55.1	Skeletal muscle relaxants [neuromuscular blocking agents] Excludes: antispasticity drugs (Y46.8)	
Y55.2	Other and unspecified agents primarily acting on muscles	
Y55.3	Antitussives	
Y55.4	Expectorants	
Y55.5	Anti-common-cold drugs	
Y55.6	Antiasthmatics, not elsewhere classified Aminophylline Salbutamol Theobromine Theophylline	
	Excludes: β-adrenoreceptor agonists (Y51.5) anterior pituitary [adenohypophyseal] hormones (Y42.8)	
Y55.7	Other and unspecified agents primarily acting on the respiratory system	
Y56	Topical agents primarily affecting skin and mucous membrane and ophthalmological, otorhinolaryngological and dental drugs <i>Includes:</i> glucocorticoids, topically used	
Y56.0	Local antifungal, anti-infective and anti-inflammatory drugs, not elsewher classified	
Y56.1	Antiprurities	
Y56.2	Local astringents and local detergents	

Y56.3	Emollients, demulcents and protectants
Y56.4	Keratolytics, keratoplastics and other hair treatment drugs and preparations
Y56.5	Ophthalmological drugs and preparations
Y56.6	Otorhinolaryngological drugs and preparations
Y56.7	Dental drugs, topically applied
Y56.8	Other topical agents Spermicides
Y56.9	Topical agent, unspecified
Y57	Other and unspecified drugs and medicaments
Y57.0	Appetite depressants [anorectics]
Y57.1	Lipotropic drugs
Y57.2	Antidotes and chelating agents, not elsewhere classified
Y57.3	Alcohol deterrents
Y57.4	Pharmaceutical excipients
Y57.5	X-ray contrast media
Y57.6	Other diagnostic agents
Y57.7	Vitamins, not elsewhere classified Excludes: nicotinic acid (Y52.7) vitamin B ₁₂ (Y44.1) vitamin D (Y54.7) vitamin K (Y44.3)
Y57.8	Other drugs and medicaments
Y57.9	Drug or medicament, unspecified

EXTERNAL CAUSES OF MORBIDITY AND MORTALITY

Y58	Bacterial vaccines
Y58.0	BCG vaccine
Y58.1	Typhoid and paratyphoid vaccine
Y58.2	Cholera vaccine
Y58.3	Plague vaccine
Y58.4	Tetanus vaccine
Y58.5	Diphtheria vaccine
Y58.6	Pertussis vaccine, including combinations with a pertussis component
Y58.8	Mixed bacterial vaccines, except combinations with a pertussis component
Y58.9	Other and unspecified bacterial vaccines
Y59	Other and unspecified vaccines and biological substances
Y59.0	Viral vaccines
Y59.1	Rickettsial vaccines
Y59.2	Protozoal vaccines
Y59.3	Immunoglobulin
Y59.8	Other specified vaccines and biological substances
Y59.9	Vaccine or biological substance, unspecified

Misadventures to patients during surgical and medical care (Y60-Y69)

implantation) (ongoing use) (Y70-Y82) surgical and medical procedures as the cause of abnormal reaction of the patient, without mention of misadventure at the time of the procedure (Y83-Y84)
Unintentional cut, puncture, perforation or haemorrhage during surgical and medical care
During surgical operation
During infusion or transfusion
During kidney dialysis or other perfusion
During injection or immunization
During endoscopic examination
During heart catheterization
During aspiration, puncture and other catheterization
During administration of enema
During other surgical and medical care
During unspecified surgical and medical care
Foreign object accidentally left in body during surgical and medical care
During surgical operation
During infusion or transfusion
During kidney dialysis or other perfusion
During injection or immunization

breakdown or malfunctioning of medical device (during procedure) (after

Excludes:

EXTERNAL CAUSES OF MORBIDITY AND MORTALITY

Y61.4	During endoscopic examination
Y61.5	During heart catheterization
Y61.6	During aspiration, puncture and other catheterization
Y61.7	During removal of catheter or packing
Y61.8	During other surgical and medical care
Y61.9	During unspecified surgical and medical care
Y62	Failure of sterile precautions during surgical and medical care
Y62.0	During surgical operation
Y62.1	During infusion or transfusion
Y62.2	During kidney dialysis or other perfusion
Y62.3	During injection or immunization
Y62.4	During endoscopic examination
Y62.5	During heart catheterization
Y62.6	During aspiration, puncture and other catheterization
Y62.8	During other surgical and medical care
Y62.9	During unspecified surgical and medical care
Y63	Failure in dosage during surgical and medical care Excludes: accidental overdose of drug or wrong drug given in error (X40-X44)
Y63.0	Excessive amount of blood or other fluid given during transfusion or infusion
Y63.1	Incorrect dilution of fluid used during infusion
Y63.2	Overdose of radiation given during therapy

Y63.3	Inadvertent exposure of patient to radiation during medical care
Y63.4	Failure in dosage in electroshock or insulin-shock therapy
Y63.5	Inappropriate temperature in local application and packing
Y63.6	Nonadministration of necessary drug, medicament or biological substance
Y63.8	Failure in dosage during other surgical and medical care
Y63.9	Failure in dosage during unspecified surgical and medical care
Y64	Contaminated medical or biological substances
Y64.0	Contaminated medical or biological substance, transfused or infused
Y64.1	Contaminated medical or biological substance, injected or used for immunization
Y64.8	Contaminated medical or biological substance administered by other means
Y64.9	Contaminated medical or biological substance administered by unspecified means Administered contaminated medical or biological substance NOS
Y65	Other misadventures during surgical and medical care
Y65.0	Mismatched blood used in transfusion
Y65.1	Wrong fluid used in infusion
Y65.2	Failure in suture or ligature during surgical operation
Y65.3	Endotracheal tube wrongly placed during anaesthetic procedure
Y65.4	Failure to introduce or to remove other tube or instrument
Y65.5	Performance of inappropriate operation
Y65.8	Other specified misadventures during surgical and medical care

Nonadministration of surgical and medical care
Premature cessation of surgical and medical care

Y69 Unspecified misadventure during surgical and medical care

Medical devices associated with adverse incidents in diagnostic and therapeutic use (Y70-Y82)

Includes: breakdown or malfunctioning of medical device (during procedure) (after

implantation) (ongoing use)

Excludes: misadventures to patients during surgical and medical care, classifiable to

Y60-Y69 (Y60-Y69)

later complications following use of medical devices without mention of

breakdown or malfunctioning of medical device (Y83-Y84)

The following fourth-character place of occurrence codes are for use with categories Y70-Y82:

.0 Diagnostic and monitoring devices

- .1 Therapeutic (nonsurgical) and rehabilitative devices
- .2 Prosthetic and other implants, materials and accessory devices
- .3 Surgical instruments, materials and devices (including sutures)
- .8 Miscellaneous devices, not elsewhere classified

Y70 Anaesthesiology devices associated with adverse incidents

Y71 Cardiovascular devices associated with adverse incidents

Y72 Otorhinolaryngological devices associated with adverse incidents

Y73 Gastroenterology and urology devices associated with adverse incidents

Y74 General hospital and personal-use devices associated with adverse incidents

Y75 Neurological devices associated with adverse incidents

Obstetric and gynaecological devices associated with adverse incidents

Y77 Ophthalmic devices associated with adverse incidents

Y78	Radiological devices associated with adverse incidents	
Y79	Orthopaedic devices associated with adverse incidents	
Y80	Physical medicine devices associated with adverse incidents	
1 00	I hysical medicine devices associated with adverse incidents	
Y81	General- and plastic-surgery devices associated with adverse incidents	
Y82	Other and unspecified medical devices associated with adverse incidents	
Surgical and other medical procedures as the cause of abnormal reaction of the patient, or of later complication, without mention of misadventure at the time of the procedure (Y83-Y84)		
Excludes:	misadventures to patients during surgical and medical care, classifiable to	
	Y60-Y69 (Y60-Y69) breakdown or malfunctioning of medical device (during procedure) (after implantation) (ongoing use) (Y70-Y82)	
Y83	Surgical operation and other surgical procedures as the cause of abnormal reaction of the patient, or of later complication, without mention of misadventure at the time of the procedure	
Y83.0	Surgical operation with transplant of whole organ	
Y83.1	Surgical operation with implant of artificial internal device	
Y83.2	Surgical operation with anastomosis, bypass or graft	
Y83.3	Surgical operation with formation of external stoma	
Y83.4	Other reconstructive surgery	
Y83.5	Amputation of limb(s)	
Y83.6	Removal of other organ (partial) (total)	
Y83.8	Other surgical procedures	

Y83.9	Surgical procedure, unspecified
Y84	Other medical procedures as the cause of abnormal reaction of the patient, or of later complication, without mention of misadventure at the time of the procedure
Y84.0	Cardiac catheterization
Y84.1	Kidney dialysis
Y84.2	Radiological procedure and radiotherapy
Y84.3	Shock therapy
Y84.4	Aspiration of fluid
Y84.5	Insertion of gastric or duodenal sound
Y84.6	Urinary catheterization
Y84.7	Blood-sampling
Y84.8	Other medical procedures
Y84.9	Medical procedure, unspecified

Sequelae of external causes of morbidity and mortality (Y85-Y89)

Note:

Categories Y85-Y89 are to be used to indicate circumstances as the cause of death, impairment or disability from sequelae or "late effects", which are themselves classified elsewhere. The sequelae include conditions reported as such, or occurring as "late effects" one year or more after the originating event.

Not to be used for chronic poisoning and harmful exposure. Code these to current poisoning and harmful exposure.

Y85	Sequelae of transport accidents

Y85.0 Sequelae of motor-vehicle accident (V01-V89)

Y85.9	Sequelae of other and unspecified transport accidents (V90-V99)
Y86	Sequelae of other accidents
Y87	Sequelae of intentional self-harm, assault and events of undetermined intent
Y87.0	Sequelae of intentional self-harm (X60-X84)
Y87.1	Sequelae of assault (X85-Y09)
Y87.2	Sequelae of events of undetermined intent (Y10-Y34)
Y88	Sequelae with surgical and medical care as external cause
Y88.0	Sequelae of adverse effects caused by drugs, medicaments and biological substances in therapeutic use (Y40-Y59)
Y88.1	Sequelae of misadventures to patients during surgical and medical procedures $(Y60\text{-}Y69)$
Y88.2	Sequelae of adverse incidents associated with medical devices in diagnostic and therapeutic use $(Y70\text{-}Y82)$
Y88.3	Sequelae of surgical and medical procedures as the cause of abnormal reaction of the patient, or of later complication, without mention of misadventure at the time of the procedure (Y83-Y84)
Y89	Sequelae of other external causes
Y89.0	Sequelae of legal intervention
Y89.1	Sequelae of war operations
Y89.9	Sequelae of unspecified external cause

Morphology of neoplasms

Morphology of neoplasms

The second edition of the International Classification of Diseases for Oncology (ICD-O) was published in 1990. It contains a coded nomenclature for the morphology of neoplasms, which is reproduced here for those who wish to use it in conjunction with Chapter II.

The morphology code numbers consist of five digits; the first four identify the histological type of the neoplasm and the fifth, following a slash or solidus, indicates its behaviour. The one-digit behaviour code is as follows:

/0 Benign

/1 Uncertain whether benign or malignant

Borderline malignancy¹ Low malignant potential¹

/2 Carcinoma in situ

Intraepithelial Noninfiltrating Noninvasive

- /3 Malignant, primary site
- /6 Malignant, metastatic site
 Malignant, secondary site
- /9 Malignant, uncertain whether primary or metastatic site

In the nomenclature given here, the morphology code numbers include the behaviour code appropriate to the histological type of neoplasm; this behaviour code should be changed if the other reported information makes this appropriate. For example, chordoma is assumed to be malignant and is therefore assigned the code number M9370/3; the term "benign chordoma" should, however, be coded M9370/0. Similarly, superficial spreading adenocarcinoma (M8143/3) should be coded M8143/2 when described as "noninvasive", and melanoma (M8720/3), when described as "secondary", should be coded M8720/6.

¹Except cystadenomas of ovary in M844-M849, which are considered to be malignant.

The following table shows the correspondence between the behaviour code and the different sections of Chapter II:

Behaviour code		Chapter II categories
/0	Benign neoplasms	D10-D36
/1	Neoplasms of uncertain and unknown behaviour	D37-D48
/2	In situ neoplasms	D00-D09
/3	Malignant neoplasms, stated or presumed to be primary	C00-C76 C80-C97
/6	Malignant neoplasms, stated or presumed to be secondary	C77-C79

The ICD-O behaviour digit /9 is not applicable in the ICD context, since all malignant neoplasms are presumed to be primary (/3) or secondary (/6), according to other information on the medical record.

Only the first-listed term of the full ICD-O morphology nomenclature appears against each code number in the list given here. The Alphabetical Index (Volume 3), however, includes all the ICD-O synonyms as well as a number of other morphological descriptions still likely to be encountered on medical records but omitted from ICD-O as outdated or otherwise undesirable.

Some types of neoplasm are specific to certain sites or types of tissue. For example, nephroblastoma (M8960/3), by definition, always arises in the kidney; hepatocellular carcinoma (M8170/3) is always primary in the liver; and basal cell carcinoma (M8090/3) usually arises in the skin. For such terms the appropriate code from Chapter II has been added in parentheses in the nomenclature. Thus nephroblastoma is followed by the code for malignant neoplasm of kidney (C64). For basal cell carcinoma the code for malignant neoplasm of skin (C44.-) is given with the fourth character left open. The appropriate fourth character for the reported site should be used. The Chapter II codes assigned to the morphologic terms should be used when the site of the neoplasm is not given in the diagnosis. Chapter II codes have not been assigned to many of the morphology terms because the histologic types can arise in more than one organ or type of tissue. For example, "Adenocarcinoma NOS" (M8140/3) has no assigned Chapter II code because it can be primary in many different organs.

Occasionally a problem arises when a site given in a diagnosis is different from the site indicated by the site-specific code. In such instances, the given Chapter II code should be ignored and the appropriate code for the site included in the diagnosis should be used. For example, C50.- (breast) is added to the morphologic term Infiltrating duct carcinoma (M8500/3), because this type of carcinoma usually arises in the breast. However, if the term "Infiltrating duct carcinoma" is used for a primary carcinoma arising in the pancreas, the correct code would be C25.9 (Pancreas, unspecified).

For neoplasms of lymphoid, haematopoietic and related tissue (M959-M998), the relevant codes from C81-C96 and D45-D47 are given. These Chapter II codes should be used irrespective of the stated site of the neoplasm.

A coding difficulty sometimes arises where a morphological diagnosis contains two qualifying adjectives that have different code numbers. An example is "transitional cell epidermoid carcinoma". "Transitional cell carcinoma NOS" is M8120/3 and "epidermoid carcinoma NOS" is M8070/3. In such circumstances, the higher number (M8120/3 in this example) should be used, as it is usually more specific. For other information about the coding of morphology see Part 2a Instruction Manual (NCHS).

Coded nomenclature for morphology of neoplasms

M800	Neoplasms NOS
M8000/0	Neoplasm, benign
M8000/1	Neoplasm, uncertain whether benign or malignant
M8000/3	Neoplasm, malignant
M8000/6	Neoplasm, metastatic
M8001/0	Tumour cells, benign
M8001/1	Tumour cells, uncertain whether benign or malignant
M8001/3	Tumour cells, malignant
M8002/3	Malignant tumour, small cell type
M8003/3	Malignant tumour, giant cell type
M8004/3	Malignant tumour, fusiform cell type
M801-M804	Epithelial neoplasms NOS
M8010/0	Epithelial tumour, benign
M8010/2	Carcinoma in situ NOS
M8010/3	Carcinoma NOS
M8010/6	Carcinoma, metastatic NOS
M8011/0	Epithelioma, benign
M8011/3	Epithelioma, malignant

M8012/3	Large cell carcinoma NOS
M8020/3	Carcinoma, undifferentiated NOS
M8021/3	Carcinoma, anaplastic NOS
M8022/3	Pleomorphic carcinoma
M8030/3	Giant cell and spindle cell carcinoma
M8031/3	Giant cell carcinoma
M8032/3	Spindle cell carcinoma
M8033/3	Pseudosarcomatous carcinoma
M8034/3	Polygonal cell carcinoma
M8040/1	Tumorlet
M8041/3	Small cell carcinoma NOS
M8042/3	Oat cell carcinoma (C34)
M8043/3	Small cell carcinoma, fusiform cell (C34)
M8044/3	Small cell carcinoma, intermediate cell (C34)
M8045/3	Small cell-large cell carcinoma (C34)
M805-M808	Squamous cell neoplasms
M8050/0	Papilloma NOS (except Papilloma of urinary bladder M8120/1)
M8050/2	Papillary carcinoma in situ
M8050/3	Papillary carcinoma NOS
M8051/0	Verrucous papilloma
M8051/3	Verrucous carcinoma NOS
M8052/0	Squamous cell papilloma
M8052/3	Papillary squamous cell carcinoma
M8053/0	Inverted papilloma
M8060/0	Papillomatosis NOS
M8070/2	Squamous cell carcinoma in situ NOS
M8070/3	Squamous cell carcinoma NOS
M8070/6	Squamous cell carcinoma, metastatic NOS
M8071/3	Squamous cell carcinoma, keratinizing NOS
M8072/3	Squamous cell carcinoma, large cell, nonkeratinizing
M8073/3	Squamous cell carcinoma, small cell, nonkeratinizing
M8074/3	Squamous cell carcinoma, spindle cell
M8075/3	Adenoid squamous cell carcinoma
M8076/2	Squamous cell carcinoma in situ with questionable stromal invasion (D06)
M8076/3	Squamous cell carcinoma, microinvasive (C53)
M8077/2	Intraepithelial neoplasia, grade III, of cervix, vulva and vagina
M8080/2	Queyrat's erythroplasia (D07.4)
M8081/2	Bowen's disease
M8082/3	Lymphoepithelial carcinoma

M809-M811	Basal cell neoplasms	
M8090/1	Basal cell tumour (D48.5)	
M8090/3	Basal cell carcinoma NOS (C44)	
M8091/3	Multicentric basal cell carcinoma (C44)	
M8092/3	Basal cell carcinoma, morphoea (C44)	
M8093/3	Basal cell carcinoma, fibroepithelial (C44)	
M8094/3	Basosquamous carcinoma (C44)	
M8095/3	Metatypical carcinoma (C44)	
M8096/0	Intraepidermal epithelioma of Jadassohn (D23)	
M8100/0	Trichoepithelioma (D23)	
M8101/0	Trichofolliculoma (D23)	
M8102/0	Tricholemmoma (D23)	
M8110/0	Pilomatrixoma NOS (D23)	
M8110/3	Pilomatrix carcinoma (C44)	
1,10110,10		
M812-M813	Transitional cell papillomas and carcinomas	
M8120/0	Transitional cell papilloma NOS	
M8120/1	Urothelial papilloma	
M8120/2	Transitional cell carcinoma in situ	
M8120/3	Transitional cell carcinoma NOS	
M8121/0	Schneiderian papilloma	
M8121/1	Transitional cell papilloma, inverted	
M8121/3	Schneiderian carcinoma	
M8122/3	Transitional cell carcinoma, spindle cell	
M8123/3	Basaloid carcinoma (C21.1)	
M8124/3	Cloacogenic carcinoma (C21.2)	
M8130/3	Papillary transitional cell carcinoma	
M814-M838	Adenomas and adenocarcinomas	
M8140/0	Adenoma NOS	
M8140/1	Bronchial adenoma NOS (D38.1)	
M8140/2	Adenocarcinoma in situ NOS	
M8140/3	Adenocarcinoma NOS	
M8140/6	Adenocarcinoma, metastatic NOS	
M8141/3	Scirrhous adenocarcinoma	
M8142/3	Linitis plastica (C16)	
M8143/3	Superficial spreading adenocarcinoma	
M8144/3	Adenocarcinoma, intestinal type (C16)	
M8145/3	Carcinoma, diffuse type (C16)	
M8146/0	Monomorphic adenoma	

M8147/0	Basal cell adenoma (D11)
M8147/3	Basal cell adenocarcinoma (C07, C08)
M8150/0	Islet cell adenoma (D13.7)
M8150/3	Islet cell carcinoma (C25.4)
M8151/0	Insulinoma NOS (D13.7)
M8151/3	Insulinoma, malignant (C25.4)
M8152/0	Glucagonoma NOS (D13.7)
M8152/3	Glucagonoma, malignant (C25.4)
M8153/1	Gastrinoma NOS
M8153/3	Gastrinoma, malignant
M8154/3	Mixed islet cell and exocrine adenocarcinoma (C25)
M8155/3	Vipoma
M8160/0	Bile duct adenoma (D13.4, D13.5)
M8160/3	Cholangiocarcinoma (C22.1)
M8161/0	Bile duct cystadenoma
M8161/3	Bile duct cystadenocarcinoma
M8162/3	Klatskin's tumour (C22.1)
M8170/0	Liver cell adenoma (D13.4)
M8170/3	Hepatocellular carcinoma NOS (C22.0)
M8171/3	Hepatocellular carcinoma, fibrolamellar (C22.0)
M8180/3	Combined hepatocellular carcinoma and cholangiocarcinoma (C22.0)
M8190/0	Trabecular adenoma
M8190/3	Trabecular adenocarcinoma
M8191/0	Embryonal adenoma
M8200/0	Eccrine dermal cylindroma (D23)
M8200/3	Adenoid cystic carcinoma
M8201/3	Cribriform carcinoma
M8202/0	Microcystic adenoma (D13.7)
M8210/0	Adenmatous polyp NOS
M8210/2	Adenocarcinoma in situ in adenomatous polyp
M8210/3	Adenocarcinoma in adenomatous polyp
M8211/0	Tubular adenoma NOS
M8211/3	Tubular adenocarcinoma
M8220/0	Adenomatous polyposis coli (D12)
M8220/3	Adenocarcinoma in adenomatous polyposis coli (C18)
M8221/0	Multiple adenomatous polyps
M8221/3	Adenocarcinoma in multiple adenomatous polyps
M8230/3	Solid carcinoma NOS
M8231/3	Carcinoma simplex
M8240/1	Carcinoid tumour NOS, of appendix (D37.3)

MORPHOLOGY OF NEOPLASMS

M8240/3	Carcinoid tumour NOS (except of appendix M8240/1)
M8241/1	Carcinoid tumour, argentaffin NOS
M8241/3	Carcinoid tumour, argentaffin, malignant
M8243/3	Goblet cell carcinoid (C18.1)
M8244/3	Composite carcinoid
M8245/3	Adenocarcinoid tumour
M8246/3	Neuroendocrine carcinoma
M8247/3	Merkel cell carcinoma (C44)
M8248/1	Apudoma
M8250/1	Pulmonary adenomatosis (D38.1)
M8250/3	Bronchiolo-alveolar adenocarcinoma (C34)
M8251/0	Alveolar adenoma (D14.3)
M8251/3	Alveolar adenocarcinoma (C34)
M8260/0	Papillary adenoma NOS
M8260/3	Papillary adenocarcinoma NOS
M8261/1	Villous adenoma NOS
M8261/2	Adenocarcinoma in situ in villous adenoma
M8261/3	Adenocarcinoma in villous adenoma
M8262/3	Villous adenocarcinoma
M8263/0	Tubulovillous adenoma NOS
M8263/2	Adenocarcinoma in situ in tubulovillous adenoma
M8263/3	Adenocarcinoma in tubulovillous adenoma
M8270/0	Chromophobe adenoma (D35.2)
M8270/3	Chromophobe carcinoma (C75.1)
M8271/0	Prolactinoma (D35.2)
M8280/0	Acidophil adenoma (D35.2)
M8280/3	Acidophil carcinoma (C75.1)
M8281/0	Mixed acidophil-basophil adenoma (D35.2)
M8281/3	Mixed acidophil-basophil carcinoma (C75.1)
M8290/0	Oxyphilic adenoma
M8290/3	Oxyphilic adenocarcinoma
M8300/0	Basophil adenoma (D35.2)
M8300/3	Basophil carcinoma (C75.1)
M8310/0	Clear cell adenoma
M8310/3	Clear cell adenocarcinoma NOS
M8311/1	Hypernephroid tumour
M8312/3	Renal cell carcinoma (C64)
M8313/0	Clear cell adenofibroma
M8314/3	Lipid-rich carcinoma (C50)
M8315/3	Glycogen-rich carcinoma (C50)

M8320/3	Granular cell carcinoma
M8321/0	Chief cell adenoma (D35.1)
M8322/0	Water-clear cell adenoma (D35.1)
M8322/3	Water-clear cell adenocarcinoma (C75.0)
M8323/0	Mixed cell adenoma
M8323/3	Mixed cell adenocarcinoma
M8324/0	Lipoadenoma
M8330/0	Follicular adenoma (D34)
M8330/3	Follicular adenocarcinoma NOS (C73)
M8331/3	Follicular adenocarcinoma, well differentiated (C73)
M8332/3	Follicular adenocarcinoma, trabecular (C73)
M8333/0	Microfollicular adenoma (D34)
M8334/0	Macrofollicular adenoma (D34)
M8340/3	Papillary carcinoma, follicular variant (C73)
M8350/3	Nonencapsulated sclerosing carcinoma (C73)
M8360/1	Multiple endocrine adenomas
M8361/1	Juxtaglomerular tumour (D41.0)
M8370/0	Adrenal cortical adenoma NOS (D35.0)
M8370/3	Adrenal cortical carcinoma (C74.0)
M8371/0	Adrenal cortical adenoma, compact cell (D35.0)
M8372/0	Adrenal cortical adenoma, heavily pigmented variant (D35.0)
M8373/0	Adrenal cortical adenoma, clear cell (D35.0)
M8374/0	Adrenal cortical adenoma, glomerulosa cell (D35.0)
M8375/0	Adrenal cortical adenoma, mixed cell (D35.0)
M8380/0	Endometrioid adenoma NOS (D27)
M8380/1	Endometrioid adenoma, borderline malignancy (D39.1)
M8380/3	Endometrioid carcinoma (C56)
M8381/0	Endometrioid adenofibroma NOS (D27)
M8381/1	Endometrioid adenofibroma, borderline malignancy (D39.1)
M8381/3	Endometrioid adenofibroma, malignant (C56)
NA020 NA042	A.L., .1 1.11
	Adnexal and skin appendage neoplasms
M8390/0	Skin appendage adenoma (D23)
M8390/3	Skin appendage carcinoma (C44)
M8400/0	Sweat gland tumour NOS (D48.5)
M8400/1	Sweat gland tumour NOS (D48.5)
M8400/3	Sweat gland adenocarcinoma (C44)
M8401/0	Apocrine adenoma
M8401/3	Apocrine adenocarcinoma
M8402/0	Eccrine acrospiroma (D23)

MORPHOLOGY OF NEOPLASMS

M8403/0	Eccrine spiradenoma (D23)
M8404/0	Hidrocystoma (D23)
M8405/0	Papillary hidradenoma (D23)
M8406/0	Papillary syringadenoma (D23)
M8407/0	Syringoma NOS (D23)
M8408/0	Eccrine papillary adenoma (D23)
M8410/0	Sebaceous adenoma (D23)
M8410/3	Sebaceous adenocarcinoma (C44)
M8420/0	Ceruminous adenoma (D23.2)
M8420/3	Ceruminous adenocarcinoma (C44.2)
M843	Mucoepidermoid neoplasms
M8430/1	Mucoepidermoid tumour
M8430/3	Mucoepidermoid carcinoma
M844-M849	Cystic, mucinous and serous neoplasms
M8440/0	Cystadenoma NOS
M8440/3	Cystadenocarcinoma NOS
M8441/0	Serous cystadenoma NOS (D27)
M8441/3	Serous cystadenocarcinoma NOS (C56)
M8442/3	Serous cystadenoma, borderline malignancy (C56)
M8450/0	Papillary cystadenoma NOS (D27)
M8450/3	Papillary cystadenocarcinoma NOS (C56)
M8451/3	Papillary cystadenoma, borderline malignancy (C56)
M8452/1	Papillary cystic tumour (D37.7)
M8460/0	Papillary serous cystadenoma NOS (D27)
M8460/3	Papillary serous cystadenocarcinoma (C56)
M8461/0	Serous surface papilloma (D27)
M8461/3	Serous surface papillary carcinoma (C56)
M8462/3	Papillary serous cystadenoma, borderline malignancy (C56)
M8470/0	Mucinous cystadenoma NOS (D27)
M8470/3	Mucinous cystadenocarcinoma NOS (C56)
M8471/0	Papillary mucinous cystadenoma NOS (D27)
M8471/3	Papillary mucinous cystadenocarcinoma (C56)
M8472/3	Mucinous cystadenoma, borderline malignancy (C56)
M8473/3	Papillary mucinous cystadenoma, borderline malignancy (C56)
M8480/0	Mucinous adenoma
M8480/3	Mucinous adenocarcinoma
M8480/6	Pseudomyxoma peritonei (C78.6)
M8481/3	Mucin-producing adenocarcinoma

M8490/3	Signet ring cell carcinoma
M8490/6	Metastatic signet ring cell carcinoma
M850-M854	Ductal, lobular and medullary neoplasms
M8500/2	Intraductal carcinoma, noninfiltrating NOS
M8500/3	Infiltrating duct carcinoma (C50)
M8501/2	Comedocarcinoma, noninfiltrating (D05)
M8501/3	Comedocarcinoma NOS (C50)
M8502/3	Juvenile carcinoma of breast (C50)
M8503/0	Intraductal papilloma
M8503/2	Noninfiltrating intraductal papillary adenocarcinoma (D05)
M8503/3	Intraductal papillary adenocarcinoma with invasion (C50)
M8504/0	Intracystic papillary adenoma
M8504/2	Noninfiltrating intracystic carcinoma
M8504/3	Intracystic carcinoma NOS
M8505/0	Intraductal papillomatosis NOS
M8506/0	Adenoma of nipple (D24)
M8510/3	Medullary carcinoma NOS
M8511/3	Medullary carcinoma with amyloid stroma (C73)
M8512/3	Medullary carcinoma with lymphoid stroma (C50)
M8520/2	Lobular carcinoma in situ (D05.0)
M8520/3	Lobular carcinoma NOS (C50)
M8521/3	Infiltrating ductular carcinoma (C50)
M8522/2	Intraductal carcinoma and lobular carcinoma in situ (D05.7)
M8522/3	Infiltrating duct and lobular carcinoma (C50)
M8530/3	Inflammatory carcinoma (C50)
M8540/3	Paget's disease, mammary (C50)
M8541/3	Paget's disease and infiltrating duct carcinoma of breast (C50
M8542/3	Paget's disease, extramammary (except Paget's disease of bone
M8543/3	Paget's disease and intraductal carcinoma of breast (C50)
M855	Acinar cell neoplasms
M8550/0	Acinar cell adenoma
M8550/1	Acinar cell tumour
M8550/3	Acinar cell carcinoma
M856-M858	Complex epithelial neoplasms
M8560/3	Adenosquamous carcinoma
M8561/0	Adenolymphoma (D11)
M8562/3	Epithelial-myoepithelial carcinoma
	-p-m-t-m-j oppmenm em em em em

M8570/3	Adenocarcinoma with squamous metaplasia
M8571/3	Adenocarcinoma with cartilaginous and osseous metaplasia
M8572/3	Adenocarcinoma with spindle cell metaplasia
M8573/3	Adenocarcinoma with apocrine metaplasia
M8580/0	Thymoma, benign (D15.0)
M8580/3	Thymoma, malignant (C37)
M859-M867	Specialized gonadal neoplasms
M8590/1	Sex cord-stromal tumour
M8600/0	Thecoma NOS (D27)
M8600/3	Thecoma, malignant (C56)
M8601/0	Thecoma, luteinized (D27)
M8602/0	Sclerosing stromal tumour (D27)
M8610/0	Luteoma NOS (D27)
M8620/1	Granulosa cell tumour NOS (D39.1)
M8620/3	Granulosa cell tumour, malignant (C56)
M8621/1	Granulosa cell-theca cell tumour (D39.1)
M8622/1	Juvenile granulosa cell tumour (D39.1)
M8623/1	Sex cord tumour with annular tubules (D39.1)
M8630/0	Androblastoma, benign
M8630/1	Androblastoma NOS
M8630/3	Androblastoma, malignant
M8631/0	Sertoli-Leydig cell tumour
M8632/1	Gynandroblastoma (D39.1)
M8640/0	Sertoli cell tumour NOS
M8640/3	Sertoli cell carcinoma (C62)
M8641/0	Sertoli cell tumour with lipid storage (D27)
M8650/0	Leydig cell tumour, benign (D29.2)
M8650/1	Leydig cell tumour NOS (D40.1)
M8650/3	Leydig cell tumour, malignant (C62)
M8660/0	Hilus cell tumour (D27)
M8670/0	Lipid cell tumour of ovary (D27)
M8671/0	Adrenal rest tumour
3.50.60 3.50=4	
M868-M871	Paragangliomas and glomus tumours
M8680/1	Paraganglioma NOS
M8680/3	Paraganglioma, malignant
M8681/1	Sympathetic paraganglioma
M8682/1	Parasympathetic paraganglioma
M8683/0	Gangliocytic paraganglioma (D13.2)

M0.000/1	Cl (D44.7)
M8690/1	Glomus jugulare tumour (D44.7)
M8691/1	Aortic body tumour (D44.7)
M8692/1	Carotid body tumour (D44.6)
M8693/1	Extra-adrenal paraganglioma NOS
M8693/3	Extra-adrenal paraganglioma, malignant
M8700/0	Phaeochromocytoma NOS (D35.0)
M8700/3	Phaeochromocytoma, malignant (C74.1)
M8710/3	Glomangiosarcoma
M8711/0	Glomus tumour
M8712/0	Glomangioma
M8713/0	Glomangiomyoma
M872-M879	Naevi and melanomas
M8720/0	Pigmented naevus NOS (D22)
M8720/2	Melanoma in situ (D03)
M8720/3	Malignant melanoma NOS
M8721/3	Nodular melanoma (C43)
M8722/0	Balloon cell naevus (D22)
M8722/3	Balloon cell melanoma (C43)
M8723/0	Halo naevus (D22)
M8723/3	Malignant melanoma, regressing (C43)
M8724/0	Fibrous papule of nose (D22.3)
M8725/0	Neuronaevus (D22)
M8726/0	Magnocellular naevus (D31.4)
M8727/0	Dysplastic naevus (D22)
M8730/0	Nonpigmented naevus (D22)
M8730/3	Amelanotic melanoma (C43)
M8740/0	Junctional naevus NOS (D22)
M8740/3	Malignant melanoma in junctional naevus (C43)
M8741/2	Precancerous melanosis NOS (D03)
M8741/3	Malignant melanoma in precancerous melanosis (C43)
M8742/2	Hutchinson's melanotic freckle NOS (D03)
M8742/3	Malignant melanoma in Hutchinson's melanotic freckle (C43)
M8743/3	Superficial spreading melanoma (C43)
M8744/3	Acral lentiginous melanoma, malignant (C43)
M8745/3	Desmoplastic melanoma, malignant (C43)
M8750/0	Intradermal naevus (D22)
M8760/0	Compound naevus (D22)
M8761/1	Giant pigmented naevus NOS (D48.5)
M8761/3	Malignant melanoma in giant pigmented naevus (C43)
	0 10 100

)22)
elanoma
4)
4
NOS
[9250/3]
/
)
.)
·)
)
)
•)
)
)
.)
)
)

M8832/3	Dermatofibrosarcoma NOS (C44)
M8833/3	Pigmented dermatofibrosarcoma protuberans
1410033/3	I ignicited definatoriorosarcoma protuberans
M884	Myxomatous neoplasms
M8840/0	Myxoma NOS
M8840/3	Myxosarcoma
M8841/1	Angiomyxoma
M885-M888	Lipomatous neoplasms
M8850/0	Lipoma NOS (D17)
M8850/3	Liposarcoma NOS
M8851/0	Fibrolipoma (D17)
M8851/3	Liposarcoma, well differentiated
M8852/0	Fibromyxolipoma (D17)
M8852/3	Myxoid liposarcoma
M8853/3	Round cell liposarcoma
M8854/0	Pleomorphic lipoma (D17)
M8854/3	Pleomorphic liposarcoma
M8855/3	Mixed liposarcoma
M8856/0	Intramuscular lipoma (D17)
M8857/0	Spindle cell lipoma (D17)
M8858/3	Dedifferentiated liposarcoma
M8860/0	Angiomyolipoma (D17)
M8861/0	Angiolipoma NOS (D17)
M8870/0	Myelolipoma (D17)
M8880/0	Hibernoma (D17)
M8881/0	Lipoblastomatosis (D17)
N/1000 N/1003	Mr
M889-M892	Myomatous neoplasms
M8890/0	Leiomyoma NOS
M8890/1	Leiomyomatosis NOS
M8890/3	Leiomyosarcoma NOS
M8891/0	Epithelioid leiomyoma
M8891/3	Epithelioid leiomyosarcoma
M8892/0	Cellular leiomyoma
M8893/0	Bizarre leiomyoma
M8894/0	Angiomyoma
M8894/3	Angiomyosarcoma
M8895/0	Myoma
M8895/3	Myosarcoma
M8896/3	Myxoid leiomyosarcoma

M8897/1	Smooth muscle tumour NOS
M8900/0	Rhabdomyoma NOS
M8900/3	Rhabdomyosarcoma NOS
M8901/3	Pleomorphic rhabdomyosarcoma
M8902/3	Mixed type rhabdomyosarcoma
M8903/0	Fetal rhabdomyoma
M8904/0	Adult rhabdomyoma
M8910/3	Embryonal rhabdomyosarcoma
M8920/3	Alveolar rhabdomyosarcoma
	•
M893-M899	Complex mixed and stromal neoplasms
M8930/0	Endometrial stromal nodule (D26.1)
M8930/3	Endometrial stromal sarcoma (C54)
M8931/1	Endolymphatic stromal myosis (D39.0)
M8932/0	Adenomyoma
M8933/3	Adenosarcoma
M8940/0	Pleomorphic adenoma
M8940/3	Mixed tumour, malignant NOS
M8941/3	Carcinoma in pleomorphic adenoma (C07, C08)
M8950/3	Müllerian mixed tumour (C54)
M8951/3	Mesodermal mixed tumour
M8960/1	Mesoblastic nephroma
M8960/3	Nephroblastoma NOS (C64)
M8963/3	Rhabdoid sarcoma
M8964/3	Clear cell sarcoma of kidney (C64)
M8970/3	Hepatoblastoma (C22.0)
M8971/3	Pancreatoblastoma (C25)
M8972/3	Pulmonary blastoma (C34)
M8980/3	Carcinosarcoma NOS
M8981/3	Carcinosarcoma, embryonal
M8982/0	Myoepithelioma
M8990/0	Mesenchymoma, benign
M8990/1	Mesenchymoma NOS
M8990/3	Mesenchymoma, malignant
M8991/3	Embryonal sarcoma
M900-M903	Fibroepithelial neoplasms
M9000/0	Brenner tumour NOS (D27)
M9000/1	Brenner tumour, borderline malignancy (D39.1)
M9000/3	Brenner tumour, malignant (C56)

M9010/0	Fibroadenoma NOS (D24)
M9011/0	Intracanalicular fibroadenoma (D24)
M9012/0	Pericanalicular fibroadenoma (D24)
M9013/0	Adenofibroma NOS (D27)
M9014/0	Serous adenofibroma (D27)
M9015/0	Mucinous adenofibroma (D27)
M9016/0	Giant fibroadenoma (D24)
M9020/0	Phyllodes tumour, benign (D24)
M9020/1	Phyllodes tumour NOS (D48.6)
M9020/3	Phyllodes tumour, malignant (C50)
M9030/0	Juvenile fibroadenoma (D24)
M904	Synovial-like neoplasms
M9040/0	Synovioma, benign
M9040/3	Synovial sarcoma NOS
M9041/3	Synovial sarcoma, spindle cell
M9042/3	Synovial sarcoma, epithelioid cell
M9043/3	Synovial sarcoma, biphasic
M9044/3	Clear cell sarcoma (except of kidney M8964/3)
M905	Mesothelial neoplasms
M905 M9050/0	Mesothelial neoplasms Mesothelioma, benign (D19)
	-
M9050/0	Mesothelioma, benign (D19)
M9050/0 M9050/3	Mesothelioma, benign (D19) Mesothelioma, malignant (C45)
M9050/0 M9050/3 M9051/0	Mesothelioma, benign (D19) Mesothelioma, malignant (C45) Fibrous mesothelioma, benign (D19)
M9050/0 M9050/3 M9051/0 M9051/3	Mesothelioma, benign (D19) Mesothelioma, malignant (C45) Fibrous mesothelioma, benign (D19) Fibrous mesothelioma, malignant (C45)
M9050/0 M9050/3 M9051/0 M9051/3 M9052/0	Mesothelioma, benign (D19) Mesothelioma, malignant (C45) Fibrous mesothelioma, benign (D19) Fibrous mesothelioma, malignant (C45) Epithelioid mesothelioma, benign (D19) Epithelioid mesothelioma, malignant (C45) Mesothelioma, biphasic, benign (D19)
M9050/0 M9050/3 M9051/0 M9051/3 M9052/0 M9052/3 M9053/0 M9053/3	Mesothelioma, benign (D19) Mesothelioma, malignant (C45) Fibrous mesothelioma, benign (D19) Fibrous mesothelioma, malignant (C45) Epithelioid mesothelioma, benign (D19) Epithelioid mesothelioma, malignant (C45) Mesothelioma, biphasic, benign (D19) Mesothelioma, biphasic, malignant (C45)
M9050/0 M9050/3 M9051/0 M9051/3 M9052/0 M9052/3 M9053/0 M9053/3 M9054/0	Mesothelioma, benign (D19) Mesothelioma, malignant (C45) Fibrous mesothelioma, benign (D19) Fibrous mesothelioma, malignant (C45) Epithelioid mesothelioma, benign (D19) Epithelioid mesothelioma, malignant (C45) Mesothelioma, biphasic, benign (D19) Mesothelioma, biphasic, malignant (C45) Adenomatoid tumour NOS (D19)
M9050/0 M9050/3 M9051/0 M9051/3 M9052/0 M9052/3 M9053/0 M9053/3	Mesothelioma, benign (D19) Mesothelioma, malignant (C45) Fibrous mesothelioma, benign (D19) Fibrous mesothelioma, malignant (C45) Epithelioid mesothelioma, benign (D19) Epithelioid mesothelioma, malignant (C45) Mesothelioma, biphasic, benign (D19) Mesothelioma, biphasic, malignant (C45)
M9050/0 M9050/3 M9051/0 M9051/3 M9052/0 M9052/3 M9053/0 M9053/3 M9054/0	Mesothelioma, benign (D19) Mesothelioma, malignant (C45) Fibrous mesothelioma, benign (D19) Fibrous mesothelioma, malignant (C45) Epithelioid mesothelioma, benign (D19) Epithelioid mesothelioma, malignant (C45) Mesothelioma, biphasic, benign (D19) Mesothelioma, biphasic, malignant (C45) Adenomatoid tumour NOS (D19)
M9050/0 M9050/3 M9051/0 M9051/3 M9052/0 M9052/3 M9053/0 M9053/3 M9054/0 M9055/1	Mesothelioma, benign (D19) Mesothelioma, malignant (C45) Fibrous mesothelioma, benign (D19) Fibrous mesothelioma, malignant (C45) Epithelioid mesothelioma, benign (D19) Epithelioid mesothelioma, malignant (C45) Mesothelioma, biphasic, benign (D19) Mesothelioma, biphasic, malignant (C45) Adenomatoid tumour NOS (D19) Cystic mesothelioma
M9050/0 M9050/3 M9051/0 M9051/3 M9052/0 M9052/3 M9053/0 M9053/3 M9054/0 M9055/1	Mesothelioma, benign (D19) Mesothelioma, malignant (C45) Fibrous mesothelioma, benign (D19) Fibrous mesothelioma, malignant (C45) Epithelioid mesothelioma, benign (D19) Epithelioid mesothelioma, malignant (C45) Mesothelioma, biphasic, benign (D19) Mesothelioma, biphasic, malignant (C45) Adenomatoid tumour NOS (D19) Cystic mesothelioma Germ cell neoplasms
M9050/0 M9050/3 M9051/0 M9051/3 M9052/0 M9052/3 M9053/0 M9053/3 M9054/0 M9055/1 M906-M909 M9060/3	Mesothelioma, benign (D19) Mesothelioma, malignant (C45) Fibrous mesothelioma, benign (D19) Fibrous mesothelioma, malignant (C45) Epithelioid mesothelioma, benign (D19) Epithelioid mesothelioma, malignant (C45) Mesothelioma, biphasic, benign (D19) Mesothelioma, biphasic, malignant (C45) Adenomatoid tumour NOS (D19) Cystic mesothelioma Germ cell neoplasms Dysgerminoma Seminoma NOS (C62) Seminoma, anaplastic (C62)
M9050/0 M9050/3 M9051/0 M9051/3 M9052/0 M9052/3 M9053/0 M9053/3 M9054/0 M9055/1 M906-M909 M9060/3 M9061/3	Mesothelioma, benign (D19) Mesothelioma, malignant (C45) Fibrous mesothelioma, benign (D19) Fibrous mesothelioma, malignant (C45) Epithelioid mesothelioma, benign (D19) Epithelioid mesothelioma, malignant (C45) Mesothelioma, biphasic, benign (D19) Mesothelioma, biphasic, malignant (C45) Adenomatoid tumour NOS (D19) Cystic mesothelioma Germ cell neoplasms Dysgerminoma Seminoma NOS (C62) Seminoma, anaplastic (C62) Spermatocytic seminoma (C62)
M9050/0 M9050/3 M9051/0 M9051/3 M9052/0 M9052/3 M9053/0 M9053/3 M9054/0 M9055/1 M906-M909 M9060/3 M9061/3 M9062/3	Mesothelioma, benign (D19) Mesothelioma, malignant (C45) Fibrous mesothelioma, benign (D19) Fibrous mesothelioma, malignant (C45) Epithelioid mesothelioma, benign (D19) Epithelioid mesothelioma, malignant (C45) Mesothelioma, biphasic, benign (D19) Mesothelioma, biphasic, malignant (C45) Adenomatoid tumour NOS (D19) Cystic mesothelioma Germ cell neoplasms Dysgerminoma Seminoma NOS (C62) Seminoma, anaplastic (C62) Spermatocytic seminoma (C62) Germinoma
M9050/0 M9050/3 M9051/0 M9051/3 M9052/0 M9052/3 M9053/0 M9053/3 M9054/0 M9055/1 M906-M909 M9060/3 M9061/3 M9062/3 M9063/3	Mesothelioma, benign (D19) Mesothelioma, malignant (C45) Fibrous mesothelioma, benign (D19) Fibrous mesothelioma, malignant (C45) Epithelioid mesothelioma, benign (D19) Epithelioid mesothelioma, malignant (C45) Mesothelioma, biphasic, benign (D19) Mesothelioma, biphasic, malignant (C45) Adenomatoid tumour NOS (D19) Cystic mesothelioma Germ cell neoplasms Dysgerminoma Seminoma NOS (C62) Seminoma, anaplastic (C62) Spermatocytic seminoma (C62)

M0072/2	Dolyomhayomo
M9072/3 M9073/1	Polyembryoma Gonadoblastoma
M9073/1 M9080/0	
	Teratoma, benign
M9080/1	Teratoma NOS
M9080/3	Teratoma, malignant NOS
M9081/3	Teratocarcinoma
M9082/3	Malignant teratoma, undifferentiated
M9083/3	Malignant teratoma, intermediate
M9084/0	Dermoid cyst NOS
M9084/3	Teratoma with malignant transformation
M9085/3	Mixed germ cell tumour
M9090/0	Struma ovarii NOS (D27)
M9090/3	Struma ovarii, malignant (C56)
M9091/1	Strumal carcinoid (D39.1)
M910	Trophoblastic neoplasms
M9100/0	Hydatidiform mole NOS (O01.9)
M9100/0	Invasive hydatidiform mole (D39.2)
M9100/3	Choriocarcinoma NOS
M9101/3	Choriocarcinoma combined with other germ cell elements
M9102/3	Malignant teratoma, trophoblastic (C62)
M9103/0	Partial hydatidiform mole (O01.1)
M9104/1	Placental site trophoblastic tumour (D39.2)
W1710 4 /1	Tracental site trophoblastic tumour (D37.2)
M911	Mesonephromas
M9110/0	Mesonephroma, benign
M9110/1	Mesonephric tumour
M9110/3	Mesonephroma, malignant
M912-M916	Blood vessel tumours
M912-M910 M9120/0	
	Haemangioma NOS (D18.0)
M9120/3	Haemangiosarcoma
M9121/0	Cavernous haemangioma (D18.0)
M9122/0	Venous haemangioma (D18.0)
M9123/0	Racemose haemangioma (D18.0)
M9124/3	Kupffer cell sarcoma (C22.3)
M9125/0	Epithelioid haemangioma (D18.0)
M9126/0	Histiocytoid haemangioma (D18.0)
M9130/0	Haemangioendothelioma, benign (D18.0)
M9130/1	Haemangioendothelioma NOS

M9130/3	Haemangioendothelioma, malignant
M9131/0	Capillary haemangioma (D18.0)
M9132/0	Intramuscular haemangioma (D18.0)
M9133/1	Epithelioid haemangioendothelioma NOS
M9133/3	Epithelioid haemangioendothelioma, malignant
M9134/1	Intravascular bronchial alveolar tumour (D38.1)
M9140/3	Kaposi's sarcoma (C46)
M9141/0	Angiokeratoma
M9142/0	Verrucous keratotic haemangioma (D18.0)
M9150/0	Haemangiopericytoma, benign
M9150/1	Haemangiopericytoma NOS
M9150/3	Haemangiopericytoma, malignant
M9160/0	Angiofibroma NOS
M9161/1	Haemangioblastoma
3.504.	
M917	Lymphatic vessel tumours
M9170/0	Lymphangioma NOS (D18.1)
M9170/3	Lymphangiosarcoma
M9171/0	Capillary lymphangioma (D18.1)
M9172/0	Cavernous lymphangioma (D18.1)
M9173/0	Cystic lymphangioma (D18.1)
M9174/0	Lymphangiomyoma (D18.1)
M9174/0 M9174/1	Lymphangiomyoma (D18.1) Lymphangiomyomatosis
M9174/0	Lymphangiomyoma (D18.1)
M9174/0 M9174/1 M9175/0	Lymphangiomyoma (D18.1) Lymphangiomyomatosis Haemolymphangioma (D18.1)
M9174/0 M9174/1 M9175/0 M918-M924	Lymphangiomyoma (D18.1) Lymphangiomyomatosis Haemolymphangioma (D18.1) Osseous and chondromatous neoplasms
M9174/0 M9174/1 M9175/0 M918-M924 M9180/0	Lymphangiomyoma (D18.1) Lymphangiomyomatosis Haemolymphangioma (D18.1) Osseous and chondromatous neoplasms Osteoma NOS (D16)
M9174/0 M9174/1 M9175/0 M918-M924 M9180/0 M9180/3	Lymphangiomyoma (D18.1) Lymphangiomyomatosis Haemolymphangioma (D18.1) Osseous and chondromatous neoplasms Osteoma NOS (D16) Osteosarcoma NOS (C40, C41)
M9174/0 M9174/1 M9175/0 M918-M924 M9180/0 M9180/3 M9181/3	Lymphangiomyoma (D18.1) Lymphangiomyomatosis Haemolymphangioma (D18.1) Osseous and chondromatous neoplasms Osteoma NOS (D16) Osteosarcoma NOS (C40, C41) Chondroblastic osteosarcoma (C40, C41)
M9174/0 M9174/1 M9175/0 M918-M924 M9180/0 M9180/3 M9181/3 M9182/3	Lymphangiomyoma (D18.1) Lymphangiomyomatosis Haemolymphangioma (D18.1) Osseous and chondromatous neoplasms Osteoma NOS (D16) Osteosarcoma NOS (C40, C41) Chondroblastic osteosarcoma (C40, C41) Fibroblastic osteosarcoma (C40, C41)
M9174/0 M9174/1 M9175/0 M918-M924 M9180/0 M9180/3 M9181/3 M9182/3 M9183/3	Lymphangiomyoma (D18.1) Lymphangiomyomatosis Haemolymphangioma (D18.1) Osseous and chondromatous neoplasms Osteoma NOS (D16) Osteosarcoma NOS (C40, C41) Chondroblastic osteosarcoma (C40, C41) Fibroblastic osteosarcoma (C40, C41) Telangiectatic osteosarcoma (C40, C41)
M9174/0 M9174/1 M9175/0 M918-M924 M9180/0 M9180/3 M9181/3 M9182/3 M9183/3 M9184/3	Lymphangiomyoma (D18.1) Lymphangiomyomatosis Haemolymphangioma (D18.1) Osseous and chondromatous neoplasms Osteoma NOS (D16) Osteosarcoma NOS (C40, C41) Chondroblastic osteosarcoma (C40, C41) Fibroblastic osteosarcoma (C40, C41) Telangiectatic osteosarcoma (C40, C41) Osteosarcoma in Paget's disease of bone (C40, C41)
M9174/0 M9174/1 M9175/0 M918-M924 M9180/0 M9180/3 M9181/3 M9182/3 M9183/3 M9184/3 M9185/3	Lymphangiomyoma (D18.1) Lymphangiomyomatosis Haemolymphangioma (D18.1) Osseous and chondromatous neoplasms Osteoma NOS (D16) Osteosarcoma NOS (C40, C41) Chondroblastic osteosarcoma (C40, C41) Fibroblastic osteosarcoma (C40, C41) Telangiectatic osteosarcoma (C40, C41) Osteosarcoma in Paget's disease of bone (C40, C41) Small cell osteosarcoma (C40, C41)
M9174/0 M9174/1 M9175/0 M918-M924 M9180/0 M9180/3 M9181/3 M9182/3 M9183/3 M9184/3 M9185/3 M9190/3	Lymphangiomyoma (D18.1) Lymphangiomyomatosis Haemolymphangioma (D18.1) Osseous and chondromatous neoplasms Osteoma NOS (D16) Osteosarcoma NOS (C40, C41) Chondroblastic osteosarcoma (C40, C41) Fibroblastic osteosarcoma (C40, C41) Telangiectatic osteosarcoma (C40, C41) Osteosarcoma in Paget's disease of bone (C40, C41) Small cell osteosarcoma (C40, C41) Juxtacortical osteosarcoma (C40, C41)
M9174/0 M9174/1 M9175/0 M918-M924 M9180/0 M9180/3 M9181/3 M9182/3 M9182/3 M9183/3 M9184/3 M9185/3 M9190/3 M9191/0	Lymphangiomyoma (D18.1) Lymphangiomyomatosis Haemolymphangioma (D18.1) Osseous and chondromatous neoplasms Osteoma NOS (D16) Osteosarcoma NOS (C40, C41) Chondroblastic osteosarcoma (C40, C41) Fibroblastic osteosarcoma (C40, C41) Telangiectatic osteosarcoma (C40, C41) Osteosarcoma in Paget's disease of bone (C40, C41) Small cell osteosarcoma (C40, C41) Juxtacortical osteosarcoma (C40, C41) Osteoid osteoma NOS (D16)
M9174/0 M9174/1 M9175/0 M918-M924 M9180/0 M9180/3 M9181/3 M9182/3 M9183/3 M9184/3 M9185/3 M9190/3 M9191/0 M9200/0	Lymphangiomyoma (D18.1) Lymphangiomyomatosis Haemolymphangioma (D18.1) Osseous and chondromatous neoplasms Osteoma NOS (D16) Osteosarcoma NOS (C40, C41) Chondroblastic osteosarcoma (C40, C41) Fibroblastic osteosarcoma (C40, C41) Telangiectatic osteosarcoma (C40, C41) Osteosarcoma in Paget's disease of bone (C40, C41) Small cell osteosarcoma (C40, C41) Juxtacortical osteosarcoma (C40, C41) Osteoid osteoma NOS (D16) Osteoblastoma NOS (D16)
M9174/0 M9174/1 M9175/0 M918-M924 M9180/0 M9180/3 M9181/3 M9182/3 M9183/3 M9184/3 M9185/3 M9190/3 M9191/0 M9200/0 M9200/1	Lymphangiomyoma (D18.1) Lymphangiomyomatosis Haemolymphangioma (D18.1) Osseous and chondromatous neoplasms Osteoma NOS (D16) Osteosarcoma NOS (C40, C41) Chondroblastic osteosarcoma (C40, C41) Fibroblastic osteosarcoma (C40, C41) Telangiectatic osteosarcoma (C40, C41) Osteosarcoma in Paget's disease of bone (C40, C41) Small cell osteosarcoma (C40, C41) Juxtacortical osteosarcoma (C40, C41) Osteoid osteoma NOS (D16) Osteoblastoma NOS (D16) Aggressive osteoblastoma (D48.0)
M9174/0 M9174/1 M9175/0 M918-M924 M9180/0 M9180/3 M9181/3 M9182/3 M9183/3 M9184/3 M9185/3 M9190/3 M9191/0 M9200/0 M9200/1 M9210/0	Lymphangiomyoma (D18.1) Lymphangiomyomatosis Haemolymphangioma (D18.1) Osseous and chondromatous neoplasms Osteoma NOS (D16) Osteosarcoma NOS (C40, C41) Chondroblastic osteosarcoma (C40, C41) Fibroblastic osteosarcoma (C40, C41) Telangiectatic osteosarcoma (C40, C41) Osteosarcoma in Paget's disease of bone (C40, C41) Small cell osteosarcoma (C40, C41) Juxtacortical osteosarcoma (C40, C41) Osteoid osteoma NOS (D16) Osteoblastoma NOS (D16) Aggressive osteoblastoma (D48.0) Osteochondroma (D16)
M9174/0 M9174/1 M9175/0 M918-M924 M9180/0 M9180/3 M9181/3 M9182/3 M9183/3 M9184/3 M9185/3 M9190/3 M9191/0 M9200/0 M9210/0 M9210/1	Lymphangiomyoma (D18.1) Lymphangiomyomatosis Haemolymphangioma (D18.1) Osseous and chondromatous neoplasms Osteoma NOS (D16) Osteosarcoma NOS (C40, C41) Chondroblastic osteosarcoma (C40, C41) Fibroblastic osteosarcoma (C40, C41) Telangiectatic osteosarcoma (C40, C41) Osteosarcoma in Paget's disease of bone (C40, C41) Small cell osteosarcoma (C40, C41) Juxtacortical osteosarcoma (C40, C41) Osteoid osteoma NOS (D16) Osteoblastoma NOS (D16) Aggressive osteoblastoma (D48.0) Osteochondroma (D16) Osteochondromatosis NOS (D48.0)
M9174/0 M9174/1 M9175/0 M918-M924 M9180/0 M9180/3 M9181/3 M9182/3 M9183/3 M9184/3 M9185/3 M9190/3 M9191/0 M9200/0 M9200/1 M9210/0	Lymphangiomyoma (D18.1) Lymphangiomyomatosis Haemolymphangioma (D18.1) Osseous and chondromatous neoplasms Osteoma NOS (D16) Osteosarcoma NOS (C40, C41) Chondroblastic osteosarcoma (C40, C41) Fibroblastic osteosarcoma (C40, C41) Telangiectatic osteosarcoma (C40, C41) Osteosarcoma in Paget's disease of bone (C40, C41) Small cell osteosarcoma (C40, C41) Juxtacortical osteosarcoma (C40, C41) Osteoid osteoma NOS (D16) Osteoblastoma NOS (D16) Aggressive osteoblastoma (D48.0) Osteochondroma (D16)

M9220/1	Chondromatosis NOS
M9220/3	Chondrosarcoma NOS (C40, C41)
M9221/0	Juxtacortical chondroma (D16)
M9221/3	Juxtacortical chondrosarcoma (C40, C41)
M9230/0	Chondroblastoma NOS (D16)
M9230/3	Chondroblastoma, malignant (C40, C41)
M9231/3	Myxoid chondrosarcoma
M9240/3	Mesenchymal chondrosarcoma
M9241/0	Chondromyxoid fibroma (D16)
M925	Giant cell tumours
M9250/1	Giant cell tumour of bone NOS (D48.0)
M9250/3	Giant cell tumour of bone, malignant (C40, C41)
M9251/1	Giant cell tumour of soft parts NOS
M9251/3	Malignant giant cell tumour of soft parts
	randomin game to a surface property
M926	Miscellaneous bone tumours
M9260/3	Ewing's sarcoma (C40, C41)
M9261/3	Adamantinoma of long bones (C40)
M9262/0	Ossifying fibroma (D16)
M927-M934	Odontogenic tumours
M927-M934 M9270/0	Odontogenic tumours Odontogenic tumour, benign (D16.4, D16.5)
M9270/0	Odontogenic tumour, benign (D16.4, D16.5)
M9270/0 M9270/1	Odontogenic tumour, benign (D16.4, D16.5) Odontogenic tumour, NOS (D48.0)
M9270/0 M9270/1 M9270/3	Odontogenic tumour, benign (D16.4, D16.5) Odontogenic tumour, NOS (D48.0) Odontogenic tumour, malignant (C41.0, C41.1)
M9270/0 M9270/1 M9270/3 M9271/0	Odontogenic tumour, benign (D16.4, D16.5) Odontogenic tumour, NOS (D48.0) Odontogenic tumour, malignant (C41.0, C41.1) Dentinoma (D16.4, D16.5)
M9270/0 M9270/1 M9270/3 M9271/0 M9272/0	Odontogenic tumour, benign (D16.4, D16.5) Odontogenic tumour, NOS (D48.0) Odontogenic tumour, malignant (C41.0, C41.1) Dentinoma (D16.4, D16.5) Cementoma NOS (D16.4, D16.5
M9270/0 M9270/1 M9270/3 M9271/0 M9272/0 M9273/0	Odontogenic tumour, benign (D16.4, D16.5) Odontogenic tumour, NOS (D48.0) Odontogenic tumour, malignant (C41.0, C41.1) Dentinoma (D16.4, D16.5) Cementoma NOS (D16.4, D16.5 Cementoblastoma, benign (D16.4, D16.5)
M9270/0 M9270/1 M9270/3 M9271/0 M9272/0	Odontogenic tumour, benign (D16.4, D16.5) Odontogenic tumour, NOS (D48.0) Odontogenic tumour, malignant (C41.0, C41.1) Dentinoma (D16.4, D16.5) Cementoma NOS (D16.4, D16.5) Cementoblastoma, benign (D16.4, D16.5) Cementifying fibroma (D16.4, D16.5)
M9270/0 M9270/1 M9270/3 M9271/0 M9272/0 M9273/0 M9274/0 M9275/0	Odontogenic tumour, benign (D16.4, D16.5) Odontogenic tumour, NOS (D48.0) Odontogenic tumour, malignant (C41.0, C41.1) Dentinoma (D16.4, D16.5) Cementoma NOS (D16.4, D16.5 Cementoblastoma, benign (D16.4, D16.5) Cementifying fibroma (D16.4, D16.5) Gigantiform cementoma (D16.4, D16.5)
M9270/0 M9270/1 M9270/3 M9271/0 M9272/0 M9273/0 M9274/0	Odontogenic tumour, benign (D16.4, D16.5) Odontogenic tumour, NOS (D48.0) Odontogenic tumour, malignant (C41.0, C41.1) Dentinoma (D16.4, D16.5) Cementoma NOS (D16.4, D16.5 Cementoblastoma, benign (D16.4, D16.5) Cementifying fibroma (D16.4, D16.5) Gigantiform cementoma (D16.4, D16.5) Odontoma NOS (D16.4, D16.5)
M9270/0 M9270/1 M9270/3 M9271/0 M9272/0 M9273/0 M9274/0 M9275/0 M9280/0	Odontogenic tumour, benign (D16.4, D16.5) Odontogenic tumour, NOS (D48.0) Odontogenic tumour, malignant (C41.0, C41.1) Dentinoma (D16.4, D16.5) Cementoma NOS (D16.4, D16.5 Cementoblastoma, benign (D16.4, D16.5) Cementifying fibroma (D16.4, D16.5) Gigantiform cementoma (D16.4, D16.5)
M9270/0 M9270/1 M9270/3 M9271/0 M9272/0 M9273/0 M9274/0 M9275/0 M9280/0 M9281/0	Odontogenic tumour, benign (D16.4, D16.5) Odontogenic tumour, NOS (D48.0) Odontogenic tumour, malignant (C41.0, C41.1) Dentinoma (D16.4, D16.5) Cementoma NOS (D16.4, D16.5 Cementoblastoma, benign (D16.4, D16.5) Cementifying fibroma (D16.4, D16.5) Gigantiform cementoma (D16.4, D16.5) Odontoma NOS (D16.4, D16.5) Compound odontoma (D16.4, D16.5)
M9270/0 M9270/1 M9270/3 M9271/0 M9272/0 M9273/0 M9274/0 M9275/0 M9280/0 M9281/0 M9282/0	Odontogenic tumour, benign (D16.4, D16.5) Odontogenic tumour, NOS (D48.0) Odontogenic tumour, malignant (C41.0, C41.1) Dentinoma (D16.4, D16.5) Cementoma NOS (D16.4, D16.5 Cementoblastoma, benign (D16.4, D16.5) Cementifying fibroma (D16.4, D16.5) Gigantiform cementoma (D16.4, D16.5) Odontoma NOS (D16.4, D16.5) Compound odontoma (D16.4, D16.5) Complex odontoma (D16.4, D16.5)
M9270/0 M9270/1 M9270/3 M9271/0 M9272/0 M9273/0 M9274/0 M9275/0 M9280/0 M9281/0 M9282/0 M9290/0	Odontogenic tumour, benign (D16.4, D16.5) Odontogenic tumour, NOS (D48.0) Odontogenic tumour, malignant (C41.0, C41.1) Dentinoma (D16.4, D16.5) Cementoma NOS (D16.4, D16.5 Cementoblastoma, benign (D16.4, D16.5) Cementifying fibroma (D16.4, D16.5) Gigantiform cementoma (D16.4, D16.5) Odontoma NOS (D16.4, D16.5) Compound odontoma (D16.4, D16.5) Complex odontoma (D16.4, D16.5) Ameloblastic fibro-odontoma (D16.4, D16.5)
M9270/0 M9270/1 M9270/3 M9271/0 M9272/0 M9273/0 M9274/0 M9275/0 M9280/0 M9281/0 M9282/0 M9290/0 M9290/3	Odontogenic tumour, benign (D16.4, D16.5) Odontogenic tumour, NOS (D48.0) Odontogenic tumour, malignant (C41.0, C41.1) Dentinoma (D16.4, D16.5) Cementoma NOS (D16.4, D16.5 Cementoblastoma, benign (D16.4, D16.5) Cementifying fibroma (D16.4, D16.5) Gigantiform cementoma (D16.4, D16.5) Odontoma NOS (D16.4, D16.5) Compound odontoma (D16.4, D16.5) Complex odontoma (D16.4, D16.5) Ameloblastic fibro-odontoma (D16.4, D16.5) Ameloblastic odontosarcoma (C41.0, C41.1)
M9270/0 M9270/1 M9270/3 M9271/0 M9272/0 M9273/0 M9274/0 M9275/0 M9280/0 M9281/0 M9282/0 M9290/0 M9290/3 M9300/0	Odontogenic tumour, benign (D16.4, D16.5) Odontogenic tumour, NOS (D48.0) Odontogenic tumour, malignant (C41.0, C41.1) Dentinoma (D16.4, D16.5) Cementoma NOS (D16.4, D16.5 Cementoblastoma, benign (D16.4, D16.5) Cementifying fibroma (D16.4, D16.5) Gigantiform cementoma (D16.4, D16.5) Odontoma NOS (D16.4, D16.5) Compound odontoma (D16.4, D16.5) Complex odontoma (D16.4, D16.5) Ameloblastic fibro-odontoma (D16.4, D16.5) Ameloblastic odontosarcoma (C41.0, C41.1) Adenomatoid odontogenic tumour (D16.4, D16.5)
M9270/0 M9270/1 M9270/3 M9271/0 M9272/0 M9273/0 M9274/0 M9275/0 M9280/0 M9281/0 M9282/0 M9290/0 M9290/3 M9300/0 M9301/0	Odontogenic tumour, benign (D16.4, D16.5) Odontogenic tumour, NOS (D48.0) Odontogenic tumour, malignant (C41.0, C41.1) Dentinoma (D16.4, D16.5) Cementoma NOS (D16.4, D16.5 Cementoblastoma, benign (D16.4, D16.5) Cementifying fibroma (D16.4, D16.5) Gigantiform cementoma (D16.4, D16.5) Odontoma NOS (D16.4, D16.5) Compound odontoma (D16.4, D16.5) Complex odontoma (D16.4, D16.5) Ameloblastic fibro-odontoma (D16.4, D16.5) Ameloblastic odontosarcoma (C41.0, C41.1) Adenomatoid odontogenic tumour (D16.4, D16.5) Calcifying odontogenic cyst (D16.4, D16.5)
M9270/0 M9270/1 M9270/3 M9271/0 M9272/0 M9273/0 M9274/0 M9275/0 M9280/0 M9281/0 M9282/0 M9290/0 M9290/3 M9300/0 M9301/0 M9302/0	Odontogenic tumour, benign (D16.4, D16.5) Odontogenic tumour, NOS (D48.0) Odontogenic tumour, malignant (C41.0, C41.1) Dentinoma (D16.4, D16.5) Cementoma NOS (D16.4, D16.5 Cementoblastoma, benign (D16.4, D16.5) Cementifying fibroma (D16.4, D16.5) Gigantiform cementoma (D16.4, D16.5) Odontoma NOS (D16.4, D16.5) Compound odontoma (D16.4, D16.5) Complex odontoma (D16.4, D16.5) Ameloblastic fibro-odontoma (D16.4, D16.5) Ameloblastic odontosarcoma (C41.0, C41.1) Adenomatoid odontogenic tumour (D16.4, D16.5) Calcifying odontogenic cyst (D16.4, D16.5) Odontogenic ghost cell tumour (D16.4, D16.5)

M9311/0	Odontoameloblastoma (D16.4, D16.5)
M9312/0	Squamous odontogenic tumour (D16.4, D16.5)
M9320/0	Odontogenic myxoma (D16.4, D16.5)
M9321/0	Central odontogenic fibroma (D16.4, D16.5)
M9322/0	Peripheral odontogenic fibroma (D16.4, D16.5)
M9330/0	Ameloblastic fibroma (D16.4, D16.5)
M9330/3	Ameloblastic fibrosarcoma (C41.0, C41.1)
M9340/0	Calcifying epithelial odontogenic tumour (D16.4, D16.5)
M935-M937	Miscellaneous tumours
M9350/1	Craniopharyngioma (D44.3, D44.4)
M9360/1	Pinealoma (D44.5)
M9361/1	Pineocytoma (D44.5)
M9362/3	Pineoblastoma (C75.3)
M9363/0	Melanotic neuroectodermal tumour
M9364/3	Peripheral neuroectodermal tumour
M9370/3	Chordoma
M938-M948	Gliomas
M9380/3	Glioma, malignant (C71)
M9381/3	Gliomatosis cerebri (C71)
M9382/3	Mixed glioma (C71)
M9383/1	Subependymal glioma (D43)
M9384/1	Subependymal giant cell astrocytoma (D43)
M9390/0	Choroid plexus papilloma NOS (D33.0)
M9390/3	Choroid plexus papilloma, malignant (C71.5)
M9391/3	Ependymoma NOS (C71)
M9392/3	Ependymoma, anaplastic (C71)
M9393/1	Papillary ependymoma (D43)
M9394/1	Myxopapillary ependymoma (D43)
M9400/3	Astrocytoma NOS (C71)
M9401/3	Astrocytoma, anaplastic (C71)
M9410/3	Protoplasmic astrocytoma (C71)
M9411/3	Gemistocytic astrocytoma (C71)
M9420/3	Fibrillary astrocytoma (C71)
M9421/3	Pilocytic astrocytoma (C71)
M9422/3	Spongioblastoma NOS (C71)
M9423/3	Spongioblastoma polare (C71)
M9424/3	Pleomorphic xanthoastrocytoma (C71)
M9430/3	Astroblastoma (C71)

M9440/3	Glioblastoma NOS (C71)
M9441/3	Giant cell glioblastoma (C71)
M9442/3	Gliosarcoma (C71)
M9443/3	Primitive polar spongioblastoma (C71)
M9450/3	Oligodendroglioma NOS (C71)
M9451/3	Oligodendroglioma, anaplastic (C71)
M9460/3	Oligodendroblastoma (C71)
M9470/3	Medulloblastoma NOS (C71.6)
M9471/3	Desmoplastic medulloblastoma (C71.6)
M9472/3	Medullomyoblastoma (C71.6)
M9473/3	Primitive neuroectodermal tumour (C71)
M9480/3	Cerebellar sarcoma NOS (C71.6)
M9481/3	Monstrocellular sarcoma (C71)
	,
M949-M952	Neuroepitheliomatous neoplasms
M9490/0	Ganglioneuroma
M9490/3	Ganglioneuroblastoma
M9491/0	Ganglioneuromatosis
M9500/3	Neuroblastoma NOS
M9501/3	Medulloepithelioma NOS
M9502/3	Teratoid medulloepithelioma
M9503/3	Neuroepithelioma NOS
M9504/3	Spongioneuroblastoma
M9505/1	Ganglioglioma
M9506/0	Neurocytoma
M9507/0	Pacinian tumour
M9510/3	Retinoblastoma NOS (C69.2)
M9511/3	Retinoblastoma, differentiated (C69.2)
M9512/3	Retinoblastoma, undifferentiated (C69.2)
M9520/3	Olfactory neurogenic tumour
M9521/3	Esthesioneurocytoma (C30.0)
M9522/3	Esthesioneuroblastoma (C30.0)
M9523/3	Esthesioneuroepithelioma (C30.0)
M953	Meningiomas
M9530/0	Meningioma NOS (D32)
M9530/0	Meningiomatosis NOS (D42)
M9530/1	Meningioma, malignant (C70)
M9531/0	Meningotheliomatous meningioma (D32)
M9532/0	Fibrous meningioma (D32)
1 v1 7332/U	Fiorous meningionia (D32)

M9533/0	Psammomatous meningioma (D32)
M9534/0	Angiomatous meningioma (D32)
M9535/0	Haemangioblastic meningioma (D32)
M9536/0	Haemangiopericytic meningioma (D32)
M9537/0	Transitional meningioma (D32)
M9538/1	Papillary meningioma (D42)
M9539/3	Meningeal sarcomatosis (C70)
	, ,
M954-M957	Nerve sheath tumours
M9540/0	Neurofibroma NOS
M9540/1	Neurofibromatosis NOS (Q85.0)
M9540/3	Neurofibrosarcoma
M9541/0	Melanotic neurofibroma
M9550/0	Plexiform neurofibroma
M9560/0	Neurilemmoma NOS
M9560/1	Neurinomatosis
M9560/3	Neurilemmoma, malignant
M9561/3	Triton tumour, malignant
M9562/0	Neurothekeoma
M9570/0	Neuroma NOS
M958	Granular cell tumours and alveolar soft part sarcoma
M958 M9580/0	Granular cell tumours and alveolar soft part sarcoma Granular cell tumour NOS
M9580/0	Granular cell tumour NOS
M9580/0 M9580/3 M9581/3	Granular cell tumour NOS Granular cell tumour, malignant Alveolar soft part sarcoma
M9580/0 M9580/3	Granular cell tumour NOS Granular cell tumour, malignant
M9580/0 M9580/3 M9581/3 M959-M971	Granular cell tumour NOS Granular cell tumour, malignant Alveolar soft part sarcoma Hodgkin's and non-Hodgkin's lymphoma
M9580/0 M9580/3 M9581/3 M959-M971 <i>M959</i>	Granular cell tumour NOS Granular cell tumour, malignant Alveolar soft part sarcoma Hodgkin's and non-Hodgkin's lymphoma Malignant lymphomas NOS or diffuse
M9580/0 M9580/3 M9581/3 M959-M971 <i>M959</i> M9590/3	Granular cell tumour NOS Granular cell tumour, malignant Alveolar soft part sarcoma Hodgkin's and non-Hodgkin's lymphoma Malignant lymphomas NOS or diffuse Malignant lymphoma NOS (C84.5, C85.9)
M9580/0 M9580/3 M9581/3 M959-M971 <i>M959</i> M9590/3 M9591/3	Granular cell tumour NOS Granular cell tumour, malignant Alveolar soft part sarcoma Hodgkin's and non-Hodgkin's lymphoma Malignant lymphomas NOS or diffuse Malignant lymphoma NOS (C84.5, C85.9) Malignant lymphoma, non-Hodgkin's NOS (C85.9)
M9580/0 M9580/3 M9581/3 M959-M971 <i>M959</i> M9590/3 M9591/3 M9592/3	Granular cell tumour NOS Granular cell tumour, malignant Alveolar soft part sarcoma Hodgkin's and non-Hodgkin's lymphoma Malignant lymphomas NOS or diffuse Malignant lymphoma NOS (C84.5, C85.9) Malignant lymphoma, non-Hodgkin's NOS (C85.9) Lymphosarcoma NOS (C85.0)
M9580/0 M9580/3 M9581/3 M959-M971 M959 M9590/3 M9591/3 M9592/3 M9593/3	Granular cell tumour NOS Granular cell tumour, malignant Alveolar soft part sarcoma Hodgkin's and non-Hodgkin's lymphoma Malignant lymphomas NOS or diffuse Malignant lymphoma NOS (C84.5, C85.9) Malignant lymphoma, non-Hodgkin's NOS (C85.9) Lymphosarcoma NOS (C85.0) Reticulosarcoma NOS (C83.3, C83.9)
M9580/0 M9580/3 M9581/3 M959-M971 M959 M9590/3 M9591/3 M9592/3 M9593/3 M9594/3	Granular cell tumour NOS Granular cell tumour, malignant Alveolar soft part sarcoma Hodgkin's and non-Hodgkin's lymphoma Malignant lymphomas NOS or diffuse Malignant lymphoma NOS (C84.5, C85.9) Malignant lymphoma, non-Hodgkin's NOS (C85.9) Lymphosarcoma NOS (C85.0) Reticulosarcoma NOS (C83.3, C83.9) Microglioma (C85.7)
M9580/0 M9580/3 M9581/3 M959-M971 M959 M9590/3 M9591/3 M9592/3 M9593/3	Granular cell tumour NOS Granular cell tumour, malignant Alveolar soft part sarcoma Hodgkin's and non-Hodgkin's lymphoma Malignant lymphomas NOS or diffuse Malignant lymphoma NOS (C84.5, C85.9) Malignant lymphoma, non-Hodgkin's NOS (C85.9) Lymphosarcoma NOS (C85.0) Reticulosarcoma NOS (C83.3, C83.9)
M9580/0 M9580/3 M9581/3 M959-M971 M959 M9590/3 M9591/3 M9592/3 M9593/3 M9593/3 M9594/3 M9595/3	Granular cell tumour NOS Granular cell tumour, malignant Alveolar soft part sarcoma Hodgkin's and non-Hodgkin's lymphoma Malignant lymphomas NOS or diffuse Malignant lymphoma NOS (C84.5, C85.9) Malignant lymphoma, non-Hodgkin's NOS (C85.9) Lymphosarcoma NOS (C85.0) Reticulosarcoma NOS (C83.3, C83.9) Microglioma (C85.7) Malignant lymphoma, diffuse NOS (C83.9)
M9580/0 M9580/3 M9581/3 M959-M971 M959-M959/3 M9591/3 M9592/3 M9593/3 M9594/3 M9595/3 M965-M966	Granular cell tumour NOS Granular cell tumour, malignant Alveolar soft part sarcoma Hodgkin's and non-Hodgkin's lymphoma Malignant lymphomas NOS or diffuse Malignant lymphoma NOS (C84.5, C85.9) Malignant lymphoma, non-Hodgkin's NOS (C85.9) Lymphosarcoma NOS (C85.0) Reticulosarcoma NOS (C83.3, C83.9) Microglioma (C85.7) Malignant lymphoma, diffuse NOS (C83.9) Hodgkin's disease
M9580/0 M9580/3 M9581/3 M959-M971 M959-M9590/3 M9591/3 M9592/3 M9592/3 M9594/3 M9594/3 M9595/3 M965-M966 M9650/3	Granular cell tumour NOS Granular cell tumour, malignant Alveolar soft part sarcoma Hodgkin's and non-Hodgkin's lymphoma Malignant lymphomas NOS or diffuse Malignant lymphoma NOS (C84.5, C85.9) Malignant lymphoma, non-Hodgkin's NOS (C85.9) Lymphosarcoma NOS (C85.0) Reticulosarcoma NOS (C83.3, C83.9) Microglioma (C85.7) Malignant lymphoma, diffuse NOS (C83.9) Hodgkin's disease Hodgkin's disease Hodgkin's disease NOS (C81.9)
M9580/0 M9580/3 M9581/3 M959-M971 M959-M959/3 M9591/3 M9592/3 M9593/3 M9594/3 M9595/3 M965-M966	Granular cell tumour NOS Granular cell tumour, malignant Alveolar soft part sarcoma Hodgkin's and non-Hodgkin's lymphoma Malignant lymphomas NOS or diffuse Malignant lymphoma NOS (C84.5, C85.9) Malignant lymphoma, non-Hodgkin's NOS (C85.9) Lymphosarcoma NOS (C85.0) Reticulosarcoma NOS (C83.3, C83.9) Microglioma (C85.7) Malignant lymphoma, diffuse NOS (C83.9) Hodgkin's disease

M9654/3	Hodgkin's disease, lymphocytic depletion, diffuse fibrosis (C81.3)
M9655/3	Hodgkin's disease, lymphocytic depletion, reticular (C81.3)
M9657/3	Hodgkin's disease, lymphocytic predominance NOS (C81.0)
M9658/3	Hodgkin's disease, lymphocytic predominance, diffuse (C81.0)
M9659/3	Hodgkin's disease, lymphocytic predominance, nodular (C81.0)
M9660/3	Hodgkin's paragranuloma NOS (C81.7)
M9661/3	Hodgkin's granuloma (C81.7)
M9662/3	Hodgkin's sarcoma (C81.7)
M9663/3	Hodgkin's disease, nodular sclerosis NOS (C81.1)
M9664/3	Hodgkin's disease, nodular sclerosis, cellular phase (C81.1)
M9665/3	Hodgkin's disease, nodular sclerosis, lymphocytic predominance (C81.1)
M9666/3	Hodgkin's disease, nodular sclerosis, mixed cellularity (C81.1)
M9667/3	Hodgkin's disease, nodular sclerosis, lymphocytic depletion (C81.1)
M967-M968	Malignant lymphoma, diffuse or NOS, specified type
M9670/3	Malignant lymphoma, small lymphocytic NOS (C83.0)
M9671/3	Malignant lymphoma, lymphoplasmacytic (C83.8)
M9672/3	Malignant lymphoma, small cleaved cell, diffuse (C83.1)
M9673/3	Malignant lymphoma, lymphocytic, intermediate differentiation, diffuse (C83.8)
M9674/3	Malignant lymphoma, centrocytic (C83.8)
M9675/3	Malignant lymphoma, mixed small and large cell, diffuse (C83.2)
M9676/3	Malignant lymphoma, centroblastic-centrocytic, diffuse (C83.8)
M9677/3	Malignant lymphomatous polyposis (C83.8)
M9680/3	Malignant lymphoma, large cell, diffuse NOS (C83.3)
M9681/3	Malignant lymphoma, large cell, cleaved, diffuse (C83.3)
M9682/3	Malignant lymphoma, large cell, noncleaved, diffuse (C83.3)
M9683/3	Malignant lymphoma, centroblastic, diffuse (C83.8)
M9684/3	Malignant lymphoma, immunoblastic NOS (C83.4)
M9685/3	Malignant lymphoma, lymphoblastic (C83.5)
M9686/3	Malignant lymphoma, small cell, noncleaved, diffuse (C83.0, C83.6)
M9687/3	Burkitt's lymphoma NOS (C83.7)
M969	Malignant lymphoma, follicular or nodular, with or without diffuse areas
M9690/3	Malignant lymphoma, follicular NOS (C82.9)
M9691/3	Malignant lymphoma, mixed small cleaved and large cell, follicular (C82.1)
M9692/3	Malignant lymphoma, centroblastic-centrocytic, follicular (C82.7)
M9693/3	Malignant lymphoma, lymphocytic, well differentiated, nodular (C82.7)
M9694/3	Malignant lymphoma, lymphocytic, intermediate differentiation, nodular (C82.7)
M9695/3	Malignant lymphoma, small cleaved cell, follicular (C82.0)

M9696/3	Malignant lymphoma, lymphocytic, poorly differentiated, nodular (C82.7)
M9697/3	Malignant lymphoma, centroblastic, follicular (C82.7)
M9698/3	Malignant lymphoma, large cell, follicular NOS (C82.2)
M970	Specified cutaneous and peripheral T-cell lymphomas
M9700/3	Mycosis fungoides (C84.0)
M9701/3	Sézary's disease (C84.1)
M9702/3	Peripheral T-cell lymphoma NOS (C84.4)
M9703/3	T-zone lymphoma (C84.2)
M9704/3	Lymphoepithelioid lymphoma (C84.3)
M9705/3	Peripheral T-cell lymphoma, AILD (angioimmunoblastic lymphadenopathy with
	dysproteinaemia) (C84.4)
M9706/3	Peripheral T-cell lymphoma, pleomorphic small cell (C84.4)
M9707/3	Peripheral T-cell lymphoma, pleomorphic medium and large cell (C84.4)
M9709/3	Cutaneous lymphoma (C84.5)
M971	Other specified non-Hodgkin's lymphomas
M9711/3	Monocytoid B-cell lymphoma (C85.7)
M9712/3	Angioendotheliomatosis (C85.7)
M9713/3	Angiocentric T-cell lymphoma (C85.7)
M9714/3	Large cell (Ki-1+) lymphoma (C85.7)
M972	Other lymphoreticular neoplasms
M972 M9720/3	Other lymphoreticular neoplasms Malignant histiocytosis (C96.1)
M972 M9720/3 M9722/3	Other lymphoreticular neoplasms Malignant histiocytosis (C96.1) Letterer-Siwe disease (C96.0)
M972 M9720/3	Other lymphoreticular neoplasms Malignant histiocytosis (C96.1)
M972 M9720/3 M9722/3	Other lymphoreticular neoplasms Malignant histiocytosis (C96.1) Letterer-Siwe disease (C96.0)
M972 M9720/3 M9722/3 M9723/3	Other lymphoreticular neoplasms Malignant histiocytosis (C96.1) Letterer-Siwe disease (C96.0) True histiocytic lymphoma (C96.3)
M972 M9720/3 M9722/3 M9723/3	Other lymphoreticular neoplasms Malignant histiocytosis (C96.1) Letterer-Siwe disease (C96.0) True histiocytic lymphoma (C96.3) Plasma cell tumours
M972 M9720/3 M9722/3 M9723/3 M9733/3 M9731/3 M9732/3	Other lymphoreticular neoplasms Malignant histiocytosis (C96.1) Letterer-Siwe disease (C96.0) True histiocytic lymphoma (C96.3) Plasma cell tumours Plasmacytoma NOS (C90.2) Multiple myeloma (C90.0)
M972 M9720/3 M9722/3 M9723/3 M9731/3 M9731/3 M9732/3	Other lymphoreticular neoplasms Malignant histiocytosis (C96.1) Letterer-Siwe disease (C96.0) True histiocytic lymphoma (C96.3) Plasma cell tumours Plasmacytoma NOS (C90.2) Multiple myeloma (C90.0) Mast cell tumours
M972 M9720/3 M9722/3 M9723/3 M9733/3 M9731/3 M9732/3 M974 M9740/1	Other lymphoreticular neoplasms Malignant histiocytosis (C96.1) Letterer-Siwe disease (C96.0) True histiocytic lymphoma (C96.3) Plasma cell tumours Plasmacytoma NOS (C90.2) Multiple myeloma (C90.0) Mast cell tumours Mastocytoma NOS (D47.0)
M972 M9720/3 M9722/3 M9723/3 M9733/3 M9731/3 M9732/3 M9740/1 M9740/1	Other lymphoreticular neoplasms Malignant histiocytosis (C96.1) Letterer-Siwe disease (C96.0) True histiocytic lymphoma (C96.3) Plasma cell tumours Plasmacytoma NOS (C90.2) Multiple myeloma (C90.0) Mast cell tumours Mastocytoma NOS (D47.0) Mast cell sarcoma (C96.2)
M972 M9720/3 M9722/3 M9723/3 M9733/3 M9731/3 M9732/3 M974 M9740/1	Other lymphoreticular neoplasms Malignant histiocytosis (C96.1) Letterer-Siwe disease (C96.0) True histiocytic lymphoma (C96.3) Plasma cell tumours Plasmacytoma NOS (C90.2) Multiple myeloma (C90.0) Mast cell tumours Mastocytoma NOS (D47.0)
M972 M9720/3 M9722/3 M9723/3 M9733/3 M9731/3 M9732/3 M9740/1 M9740/1	Other lymphoreticular neoplasms Malignant histiocytosis (C96.1) Letterer-Siwe disease (C96.0) True histiocytic lymphoma (C96.3) Plasma cell tumours Plasmacytoma NOS (C90.2) Multiple myeloma (C90.0) Mast cell tumours Mastocytoma NOS (D47.0) Mast cell sarcoma (C96.2)
M972 M9720/3 M9722/3 M9723/3 M9733/3 M9731/3 M9732/3 M9740/1 M9740/1 M9740/3 M9741/3	Other lymphoreticular neoplasms Malignant histiocytosis (C96.1) Letterer-Siwe disease (C96.0) True histiocytic lymphoma (C96.3) Plasma cell tumours Plasmacytoma NOS (C90.2) Multiple myeloma (C90.0) Mast cell tumours Mastocytoma NOS (D47.0) Mast cell sarcoma (C96.2) Malignant mastocytosis (C96.2)
M972 M9720/3 M9722/3 M9723/3 M9733/3 M9731/3 M9732/3 M9740/1 M9740/1 M9740/3 M9741/3	Other lymphoreticular neoplasms Malignant histiocytosis (C96.1) Letterer-Siwe disease (C96.0) True histiocytic lymphoma (C96.3) Plasma cell tumours Plasmacytoma NOS (C90.2) Multiple myeloma (C90.0) Mast cell tumours Mastocytoma NOS (D47.0) Mast cell sarcoma (C96.2) Malignant mastocytosis (C96.2) Immunoproliferative diseases
M972 M9720/3 M9722/3 M9723/3 M9733/3 M9731/3 M9732/3 M9740/1 M9740/1 M9740/3 M9741/3	Other lymphoreticular neoplasms Malignant histiocytosis (C96.1) Letterer-Siwe disease (C96.0) True histiocytic lymphoma (C96.3) Plasma cell tumours Plasmacytoma NOS (C90.2) Multiple myeloma (C90.0) Mast cell tumours Mastocytoma NOS (D47.0) Mast cell sarcoma (C96.2) Malignant mastocytosis (C96.2) Immunoproliferative diseases Immunoproliferative disease NOS (C88.9)

M9763/3	Gamma heavy chain disease (C88.2)
M9764/3	Immunoproliferative small intestinal disease (C88.3)
M9765/1	Monoclonal gammopathy (D47.2)
M9766/1	Angiocentric immunoproliferative lesion (D47.7)
M9767/1	Angioimmunoblastic lymphadenopathy (D47.7)
M9768/1	T-gamma lymphoproliferative disease (D47.7)
M980-M994	Leukaemias
M980	Leukaemias NOS
M9800/3	Leukaemia NOS (C95.9)
M9801/3	Acute leukaemia NOS (C95.0)
M9802/3	Subacute leukaemia NOS (C95.2)
M9803/3	Chronic leukaemia NOS (C95.1)
M9804/3	Aleukaemic leukaemia NOS (C95.7)
M982	Lymphoid leukaemias
M9820/3	Lymphoid leukaemia NOS (C91.9)
M9821/3	Acute lymphoblastic leukaemia NOS (C91.0)
M9822/3	Subacute lymphoid leukaemia (C91.2)
M9823/3	Chronic lymphocytic leukaemia (C91.1)
M9824/3	Aleukaemic lymphoid leukaemia (C91.7)
M9825/3	Prolymphocytic leukaemia (C91.3)
M9826/3	Burkitt's cell leukaemia (C91.7)
M9827/3	Adult T-cell leukaemia/lymphoma (C91.5)
M983	Plasma cell leukaemia
M9830/3	Plasma cell leukaemia (C90.1)
M984	Erythroleukaemias
M9840/3	Erythroleukaemia (C94.0)
M9841/3	Acute erythraemia (C94.0)
M9842/3	Chronic erythraemia (C94.1)
M985	Lymphosarcoma cell leukaemia
M9850/3	Lymphosarcoma cell leukaemia (C94.7)
M986	Myeloid (granulocytic) leukaemias
M9860/3	Myeloid leukaemia NOS (C92.9)
M9861/3	Acute myeloid leukaemia (C92.0)
	• • • • • • • • • • • • • • • • • • • •

M9862/3 M9863/3 M9864/3 M9866/3 M9867/3 M9868/3	Subacute myeloid leukaemia (C92.2) Chronic myeloid leukaemia (C92.1) Aleukaemic myeloid leukaemia (C92.7) Acute promyelocytic leukaemia (C92.4) Acute myelomonocytic leukaemia (C92.5) Chronic myelomonocytic leukaemia (C92.7)
M987	Basophilic leukaemia
M9870/3	Basophilic leukaemia (C92)
M988	Eosinophilic leukaemia
M9880/3	Eosinophilic leukaemia (C92)
M989	Monocytic leukaemias
M9890/3	Monocytic leukaemia NOS (C93.9)
M9891/3	Acute monocytic leukaemia (C93.0)
M9892/3	Subacute monocytic leukaemia (C93.2)
M9893/3	Chronic monocytic leukaemia (C93.1)
M9894/3	Aleukaemic monocytic leukaemia (C93.7)
M990-M994	Other leukaemias
M9900/3	Mast cell leukaemia (C94.3)
M9910/3	Acute megakaryoblastic leukaemia (C94.2)
M9930/3	Myeloid sarcoma (C92.3)
M9931/3	Acute panmyelosis (C94.4)
M9932/3	Acute myelofibrosis (C94.5)
M9940/3	Hairy cell leukaemia (C91.4)
M9941/3	Leukaemic reticuloendotheliosis (C91.4)
M995-M997	Miscellaneous myeloproliferative and lymphoproliferative disorders
M9950/1	Polycythaemia vera (D45)
M9960/1	Chronic myeloproliferative disease (D47.1)
M9961/1	Myelosclerosis with myeloid metaplasia (D47.1)
M9962/1	Idiopathic thrombocythaemia (D47.3)
M9970/1	Lymphoproliferative disease NOS (D47.9)
M998	Myelodysplastic syndrome
M9980/1	Refractory anaemia NOS (D46.4)
M9981/1	Refractory anaemia without sideroblasts (D46.0)

M9982/1	Refractory anaemia with sideroblasts (D46.1)
M9983/1	Refractory anaemia with excess of blasts (D46.2)
M9984/1	Refractory anaemia with excess of blasts with transformation (D46.3)
M9989/1	Myelodysplastic syndrome NOS (D46.9)