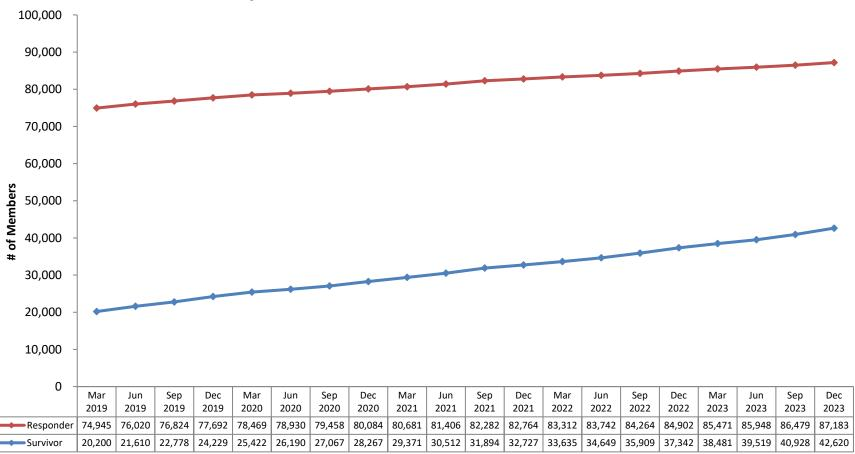
# World Trade Center Health Program Program at a Glance

As of December 31st, 2023

Below you will find general program information related to members enrolled and members certified for treatment of health conditions in the WTC Health Program.

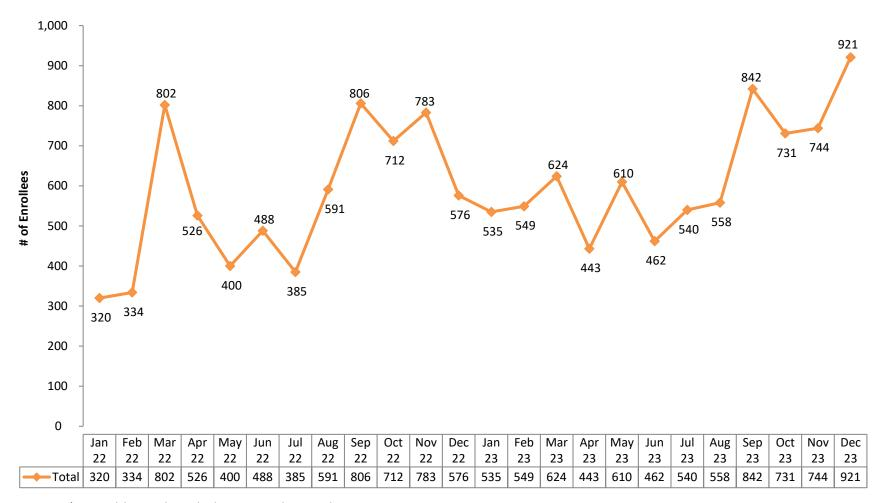
#### Overall Enrollment: Responders and Survivors\*



Note: The Program started on July 1, 2011, and at that time, 56,105 Responders were "grandfathered" from previous Federal activities. On September 29, 2011, 4,713 Survivors were likewise "grandfathered". The chart above depicts enrollment from the beginning of the Program, starting with "grandfathered" members and the cumulative addition of new members each quarter. The date labels correspond to the end of the quarter (i.e., September 2018 represents cumulative members through December 31st, 2018).

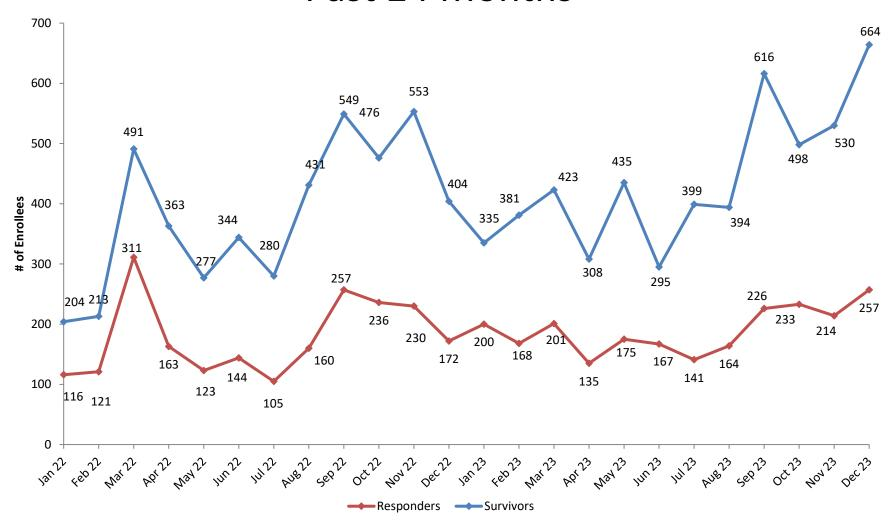
The Deceased Members table includes all causes of death, not just deaths from WTC-related conditions

### New Enrollees Past 24 Months\*

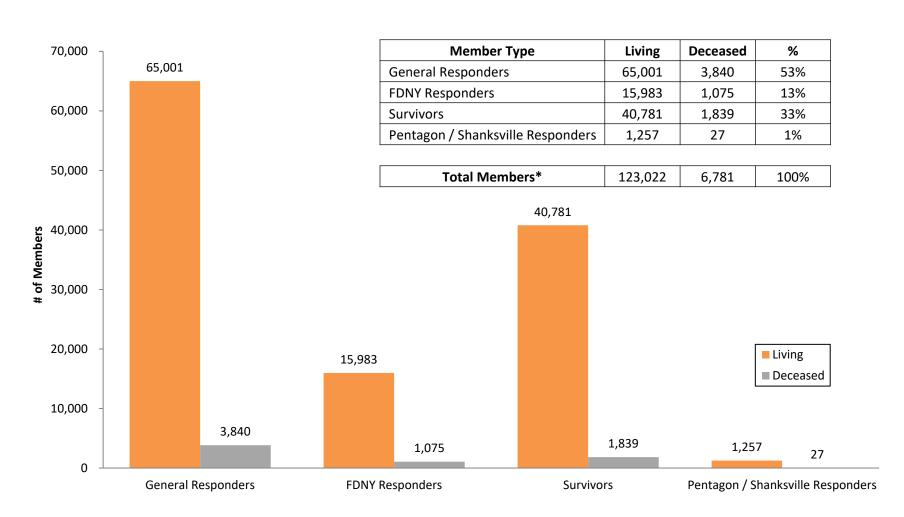


<sup>\*</sup> Monthly totals include Responders and Survivors.

### New Enrollees - Responders and Survivors Past 24 Months

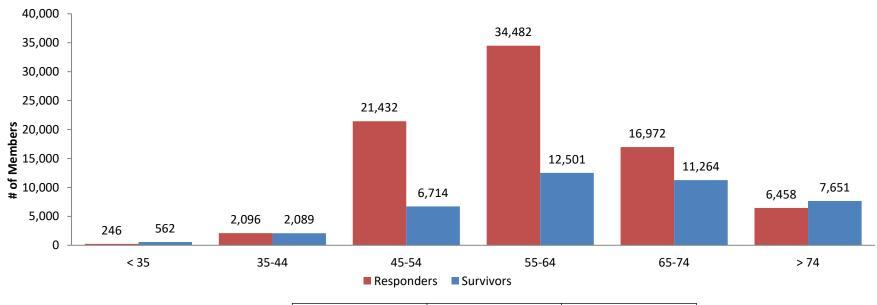


#### WTC Health Program Enrollment by Member Type\*



Note: Of the total members, 6,781 are deceased. This includes all causes of death, not just deaths from WTC-related conditions.

#### WTC Health Program Member Age Distribution\*

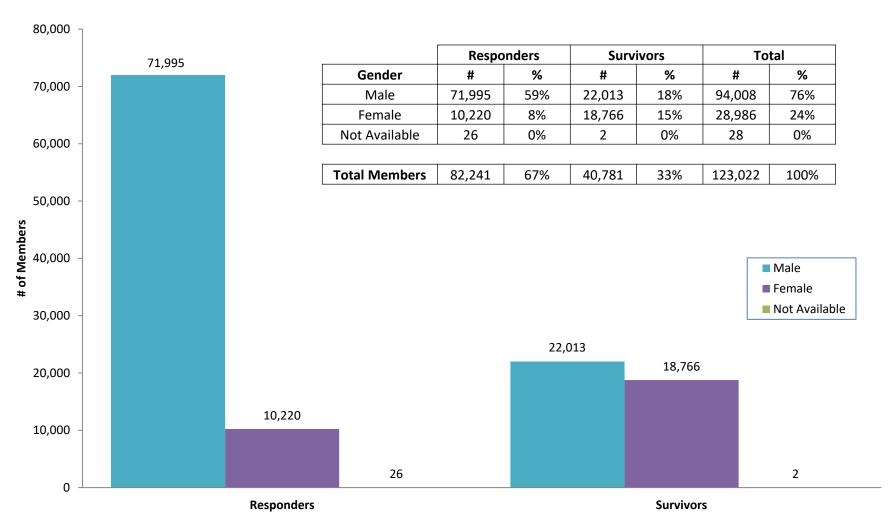


	Responders		Survivors		Total	
Age	#	%	#	%	#	%
< 35	246	0%	562	0%	808	1%
35-44	2,096	2%	2,089	2%	4,185	3%
45-54	21,432	17%	6,714	5%	28,146	23%
55-64	34,482	28%	12,501	10%	46,983	38%
65-74	16,972	14%	11,264	9%	28,236	23%
> 74	6,458	5%	7,651	6%	14,109	11%
N/A	555	0%	0	0%	555	0%

 Total Members
 82,241
 67%
 40,781
 33%
 123,022
 100%

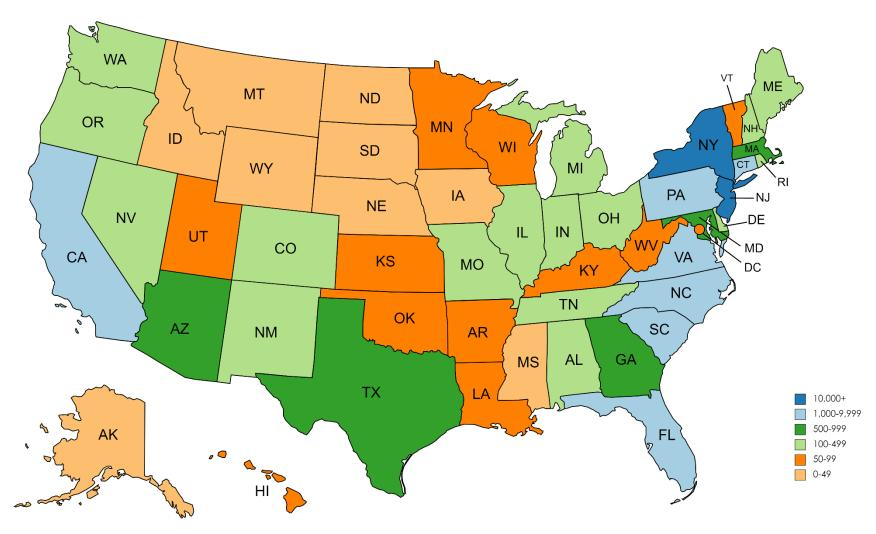
Note: These Data do not include the 4,942 deceased Responders or 1,839 deceased Survivors. This includes all causes of death, not just deaths from WTC-related conditions.

#### WTC Health Program Member Type by Gender\*



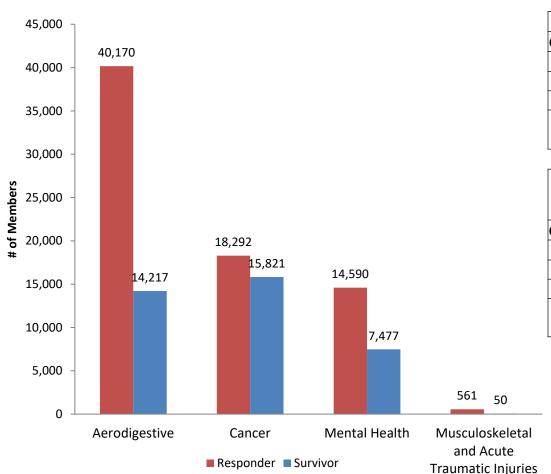
Note: These Data do not include the 5,708 deceased Males or 1,073 deceased Females. This includes all causes of death, not just deaths from WTC-related conditions.

#### WTC Health Program Enrollment by State\*



Note: Of the 123,022 living members enrolled in the Program, 31,788 living members are served through the Nationwide Provider Network.

## Members with Certifications by Zadroga Act Categories of Conditions\*

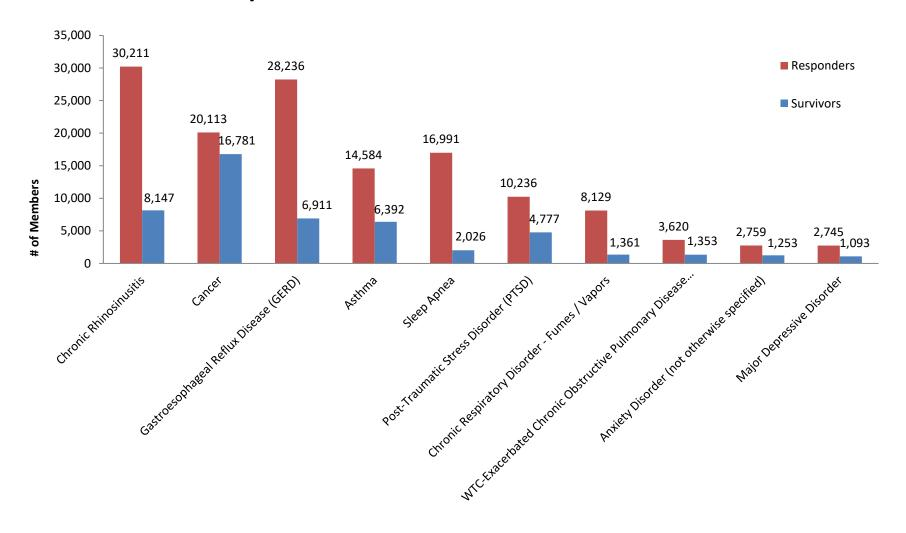


Living Members						
Certification Category	Responder	Survivor				
Aerodigestive	40,170	14,217				
Cancer	18,292	15,821				
Mental Health	14,590	7,477				
Musculoskeletal and Acute Traumatic Injuries	561	50				

Deceased Members (from all causes of death - not just 9/11 related)						
Certification Category Responder Survivor						
Aerodigestive	1,878	590				
Cancer	1,821	960				
Mental Health	794	236				
Musculoskeletal and Acute Traumatic Injuries	32	< 10				

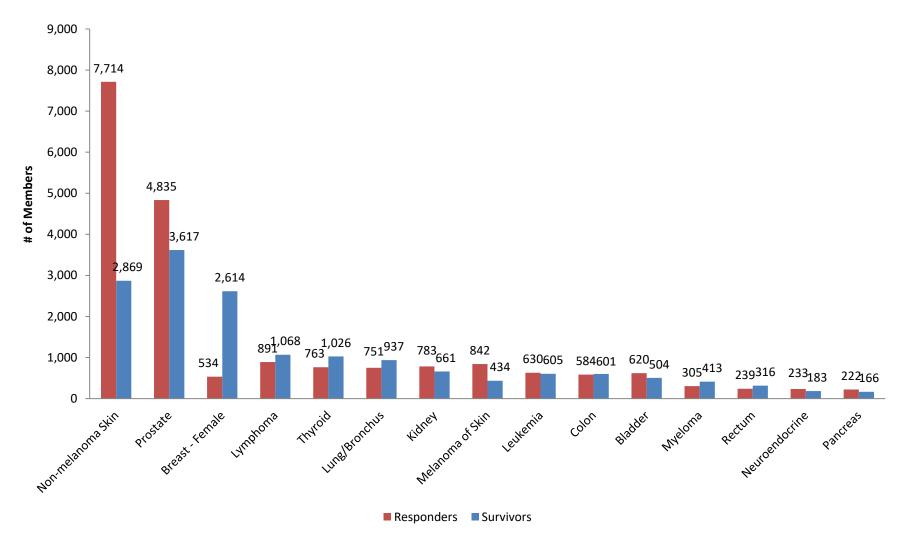
Note: Individual members may have certifications in more than one category. Data in the bar graph represents living members only. This includes all causes of death, not just deaths from WTC-related conditions.

#### Top 10 Certified Conditions\*



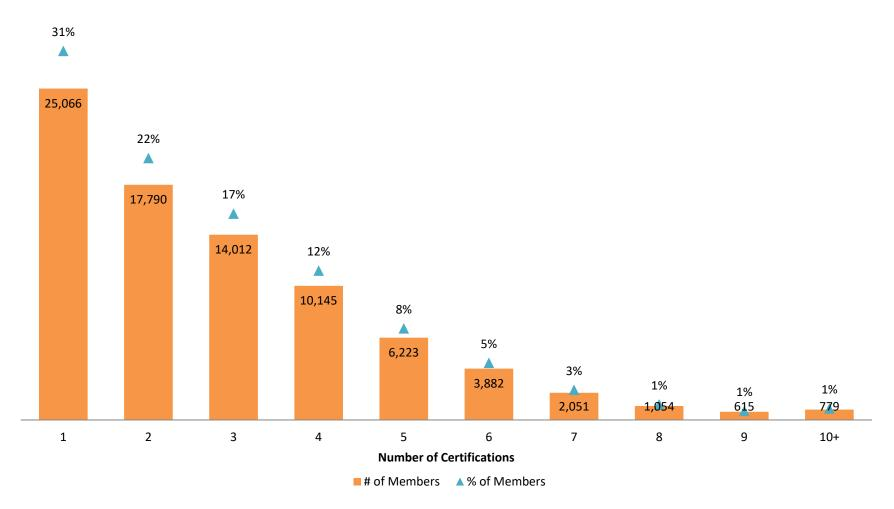
<sup>\*</sup>Individual members may have certifications in more than one category.

#### Top 15 Certified Cancers\*



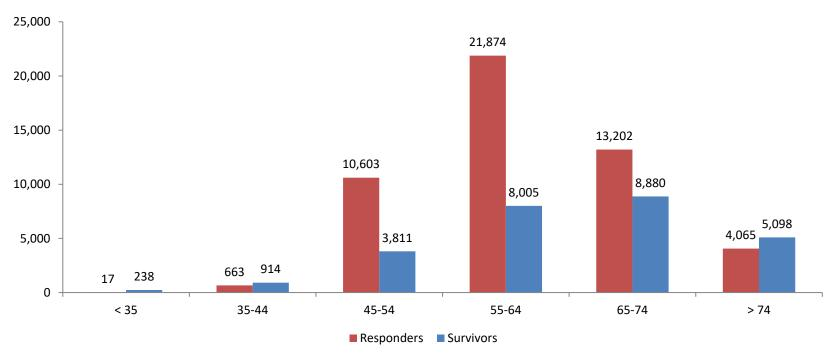
<sup>\*</sup>Individual members may have certifications in more than one category.

### Number of Members with the Specified Number of Certifications\*



<sup>\* 81,617</sup> members have one or more certifications, which is the sum of the numbers in the chart above

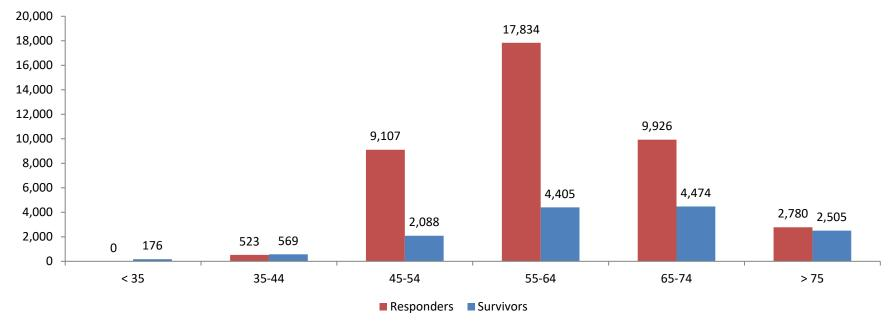
#### Members with Certifications Age Distribution\*



	Respo	sponders Surviv		ivors	То	tal
Age	#	%	#	%	#	%
< 35	17	0%	238	0%	255	0%
35-44	663	1%	914	1%	1,577	2%
45-54	10,603	14%	3,811	5%	14,414	19%
55-64	21,874	28%	8,005	10%	29,879	39%
65-74	13,202	17%	8,880	11%	22,082	29%
> 74	4,065	5%	5,098	7%	9,163	12%

<sup>\* 77,370</sup> members have at least one certification. These data do not include the 4,247 deceased members who had certifications. This includes all causes of death, not just deaths from WTC-related conditions.

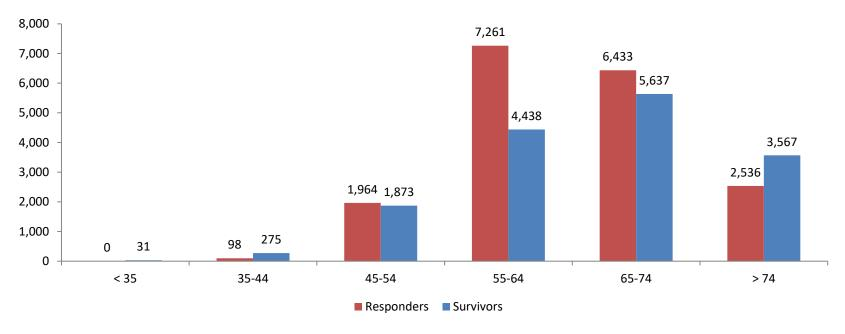
## Members with Aerodigestive Certifications Age Distribution\*



	Respo	nders	Survivors		Total	
Age	#	%	#	%	#	%
< 35	0	0%	176	0%	176	0%
35-44	523	1%	569	1%	1,092	2%
45-54	9,107	17%	2,088	4%	11,195	21%
55-64	17,834	33%	4,405	8%	22,239	41%
65-74	9,926	18%	4,474	8%	14,400	26%
> 75	2,780	5%	2,505	5%	5,285	10%

<sup>\* 54,387</sup> members have at least one Aerodigestive certification. These data do not include 2,468 deceased members who had Aerodigestive certifications. This includes all causes of death, not just deaths from WTC-related conditions.

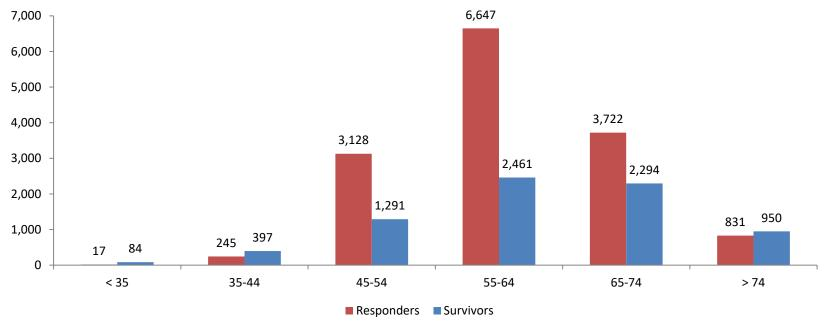
### Members with Cancer Certifications Age Distribution\*



	Respo	nders	Survivors		Total	
Age	#	%	#	%	#	%
< 35	0	0%	31	0%	31	0%
35-44	98	0%	275	1%	373	1%
45-54	1,964	6%	1,873	5%	3,837	11%
55-64	7,261	21%	4,438	13%	11,699	34%
65-74	6,433	19%	5,637	17%	12,070	35%
> 74	2,536	7%	3,567	10%	6,103	18%

<sup>\* 34,113</sup> members have at least one Cancer certification. These data do not include 2,781 deceased members who had Cancer certifications. This includes all causes of death, not just deaths from WTC-related conditions.

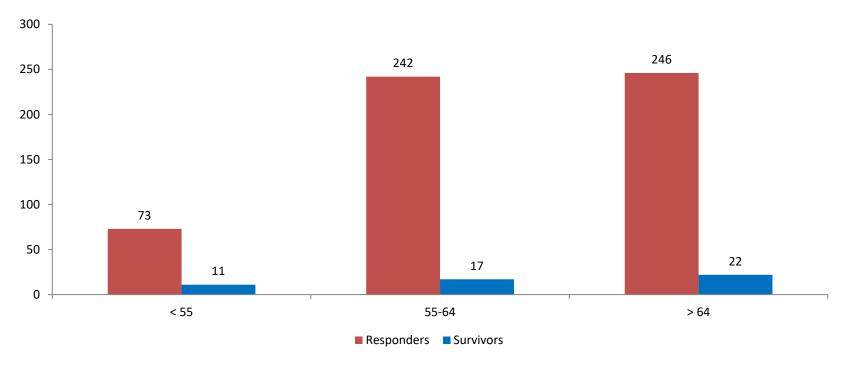
## Members with Mental Health Certifications Age Distribution\*



	Responders		Surv	Survivors		Total	
Age	#	%	#	%	#	%	
< 35	17	0%	84	0%	101	0%	
35-44	245	1%	397	2%	642	3%	
45-54	3,128	14%	1,291	6%	4,419	20%	
55-64	6,647	30%	2,461	11%	9,108	41%	
65-74	3,722	17%	2,294	10%	6,016	27%	
> 74	831	4%	950	4%	1,781	8%	

<sup>\* 22,067</sup> members have at least one Mental Health certification. These data do not include 1,030 deceased members who had Mental Health certifications. This includes all causes of death, not just deaths from WTC-related conditions.

### Members with Musculoskeletal and/or Acute Traumatic Injuries Certifications Age Distribution\*



	Respo	desponders Survivors		Responders Survivors Total		tal
Age	#	%	#	%	#	%
< 55	73	12%	11	2%	84	14%
55-64	242	40%	17	3%	259	42%
> 64	246	40%	22	4%	268	44%

<sup>\* 611</sup> members have at least one Musculoskeletal and/or Acute Traumatic Injuries certification. These data do not include deceased members who had Musculoskeletal and/or Acute Traumatic Injuries certifications. This includes all causes of death, not just deaths from WTC-related conditions.