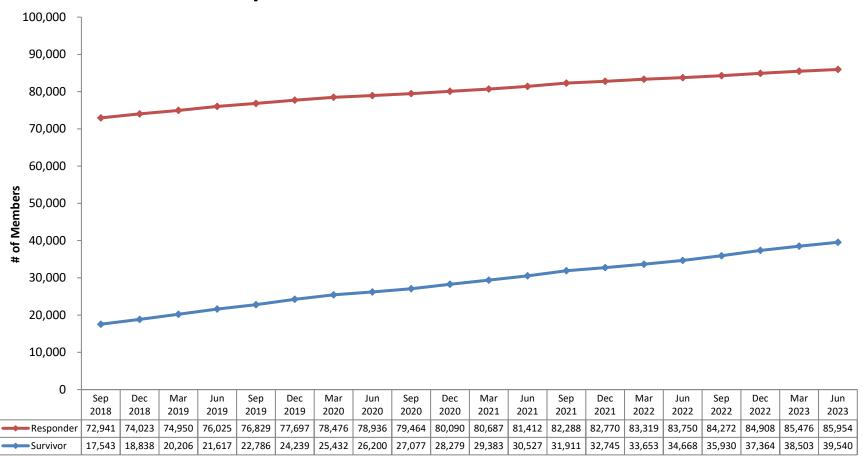
# World Trade Center Health Program Program at a Glance

As of June 30<sup>th</sup>, 2023

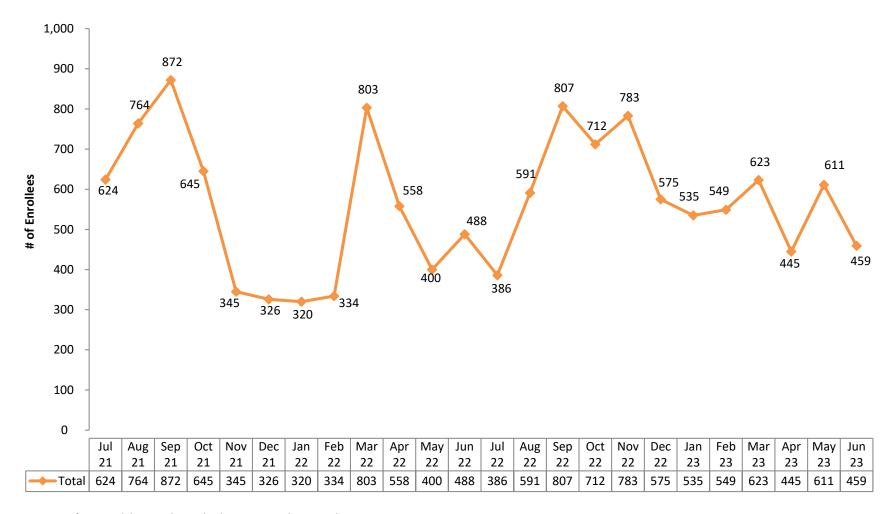
Below you will find general program information related to members enrolled and members certified for treatment of health conditions in the WTC Health Program.

#### Overall Enrollment: Responders and Survivors\*



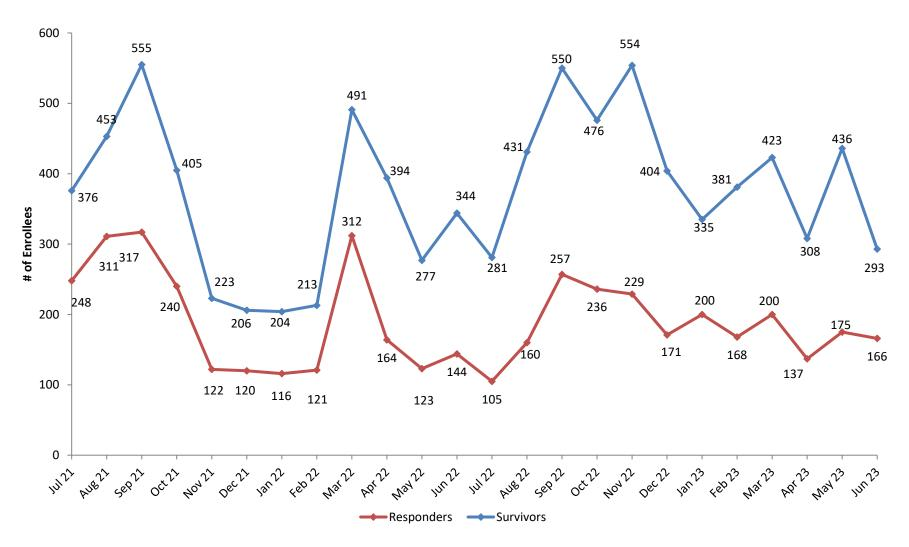
Note: The Program started on July 1, 2011, and at that time, 56,116 Responders were "grandfathered" from previous Federal activities. On September 29, 2011, 4,721 Survivors were likewise "grandfathered". The chart above depicts enrollment from the beginning of the Program, starting with "grandfathered" members and the cumulative addition of new members each quarter. The date labels correspond to the end of the quarter (i.e., September 2018 represents cumulative members through June 30th, 2018).

### New Enrollees Past 24 Months\*

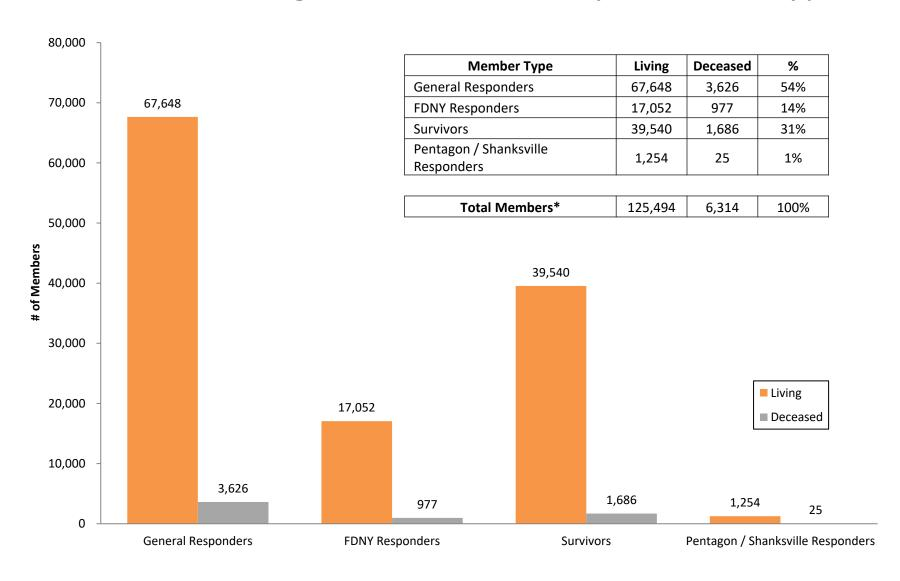


<sup>\*</sup> Monthly totals include Responders and Survivors.

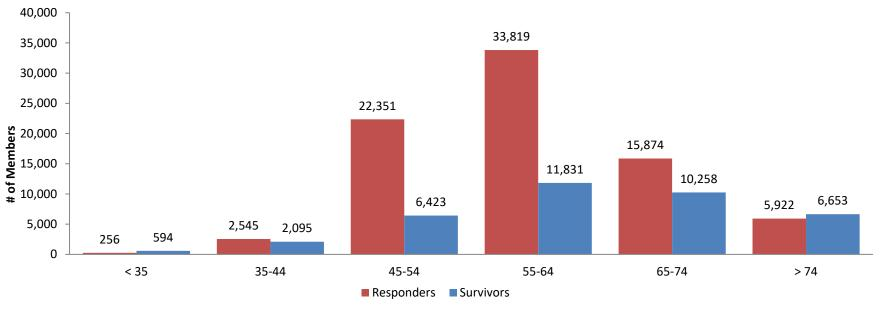
### New Enrollees - Responders and Survivors Past 24 Months



#### WTC Health Program Enrollment by Member Type\*



#### WTC Health Program Member Age Distribution\*

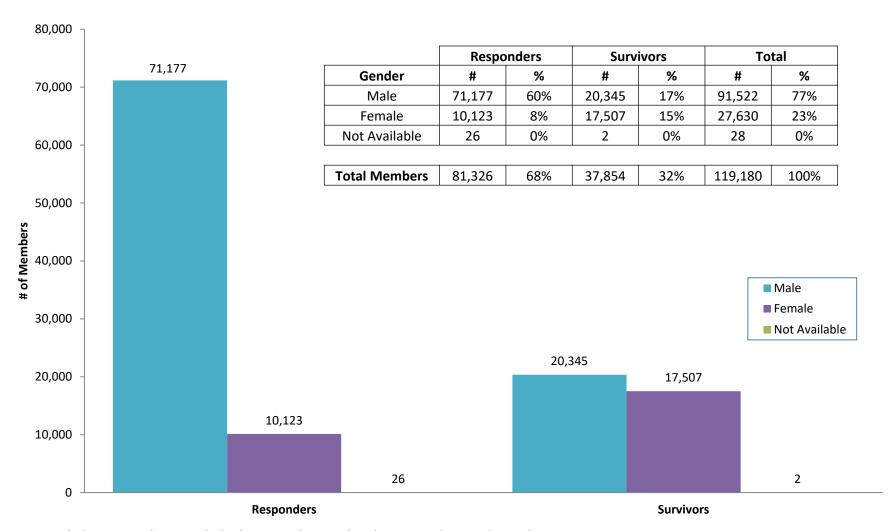


	Responders		Survivors		Total	
Age	#	%	#	%	#	%
< 35	256	0%	594	0%	850	1%
35-44	2,545	2%	2,095	2%	4,640	4%
45-54	22,351	19%	6,423	5%	28,774	24%
55-64	33,819	28%	11,831	10%	45,650	38%
65-74	15,874	13%	10,258	9%	26,132	22%
> 74	5,922	5%	6,653	6%	12,575	11%
N/A	559	0%	0	0%	559	0%

<b>Total Members</b>	81 326	68%	37,854	32%	119,180	100%
Total Mellibers	01,320	0070	37,634	32/0	113,100	10070

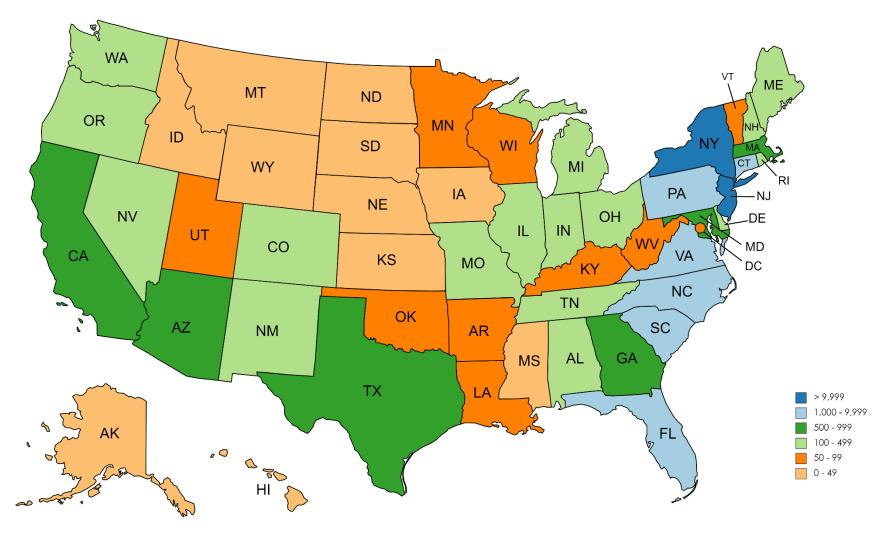
<sup>\*</sup> These Data do not include the 4,628 deceased Responders or 1,686 deceased Survivors

#### WTC Health Program Member Type by Gender\*



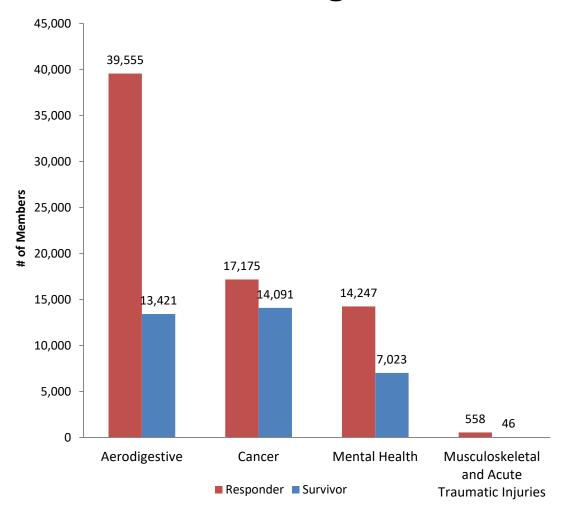
<sup>\*</sup> These Data do not include the 5,326 deceased Males or 988 deceased Females

#### WTC Health Program Enrollment by State\*



• Note: Of the 119,180 living members enrolled in the program, 29,780 living members are served through the Nationwide Provider Network.

## Members with Certifications by Zadroga Act Categories of Conditions\*



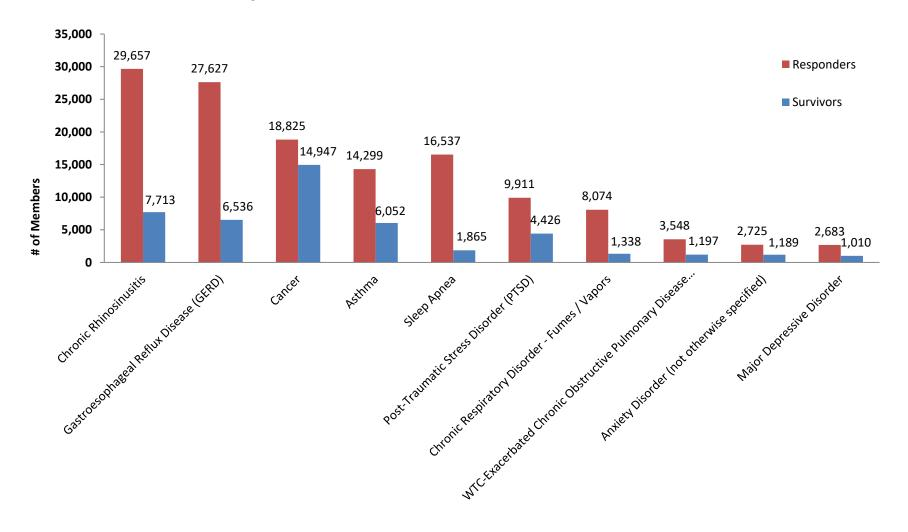
Living Members							
Certification Category	Responder	Survivor					
Aerodigestive	39,555	13,421					
Cancer	17,175	14,091					
Mental Health	14,247	7,023					
Musculoskeletal and Acute Traumatic Injuries	558	46					

Deceased Members							
Certification Category	Responder	Survivor					
Aerodigestive	1,726	540					
Cancer	1,650	856					
Mental Health	736	215					
Musculoskeletal and Acute Traumatic Injuries	30	0					

<sup>\*</sup> Individual members may have certifications in more than one category

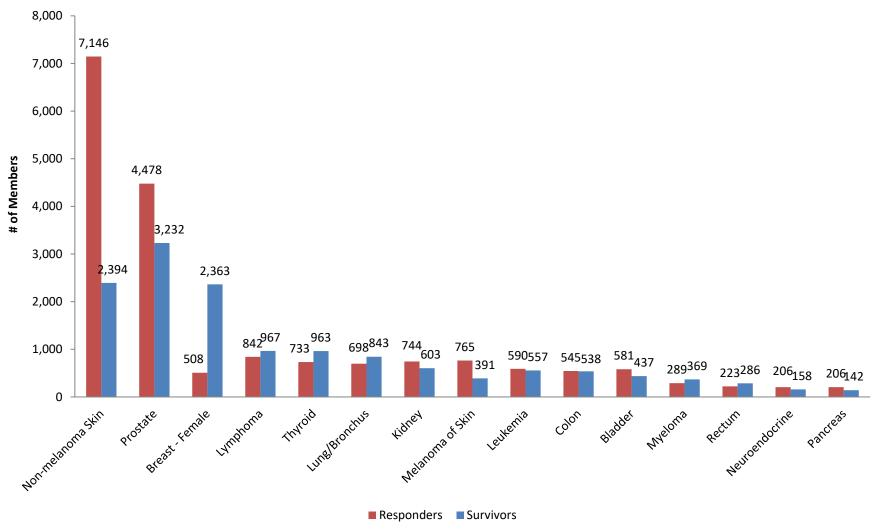
<sup>\*</sup> Data in the bar chart represent living members only

#### Top 10 Certified Conditions\*



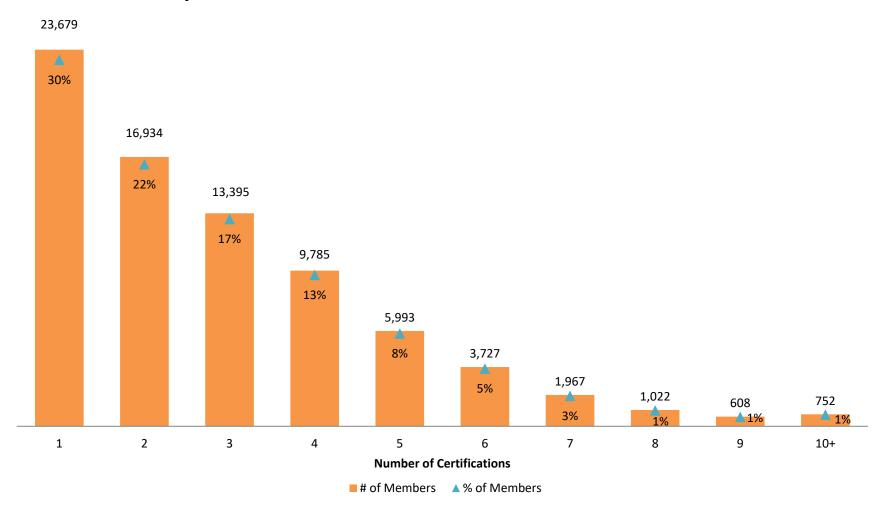
<sup>\*</sup>Individual members may have certifications in more than one category.

#### Top 15 Certified Cancers\*



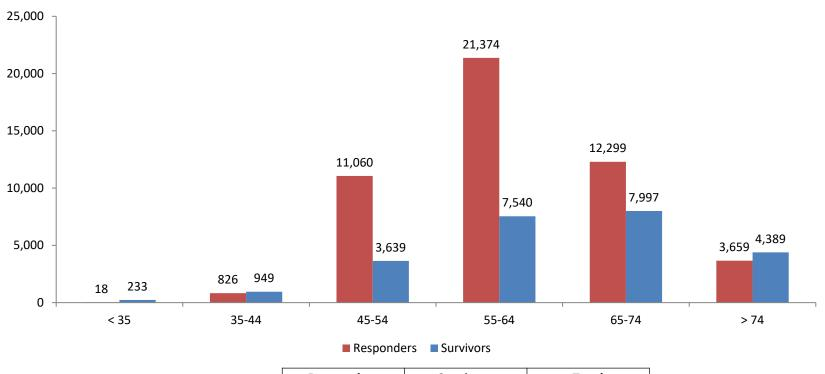
<sup>\*</sup>Individual members may have certifications in more than one category.

### Number of Members with the Specified Number of Certifications\*



<sup>\* 77,862</sup> members have one or more certifications, which is the sum of the numbers in the chart above

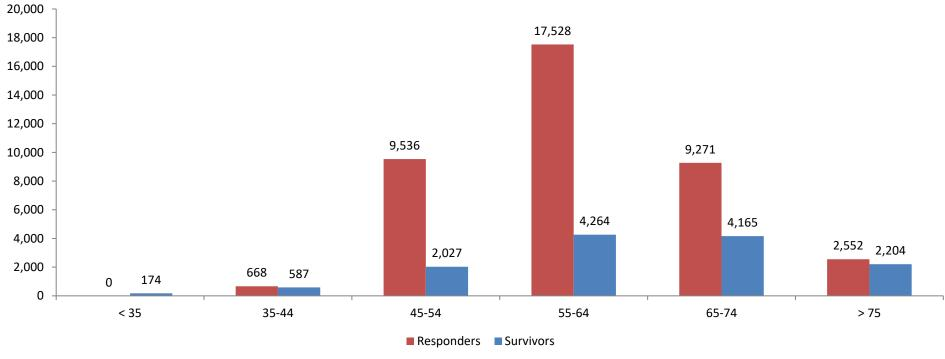
#### Members with Certifications Age Distribution\*



	Respo	nders	Survivors		Total	
Age	#	%	#	%	#	%
< 35	18	0%	233	0%	251	0%
35-44	826	1%	949	1%	1,775	2%
45-54	11,060	15%	3,639	5%	14,699	20%
55-64	21,374	29%	7,540	10%	28,914	39%
65-74	12,299	17%	7,997	11%	20,296	27%
> 74	3,659	5%	4,389	6%	8,048	11%

<sup>\* 73,983</sup> members have at least one certification. These data do not include the 3,879 deceased members who had certifications

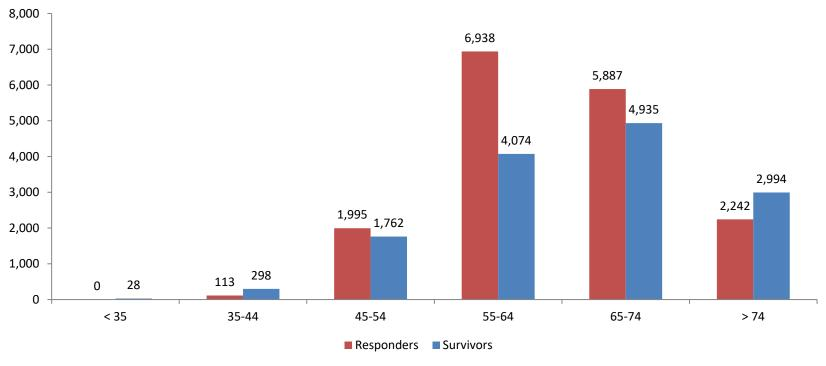
## Members with Aerodigestive Certifications Age Distribution\*



	Responders		Surv	Survivors		tal
Age	#	%	#	%	#	%
< 35	0	0%	174	0%	174	0%
35-44	668	1%	587	1%	1,255	2%
45-54	9,536	18%	2,027	4%	11,563	22%
55-64	17,528	33%	4,264	8%	21,792	41%
65-74	9,271	18%	4,165	8%	13,436	25%
> 75	2,552	5%	2,204	4%	4,756	9%

<sup>\* 52,976</sup> members have at least one Aerodigestive certification. These data do not include 2,266 deceased members who had Aerodigestive certifications.

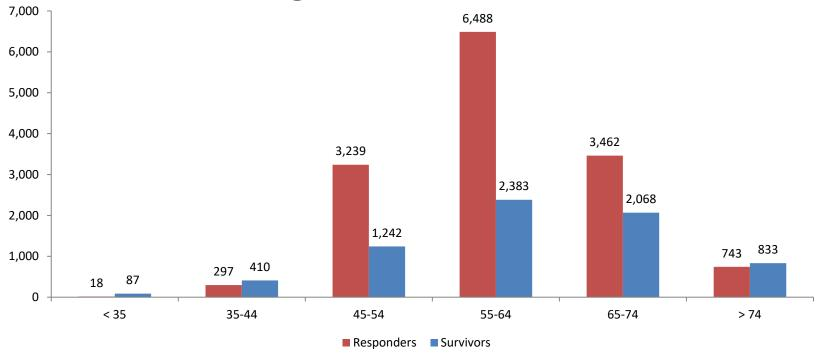
### Members with Cancer Certifications Age Distribution\*



	Responders		Survivors		Total	
Age	#	%	#	%	#	%
< 35	0	0%	28	0%	28	0%
35-44	113	0%	298	1%	411	1%
45-54	1,995	6%	1,762	6%	3,757	12%
55-64	6,938	22%	4,074	13%	11,012	35%
65-74	5,887	19%	4,935	16%	10,822	35%
> 74	2,242	7%	2,994	10%	5,236	17%

<sup>\* 31,266</sup> members have at least one Cancer certification. These data do not include 2,506 deceased members who had Cancer certifications.

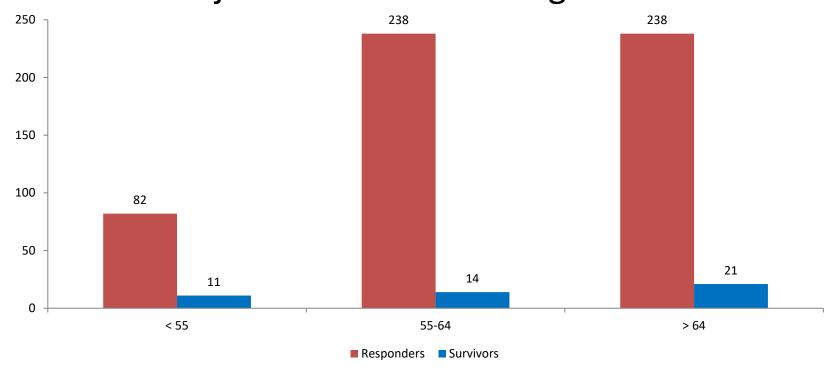
## Members with Mental Health Certifications Age Distribution\*



	Responders		oonders Survivors		Total	
Age	#	%	#	%	#	%
< 35	18	0%	87	0%	105	0%
35-44	297	1%	410	2%	707	3%
45-54	3,239	15%	1,242	6%	4,481	21%
55-64	6,488	31%	2,383	11%	8,871	42%
65-74	3,462	16%	2,068	10%	5,530	26%
> 74	743	3%	833	4%	1,576	7%

<sup>\* 21,270</sup> members have at least one Mental Health certification. These data do not include 951 deceased members who had Mental Health certifications.

### Members with Musculoskeletal and/or Acute Traumatic Injuries Certifications Age Distribution\*



	Responders		Survivors		Total	
Age	#	%	#	%	#	%
< 55	82	14%	11	2%	93	15%
55-64	238	39%	14	2%	252	42%
> 64	238	39%	21	3%	259	43%

<sup>\* 604</sup> members have at least one Musculoskeletal and/or Acute Traumatic Injuries certification. These data do not include 30 deceased members who had Musculoskeletal and/or Acute Traumatic Injuries certifications.