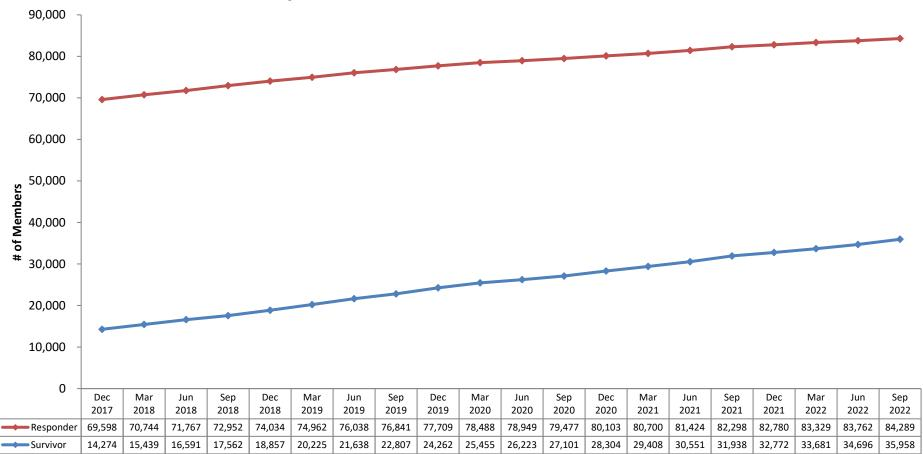
World Trade Center Health Program Program at a Glance

As of September 30th, 2022

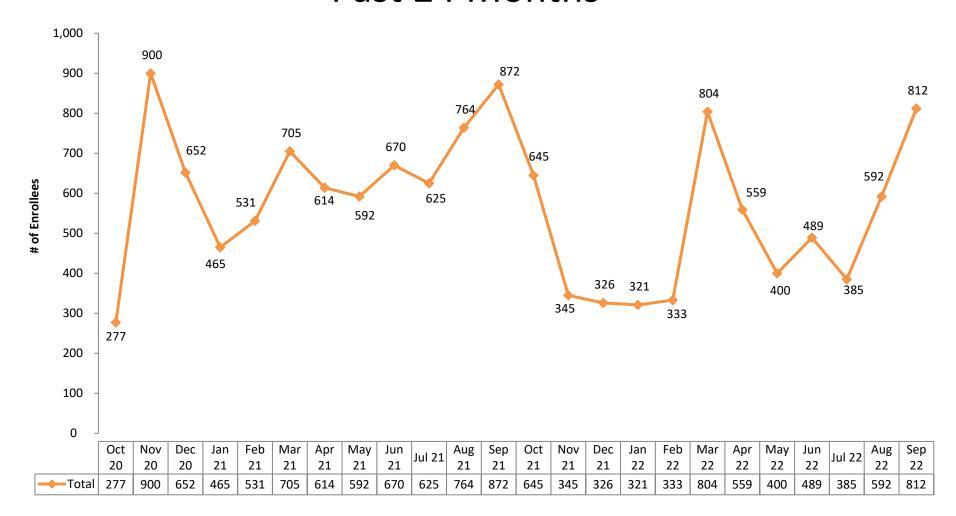
Below you will find general program information related to members enrolled and members certified for treatment of health conditions in the WTC Health Program.

Overall Enrollment: Responders and Survivors*



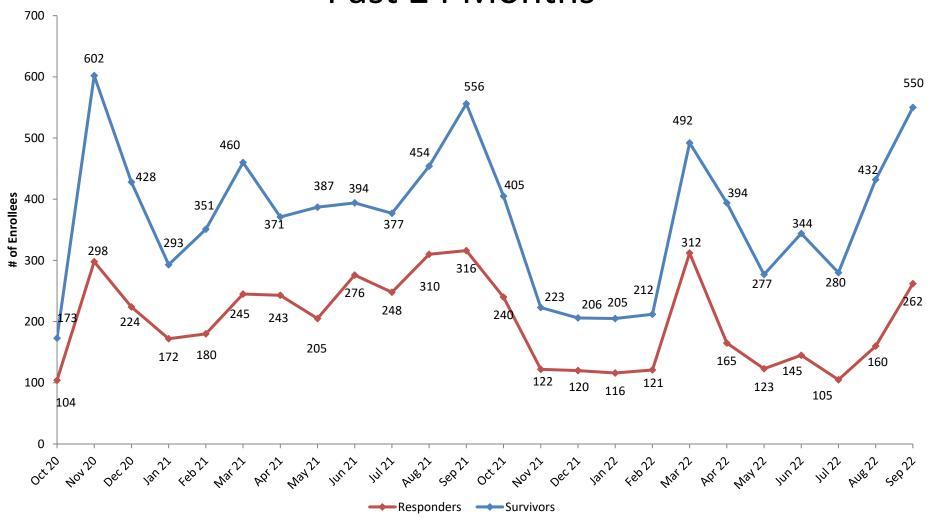
Note: The Program started on July 1, 2011, and at that time, 56,119 Responders were "grandfathered" from previous Federal activities. On September 29, 2011, 4,745 Survivors were likewise "grandfathered". The chart above depicts enrollment from the beginning of the Program, starting with "grandfathered" members and the cumulative addition of new members each quarter. The date labels correspond to the end of the quarter (i.e., September 2018 represents cumulative members through September 30th, 2018).

New Enrollees Past 24 Months*

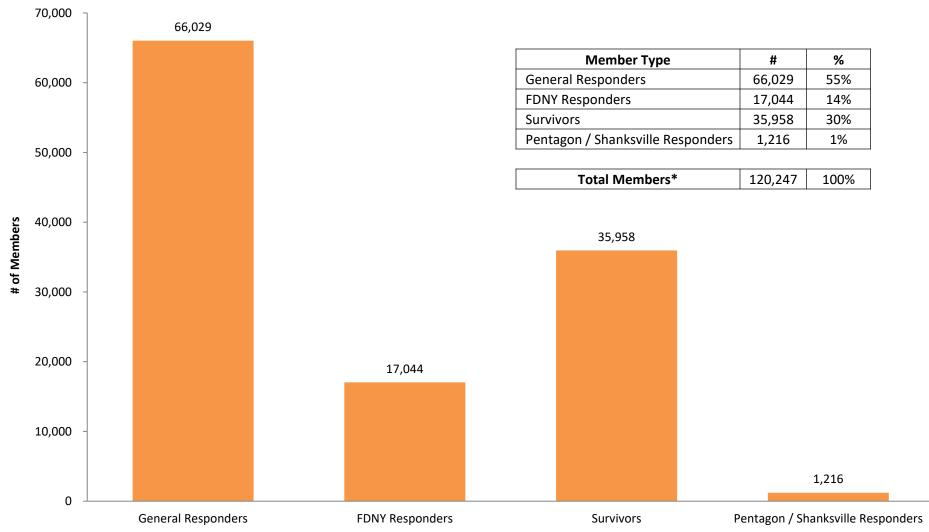


^{*} Monthly totals include Responders and Survivors.

New Enrollees - Responders and Survivors Past 24 Months

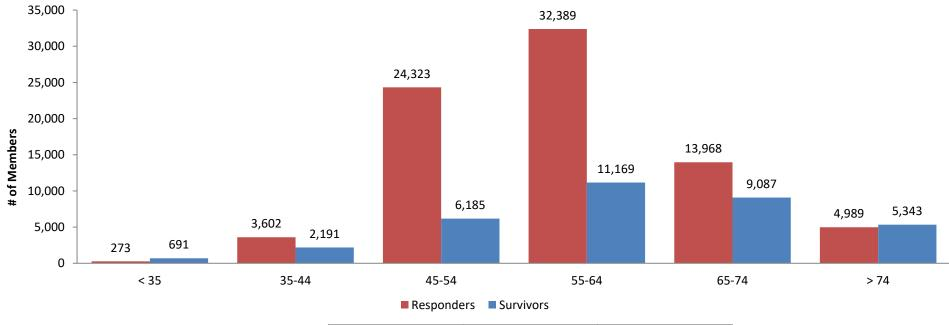


WTC Health Program Enrollment by Member Type*



^{*} Of the total members, 5,472 are deceased.

WTC Health Program Member Age Distribution*

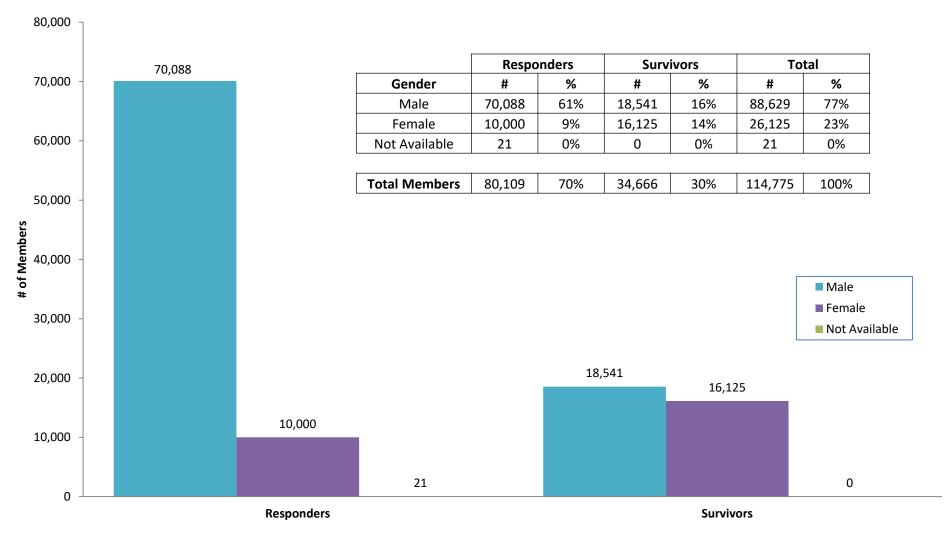


	Responders		Survivors		Total	
Age	#	%	#	%	#	%
< 35	273	0%	691	1%	964	1%
35-44	3,602	3%	2,191	2%	5,793	5%
45-54	24,323	21%	6,185	5%	30,508	27%
55-64	32,389	28%	11,169	10%	43,558	38%
65-74	13,968	12%	9,087	8%	23,055	20%
> 74	4,989	4%	5,343	5%	10,332	9%
N/A	565	0%	0	0%	565	0%

Total Members 80,1	9 70%	34,666 30%	114,775	100%
--------------------	-------	------------	---------	------

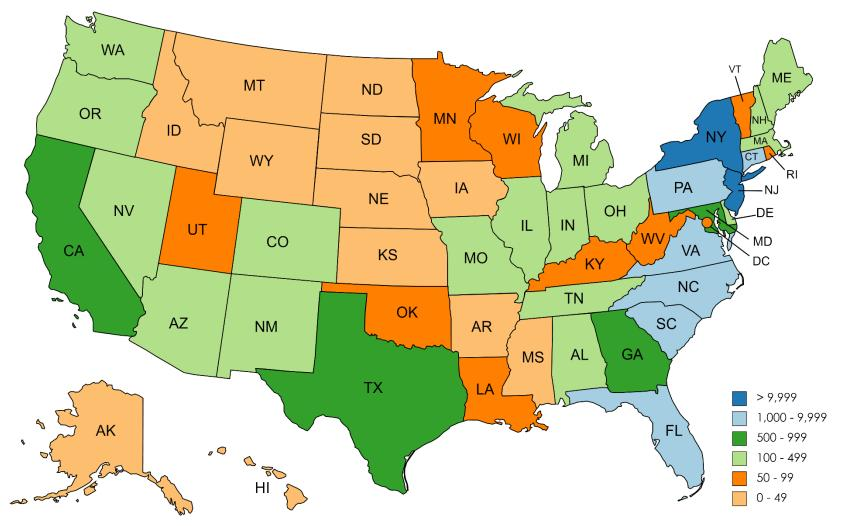
^{*} These Data do not include the 4,180 deceased Responders or 1,292 deceased Survivors

WTC Health Program Member Type by Gender*



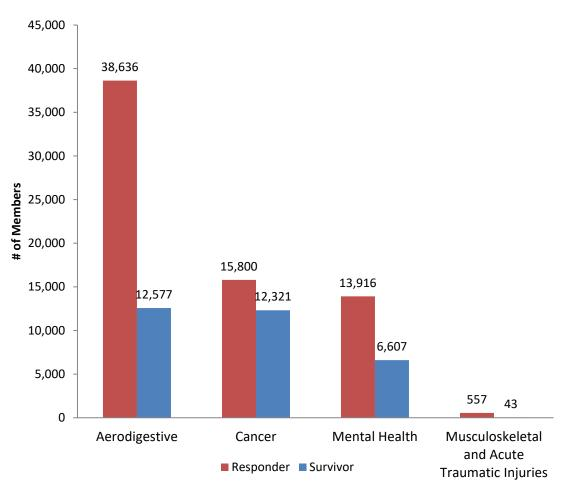
^{*} These Data do not include the 4,671 deceased Males or 801 deceased Females

WTC Health Program Enrollment by State*



• Note: Of the 114,775 living members enrolled in the program, 27,290 living members are served through the Nationwide Provider Network.

Members with Certifications by Zadroga Act Categories of Conditions*



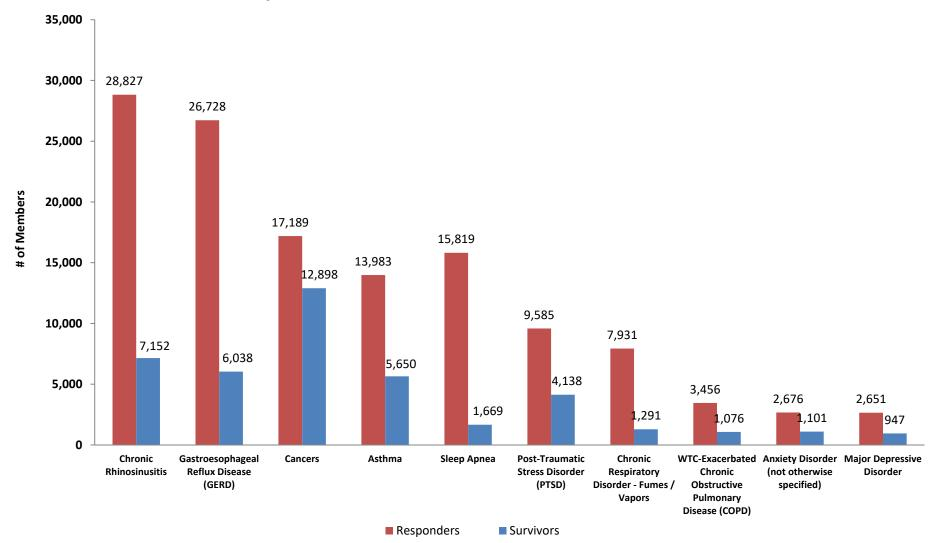
Living Members							
Certification Category Responder Survivo							
Aerodigestive	38,636	12,577					
Cancer	15,800	12,321					
Mental Health	13,916	6,607					
Musculoskeletal and Acute Traumatic Injuries	557	43					

Deceased Members							
Certification Category	Responder	Survivor					
Aerodigestive	1,525	397					
Cancer	1,389	577					
Mental Health	652	170					
Musculoskeletal and Acute	24	0					
Traumatic Injuries		J					

^{*} Individual members may have certifications in more than one category

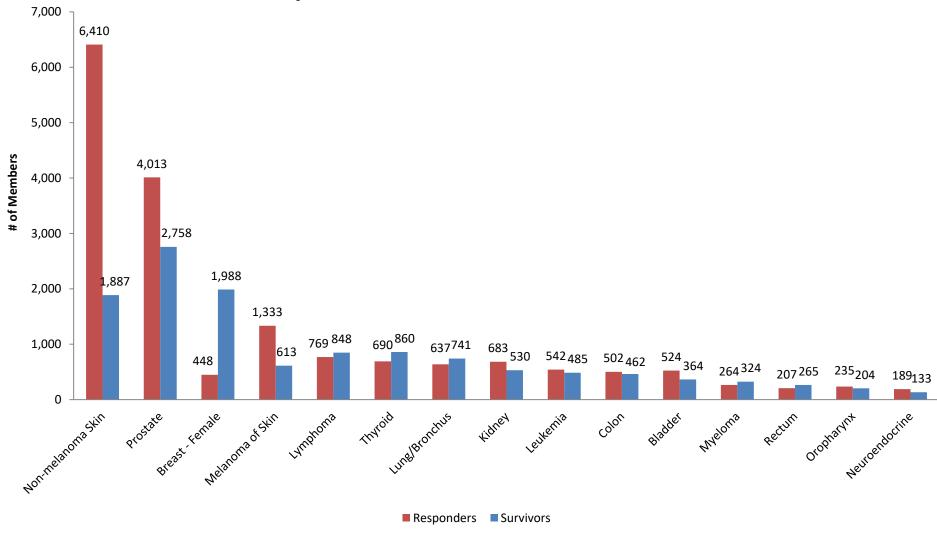
^{*} Data in the bar chart represent living members only

Top 10 Certified Conditions*



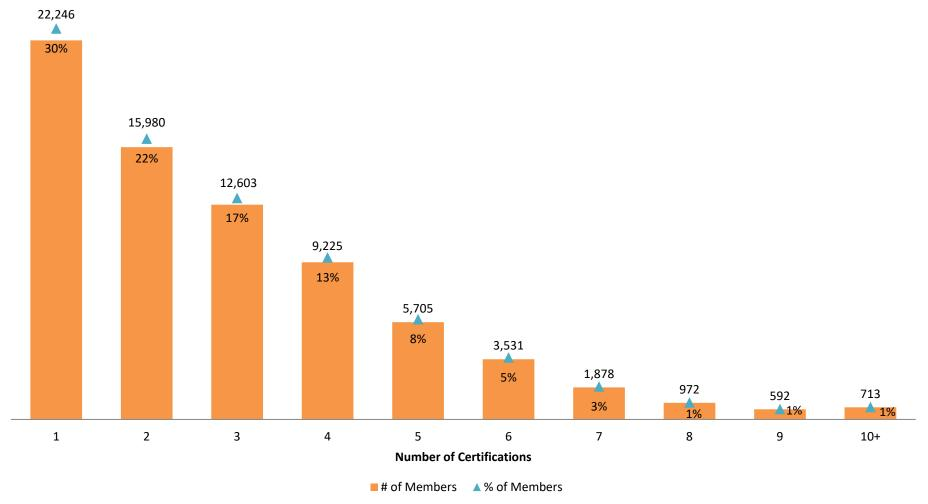
^{*}Individual members may have certifications in more than one category.

Top 15 Certified Cancers*



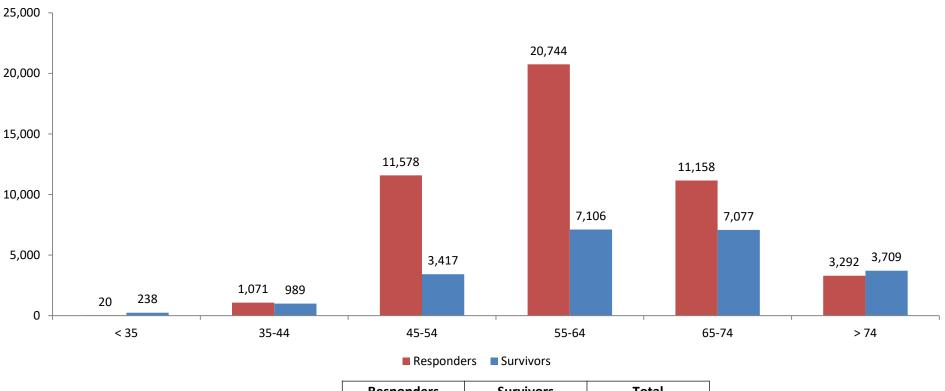
^{*}Individual members may have certifications in more than one category.

Number of Members with the Specified Number of Certifications*



^{* 73,445} members have one or more certifications, which is the sum of the numbers in the chart above

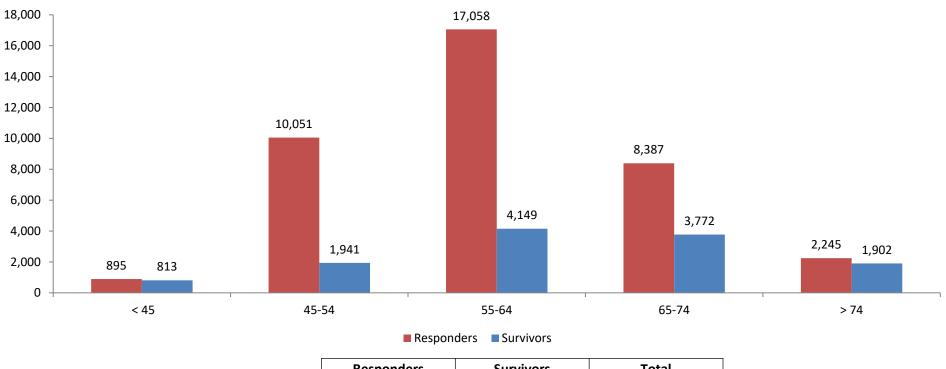
Members with Certifications Age Distribution*



	Responders		Survivors		Total	
Age	#	%	#	%	#	%
< 35	20	0%	238	0%	258	0%
35-44	1,071	2%	989	1%	2,060	3%
45-54	11,578	16%	3,417	5%	14,995	21%
55-64	20,744	29%	7,106	10%	27,850	40%
65-74	11,158	16%	7,077	10%	18,235	26%
> 74	3,292	5%	3,709	5%	7,001	10%

^{* 70,399} members have at least one certification. These data do not include the 3,046 deceased members who had certifications

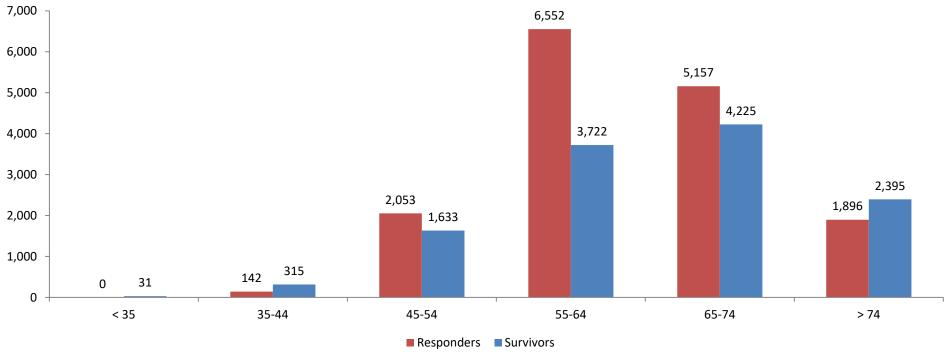
Members with Aerodigestive Certifications Age Distribution*



	Responders		Surv	Survivors		tal
Age	#	%	#	%	#	%
< 45	895	2%	813	2%	1,708	3%
45-54	10,051	20%	1,941	4%	11,992	23%
55-64	17,058	33%	4,149	8%	21,207	41%
65-74	8,387	16%	3,772	7%	12,159	24%
> 74	2,245	4%	1,902	4%	4,147	8%

^{* 51,213} members have at least one Aerodigestive certification. These data do not include 1,922 deceased members who had Aerodigestive certifications.

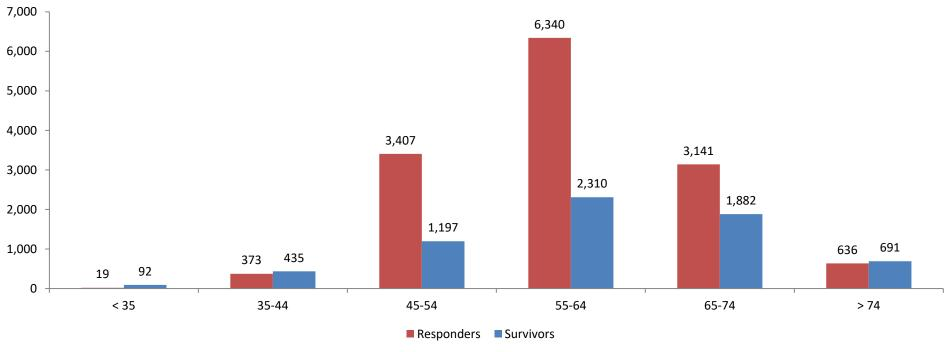
Members with Cancer Certifications Age Distribution*



	Responders		Survivors		Total	
Age	#	%	#	%	#	%
< 35	0	0%	31	0%	31	0%
35-44	142	1%	315	1%	457	2%
45-54	2,053	7%	1,633	6%	3,686	13%
55-64	6,552	23%	3,722	13%	10,274	37%
65-74	5,157	18%	4,225	15%	9,382	33%
> 74	1,896	7%	2,395	9%	4,291	15%

^{* 28,121} members have at least one Cancer certification. These data do not include 1,966 deceased members who had Cancer certifications.

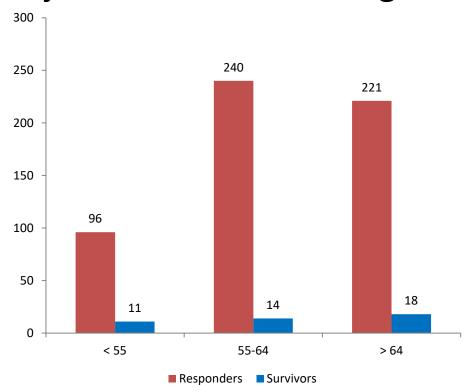
Members with Mental Health Certifications Age Distribution*



	Responders		Survivors		Total	
Age	#	%	#	%	#	%
< 35	19	0%	92	0%	111	1%
35-44	373	2%	435	2%	808	4%
45-54	3,407	17%	1,197	6%	4,604	22%
55-64	6,340	31%	2,310	11%	8,650	42%
65-74	3,141	15%	1,882	9%	5,023	24%
> 74	636	3%	691	3%	1,327	6%

^{* 20,523} members have at least one Mental Health certification. These data do not include 822 deceased members who had Mental Health certifications.

Members with Musculoskeletal and/or Acute Traumatic Injuries Certifications Age Distribution*



	Responders		Survivors		Total	
Age	#	%	#	%	#	%
< 55	96	16%	11	2%	107	18%
55-64	240	40%	14	2%	254	42%
> 64	221	37%	18	3%	239	40%

^{* 600} members have at least one Musculoskeletal and/or Acute Traumatic Injuries certification. These data do not include 24 deceased members who had Musculoskeletal and/or Acute Traumatic Injuries certifications.