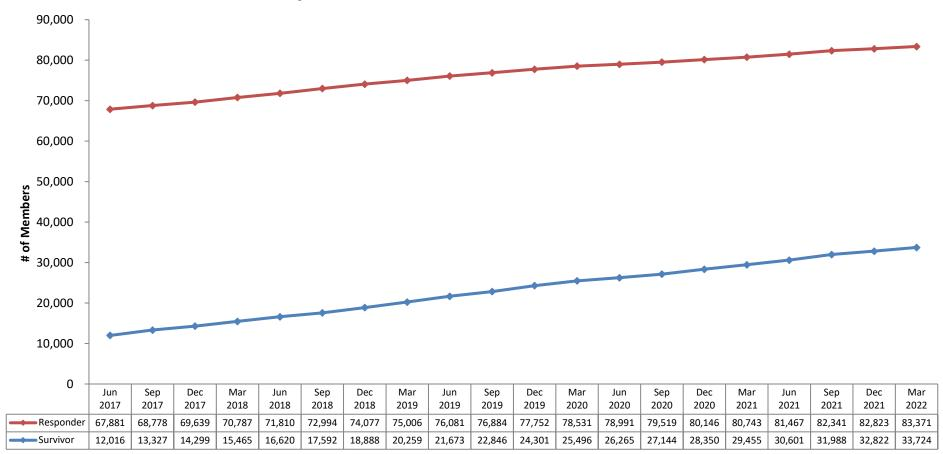
World Trade Center Health Program Program at a Glance

As of March 31st, 2022

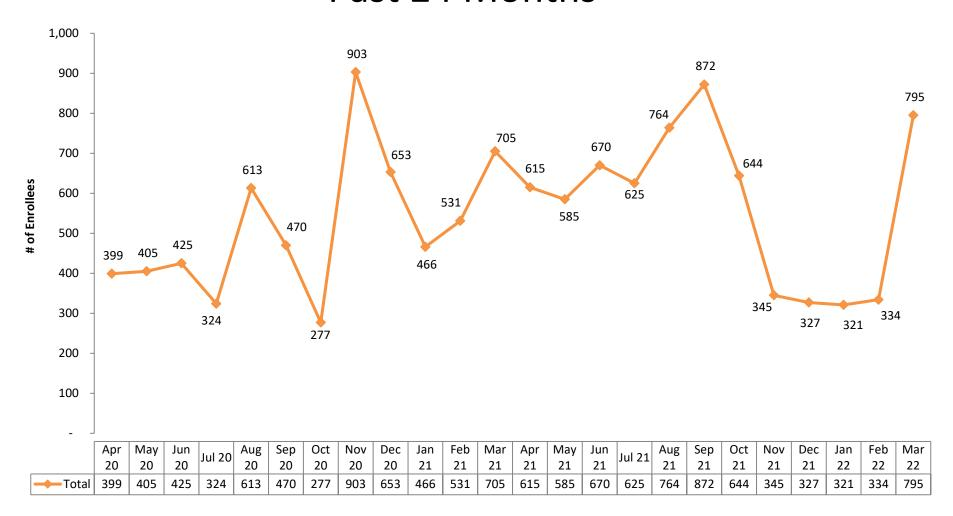
Below you will find general program information related to members enrolled and members certified for treatment of health conditions in the WTC Health Program.

Overall Enrollment: Responders and Survivors*



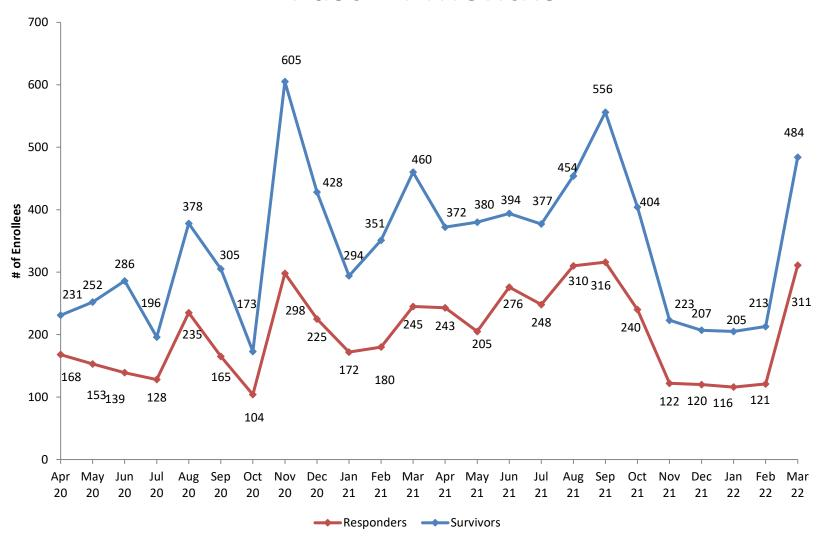
Note: The Program started on July 1, 2011, and at that time, 56,168 Responders were "grandfathered" from previous Federal activities. On September 29, 2011, 4,741 Survivors were likewise "grandfathered". The chart above depicts enrollment from the beginning of the Program, starting with "grandfathered" members and the cumulative addition of new members each quarter. The date labels correspond to the end of the quarter (i.e., September 2018 represents cumulative members through March 31st, 2018).

New Enrollees Past 24 Months*

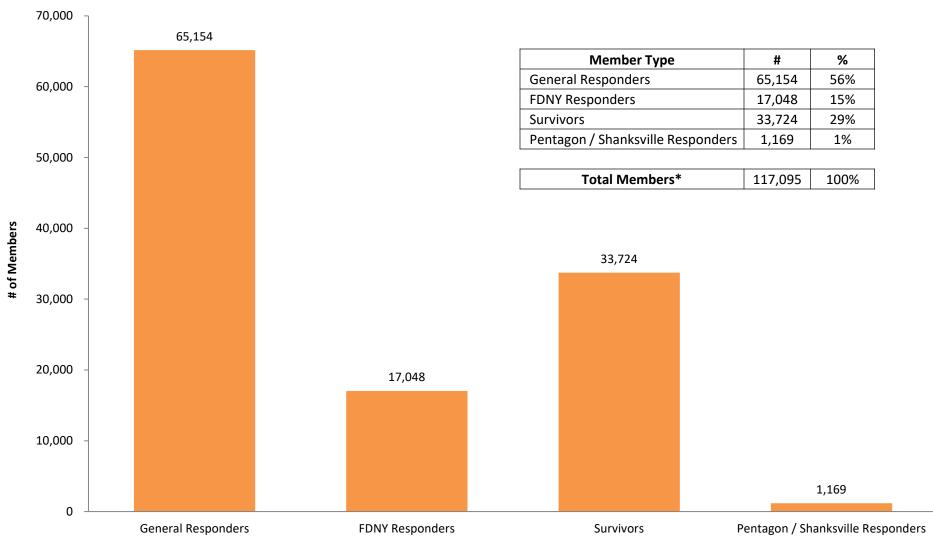


^{*} Monthly totals include Responders and Survivors.

New Enrollees - Responders and Survivors Past 24 Months

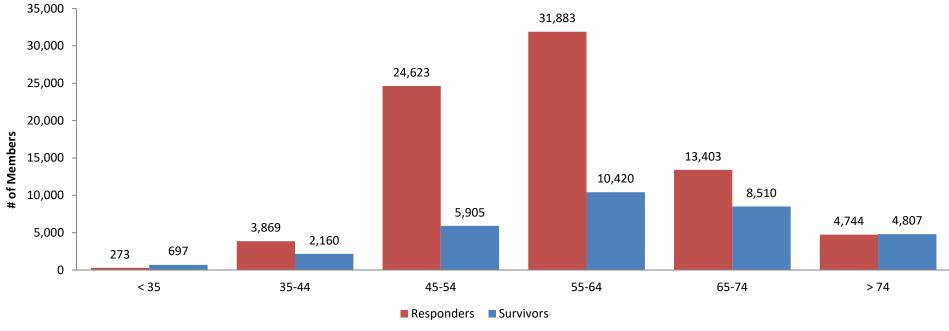


WTC Health Program Enrollment by Member Type*



^{*} Of the total members, 5,230 are deceased.

WTC Health Program Member Age Distribution*

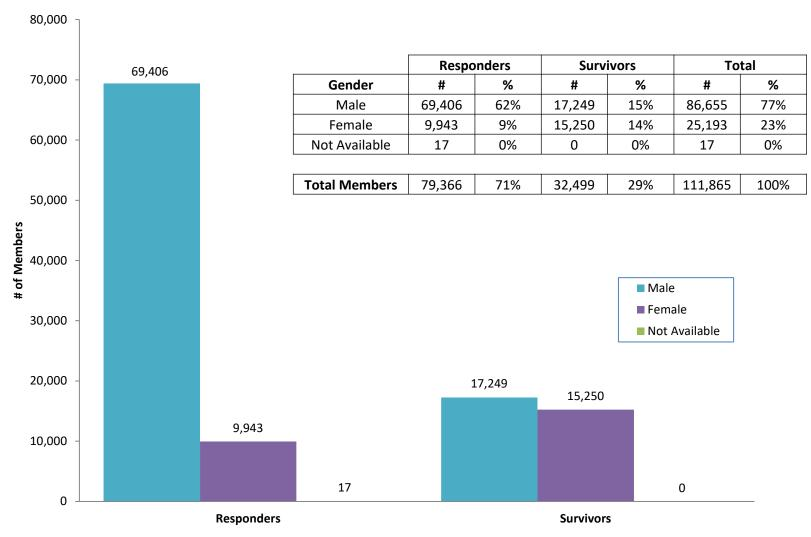


| | Responders | | Survivors | | Total | |
|-------|------------|-----|-----------|----|--------|-----|
| Age | # | % | # | % | # | % |
| < 35 | 273 | 0% | 697 | 1% | 970 | 1% |
| 35-44 | 3,869 | 3% | 2,160 | 2% | 6,029 | 5% |
| 45-54 | 24,623 | 22% | 5,905 | 5% | 30,528 | 27% |
| 55-64 | 31,883 | 29% | 10,420 | 9% | 42,303 | 38% |
| 65-74 | 13,403 | 12% | 8,510 | 8% | 21,913 | 20% |
| > 74 | 4,744 | 4% | 4,807 | 4% | 9,551 | 9% |
| N/A | 571 | 1% | 0 | 0% | 571 | 1% |

| Total Members 79,366 | 71% | 32,499 | 29% | 111,865 | 100% |
|-----------------------------|-----|--------|-----|---------|------|
|-----------------------------|-----|--------|-----|---------|------|

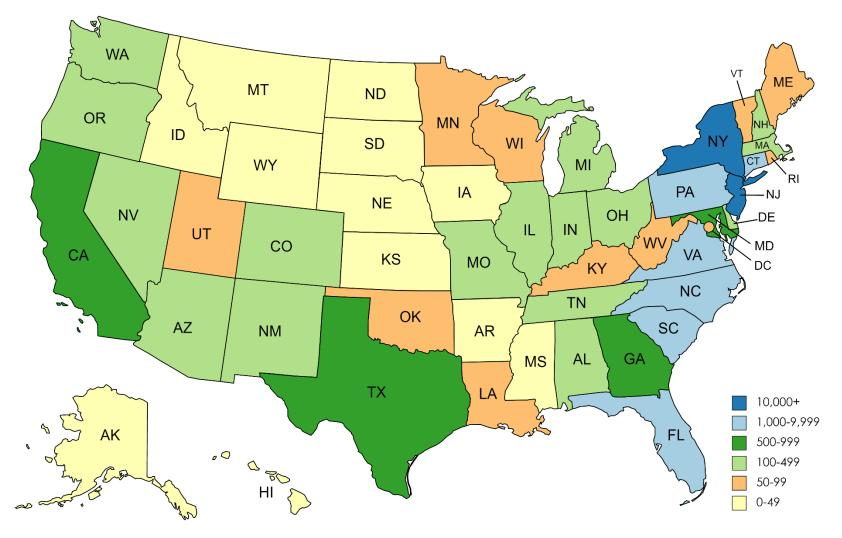
^{*} These Data do not include the 4,005 deceased Responders or 1,225 deceased Survivors

WTC Health Program Member Type by Gender*



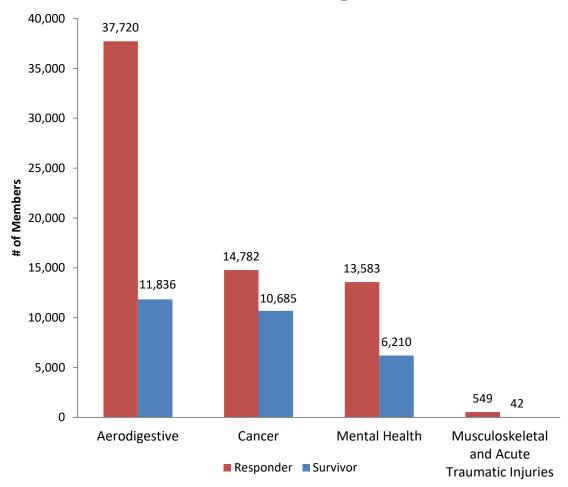
^{*} These Data do not include the 4,467 deceased Males or 763 deceased Females

WTC Health Program Enrollment by State*



• Note: Of the 111,865 living members enrolled in the program, 25,925 living members are served through the Nationwide Provider Network.

Members with Certifications by Zadroga Act Categories of Conditions*



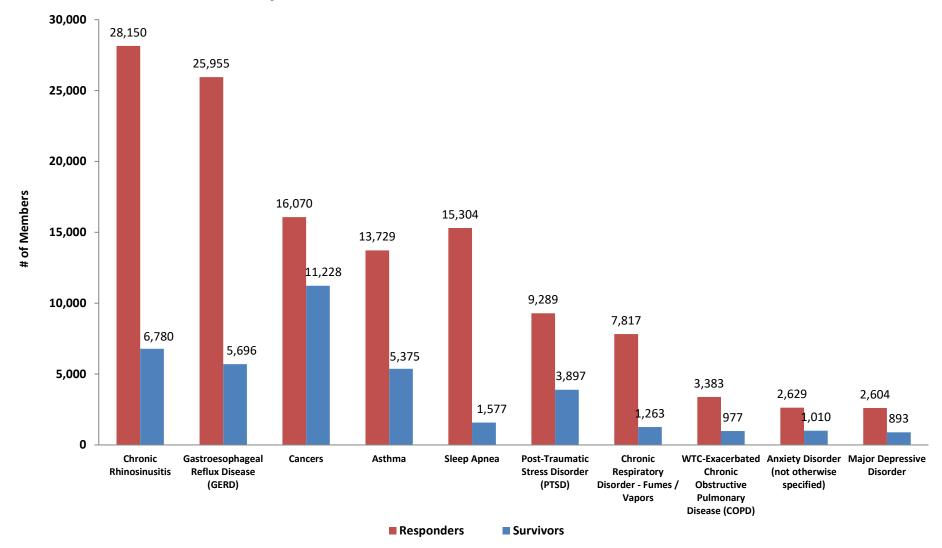
| Living Members | | | | | | |
|---|-----------|----------|--|--|--|--|
| Certification Category | Responder | Survivor | | | | |
| Aerodigestive | 37,720 | 11,836 | | | | |
| Cancer | 14,782 | 10,685 | | | | |
| Mental Health | 13,583 | 6,210 | | | | |
| Musculoskeletal and Acute Traumatic Injuries | 549 | 42 | | | | |

| Deceased Members | | | | | | | |
|---|-----------|----------|--|--|--|--|--|
| Certification Category | Responder | Survivor | | | | | |
| Aerodigestive | 1,434 | 370 | | | | | |
| Cancer | 1,288 | 543 | | | | | |
| Mental Health | 617 | 163 | | | | | |
| Musculoskeletal and Acute Traumatic Injuries | 24 | 0 | | | | | |

^{*} Individual members may have certifications in more than one category

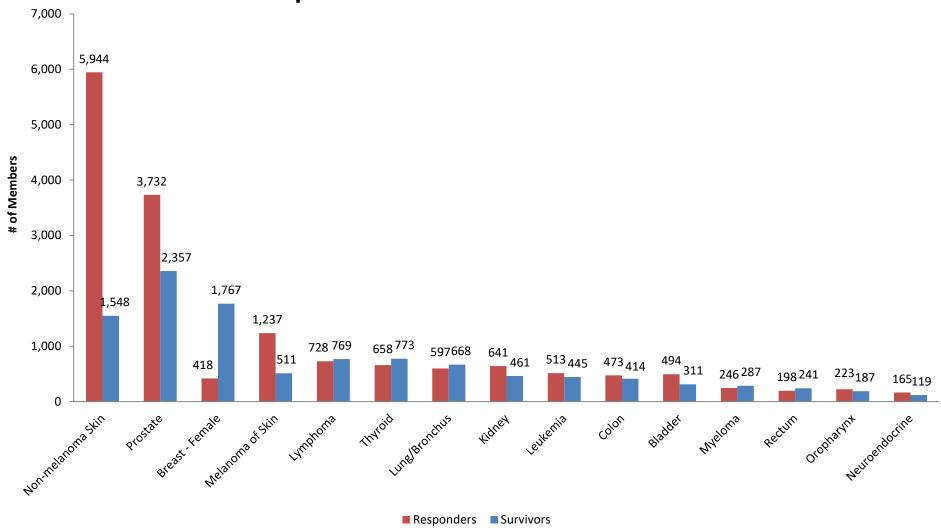
^{*} Data in the bar chart represent living members only

Top 10 Certified Conditions*



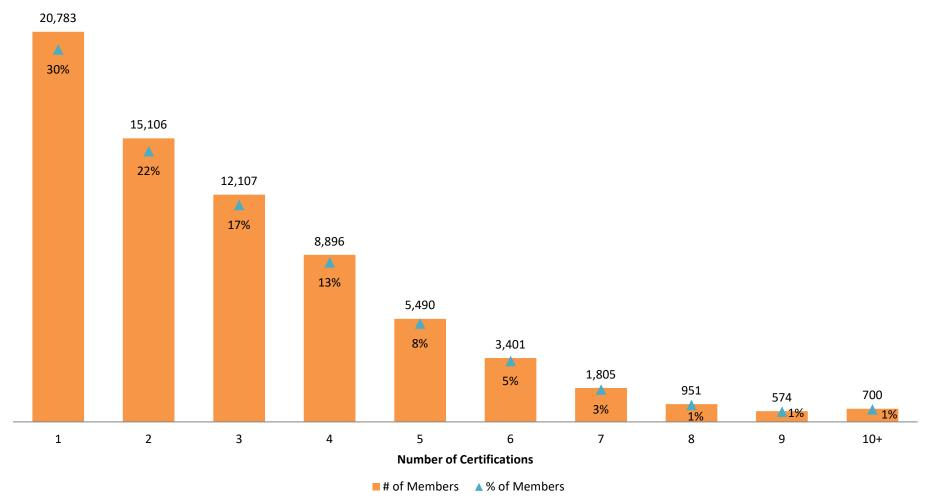
^{*}Individual members may have certifications in more than one category.

Top 15 Certified Cancers*



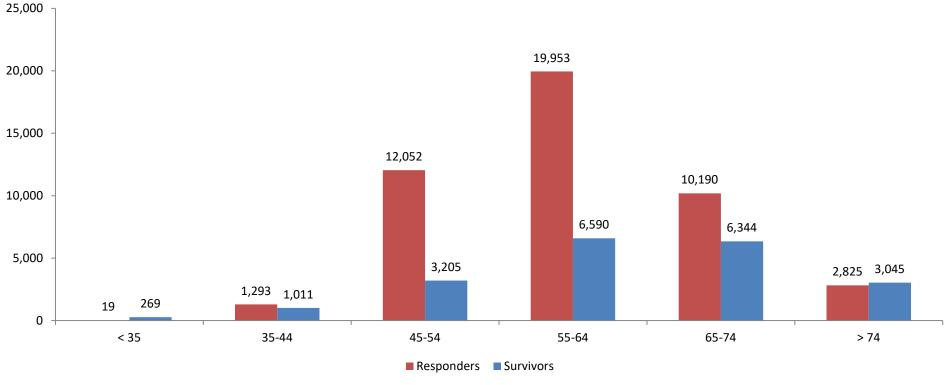
^{*}Individual members may have certifications in more than one category.

Number of Members with the Specified Number of Certifications*



^{* 69,813} members have one or more certifications, which is the sum of the numbers in the chart above

Members with Certifications Age Distribution*

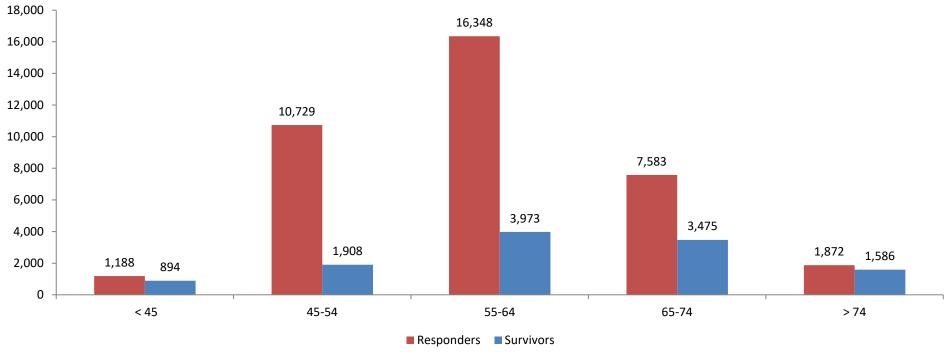


| | Responders | | Survivors | | Total | |
|-------|------------|-----|-----------|-----|--------|-----|
| Age | # | % | # | % | # | % |
| < 35 | 19 | 0% | 269 | 0% | 288 | 0% |
| 35-44 | 1,293 | 2% | 1,011 | 2% | 2,304 | 3% |
| 45-54 | 12,052 | 18% | 3,205 | 5% | 15,257 | 23% |
| 55-64 | 19,953 | 30% | 6,590 | 10% | 26,543 | 40% |
| 65-74 | 10,190 | 15% | 6,344 | 9% | 16,534 | 25% |
| > 74 | 2,825 | 4% | 3,045 | 5% | 5,870 | 9% |

^{* 66,796} members have at least one certification. These data do not include the 3,017 deceased members who had certifications

Data current as of March 31st, 2022. For online access, visit www.cdc.gov/wtc/ataglance.html

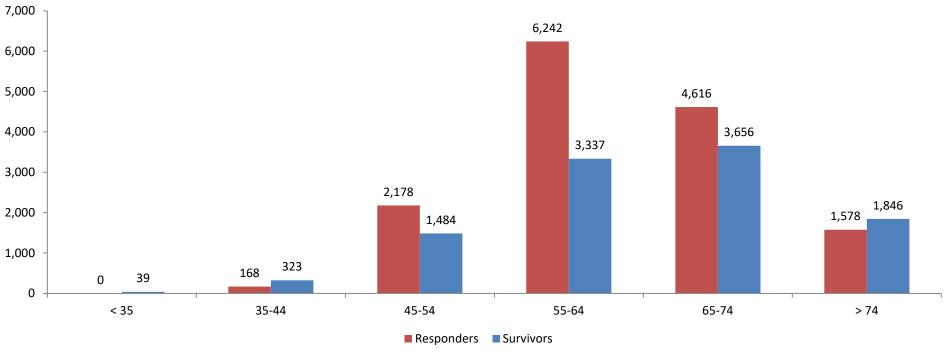
Members with Aerodigestive Certifications Age Distribution*



| | Responders | | Surv | Survivors | | tal |
|-------|------------|-----|-------|-----------|--------|-----|
| Age | # | % | # | % | # | % |
| < 45 | 1,188 | 2% | 894 | 2% | 2,082 | 4% |
| 45-54 | 10,729 | 22% | 1,908 | 4% | 12,637 | 26% |
| 55-64 | 16,348 | 33% | 3,973 | 8% | 20,321 | 41% |
| 65-74 | 7,583 | 15% | 3,475 | 7% | 11,058 | 22% |
| > 74 | 1,872 | 4% | 1,586 | 3% | 3,458 | 7% |

^{* 49,556} members have at least one Aerodigestive certification. These data do not include 1,804 deceased members who had Aerodigestive certifications.

Members with Cancer Certifications Age Distribution*

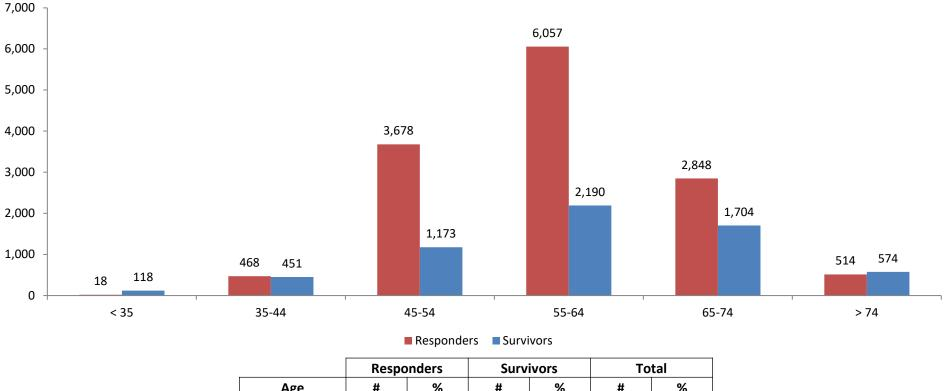


| | Responders | | Survivors | | Total | |
|-------|------------|-----|-----------|-----|-------|-----|
| Age | # | % | # | % | # | % |
| < 35 | 0 | 0% | 39 | 0% | 39 | 0% |
| 35-44 | 168 | 1% | 323 | 1% | 491 | 2% |
| 45-54 | 2,178 | 9% | 1,484 | 6% | 3,662 | 14% |
| 55-64 | 6,242 | 25% | 3,337 | 13% | 9,579 | 38% |
| 65-74 | 4,616 | 18% | 3,656 | 14% | 8,272 | 32% |
| > 74 | 1,578 | 6% | 1,846 | 7% | 3,424 | 13% |

^{* 25,467} members have at least one Cancer certification. These data do not include 1,831 deceased members who had Cancer certifications.

Data current as of March 31st, 2022. For online access, visit www.cdc.gov/wtc/ataglance.html

Members with Mental Health Certifications Age Distribution*

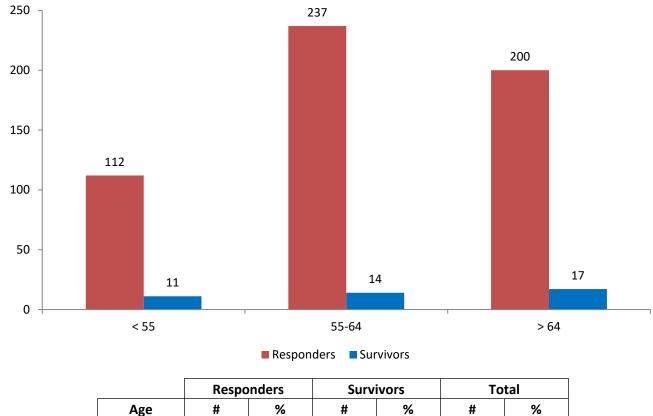


| | Respo | Responders | | Survivors | | Total | |
|-------|-------|------------|-------|-----------|-------|-------|--|
| Age | # | % | # | % | # | % | |
| < 35 | 18 | 0% | 118 | 1% | 136 | 1% | |
| 35-44 | 468 | 2% | 451 | 2% | 919 | 5% | |
| 45-54 | 3,678 | 19% | 1,173 | 6% | 4,851 | 25% | |
| 55-64 | 6,057 | 31% | 2,190 | 11% | 8,247 | 42% | |
| 65-74 | 2,848 | 14% | 1,704 | 9% | 4,552 | 23% | |
| > 74 | 514 | 3% | 574 | 3% | 1,088 | 5% | |

^{* 19,793} members have at least one Mental Health certification. These data do not include 780 deceased members who had Mental Health certifications.

Data current as of March 31st, 2022. For online access, visit www.cdc.gov/wtc/ataglance.html

Members with Musculoskeletal and/or Acute Traumatic Injuries Certifications Age Distribution*



| | Responders | | Responders Survivors | | То | tal |
|-------|------------|-----|----------------------|----|-----|-----|
| Age | # | % | # | % | # | % |
| < 55 | 112 | 19% | 11 | 2% | 123 | 21% |
| 55-64 | 237 | 40% | 14 | 2% | 251 | 42% |
| > 64 | 200 | 34% | 17 | 3% | 217 | 37% |

^{* 591} members have at least one Musculoskeletal and/or Acute Traumatic Injuries certification. These data do not include 24 deceased members who had Musculoskeletal and/or Acute Traumatic Injuries certifications.