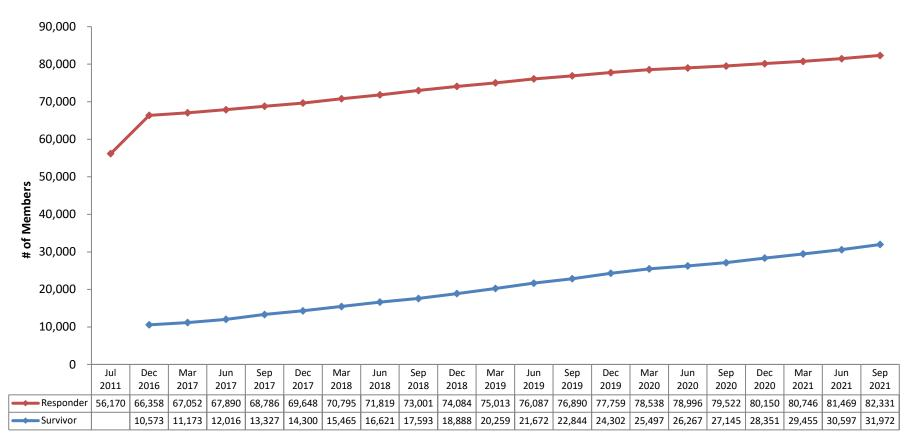
World Trade Center Health Program Program at a Glance

As of September 30th, 2021

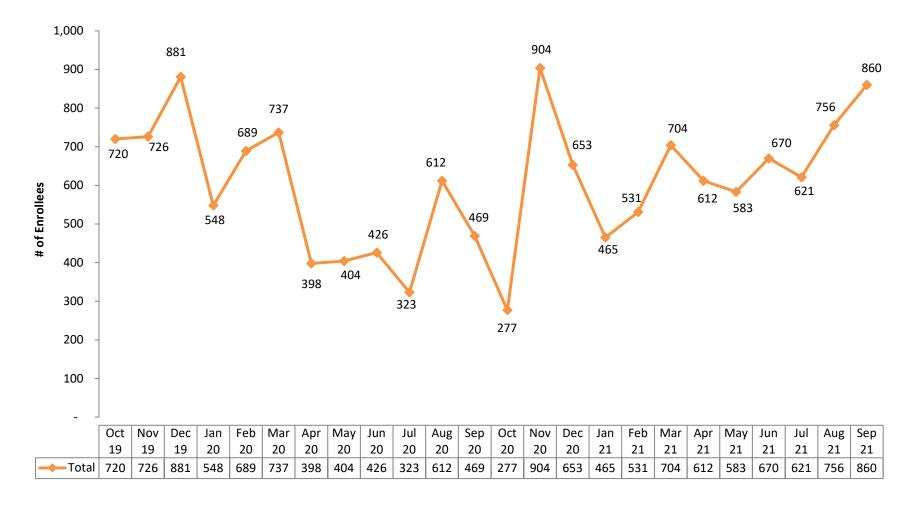
Below you will find general program information related to members enrolled and members certified for treatment of health conditions in the WTC Health Program.

Overall Enrollment: Responders and Survivors*



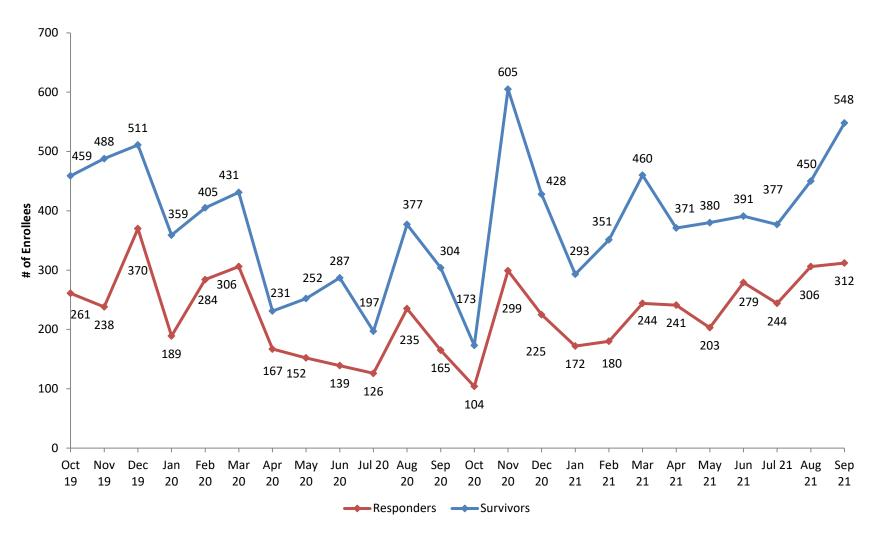
Note: The Program started on July 1, 2011, and at that time, 56,170 Responders were "grandfathered" from previous Federal activities. On September 29, 2011, 4,743 Survivors were likewise "grandfathered". The chart above depicts enrollment from the beginning of the Program, starting with "grandfathered" members and the cumulative addition of new members each quarter. The date labels correspond to the end of the quarter (i.e., September 2018 represents cumulative members through September 30th, 2018).

New Enrollees Past 24 Months*

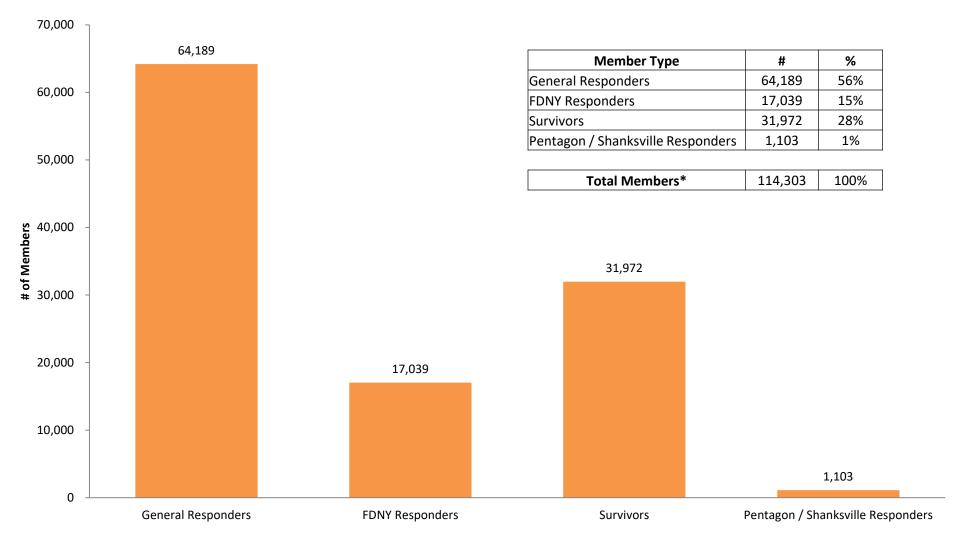


^{*} Monthly totals include Responders and Survivors.

New Enrollees - Responders and Survivors Past 24 Months

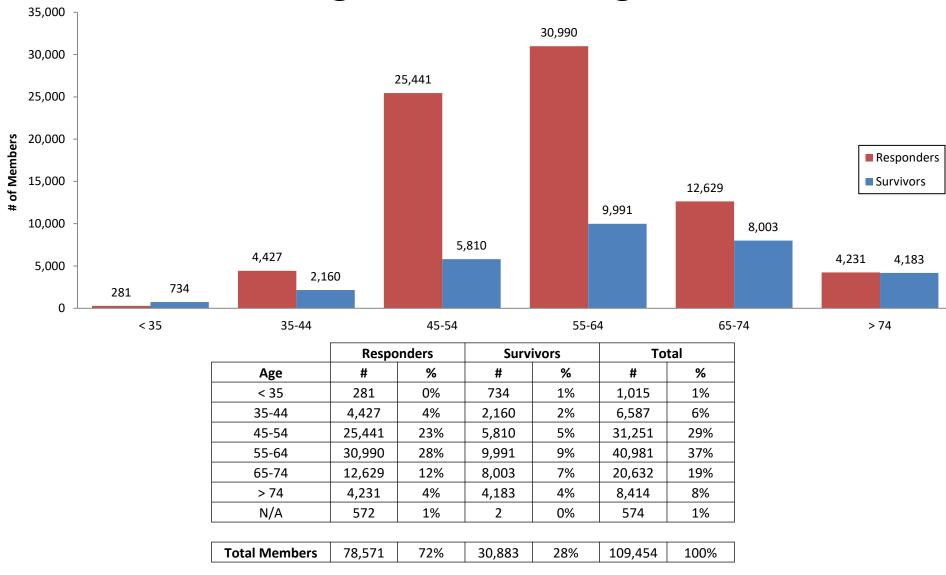


WTC Health Program Enrollment by Member Type*



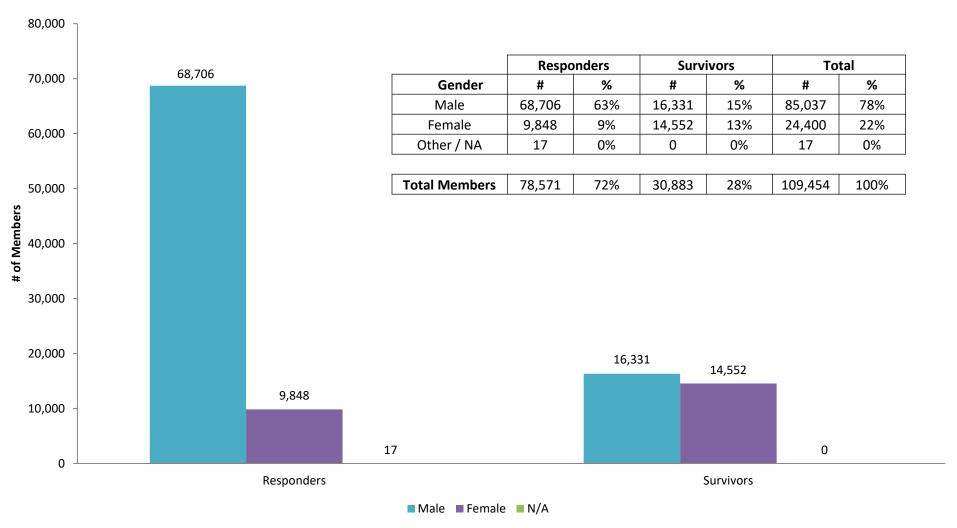
^{*} Of the total members, 4,849 are deceased.

WTC Health Program Member Age Distribution*



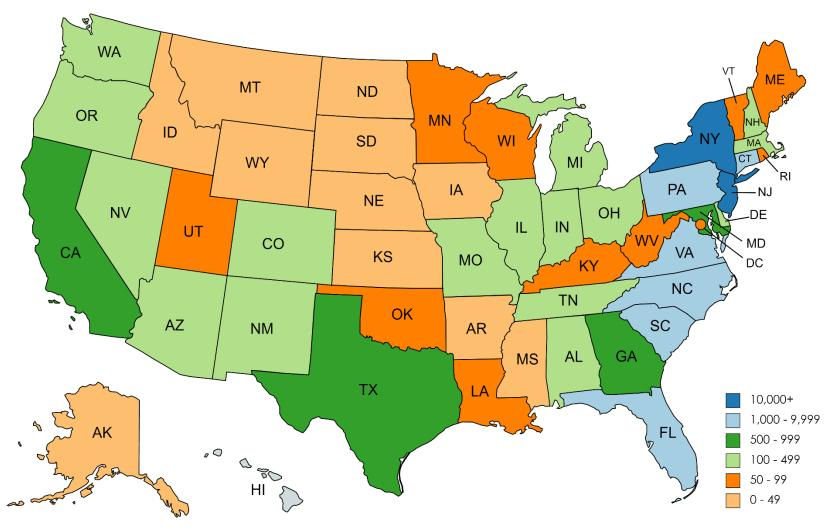
^{*} These Data do not include the 3,760 deceased Responders or 1,089 deceased Survivors

WTC Health Program Member Type by Gender*



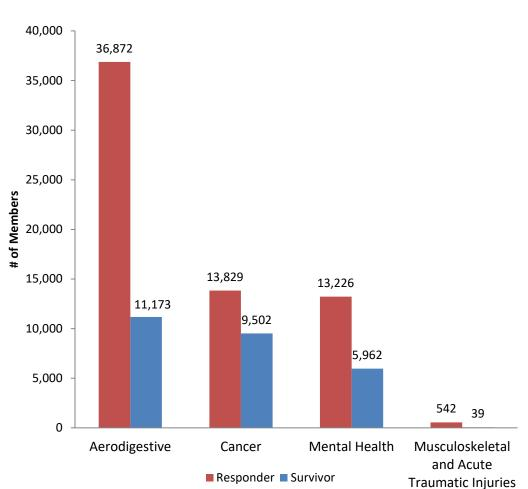
^{*} These Data do not include the 4,140 deceased Males or 709 deceased Females

WTC Health Program Enrollment by State*



• Of the 109,454 living members enrolled in the program, 24,855 living members are served through the Nationwide Provider Network.

Members with Certifications by Zadroga Act Categories of Conditions*



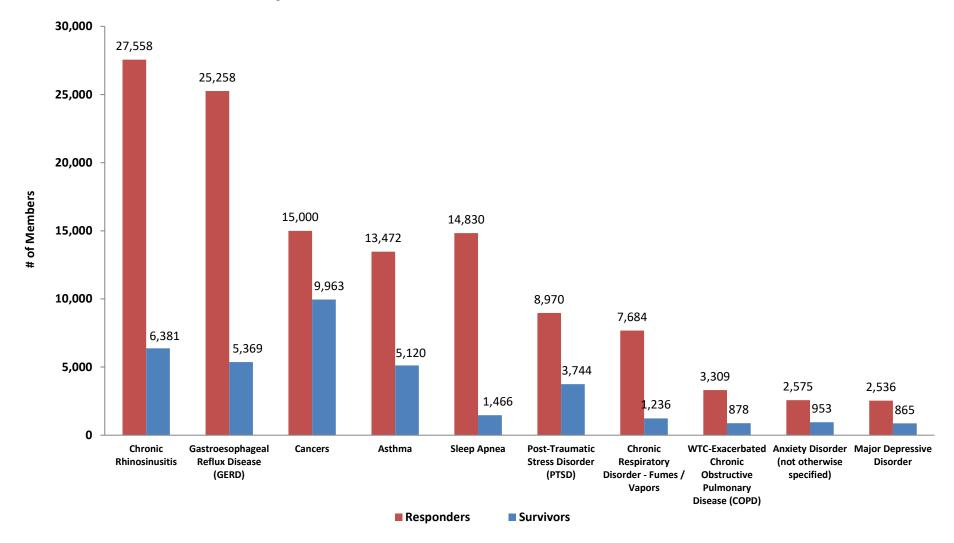
Living Members					
Certification Category	Responder	Survivor			
Aerodigestive	36,872	11,173			
Cancer	13,829	9,502			
Mental Health	13,226	5,962			
Musculoskeletal and Acute Traumatic Injuries	542	39			

Deceased Members						
Certification Category	Responder	Survivor				
Aerodigestive	1,319	339				
Cancer	1,171	461				
Mental Health	565	153				
Musculoskeletal and Acute Traumatic Injuries	25	0				

^{*} Individual members may have certifications in more than one category

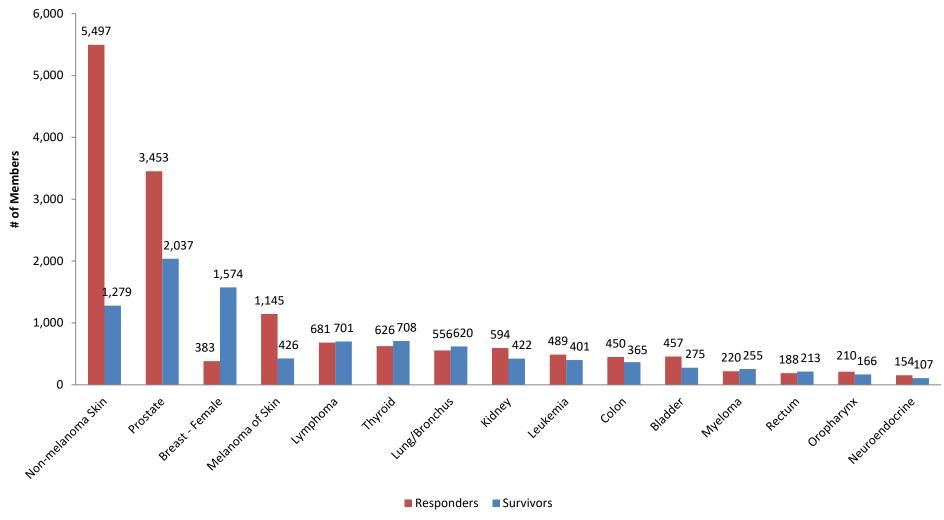
^{*} Data in the bar chart represent living members only

Top 10 Certified Conditions*



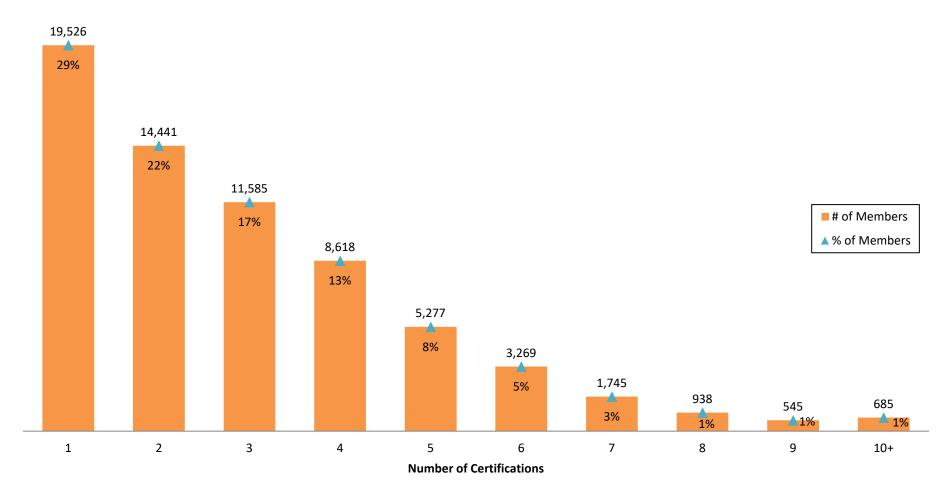
^{*}Individual members may have certifications in more than one category.

Top 15 Certified Cancers*



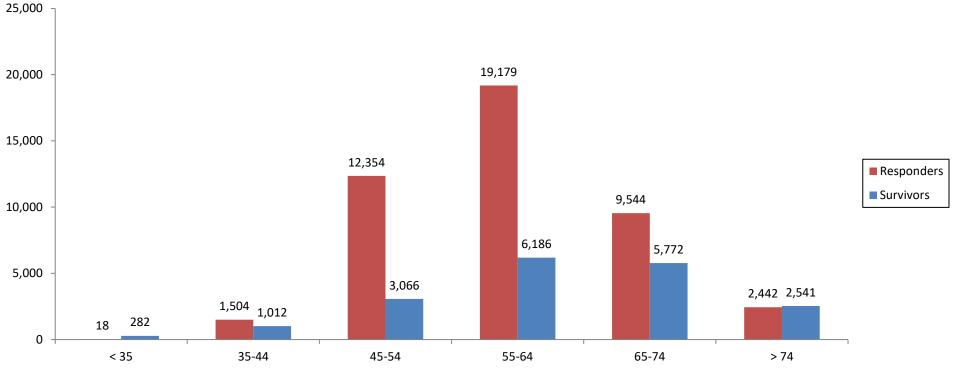
^{*}Individual members may have certifications in more than one category.

Number of Members with the Specified Number of Certifications*



^{* 66,629} members have one or more certifications, which is the sum of the numbers in the chart above. These data include 2,729 deceased members who had certifications.

Members with Certifications Age Distribution*

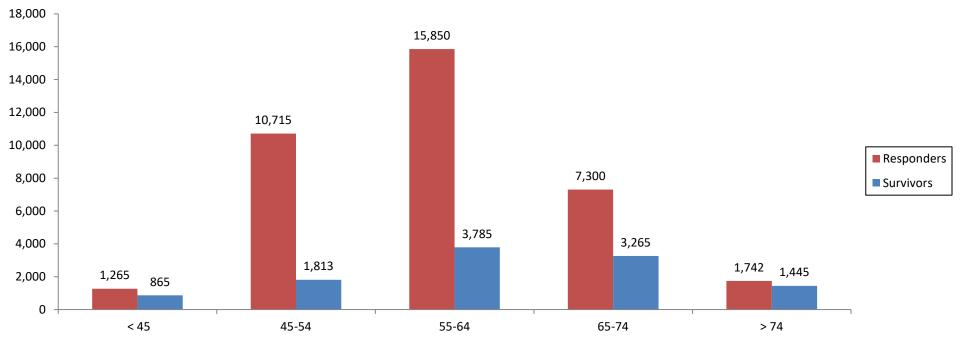


	Responders		Survivors		Total	
Age	#	%	#	%	#	%
< 35	18	0%	282	0%	300	0%
35-44	1,504	2%	1,012	2%	2,516	4%
45-54	12,354	19%	3,066	5%	15,420	24%
55-64	19,179	30%	6,186	10%	25,365	40%
65-74	9,544	15%	5,772	9%	15,316	24%
> 74	2,442	4%	2,541	4%	4,983	8%

^{* 63,900} members have at least one certification. These data do not include the 2,729 deceased members who had certifications

Data current as of September 30th, 2021. For online access, visit www.cdc.gov/wtc/ataglance.html

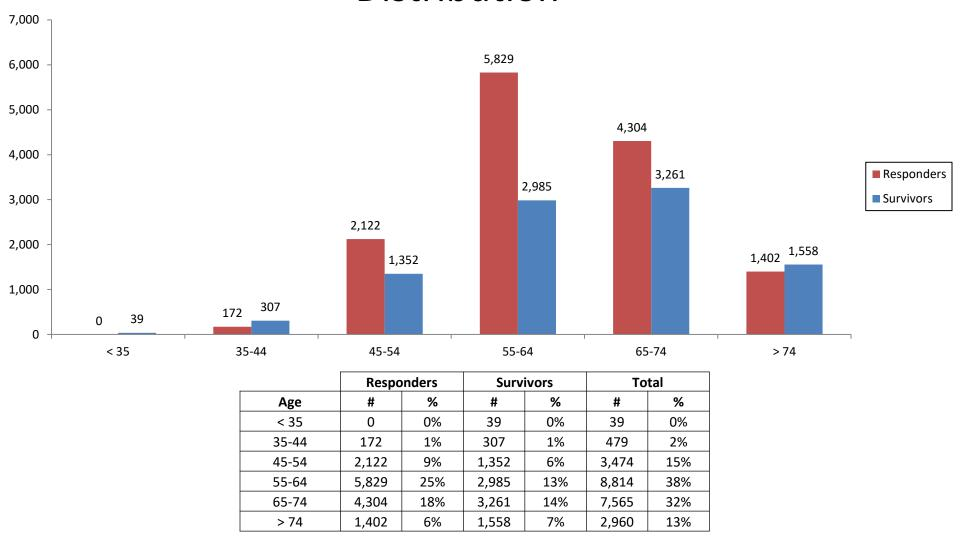
Members with Aerodigestive Certifications Age Distribution*



	Responders		Survivors		Total	
Age	#	%	#	%	#	%
< 45	1,265	3%	865	2%	2,130	4%
45-54	10,715	22%	1,813	4%	12,528	26%
55-64	15,850	33%	3,785	8%	19,635	41%
65-74	7,300	15%	3,265	7%	10,565	22%
> 74	1,742	4%	1,445	3%	3,187	7%

^{* 48,045} members have at least one Aerodigestive certification. These data do not include 1,658 deceased members who had Aerodigestive certifications.

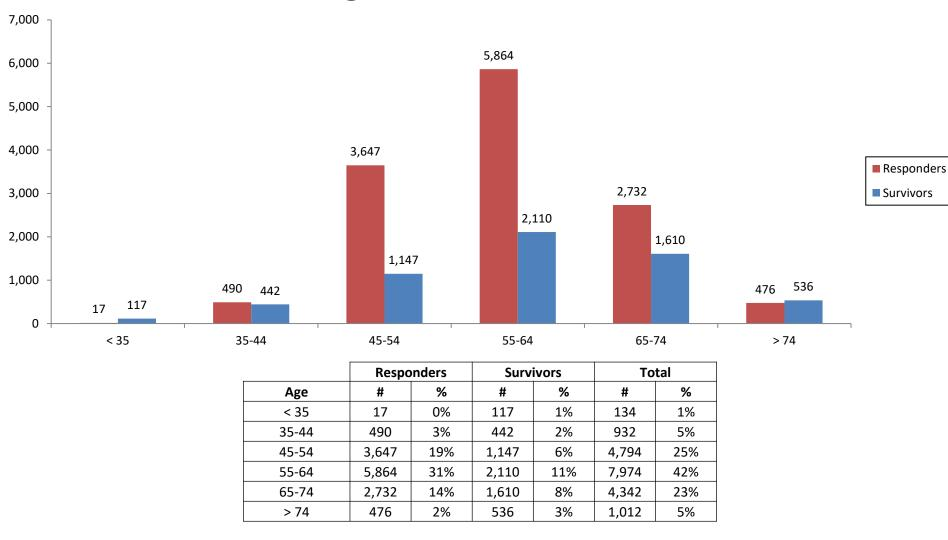
Members with Cancer Certifications Age Distribution*



^{* 23,331} members have at least one Cancer certification. These data do not include 1,632 deceased members who had Cancer certifications.

Data current as of September 30th, 2021. For online access, visit www.cdc.gov/wtc/ataglance.html

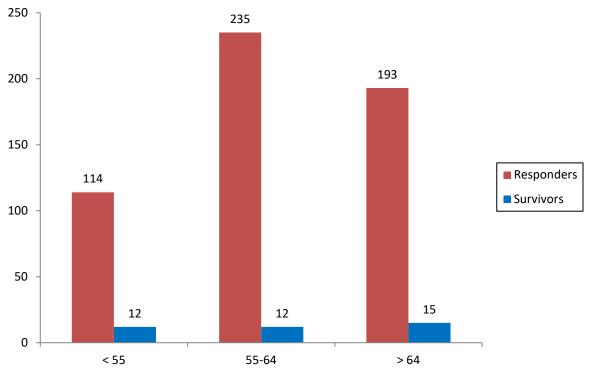
Members with Mental Health Certifications Age Distribution*



^{* 19,188} members have at least one Mental Health certification. These data do not include 718 deceased members who had Mental Health certifications.

Data current as of September 30th, 2021. For online access, visit www.cdc.gov/wtc/ataglance.html

Members with Musculoskeletal and/or Acute Traumatic Injuries Certifications Age Distribution*



	Responders		Survivors		Total	
Age	#	%	#	%	#	%
< 55	114	20%	12	2%	126	22%
55-64	235	40%	12	2%	247	43%
> 64	193	33%	15	3%	208	36%

^{* 581} members have at least one Musculoskeletal and/or Acute Traumatic Injuries certification. These data do not include 25 deceased members who had Musculoskeletal and/or Acute Traumatic Injuries certifications.