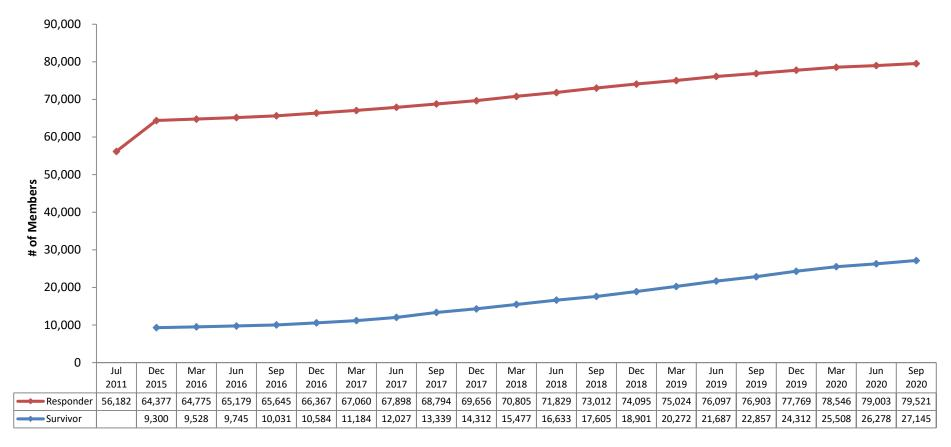
# World Trade Center Health Program Program at a Glance

As of September 30<sup>th</sup>, 2020

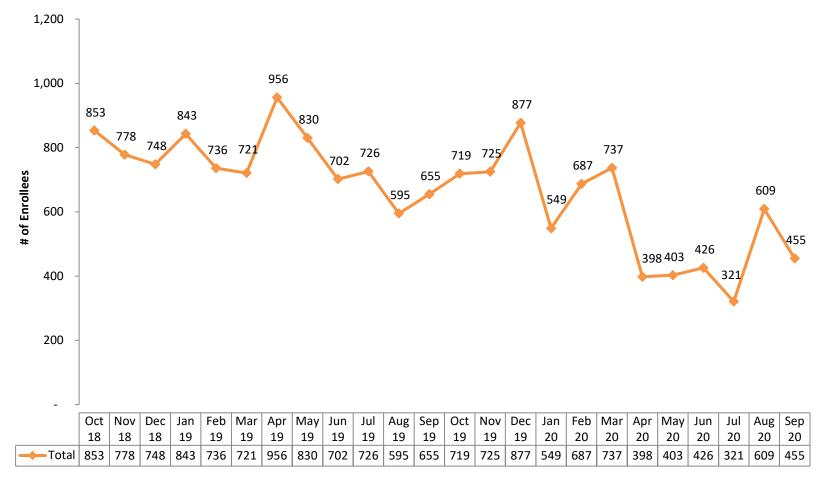
Below you will find general program information related to members enrolled and members certified for treatment of health conditions in the WTC Health Program.

# Overall Enrollment: Responders and Survivors\*



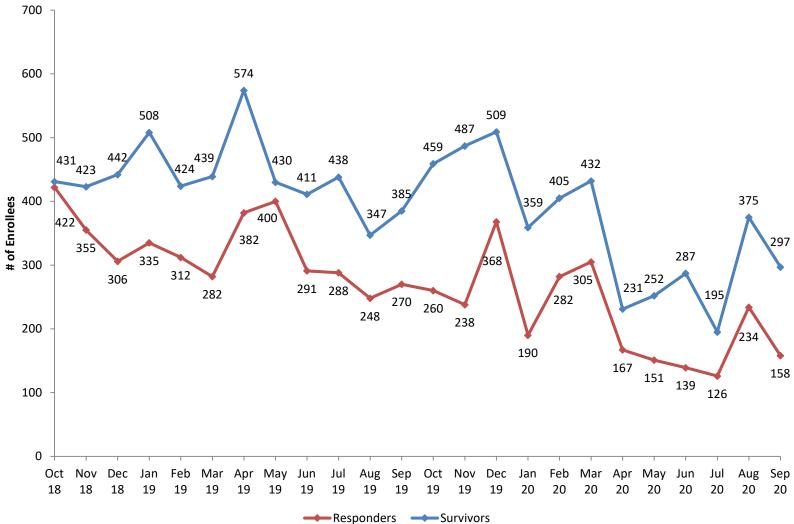
Note: The Program started on July 1, 2011, and at that time, 56,182 Responders were "grandfathered" from previous Federal activities. On September 29, 2011, 4,747 Survivors were likewise "grandfathered". The chart above depicts enrollment from the beginning of the Program, starting with "grandfathered" members and the cumulative addition of new members each quarter. The date labels correspond to the end of the quarter (i.e., September 2018 represents cumulative members through September 30th, 2018).

## New Enrollees Past 24 Months\*

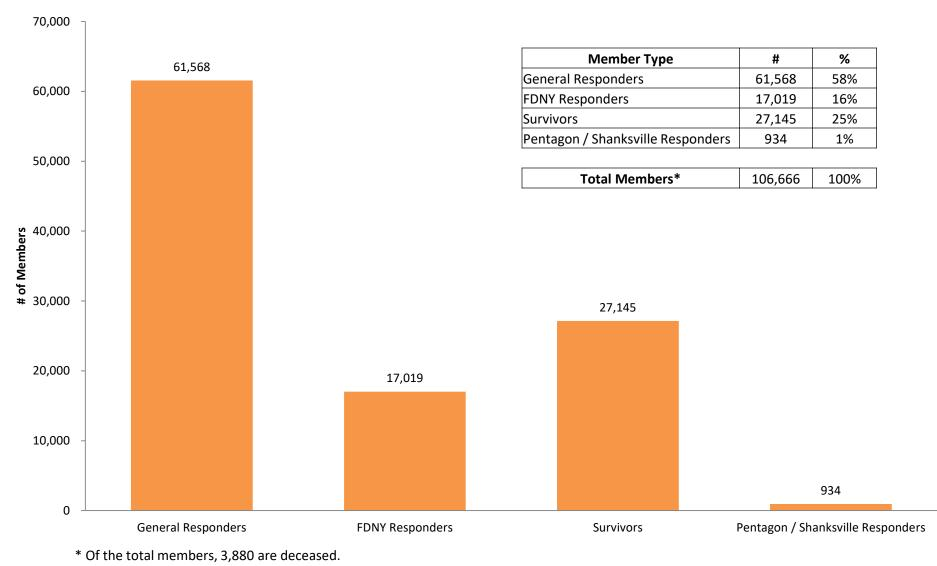


\* Monthly totals include Responders and Survivors.

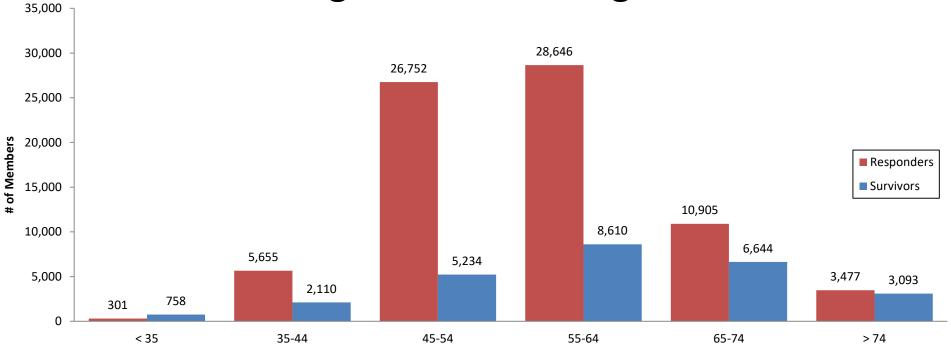
## New Enrollees - Responders and Survivors Past 24 Months



## WTC Health Program Enrollment by Member Type\*



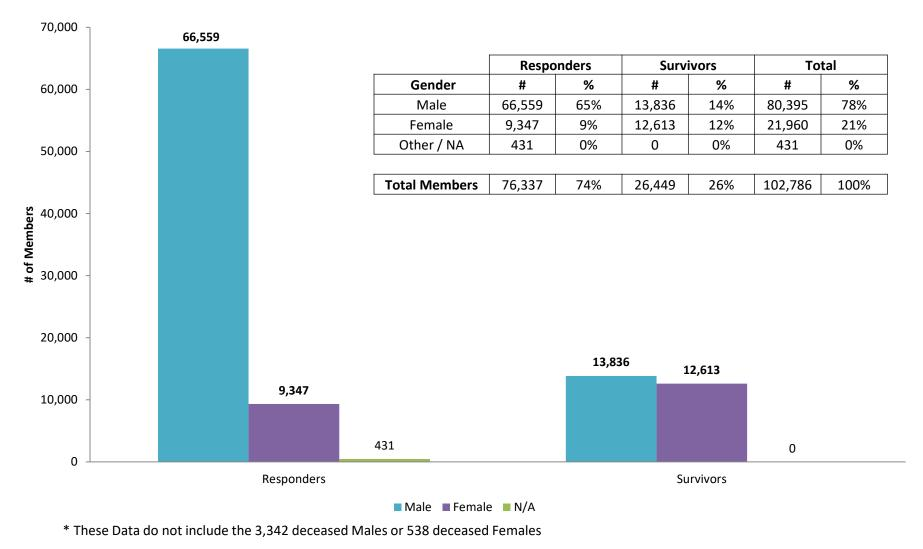
# WTC Health Program Member Age Distribution\*



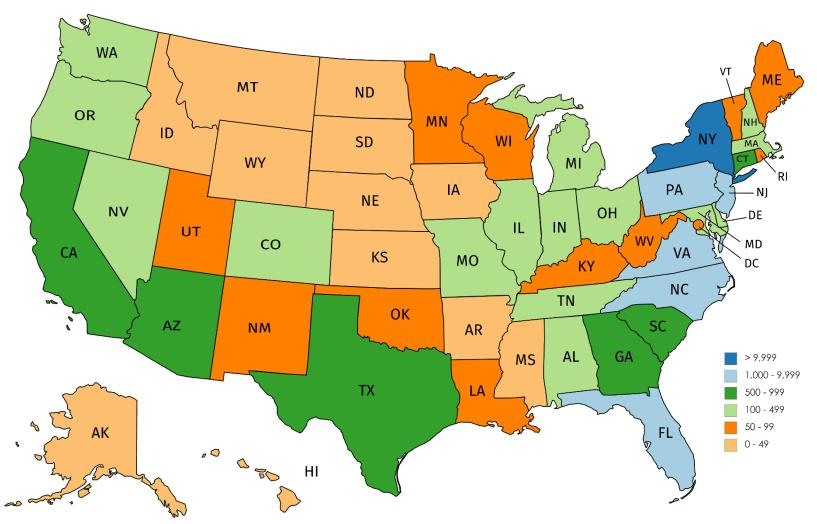
	Responders		Survivors		Total	
Age	#	%	#	%	#	%
< 35	301	0%	758	1%	1,059	1%
35-44	5 <i>,</i> 655	6%	2,110	2%	7,765	8%
45-54	26,752	26%	5,234	5%	31,986	31%
55-64	28,646	28%	8,610	8%	37,256	36%
65-74	10,905	11%	6,644	6%	17,549	17%
> 74	3,477	3%	3,093	3%	6,570	6%
N/A	601	1%	0	0%	601	1%
Total Members	76,337	74%	26,449	26%	102,786	100%

\* These Data do not include the 3,184 deceased Responders or 696 deceased Survivors

## WTC Health Program Member Type by Gender\*

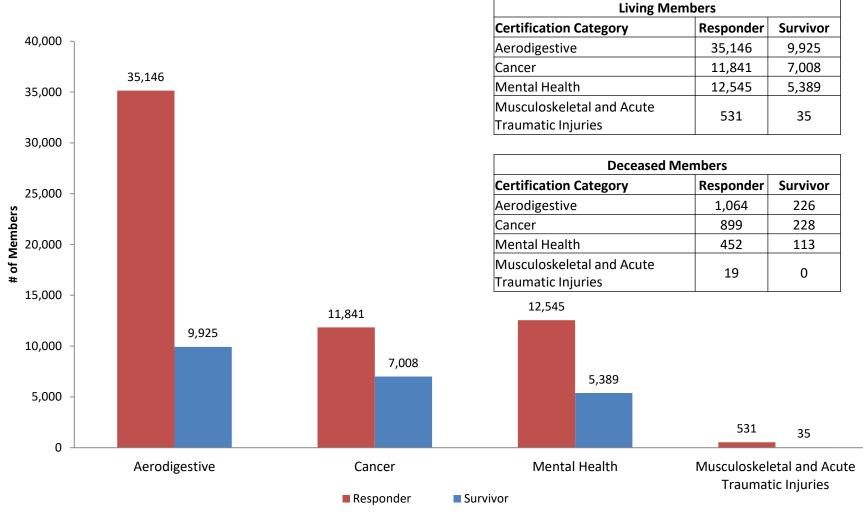


## WTC Health Program Enrollment by State\*



• Of the 102,786 living members enrolled in the program, 21,309 living members are served through the Nationwide Provider Network.

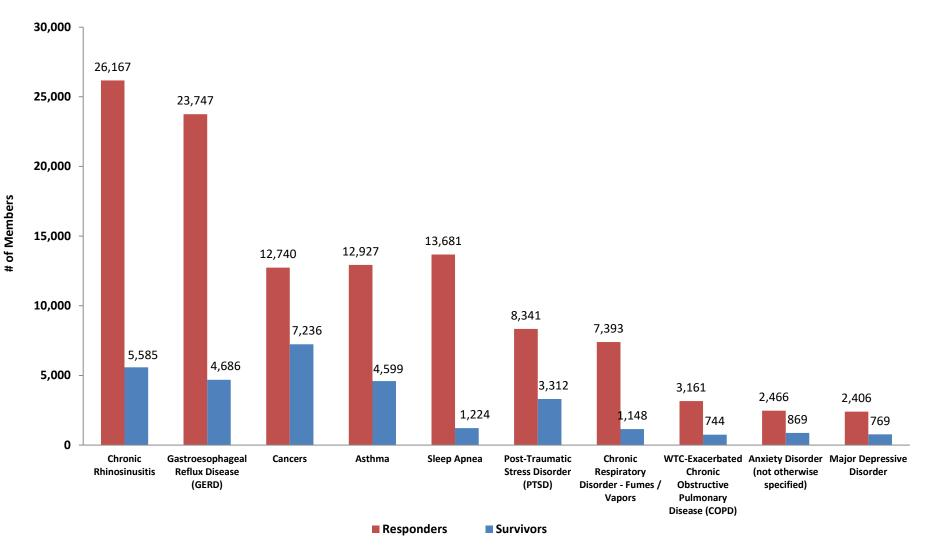
# Members with Certifications by Zadroga Act Categories of Conditions\*



\* Individual members may have certifications in more than one category

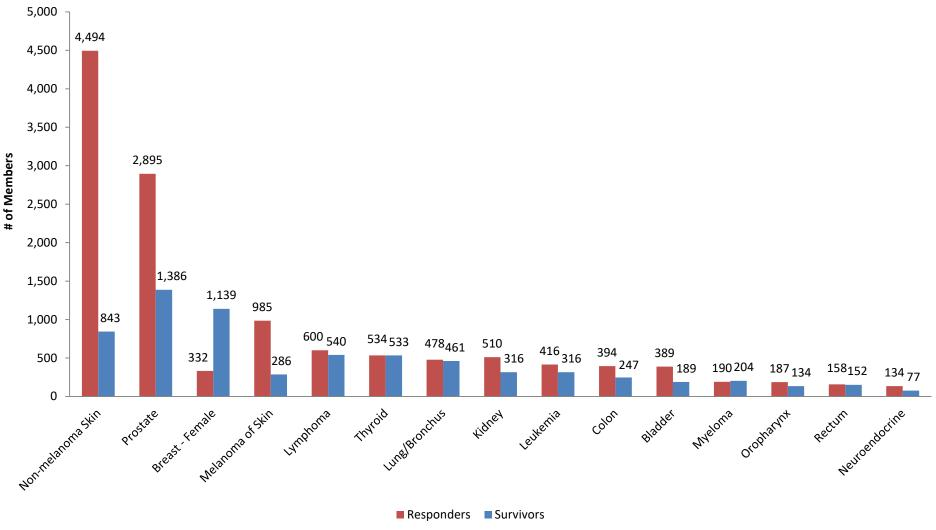
\* Data in the bar chart represent living members only

## Top 10 Certified Conditions\*



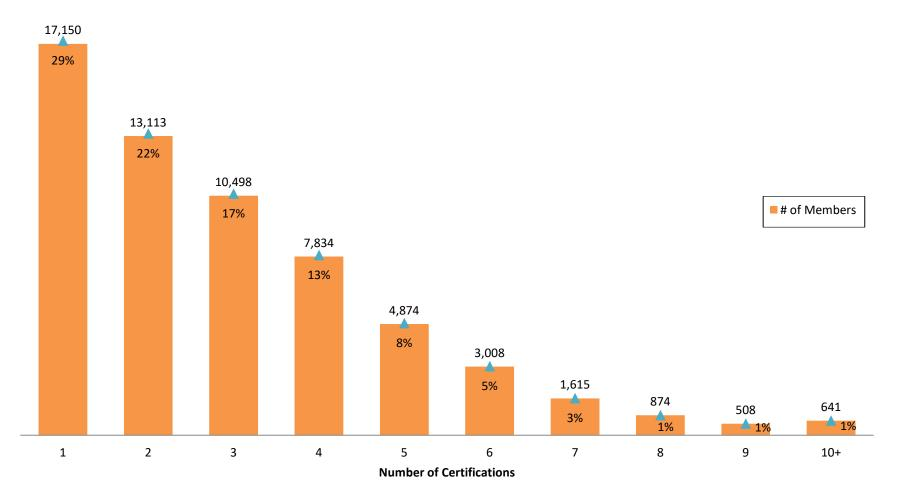
\*Individual members may have certifications in more than one category.

### Top 15 Certified Cancers\*



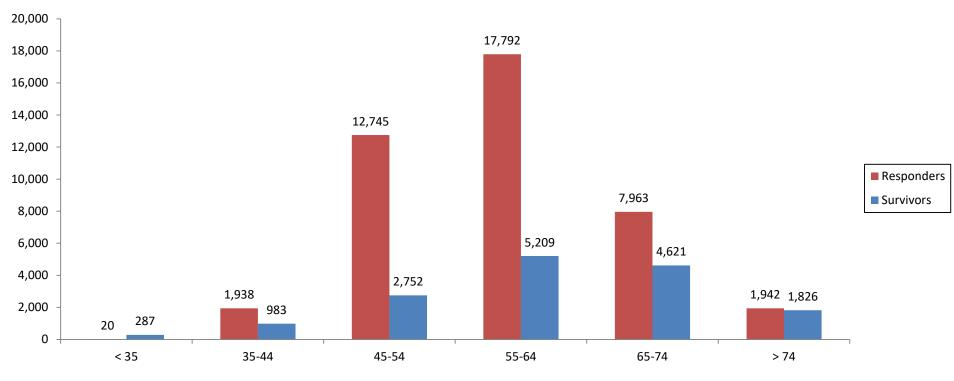
\*Individual members may have certifications in more than one category.

## Number of Members with the Specified Number of Certifications\*



\* 60,115 members have one or more certifications, which is the sum of the numbers in the chart above

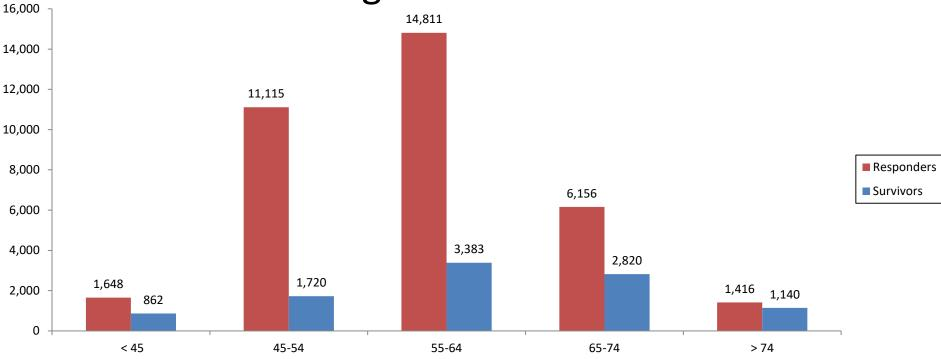
## Members with Certifications Age Distribution\*



	Responders		Survivors		Total	
Age	#	%	#	%	#	%
< 35	20	0%	287	0%	307	1%
35-44	1,938	3%	983	2%	2,921	5%
45-54	12,745	22%	2,752	5%	15,497	27%
55-64	17,792	31%	5,209	9%	23,001	40%
65-74	7,963	14%	4,621	8%	12,584	22%
> 74	1,942	3%	1,826	3%	3,768	6%

\* 58,078 members have at least one certification. These data do not include the 2,037 deceased members who had certifications

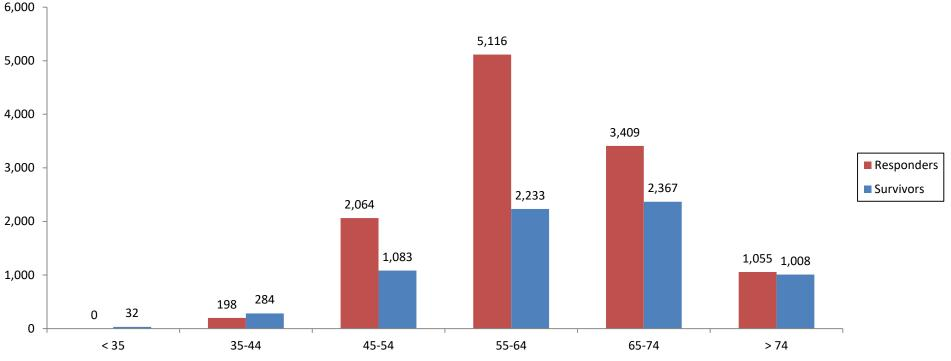
# Members with Aerodigestive Certifications Age Distribution\*



	Responders		Survivors		Total	
Age	#	%	#	%	#	%
< 45	1,648	4%	862	2%	2,510	6%
45-54	11,115	25%	1,720	4%	12,835	28%
55-64	14,811	33%	3,383	8%	18,194	40%
65-74	6,156	14%	2,820	6%	8,976	20%
> 74	1,416	3%	1,140	3%	2,556	6%

\* 45,071 members have at least one Aerodigestive certification. These data do not include 1,290 deceased members who had Aerodigestive certifications.

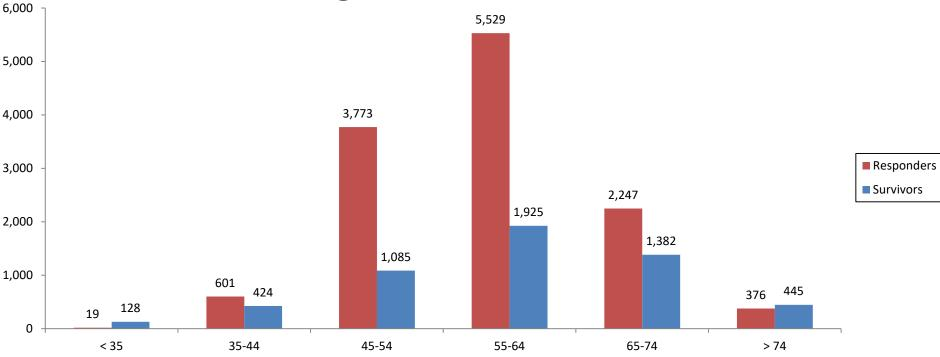
# Members with Cancer Certifications Age Distribution\*



	Responders		Survivors		Total	
Age	#	%	#	%	#	%
< 35	0	0%	32	0%	32	0%
35-44	198	1%	284	2%	482	3%
45-54	2,064	11%	1,083	6%	3,147	17%
55-64	5,116	27%	2,233	12%	7,349	39%
65-74	3,409	18%	2,367	13%	5,776	31%
> 74	1,055	6%	1,008	5%	2,063	11%

\* 18,849 members have at least one Cancer certification. These data do not include 1,127 deceased members who had Cancer certifications.

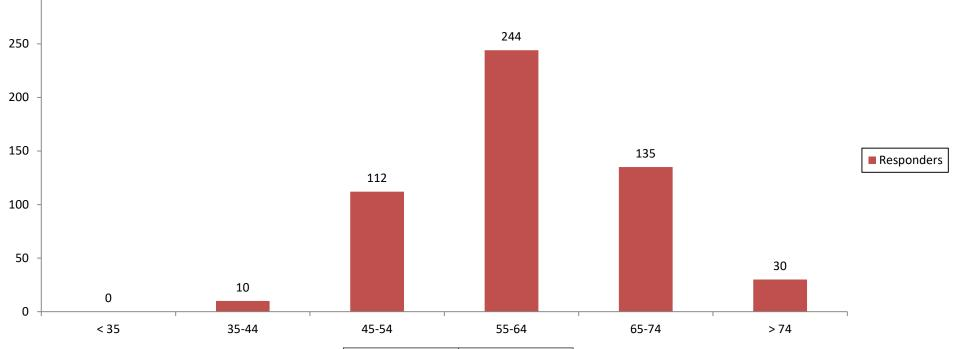
# Members with Mental Health Certifications Age Distribution\*



Responders		Survivors		Total		
Age	#	%	#	%	#	%
< 35	19	0%	128	1%	147	1%
35-44	601	3%	424	2%	1,025	6%
45-54	3,773	21%	1,085	6%	4,858	27%
55-64	5,529	31%	1,925	11%	7,454	42%
65-74	2,247	13%	1,382	8%	3,629	20%
> 74	376	2%	445	2%	821	5%

\* 17,934 members have at least one Mental Health certification. These data do not include 565 deceased members who had Mental Health certifications.

## Members with Musculoskeletal and Acute Traumatic Injuries Certifications Age Distribution\*



	Respo	onders	Survivors		
Age	# %		#	%	
< 35	0	0%	0	0%	
35-44	10	2%	< 10	0%	
45-54	112	20%	11	2%	
55-64	244	43%	13	2%	
65-74	135	24%	< 10	1%	
> 74	30	5%	< 10	1%	

\* 566 members have at least one Musculoskeletal certification or Acute Traumatic Injury. These data do not include 19 deceased members who had Musculoskeletal or Acute Traumatic Injury certifications.

### Data current as of September 30th, 2020. For online access, visit www.cdc.gov/wtc/ataglance.html

300