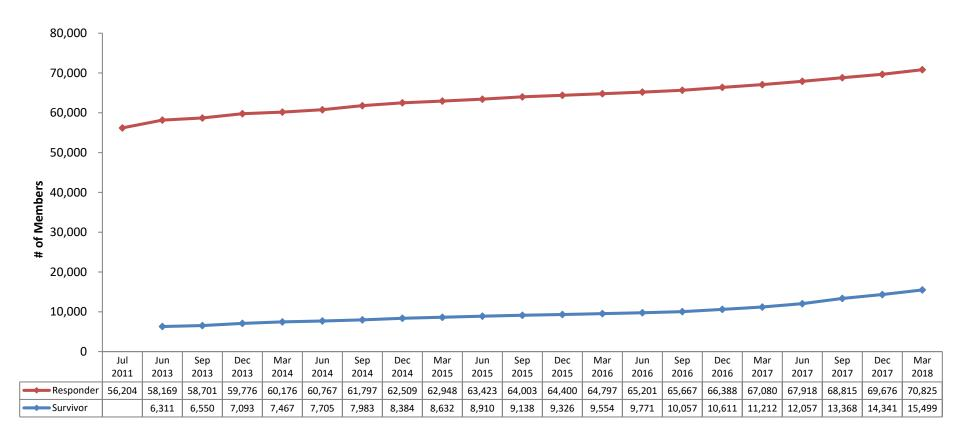
World Trade Center Health Program Program at a Glance

As of March 31st, 2018

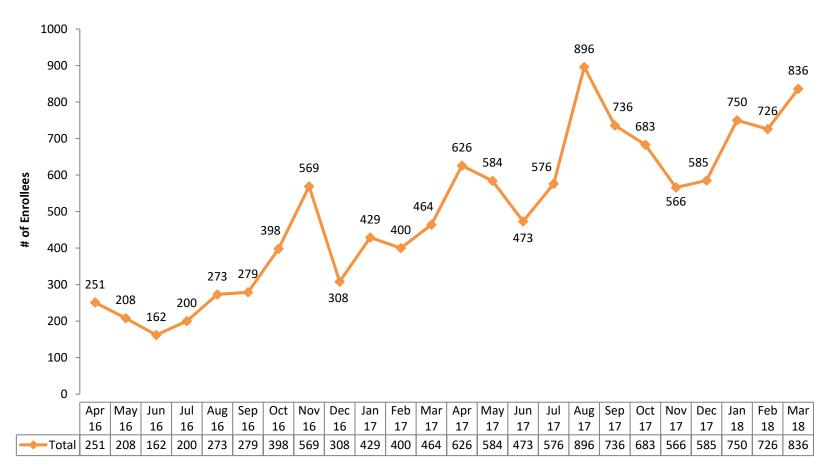
Below you will find general program information related to members enrolled and members certified for treatment of health conditions in the WTC Health Program.

Overall Enrollment: Responder and Survivor



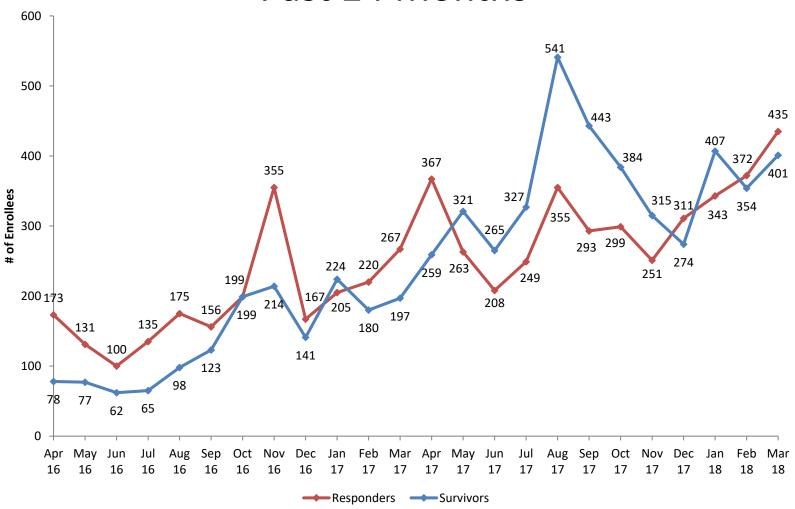
Note: The Program started on July 1, 2011, and at that time, 56,204 Responders were "grandfathered" from previous Federal activities. On September 29, 2011, 4,762 Survivors were likewise "grandfathered". The chart above depicts enrollment from the beginning of the Program, starting with "grandfathered" members and the cumulative addition of new members each quarter. The date labels correspond to the end of the quarter (i.e., March 2018 represents cumulative members through March 31st, 2018).

New Enrollees Past 24 Months

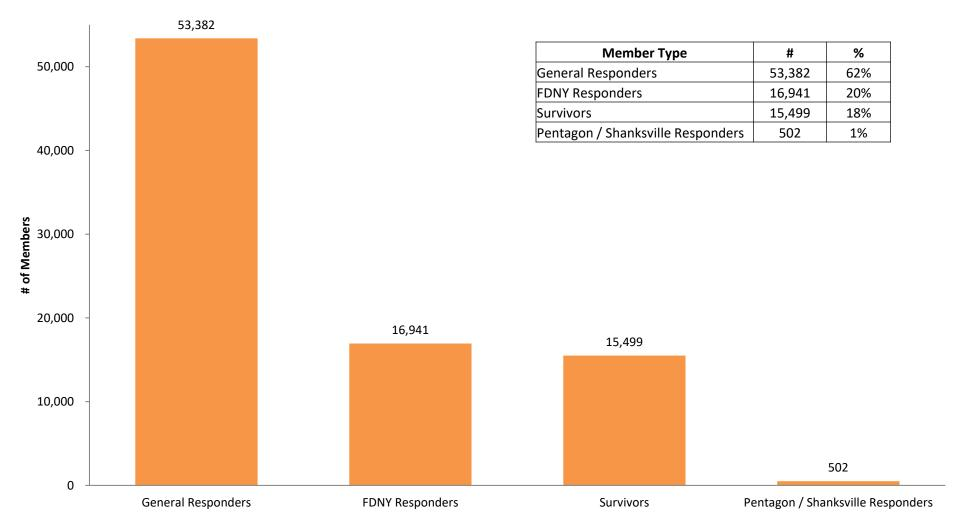


^{*} Monthly totals include Responders and Survivors.

New Enrollees Responders and Survivors Past 24 Months

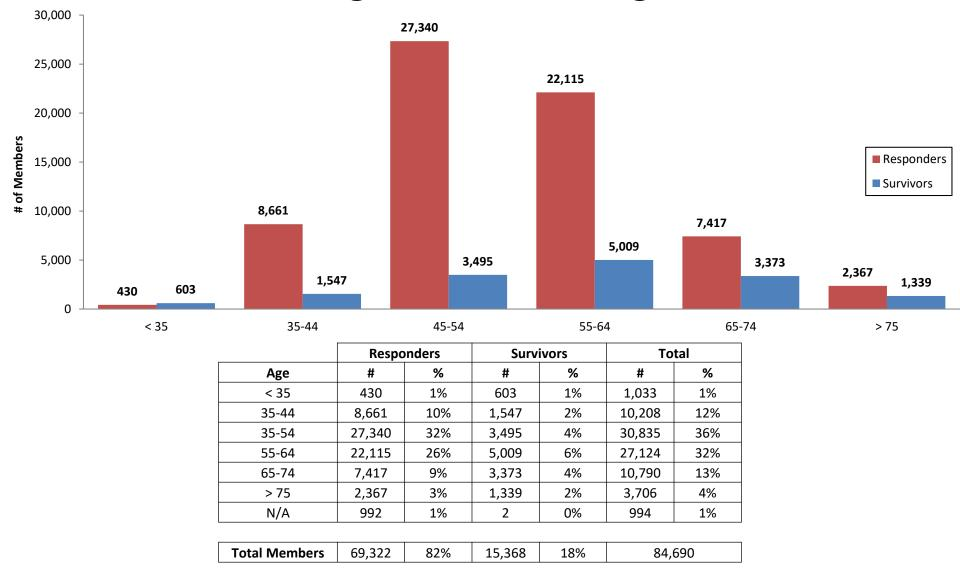


WTC Health Program Enrollment by Member Type



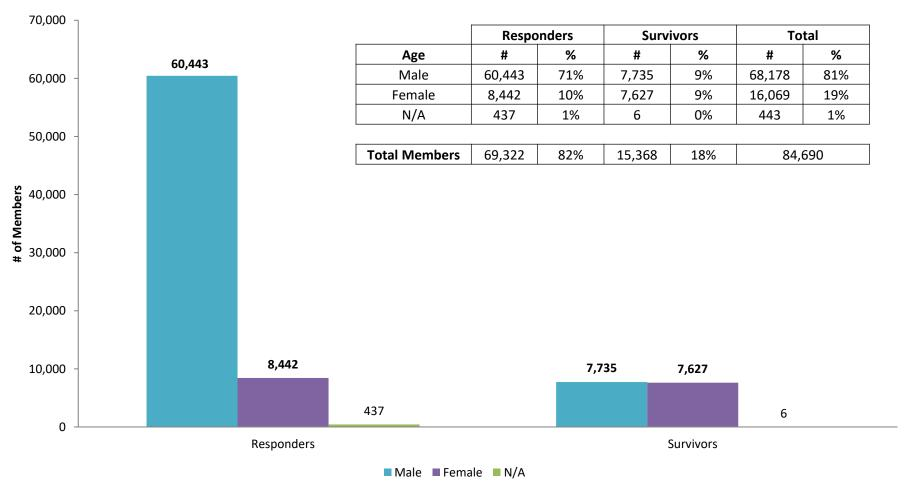
^{*} Of the total members, 1,634 are deceased.

WTC Health Program Member Age Distribution



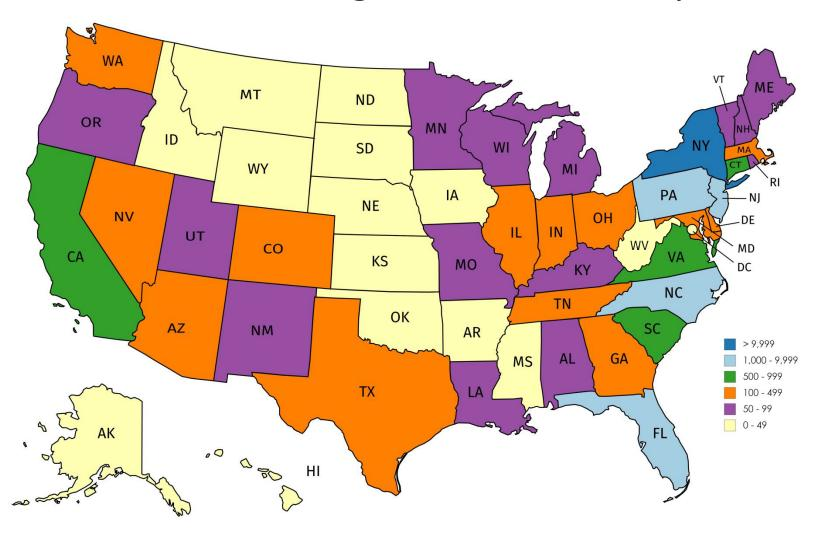
^{*} These Data do not include the 1,503 deceased Responders or 131 deceased Survivors

WTC Health Program Member Type by Gender



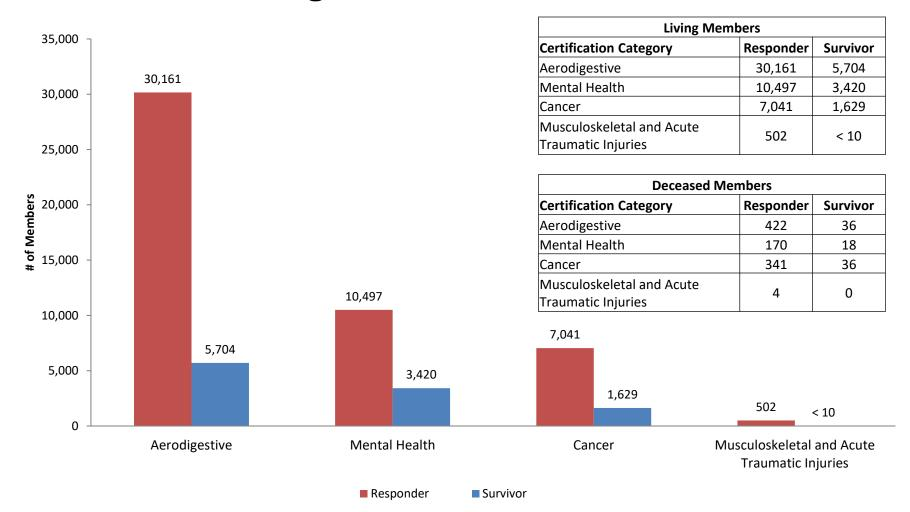
^{*} These Data do not include the 1,453 deceased Males or 181 deceased Females

WTC Health Program Enrollment by State



Note: Of the 84,690 members enrolled in the Program, 13,237 members are served through the Nationwide Provider Network.

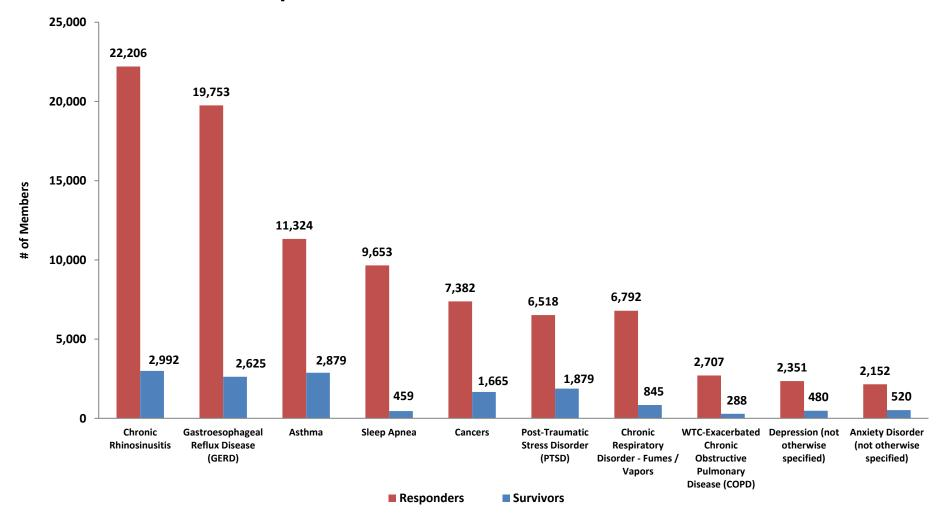
Members with Certifications by Zadroga Act Categories of Conditions



^{*} Individual members may have certifications in more than one category

^{*} Data in the bar chart represent living members only

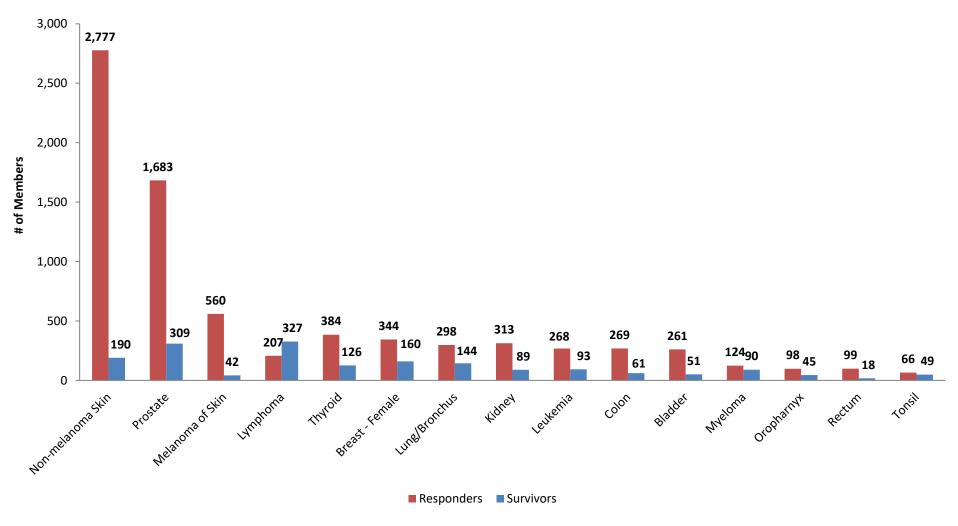
Top 10 Certified Conditions



^{*}Individual members may have certifications in more than one category.

^{* (}NOS) refers to "Not Otherwise Specified"

Top 15 Certified Cancers



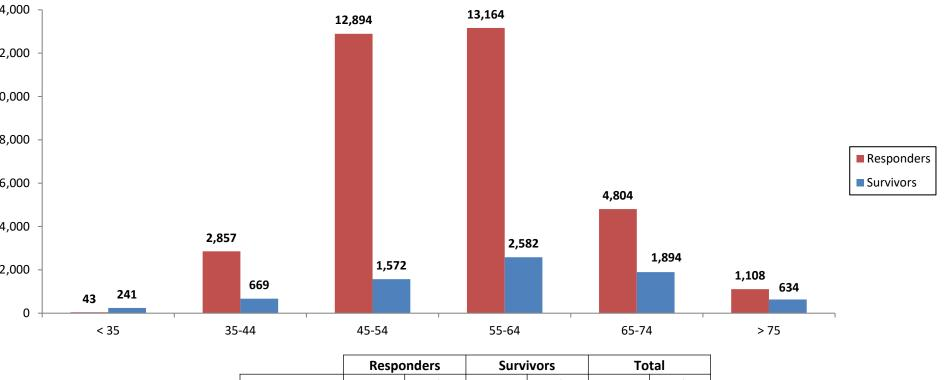
^{*}Individual members may have certifications in more than one category.

Number of Members with Only the Number of Certifications



^{* 43,183} members have one or more certifications, which is the sum of the numbers on the chart above

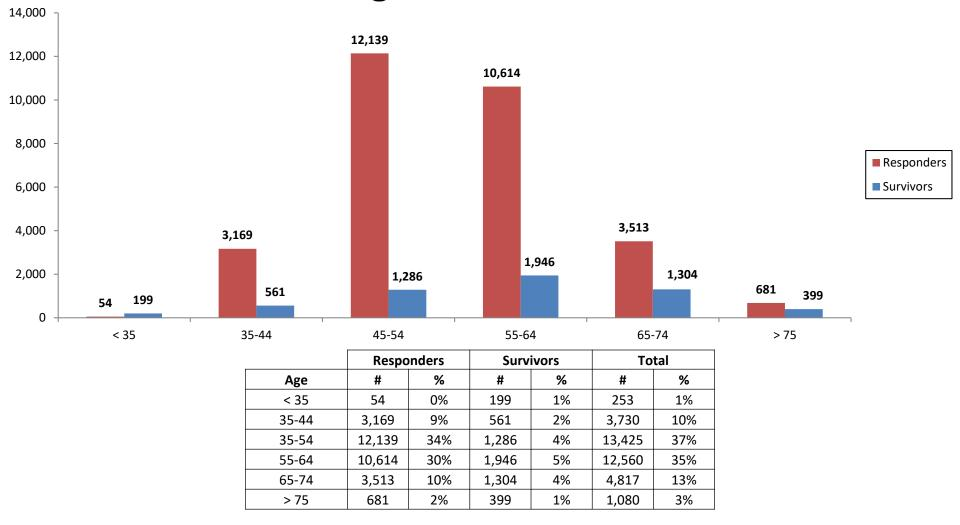
Members with Certifications Age Distribution*



	Responders		Survivors		Total	
Age	#	%	#	%	#	%
< 35	43	0%	241	1%	284	1%
35-44	2,857	7%	669	2%	3,526	8%
35-54	12,894	30%	1,572	4%	14,466	34%
55-64	13,164	31%	2,582	6%	15,746	37%
65-74	4,804	11%	1,894	4%	6,698	16%
> 75	1,108	3%	634	1%	1,742	4%

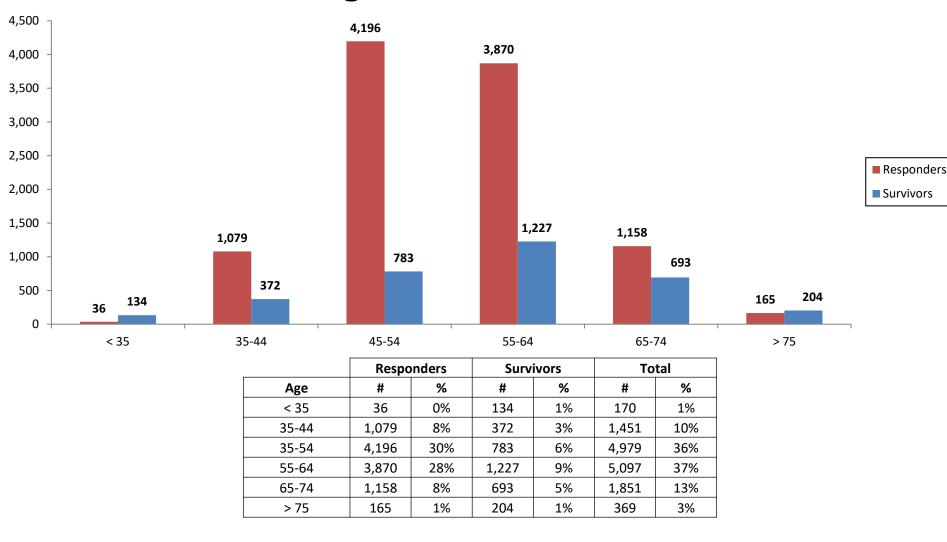
^{* 42,462} members have at least one certification. These data do not include the 721 deceased members who had certifications

Members with Aerodigestive Certifications Age Distribution*



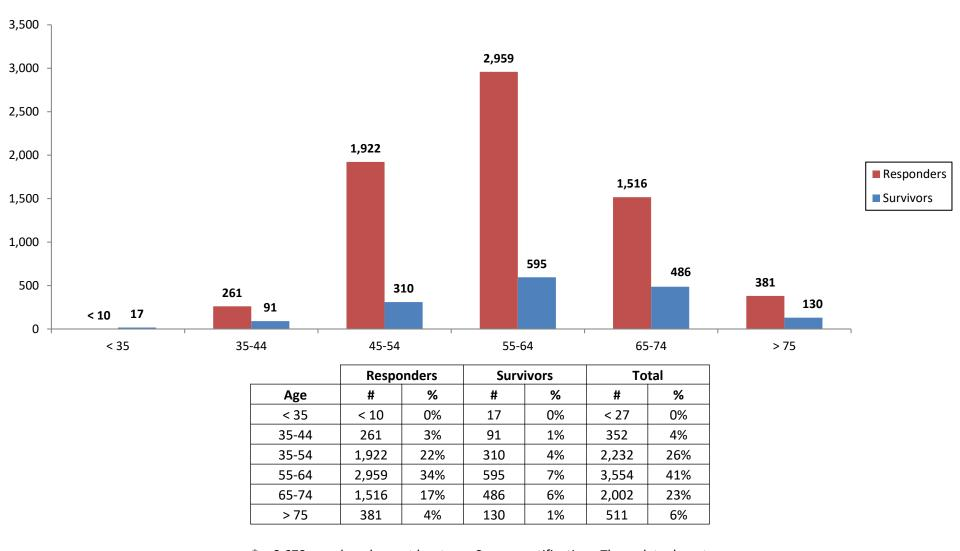
^{* 35,865} members have at least one Aerodigestive certification. These data do not include 458 deceased members who had Aerodigestive certifications.

Members with Mental Health Certifications Age Distribution*



^{* 13,917} members have at least one Mental Health certification. These data do not include 188 deceased members who had Mental Health certifications.

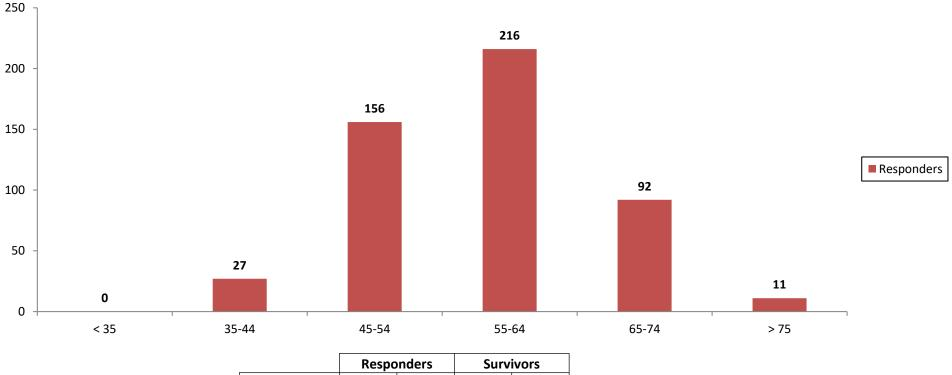
Members with Cancer Certifications Age Distribution*



^{* &}lt; 8,678 members have at least one Cancer certification. These data do not include 377 deceased members who had Cancer certifications.

Data current as of March 31st, 2018. For online access, visit www.cdc.gov/wtc/ataglance.html

Members with Musculoskeletal and Acute Traumatic Injuries Certifications Age Distribution*



	Respo	nders	Survivors		
Age	#	%	#	%	
< 35	0	0%	0	0%	
35-44	27	5%	< 10	0%	
35-54	156	31%	< 10	0%	
55-64	216	43%	< 10	0%	
65-74	92	18%	0	0%	
> 75	11	2%	0	0%	

^{* &}lt; 510 members have at least one Musculoskeletal certification. These data do not include 4 deceased members who had Musculoskeletal certifications.

Data current as of March 31st, 2018. For online access, visit www.cdc.gov/wtc/ataglance.html