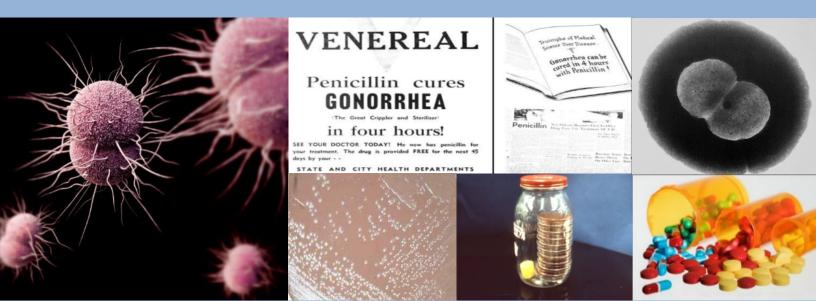
Gonococcal Isolate Surveillance Project (GISP) and Enhanced GISP (eGISP)



Protocol

September 2023

Table of Contents

Chapters:	Pag
Investigators	4
1.Introduction	
1.1. Background	5
1.2. GISP and eGISP Funded Jurisdictions	6
1.3. Objectives	7
2. Methods	8
3. Activities and Responsibilities	
3.1. Sentinel sites	9
3.2. ARLN laboratories	24
3.3. Centers for Disease Control and Prevention	27
4. General Project Issues	
4.1 Quality Assurance	29
4.2 Human Subjects	29
4.3 Office of Management & Budget	29
4.4 Publication of GISP/eGISP Data	29
4.5 Use of GISP/eGISP Isolates and Data	29
5. Clinical/Demographic Data Elements	21
5.1 Core GISP Data Elements	31
5.2 Enhanced GISP Data Elements	38
6. Contact Information and Mailing Addresses	
6.1 CDC Project Personnel	40
6.2 ARLN Project Laboratory Personnel	43

Tables and Figures:

Table 1. GISP and eGISP Jurisdictions and Sites	6
Table 2. Summary of Responsibilities and Timelines for Project Participants	8
Table 3. Manifest Data Elements	15
Table 4. Facility Location Codes	16
Figure 1. GISP/eGISP Manifest for N. gonorrhoeae	17
Figure 2. eGISP Manifest for N. meningitidis	17
Table 5. Sentinel Site Codes	19
Table 6. ARLN Assignments for GISP and eGISP (Part A)	24

Appendix:

A.	Naming Conventions	46
B.	Instructions for Use of CDC Private File Transfer Protocol (FTP) Site	47

Supplement:

A Collection of Protocols and Expectations for the CDC *Neisseria gonorrhoeae* Regional Antimicrobial Resistance Laboratory Network (Version 3, August 2021)

CDC Principal Investigators

Sancta St. Cyr, MD MPH

GISP Project Officer Surveillance & Data Science Branch Division of STD Prevention National Center for HIV, Viral Hepatitis, STD, and TB Prevention Centers for Disease Control and Prevention Atlanta, Georgia

Kristen Kreisel, PhD

Surveillance & Data Science Branch Division of STD Prevention National Center for HIV, Viral Hepatitis, STD, and TB Prevention Centers for Disease Control and Prevention Atlanta, Georgia

Myriam Bélanger, PhD

STD Laboratory Reference & Research Branch Division of STD Prevention National Center for HIV, Viral Hepatitis, STD, and TB Prevention Centers for Disease Control and Prevention Atlanta, Georgia

Matthew Schmerer, PhD

STD Laboratory Reference & Research Branch Division of STD Prevention National Center for HIV, Viral Hepatitis, STD, and TB Prevention Centers for Disease Control and Prevention Atlanta, Georgia

1. Introduction

1.1. Background

In 2021, gonorrhea was the second most common notifiable sexually transmitted infection in the United States (US) with 710,151cases reported to the Centers for Disease Control and Prevention (CDC). The treatment and control of infections due to *Neisseria gonorrhoeae* have been complicated by the organism's ability to acquire antimicrobial resistance. The Gonococcal Isolate Surveillance Project (GISP), established in 1986, has functioned as the national surveillance system of antibiotic resistant gonorrhea in the US. It was established not only to monitor susceptibility trends in *N. gonorrhoeae* strains, but also to function as a rational basis for the selection of gonococcal therapies. GISP data of susceptibility trends from male gonococcal urethral isolates have provided critical data for the CDC's STD Treatment Guidelines, directly informing gonorrhea treatment recommendations in 1989, 1993, 1998, 2002, 2006, 2007, 2010, 2012, 2015, 2020, and 2021.

In 2013, CDC released *Antibiotic Resistance Threats in the United States*, the first report to look at the burden and threats posed by antibiotic resistance on human health, which named antibiotic-resistant gonorrhea among the three most urgent threats of its kind in the country. This report was later updated in 2019 and maintained gonorrhea as one of its urgent threats in the US. In 2014, the White House developed the *National Strategy to Combat Antibiotic-Resistant Bacteria* (CARB), calling for the prevention, detection, and control of antibiotic resistance. Using CARB funds, the Antimicrobial Regional Laboratory Network (ARLN), a network of seven regional public health laboratories that provides cutting-edge antimicrobial resistance laboratory support, was established in 2016.

The CDC Division of STD Prevention (DSTDP) supports activities that aim to slow the development of antimicrobial-resistant (AMR) gonorrhea and prevent its spread. To build robust capacity for culture-based antimicrobial susceptibility testing (AST) and genomic sequencing of *N. gonorrhoeae* isolates, four laboratories in the ARLN were funded for *N. gonorrhoeae* activities. Starting in 2017, these four laboratories began functioning as the regional laboratories for GISP.

In 2017, GISP was also expanded in a subset of clinical sites to conduct *N. gonorrhoeae* surveillance in nonurethral isolates (i.e., pharyngeal, rectal, and endocervical isolates) and to evaluate the burden of urethritis/cervicitis associated with *N. meningitidis* through surveillance of urethral and non-urethral isolates. The Enhanced Gonococcal Isolate Surveillance Program (eGISP) was established to help understand if the pharynx and/or rectum may be anatomic niches that select for or foster resistance and to evaluate if gonococcal susceptibility patterns may vary between men and women.

Additionally, *Neisseria* species, including the two pathogens *N. gonorrhoeae* and *N. meningitidis*, have similar morphology on culture media and Gram stain, requiring species-specific confirmatory tests to distinguish between them. Given that *N. meningitidis* urethritis/cervicitis is not a reportable disease in the US, and that laboratories do not routinely test genitourinary specimens for *N. meningitidis*, additional data on the epidemiology and biology of *N. meningitidis* urethritis/cervicitis are needed.

In 2021, a new surveillance component was added to eGISP to include the evaluation of known resistanceassociated genetic markers from remnant nucleic acid amplification tests (NAAT). This molecular surveillance project was added to improve the identification of resistant gonorrhea in a culture-independent manner. Culture remains the best way to detect novel AMR mutations in gonorrhea, but molecular surveillance has the potential to increase resistant gonorrhea detection in the US, especially in locations without culture capacity.

GISP continues to be the core surveillance system in the US for resistant gonorrhea. Expanding GISP may improve the ability to detect changes in susceptibility patterns, detect resistant infections sooner and inform efforts to maximize surveillance specificity. This updated protocol supersedes all previous project protocols.

1.2. GISP and eGISP Funded Jurisdictions

The following state, territory, and city health departments successfully competed for funding under Epidemiology and Laboratory Capacity (ELC) Program CDC-RFA-CK19-1904 and were subsequently awarded funding in 2023 under the ELC Notice of Funding Opportunity announcement for GISP and eGISP (Part A and Part B) activities.

GISP jurisdictions are funded to monitor antimicrobial susceptibility of *N. gonorrhoeae* by collecting at least 25 urethral specimens each month from men with symptomatic gonococcal urethritis. While all participating jurisdictions are considered GISP sites, a subset of GISP sites (See Table 1. *GISP and eGISP Jurisdictions and sites*) have been additionally funded to participate in one or both eGISP activities, which include 1) the collection of extragenital specimens from men and women and endocervical specimens from women; and 2) the collection of remnant NAAT samples associated with submitted GISP and/or eGISP gonococcal cultures. Additionally, funded eGISP (Part A) sites may choose to also participate in the optional activities involving the collection of culture specimens presumed to be *N. meningitidis*.

State, territory, and city health departments that were awarded funding for Strengthening U.S. Response to Resistant Gonorrhea (SURRG) through the ELC Program CDC-RFA-CK19-1904 announcement follow similar protocols for the collection of urethral specimens from men with symptomatic gonococcal urethritis seeking care in STD clinics. The first 25 male urethral isolates from these sites are also included in GISP analyses.

ELC Jurisdiction	Sentinel Site	GISP culture-based surveillance	eGISP (Part A) culture-based surveillance	eGISP (Part B) molecular surveillance
Alabama	Birmingham	<i>√</i>	Surveinance	Sarvemanee
Alaska	Anchorage	✓		
Arizona	5		✓	
California	Orange County	✓	✓	
	San Diego	✓	✓	
	San Francisco	✓		
Chicago, IL	Chicago	✓		
Colorado	Denver	✓		
District of Columbia	Washington, D.C.	✓		
Hawaii	Honolulu	✓	✓	\checkmark
Indiana	Indianapolis	✓		
Los Angeles, CA	Los Angeles	✓		
Louisiana	New Orleans	✓	\checkmark	\checkmark
Maryland	Baltimore	✓		
Michigan	Pontiac	✓		\checkmark
Minnesota	Minneapolis	✓	✓	
Missouri	Kansas City	✓		
Nevada	Las Vegas	✓	✓	\checkmark
New Jersey	Camden/Paterson	✓		\checkmark
New Mexico	Albuquerque	✓		
New York	Buffalo	✓		
New York City, NY	New York City	✓		
North Carolina	Greensboro	✓		
Ohio	Cleveland	✓		

Table 1. GISP and eGISP Jurisdictions and Sites

	Columbus	√	\checkmark	
Oregon	Portland	✓		
Pennsylvania	Pittsburgh	✓		
Philadelphia, PA	Philadelphia	✓	\checkmark	
Texas	Dallas	✓		
Washington	Seattle	✓		
Wisconsin	Milwaukee	✓		

*All eGISP (Part A and Part B) sentinel sites are expected to participate in core GISP activities as described in the protocol.

1.3. Objectives

GISP (culture-based surveillance)

- 1. To monitor N. gonorrhoeae antimicrobial susceptibilities trends
- 2. To characterize male patients with urethral gonorrhea attending STD clinics, particularly those infected with *N. gonorrhoeae* that are not susceptible to recommended antimicrobials
- 3. To phenotypically characterize isolates to describe the diversity of *N. gonorrhoeae* antimicrobial resistance

eGISP (Part A: culture-based surveillance)

- 1. To monitor *N. gonorrhoeae* antimicrobial susceptibilities trends in male and female patients with extra-genital gonorrhea, and female patients with endocervical gonorrhea attending STD clinics
- 2. To characterize male patients with urethral gonorrhea, male and female patients with extra-genital gonorrhea, and female patients with endocervical gonorrhea attending STD clinics, particularly those infected with *N. gonorrhoeae* that are not susceptible to recommended antimicrobials
- 3. To phenotypically characterize isolates to describe the diversity of *N. gonorrhoeae* antimicrobial resistance in male and female patients with extra-genital gonorrhea, and female patients with endocervical gonorrhea attending STD clinics

eGISP (Part B: molecular surveillance)

- 1. To identify and monitor genetic markers associated with antimicrobial resistance in *N. gonorrhoeae* using remnant NAATs from males with urethral gonorrhea, females with endocervical gonorrhea, and males and females with extragenital gonorrhea.
- 2. To characterize male and female patients with genital and extragenital gonorrhea, particularly those infected with *N. gonorrhoeae* that demonstrate genetic mutations associated with antimicrobial resistance to recommended therapies

eGISP (Part A: optional activity)

- 1. To evaluate the burden of urethritis and cervicitis associated with N. meningitidis
- 2. To characterize male patients with urethral and/or extra-genital *N. meningitidis*, and female patients with endocervical and/or extra-genital *N. meningitidis*
- 3. To characterize isolates from different anatomic sites, to describe the strain diversity and antimicrobial susceptibility patterns of selected *N. meningitidis* isolates among this population

2. Methods

GISP and eGISP are collaborations between the CDC Division of STD Prevention (DSTDP): Surveillance & Data Science Branch (SDSB) and the STD Laboratory Reference & Research Branch (STDLRRB); Antibiotic Resistance Laboratory Network (ARLN) regional laboratories; and selected U.S. public health STD programs and associated STD specialty care clinics and local public health laboratories ("sentinel sites"). The responsibilities of each group of participants are detailed in this protocol.

GISP analyses are based on clinical, demographic, and isolate antimicrobial susceptibility data from the first 25 symptomatic male patients attending participating sentinel sites each month who have been identified to have a positive urethral culture for *N. gonorrhoeae*.

eGISP (Part A) analyses are based on clinical, demographic, and isolate antimicrobial susceptibility data from the following:

- Isolates from the first 25 symptomatic male patients attending participating sentinel sites each month who have been identified to have a positive urethral gonococcal culture and a positive urethral/urine gonorrhea nucleic acid amplification test (NAAT) specimen
- Isolates from the first 25 male and female patients attending participating sentinel sites each month who have been identified as having a positive pharyngeal and /or rectal gonococcal culture and a corresponding positive pharyngeal and/or rectal gonorrhea NAAT
- Isolates from the first 25 female patients attending participating sentinel sites each month who have been identified as having positive endocervical gonococcal culture and NAAT. A urine specimen or vaginal specimen for NAAT is acceptable.
- All urethral and rectal isolates from male patients and all endocervical and rectal isolates from female patients that demonstrate bacterial growth by culture consistent with *Neisseria* species, but with negative gonorrhea NAAT results, and are suspected to be *N. meningitidis* (optional eGISP Part A activity)

eGISP (Part B) analyses are based on antimicrobial resistance-associated mutations data from molecular testing of remnant NAAT samples corresponding to submitted gonorrhea-positive cultures from GISP or eGISP (Part A: culture-based surveillance).

See section 3.1.2.1 on Target populations for isolate collection.

3. Activities and Responsibilities

Project Participant	Activity	Timeline
Sentinel Sites	Clinical and Demographic Data: Collect clinical and demographic data and submit to CDC (via SAMS)	Monthly- No more than 4 weeks after the end of the month of collection
	Manifest: Complete and submit shipping manifest to assigned ARLN (Include hardcopy of manifest in box with the isolates; transmit electronic copy via FTP or ARLN Lab Web Portal)	Monthly- no later than the first Monday of the month following the month of collection
	Isolates: Collect and submit <i>N. gonorrhoeae</i> isolates to assigned ARLN laboratory (Include hardcopy of manifest in box)	Monthly - no later than the first Monday of the month following the month of collection
	Isolates (Optional eGISP Part A activity): Collect and submit <i>N. meningitidis</i> isolates to CDC STD	Monthly

Table 2. Summary of Responsibilities and Timelines for Project Participants

	Laboratory Reference & Research Branch (STDLRRB)	
	(include hardcopy of manifest in box)	
	Remnant NAATs:	Monthly
	Collect and submit remnant NAAT samples corresponding to GISP or eGISP gonorrhea-positive isolates directly to CDC STDLRRB (include hardcopy of manifest in box)	honding
	Annual Progress Report: Complete and submit annual progress report to ELC Program CDC-RFA-CK19-1904	Annually
	1	
ARLN Laboratory	Testing of Isolates: Perform antimicrobial susceptibility testing on all submitted isolates	Within 3 weeks of receipt of isolates
	Susceptibility Test Data: Alert results and batched results should be reported to CDC and sentinel sites	Alert results: within 24 hours of confirmation Batched results: monthly
	Shipping of Batched Alert Isolates: Ship batched alert isolates to CDC	Quarterly
	Shipping of Selected Quick-Send Isolates: Ship quick-send isolates to CDC	Ad Hoc
	Shipping of Archive Isolates: Ship all isolates for archive to CDC	Bianually
	Shipping of Possible <i>N. meningitidis</i> Isolates: Ship all <i>N. meningitidis</i> identified at the ARLN lab to CDC	Monthly
CDC	Testing of Domnant NA A Tes	Quantanly
CDC	Testing of Remnant NAATs: Perform testing of select known resistance- associated molecular markers on all submitted remnant NAAT samples	Quarterly
	Data Files for Sentinel Sites: Provide sentinel sites with electronic GISP and eGISP data file	Upon request for prior year data after August
	Annual Sentinel Site Reports: Publish annual GISP Profiles and eGISP Sentinel Site Reports and make them available to all sites	Fall/Winter following the year of isolate collection

3.1. Sentinel Sites

3.1.1. Overview

GISP (culture-based surveillance)

A GISP sentinel site is responsible for the monthly collection and submission of the first 25 urethral gonococcal isolates from symptomatic men to its assigned ARLN regional laboratory. Clinical/demographic data on GISP patients are also collected by GISP sentinel sites and submitted to CDC monthly.

To participate in GISP, the sentinel STD specialty care clinics are required to routinely use gonococcal culture in lieu of or in addition to non-culture testing (i.e., NAAT) on all eligible patients.

At each GISP sentinel site, a primary point of contact (POC) is identified for communication with CDC. The GISP sentinel site POC coordinates with clinical and laboratory staff at the sentinel site responsible for isolate collection and staff responsible for clinical/demographic data collection. The sentinel site GISP POC should ensure that GISP timelines are followed and that isolates are sent to the assigned ARLN laboratory and the clinical/demographic data are sent to CDC.

eGISP (Part A: culture-based surveillance)

In addition to GISP activities, an eGISP (Part A) sentinel site is responsible for the monthly collection and submission of isolates to its assigned ARLN regional laboratory including:

- Isolates from the first 25 male and female patients attending participating sentinel sites each month who have been identified as having a positive pharyngeal and/or rectal gonococcal culture and a corresponding positive pharyngeal and/or rectal gonorrhea NAAT
- Isolates from the first 25 female patients attending participating sentinel sites each month who have been identified as having positive endocervical gonococcal culture and NAAT. A urine specimen or vaginal specimen for NAAT is acceptable.
- All urethral and rectal isolates from male patients and all endocervical and rectal isolates from female patients that demonstrate bacterial growth by culture consistent with *Neisseria* species, but with negative gonorrhea NAAT results, and are suspected to be *N. meningitidis* (optional eGISP Part A activity)

To participate in eGISP (Part A), the sentinel STD specialty care clinics are required to routinely use gonococcal culture in addition to non-culture testing (i.e., NAAT) on all eligible patients. Clinical/demographic data on eGISP patients are collected by eGISP sentinel sites and submitted to CDC monthly.

At each eGISP (Part A) sentinel site, a primary point of contact (POC) is identified for communication with CDC; this is generally the same POC for GISP activities at the sentinel site. The sentinel site eGISP POC coordinates with clinical and laboratory staff at the sentinel site responsible for isolate collection and staff responsible for clinical/demographic data collection. The sentinel site POC should ensure that GISP and eGISP timelines are followed and that isolates are sent to the assigned ARLN laboratory or the CDC STDLRRB (for *N. meningitidis* **optional eGISP Part A activity**) and the clinical/demographic data are sent to CDC.

eGISP (Part B: molecular surveillance)

An eGISP (Part B) sentinel site is responsible for the monthly collection and submission of remnant NAAT samples corresponding to all submitted GISP or eGISP (PartA) gonococcal isolates directly to CDC. All eGISP (Part B) sites must participate in all GISP activities including the monthly collection and submission of the first 25 urethral gonococcal isolates from symptomatic men and the associated clinical/demographic data on all GISP patients. In addition to GISP activities, eGISP (Part B) sentinel sites must collect a NAAT sample from the same patient at the same clinic visit as the gonococcal culture collection for GISP. Some eGISP (Part B) sentinel sites may also be selected to participate in eGISP (Part A), which includes the collection of gonococcal isolates from the first 25 female patients with genital infections and the first 25 female or male patients with extragenital infections each month. The collection of gonococcal cultures and corresponding NAAT samples are required activities in eGISP (Part A). For eGISP (Part B) sentinel sites, all remnant NAAT samples corresponding to a GISP or an eGISP gonococcal culture, regardless of NAAT result, should be submitted monthly to CDC for molecular testing of known resistance-associated mutations.

To participate in eGISP (Part B), the sentinel STD specialty care clinics are required to routinely conduct gonococcal culture-independent testing (i.e., NAAT) on all eligible patients.

At each eGISP (Part B) sentinel site, a primary point of contact (POC) is identified for communication with CDC; this is generally the same POC for GISP or eGISP (Part A) activities at the sentinel site. The sentinel site POC coordinates with clinical and laboratory staff at the sentinel site responsible for remnant NAAT sample collection. The sentinel site POC should ensure that GISP and eGISP timelines are followed and that remnant NAAT samples are sent to the CDC STDLRRB.

3.1.2. Sentinel Site Specimen Collection, Handling, and Shipping of Isolates and Assignment of Person and Isolate Identifiers

3.1.2.1. Sentinel Site Specimen Collection: Target Populations

<u>GISP</u>

Urethral specimens (based on a presumptive* or confirmed *N. gonorrhoeae* identification) are collected from the first 25 men with urethral gonococcal infection who present with symptomatic urethritis each month. Because there may be occasional month-to-month variability in the number of isolates submitted, a sentinel site may provide more than 25 isolates in any given month to make up for providing fewer than 25 isolates in other months; the overall goal is for each sentinel site to provide at least 300 isolates per year.

*A presumptive identification of *N. gonorrhoeae* is based on the following criteria: (i) growth of typical appearing colonies with typical morphologies (e.g., small, transparent) on a selective medium such as Thayer-Martin at 35° C to 36.5° C in 5% CO₂, (ii) a positive oxidase test, and (iii) the observation of Gram-negative, oxidase-positive diplococci in stained smears.

eGISP (Part A: culture-based surveillance)

Urethral specimens (based on a presumptive* or confirmed *N. gonorrhoeae* identification) are collected from the first 25 men with symptomatic urethral gonococcal infection each month. These are the same men that are included for GISP. Therefore, no additional male urethral isolates are needed from sites participating in eGISP (Part A) activities.

Rectal and pharyngeal isolates are collected from consecutive men and women presenting in the clinic who report rectal and/or pharyngeal exposure who are having a NAAT performed until 25 rectal and/or pharyngeal isolates identified as *N. gonorrhoeae* have been collected. Endocervical isolates are collected from consecutive women who present to the clinic who undergo pelvic examinations and are likely to be infected with *N. gonorrhoeae*, including those with mucopurulent cervicitis, known contacts to gonorrhea, and those with positive NAAT result at any site of interest returning for treatment until 25 endocervical isolates identified as *N. gonorrhoeae* have been collected.

Urethral, endocervical or rectal specimens suspected of being possible N. *meningitidis*[#] isolates are collected from men and women each month. (optional eGISP- Part A activity)

*A presumptive identification of *N. gonorrhoeae* is based on the following criteria: (i) growth of typical appearing colonies with typical morphologies (e.g., small, transparent) on a selective medium such as Thayer-Martin at 35° C to 36.5° C in 5% CO₂, (ii) a positive oxidase test, and (iii) the observation of Gram-negative, oxidase-positive diplococci in stained smears.

#A possible *N. meningitidis* isolate is based on the following criteria: criteria i-iii for a presumptive *N. gonorrhoeae* isolate and (iv) negative NAAT result. In the case of urethral specimen, isolates will have Gram-negative intracellular diplococci (GNID) by microscopy, but negative gonorrhea NAAT results ("discordant results").

eGISP (Part B: molecular surveillance)

Corresponding NAAT samples are collected from the same patients, at the same anatomic site, and at the same clinic visit as the urethral specimens or endocervical/vaginal, rectal, or pharyngeal specimens collected through GISP and eGISP (Part A). After sentinel sites evaluate collected NAAT samples for gonococcal infection, all remnant NAAT samples corresponding to a positive GISP or eGISP gonococcal culture, regardless of NAAT result, should be submitted monthly directly to CDC for molecular testing of select known resistance- associated mutations for ceftriaxone, cefixime, azithromycin and ciprofloxacin.

3.1.2.2. Sentinel Site Specimen Collection : Techniques

In order to improve the recovery of viable culture, it is recommended that two swabs be used to collect the sample at the aforementioned anatomical sites. One swab is for culture recovery by rolling the swab across the center of the modified Thayer-Martin plate. Then, with the same sampling swab, perform a continuous (zigzag) streak down and away from the inoculated-center line. Additional streaking (with a sterile inoculating loop) from the Z-line may be performed to get isolated colonies. The first swab can then be used for Gram stain procedure. The second swab may be used for NAAT analysis. In cases where two swabs cannot be obtained, it is recommended that the lone specimen-swab be processed in the following order. First, the specimen swab is used for plate inoculation by rolling the swab across the modified Thayer-Martin plate. With a sterile inoculating loop, perform a continuous (zigzag) streak down and away from the inoculated-center line. After inoculating the plate for culture, the specimen swab can be used for making a Gram stain smear. Make a smear on a glass slide using the tip-area of the specimen swab. Use this smear for Gram stain analysis. Finally, drop the specimen swab into NAAT collection/buffer tube for NAAT analysis.

3.1.2.3. Sentinel Site Laboratory Handling

Isolates should be sub-cultured from the selective primary medium to a non-inhibitory medium, e.g., chocolate agar with 1% IsoVitaleX to obtain a pure culture of the isolate. If the sub-cultured isolate is not pure, serial subcultures of individual colonies must be performed until a pure culture is obtained. After 18 to 20 hours of incubation, growth from the pure culture is suspended heavily in trypticase soy broth containing 20% (v/v) glycerol and placed in a liquid nitrogen suitable cryogenic vial made from polypropylene (not glass vial); duplicate frozen cultures of each isolate are prepared. Each vial must have at least 0.5 ml of bacterial culture.

- * For GISP only sentinel site isolates, all cryovials should be labeled using the GISP ID.
- For GISP/eGISP (Part A) sentinel site isolates, all cryovials should be labeled using the eGISP/SURRG specimen ID.
- For eGISP (Part B) sentinel site remnant NAAT samples, all tubes should be labeled using the ID of the corresponding culture:
 - GISP ID if only participating in GISP/eGISP (Part B) or
 - eGISP/SURRG specimen ID if participating in GISP/eGISP (Part A and Part B)

(See 3.1.2.5. Sentinel Site Assignment of Person and Specimen Identifiers).

Isolates should be frozen to -70° C if possible. If a -70° C freezer is not available, isolates may be frozen to -20° C (freezer/dry ice chest) until shipped to the regional laboratory; isolates to be shipped must be placed in the coldest sections of the -20° C freezer (not in the door or at the front of a shelf) and should be stored in containers separate from any other frozen gonococcal cultures (including separate from duplicate frozen specimens). Whenever possible, suspect *N. meningitidis* isolates should be stored at -70° C to maintain good culture viability. Please do not use Microbank (beads) for freezer stock. GISP/eGISP isolates should not be subjected to changes in temperature, which may result in loss of viability during storage. A frost-free freezer should not be used. Duplicates must be kept until the assigned ARLN Laboratory or CDC's STD Laboratory Reference & Research Branch (STDLRRB) confirms viability of isolate.

Remnant NAAT samples should be frozen at -70° C. If a -70° C freezer is not available, remnant NAAT samples may be frozen at -20° C (freezer/dry ice chest) until shipped directly to CDC; remnant NAAT samples to be shipped must be placed in the coldest sections of the -20° C freezer (not in the door or at the front of a shelf) and should be stored in containers separate from frozen gonococcal cultures.

Biosafety Recommendations

When working with unknown isolates, laboratories should always practice universal precautions while handling any material of human origin. When handling confirmed *N. meningitidis* isolates, laboratories should follow BSL-2 standard practices which include the use of a non-recirculating biological safety cabinet (BSC) and appropriate personal protective equipment (PPE), disposable closed front laboratory coat, gloves, and eye protection. When a BSC is not available, the recommended PPE includes a fit-tested N95. Laboratories should conduct a risk assessment and identify risk mitigation strategies specific to their program, procedures, and facilities.

Licensed vaccines to protect against *N. meningitidis* serogroups A, B, C, Y, and W are available. There are no licensed vaccines available for non-groupable *N. meningitidis*.

3.1.2.4. Sentinel Site Laboratory Isolate Packaging and Shipping

Isolate (GISP and eGISP Part A) and remnant NAAT (eGISP Part B) shipments should be packaged and sent in compliance with International Air Transport Association's (IATA) "Category B", the regulatory practices followed by FedEx, ARLN's and CDC's contracted transport carrier.

Isolates (GISP and eGISP Part A) and remnant NAAT samples (eGISP Part B) should be packed in two leakproof containers and packed in insulated Styrofoam containers with at least 10 pounds of dry ice. Shipping containers are provided by the assigned ARLN laboratory. All laboratories will return shipping containers to sites within one week of receipt.

Shipment of *N. gonorrhoeae* isolates: Isolates of *N. gonorrhoeae* should be batched to ship monthly. Sentinel sites should ship *N. gonorrhoeae* GISP and eGISP isolates to the assigned ARLN laboratory on a Monday, Tuesday, or Wednesday only. They should ship no later than the first Monday of the month following the month of isolation of pure colonies and receipt of NAAT results. Isolates should not accumulate for more than one month and then be shipped together because this prevents the ARLN laboratory from completing the susceptibility testing on schedule. For all *N. gonorrhoeae* isolate transfers, a shipping manifest should be placed in the shipping container, and the ARLN POC should be notified by email in advance to shipping of isolates. (See *3.1.2.4. Sentinel Site Laboratory Manifest Preparation and Submission*).

Isolates are shipped at no cost to the grantee using the ARLN FedEx account. ARLN labs should coordinate shipments with submitting sites using their own established shipment management protocols (e.g., providing prepaid shipping labels or a username and password to book shipments). Submitting sites must coordinate with their ARLN laboratory POC to obtain instructions for shipping. (See Chapter 6: *Contact Information and Mailing Addresses*).

Shipment of possible *N. meningitidis* isolates (Optional eGISP Part A activity): Isolates of possible *N. meningitidis* eGISP isolates to the STDLRRB at CDC on a Monday, Tuesday or Wednesday only. Avoid shipping specimens the day before or on holidays, including federal holidays. A *N. meningitidis* shipping manifest should be uploaded electronically for transmission to STDLRRB, a hard copy of the shipping manifest should be placed in the shipping container, and the STDLRRB POC should be notified by email in advance of shipping manifest should be placed in the shipping of isolates. (See *3.1.2.4. Sentinel Site Laboratory Manifest Preparation and Submission*). A hard copy of the shipping manifest should be placed to shipping of isolates. (See *3.1.2.4. Sentinel Site Laboratory Manifest Preparation and Submission*). A hard copy of the shipping manifest should be placed in the shipping container, and the *N. meningitidis* POCs should be notified by email in advance to shipping of isolates. (See *3.1.2.4. Sentinel Site Laboratory Manifest Preparation and Submission*). If the NAAT sample for gonorrhea is negative and the isolate does not demonstrate bacterial growth consistent with *Neisseria* spp., the isolate should not be shipped to CDC. Isolates are shipped at no cost to the grantee using the ARLN FedEx account used to ship *N. gonorrhoeae* GISP and eGISP isolates.

Shipment of remnant NAAT samples (eGISP Part B only): Remnant NAAT samples of corresponding *N. gonorrhoeae* isolates should be batched to ship monthly. Sentinel sites should ship all remnant NAAT samples corresponding to *N. gonorrhoeae* GISP and eGISP (Part A) isolates to the STDLRRB at CDC on a Monday, Tuesday or Wednesday only. Avoid shipping remnant NAAT samples the day before or on holidays, including

federal holidays. The shipping manifest used for the submission of gonococcal cultures can be used for the submission of remnant NAAT samples, as long as the sample IDs on the manifest correspond to the sample IDs included on the remnant NAAT sample tubes. A hard copy of the shipping manifest should be placed in the shipping container with the remnant NAAT samples, and the CDC STDLRRB POCs should be notified by email in advance of shipping of remnant NAAT samples. (See *3.1.2.4. Sentinel Site Laboratory Manifest Preparation and Submission*). If the corresponding gonococcal isolate is sent to the ARLN, the remnant NAAT sample, regardless of gonococcal NAAT result, should be shipped to CDC. The cost of shipping the remnant NAAT samples to STDLRRB are covered by the sentinel site using eGISP (Part B) funding awards.

3.1.2.5. Sentinel Site Laboratory Manifest Preparation and Submission

As the ARLN laboratories conduct susceptibility testing of *N. gonorrhoeae* isolates from multiple projects (e.g., SURRG, GISP, and eGISP), a single manifest format is used (See Figure 1. GISP/eGISP Manifest for *N. gonorrhoeae*). For sites participating in eGISP (Part B), this same manifest can be used for the shipment of remnant NAAT samples to CDC, as long as the specimen IDs listed on the manifest are the same as the specimen IDs included on the remnant NAAT tubes. Sites should review the Manifest for *N. gonorrhoeae* prior to submission to make sure all listed gonococcal samples are associated with a remnant NAAT sample. A second manifest format is used for shipping *N. meningitidis* isolates as part of the optional eGISP (Part A) activities (Figure 2. eGISP Manifest for *N. meningitidis*).

The manifests identify the variables that are required to be provided with the isolate's shipment. Required variables vary by project; sentinel sites participating in GISP only or GISP/eGISP (Part B) only are required to complete the sections of the manifest under the label "GISP sites only" and sentinel sites participating in both GISP/eGISP (Part A) or GISP/eGISP (Part A and Part B) are required to complete the sections of the manifest under the label "GISP sites *Data Elements* and Table 4. *Facility Location Codes*). Printed copies of the completed manifests should be included with each isolate and remnant NAAT sample shipment.

The table below summarizes the data elements required to be included on all shipping manifests (paper and electronic) submitted for GISP and eGISP *N. gonorrhoeae* isolates, GISP and eGISP remnant NAAT samples, as well as the data elements required to be included for eGISP *N. meningitidis* isolates (**optional eGISP activity**).

Table 3. Manifest Data Elements

Required for	Data Element Name	Data Element Description			
eGISP (Part A) sites	eGISP/SURRG specimen ID*	Site-created ID consisting of 3 letter sentinel site code (coded, see below) + local public health lab accession number, with no spaces or hyphens, e.g. DEN2372001			
eGISP (Part A) sites	Patient ID	Patient identifier generated at the clinic/lab that is not a medical record number and does not contain personally identifiable information			
eGISP (Part A) sites	Specimen source	Anatomic site of specimen; 2 characters max U = Urethral V = Vaginal E = Endocervical R = Rectal P = Pharyngeal NC = Not Captured			
eGISP (Part A) sites	Specimen collection date	Date of specimen collection; 10 characters (MM/DD/YYYY)			
eGISP (Part A) sites	Gender	Patient gender; numeric, 1 digit code 1=Male 2=Female 3=Trans Male 4=Trans Female 5=Non-binary/Trans Other 9=Unknown			
eGISP (Part A) sites (participating in optional Nm activity)	Possible Nm	Yes= Isolate may be <i>N. meningitidis</i> No= Isolate has been positively identified as <i>N. gonorrhoeae</i>			
eGISP (Part A) sites	Age	Patient age (in years; no decimals; 3 digits max)			
All GISP/eGISP sites	Patient date of birth	Patient date of birth; 10 characters (MM/DD/YYYY) Not transmitted to CDC			
All GISP/eGISP sites	Facility location	Clinic where specimen was collected (see Table 4. Facility Location Codes)			
All GISP/eGISP sites	GISP specimen ID	For all GISP sites, monthly submission specimen number consisting of sentinel site code + YRMO (YYYYMM of isolate submission date) + isolate number (01 through 50), separated by hyphens e.g., NYC-202303-04			

*Although eGISP (Part A) sites are not part of SURRG, to minimize the number of identifiers on the shipping manifest and in the ARLN laboratory information system, one specimen ID type (eGISP/SURRG ID) is used for both eGISP (Part A) and SURRG activities

Table 4. Facility Location Codes

Facility State	Submitting Facility	Facility Code
NM	Albuquerque	ALB-01
AK	Anchorage	ANC-01
MD	Baltimore	BAL-01
AL	Birmingham	BHM-01
NY	Buffalo	BUF-01
NJ	Camden/Paterson	CAM-01
IL	Chicago (Lakeview)	CHI-01
IL	Chicago (South Austin)	CHI-03
OH	Cleveland	CLE-01
OH	Columbus	COL-01
TX	Dallas	DAL-01
CO	Denver	DEN-01
NC	Greensboro	GRB-01
HI	Honolulu	HON-01
IN	Indianapolis	IND-01
MO	Kansas City	KCY-01
NV	Las Vegas	LVG-01
CA	Los Angeles	LA1-01
CA	Los Angeles	LA2-01
WI	Milwaukee	MIL-01
MN	Minneapolis	MIN-01
LA	New Orleans (Delgado)	NOR-01
LA	New Orleans (CrescentCare)	NOR-02
NY	New York City	NYC-01
CA	Orange County	ORA-01
PA	Philadelphia	PHI-01
AZ	Phoenix	PHX-01
PA	Pittsburgh	PIT-01
MI	Pontiac	PON-01
OR	Portland	POR-01
CA	San Diego	SDG-01
CA	San Francisco	SFO-01
WA	Seattle	SEA-01
DC	Washington D.C.	WDC-01

For *N. gonorrhoeae* **isolates:** A printed copy of the completed *N. gonorrhoeae* GISP/eGISP shipping manifest should be included with each isolate shipment. Participating eGISP (Part B) sites should edit the manifest to reflect any missing or unavailable remnant NAAT samples prior to printing a hard copy and including it in the remnant NAAT samples shipment box. An electronic version of the manifest should be submitted to the ARLN or CDC (eGISP Part B remnant NAAT samples) lab through the file transfer protocol (FTP) site or the ARLN Lab Web Portal.

Figure 1. GISP/eGISP Manifest for N. gonorrhoeae

- Var	istructions: This form should be completed for all isolate shipments to your assigned ARLN laboratory & a printed copy should be included with your shipment. Ariables are specific for each project, please follow the guidance below and ensure variables are formatted correctly (see examples provided). If more than 50 isolates are sent in a shipment, please add additional rows to spreadsheet prior to completion.										
lin	ical site(s):			Ship Date:]	# of isolat	tes in ship	ment:		
										GISP only	sites
						eGISP sites					
				SI	JRRG only sites						
	Jurisdiction Public Health Lab	SURRG/eGISP Specimen ID	Patient ID	Specimen Source	GISP & SURRO Specimen Collection date	Gender	Possible Nm*	AGE	Patient DOB	Facility location	GISP ID
6 ar**	Jurisdiction_PHL	SURRG_Spec_ID	Patient_ID	Specimen_type	Specimen_collection_date	Patient_Gender	NIA	Patient_age	Patient_DO B	GC_facility_code	GISP_Spec_ID
x.	SFL	SFOCC170107918	285962	U	8/27/2017	1	No	20	8/1/1997	SFO-01	SFO-201708-
1											
2											
3											
4											
5 6											
0											
8											
9											
10											
11											
12											
13											
14											
15											

*<u>Note</u>: this manifest can be used for the submission and shipment of eGISP (Part B) remnant NAAT samples. - For GISP only sites: please complete manifest as "GISP only sites"

- For GISP/eGISP (Part B only) sites: please complete manifest as "GISP only sites"
- For GISP/eGISP (Part A) sites: please complete manifest as "GISP & eGISP sites"
- For GISP/eGISP (Part A and Part B) sites: please complete manifest as "GISP & eGISP sites"

For possible *N. meningitidis* **isolates (Optional: eGISP):** A printed copy of the completed *N. meningitidis* eGISP shipping manifest should be included with each *N. meningitidis* isolate shipment. An electronic version of the manifest should be submitted to CDC through the file transfer protocol (FTP) site.

eGISP Shipping Manifest for Possible Neisseria meningitidis Isolates								
Please f		and ensure variables a	are formatted corre	ctly (see exam	ples provide	1).	copy should be	included with your shipment.
linical s	site(s):				Ship Date			
of isola	tes in this shipment							
	SURRG/eGISP Specimen ID	Patient ID	Specimen Source	Specimen Collection date	AGE	Gender	Possible Nm	Comments
xample	COLCC170107918	285962	U	8/27/2017	20	1	Yes	
1							Yes	
2							Yes	
3							Yes	
4							Yes	
5							Yes	
6							Yes	
7							Yes	
8							Yes	
9							Yes	
10							Yes	
11							Yes	
12							Yes	
13							Yes	
14							Yes	
15							Yes	

Figure 2. eGISP Manifest for *N. meningitidis*

3.1.2.5.1. Submission and Naming of Shipping Manifests

The manifest should be electronically submitted to the ARLN laboratory or CDC STDLRRB using the secure FTP or the ARLN Lab Web Portal on or before the day the corresponding isolates are shipped [see Appendix: *Instructions for Use of CDC Private File Transfer Protocol (FTP)*].

<u>N. gonorrhoeae</u>: When the manifest is uploaded to the FTP or the ARLN Lab Web Portal, the submitting site should notify the ARLN laboratory POC via email (See Chapter 6: Contact Information and Mailing Addresses) to inform them that a manifest has been posted, and when to expect the corresponding shipment of isolates to arrive.

The naming convention is sentinel site code_month_year_project_Routine (See Table 5. Sentinel Site Codes).

GISP only example: PHI_05_2023_GISP_Routine

GISP/eGISP (Part A) example: NOR_05_2024_eGISP_Routine

*Note: GISP/eGISP (Part B only) sites should use the GISP only naming convention. GISP/ eGISP (Part A and Part B) sites should use the GISP/eGISP (Part A) naming convention.

<u>N. meningitidis (Optional eGISP activity)</u>: When the manifest is uploaded to the FTP site, the submitting site should notify the *N. meningitidis* POC via email to inform them that a manifest has been posted in the FTP, and when to expect the corresponding shipment of isolates to arrive.

N. meningitidis	Dr. Sancta St. Cyr	oew3@cdc.gov	404-718-5447
Points of Contact	Dr. Myriam Bélanger	bjf0@cdc.gov	404-718-5138

The naming convention is sentinel site code_month_year_Nm (See Table 5. Sentinel Site Codes).

N. meningitidis example: COL_09_2023_Nm

3.1.2.5.2 Sentinel Site Assignment of Person and Specimen Identifiers

GISP (culture-based surveillance)

For sentinel sites participating in GISP only activities, isolates from the first 25 male patients with gonococcal urethritis are considered "GISP isolates" and are assigned sequential identifiers for each month. Each identifier, known as a GISP ID, is composed of a three-letter designation for the sentinel site (See Table 5. *Sentinel Site Codes*), followed by a six-digit number indicating the year and month of isolate collection (yyyymm), and a two-digit number in the sequence from 01 through 25 or higher. Hyphens should be used to separate the sentinel site code and numerical sequences. For example, the 20th isolate selected in January 2023 in Columbus will be given the number COL-202301-20. The GISP ID must be maintained for at least the first 25 male gonococcal urethritis isolates.

eGISP (Part A- culture-based surveillance)

In addition to GISP activities, sentinel sites participating in eGISP (Part A) activities also collect isolates from multiple anatomic sites from both male and female patients understanding patients may have multiple anatomic sites of infections. Therefore, an isolate specific specimen ID and a unique patient identifier are required for eGISP isolates. For all eGISP (Part A) isolates collected, including isolates that are identified as possible *N*.

meningitidis, eGISP (Part A) sites should assign and maintain an eGISP/SURRG specimen ID¹, constructed using the 3-letter sentinel site code + local public health laboratory accession number (no hyphens or spaces). See Table 5. *Sentinel Site Codes*. For sentinel sites who are funded for both GISP and eGISP (Part A) activities, isolates from the first 25 male patients with gonococcal urethritis are considered "GISP isolates" while all urethral isolates are considered "eGISP isolates". All isolates require an eGISP/SURRG specimen ID. Therefore, eGISP sites that are also GISP sites should assign and maintain a GISP ID locally constructed by concatenating the variables of sentinel site code+year month+GISP isolate ID number, separated by hyphen, (e.g., COL-202303-07) in addition to the eGISP ID. See Table 5. *Sentinel Site Codes*. The GISP ID must be maintained for at least the first 25 male gonococcal urethritis isolates.

Table 5. Sentinel Site Codes

Three letter code for use in constructing eGISP/SURRG ID and GISP ID ¹			
Sentinel Site	Sentinel Site Code		
Albuquerque	ALB		
Anchorage	ANC		
Baltimore	BAL		
Birmingham	BHM		
Buffalo	BUF		
Camden/Paterson	CAM		
Chicago	СНІ		
Cleveland	CLE		
Columbus	COL		
Dallas	DAL		
Denver	DEN		
Greensboro	GRB		
Honolulu	HON		
Indianapolis	IND		
Kansas City	КСҮ		
Las Vegas	LVG		
Los Angeles	LA1, LA2		
Milwaukee	MIL		
Minneapolis	MIN		
New Orleans	NOR		
New York City	NYC		
Orange County	ORA		
Philadelphia	PHI		
Phoenix	PHX		
Pittsburgh	PIT		
Pontiac	PON		
Portland	POR		
San Diego	SDG		

Three letter code for use in constructing eGISP/SURRG ID and GISP ID ¹				
Sentinel Site Code				
San Francisco	SFO			
Seattle	SEA			
Washington D.C. WDC				

¹ Although eGISP sites are not part of SURRG, to minimize the number of identifiers on the shipping manifest and in the ARLN laboratory information system, one specimen ID type (eGISP/SURRG ID) is used for both eGISP (Part A) and SURRG activities.

An eGISP patient identifier should be assigned for each patient from which an isolate is collected. The patient identifier must be unique within the jurisdiction, up to 18 characters in length, and remain consistent across visits and the life cycle of eGISP (Part A). Sentinel sites may use unique patient IDs from existing disease surveillance systems or some other uniquely constructed patient ID, however the eGISP patient ID cannot contain personally identifiable information [PII; date of birth (DOB), Social Security Number (SSN), medical record number (MRN or I number)]. The sentinel site eGISP POC or designated data manager is responsible for generating and maintaining the patient IDs. Note: the eGISP patient ID ("Patient ID") is used to relate associated specimen(s) to each patient in the data transmission (e.g. shipping manifest) to the ARLN or CDC (e.g., link a patient's laboratory results to their epidemiologic data). This ID should be included in both data transmissions: on the manifest to the assigned ARLN laboratory or CDC and as part of the clinical/demographic data sent directly to CDC.

Within eGISP (Part A), the unique patient IDs and eGISP/SURRG specimen IDs allow merging of clinical and demographic data with antimicrobial susceptibility test (AST) results from the ARLN laboratory and other laboratory sources. As described above, all eGISP (Part A) cryovials should be labeled using the eGISP/SURRG specimen ID. See *3.1.2.2. Sentinel Site Laboratory Handling*.

eGISP (Part B- molecular surveillance)

For sentinel sites participating in eGISP (Part B) activities, the identifier used for remnant NAAT samples should be based on the culture-based surveillance activity the sentinel site participates in. The remnant NAAT specimen identifier should have the same identifier as the corresponding gonococcal culture. Sites that participate in only GISP culture-based surveillance should use the same GISP ID on its gonococcal isolates and its remnant NAAT samples. Sites that participate in eGISP (Part A) culture-based surveillance should use the same eGISP/SURRG specimen ID on its gonococcal isolates and remnant NAAT samples. *(See above for descriptions on how to create GISP IDs and eGISP/SURRG IDs)*. Participating sites should remove all personally identifiable information (PII) labeling from the remnant NAAT tubes prior to submission to CDC.

3.1.2.5.3 Sentinel Site Data Management

Each sentinel site laboratory should maintain a monthly log of GISP and eGISP/SURRG identification numbers and the corresponding patient name or identification number. This log is for local use only and is not to be shared with the ARLN laboratory or CDC. This information must be routinely shared with the sentinel site staff person who is responsible for abstracting clinical/demographic data on GISP and eGISP (Part A) patients. So that data can be properly merged at CDC, the GISP ID and eGISP/SURRG specimen ID of an individual isolate on the manifest must match the GISP ID and eGISP/SURRG specimen ID number of the isolate in the clinical/demographic data. For sites participating in eGISP (Part B), the GISP ID and eGISP/SURRG specimen ID number of the isolate on the manifest must match the GISP ID and eGISP/SURRG specimen ID and eGISP/SURRG specimen ID number of the tube of the remnant NAAT sample. Data collected through GISP and eGISP (Part A) culture-based surveillance will be matched to laboratory data from remnant NAAT samples at CDC. Additional submission of data is not necessary for eGISP (Part B).

3.1.3. Sentinel Site Clinic or Program Activities

3.1.3.1. Retrieval of AST Results

The ARLN provides CDC and the sentinel site the antimicrobial susceptibility testing (AST) results for *N. gonorrhoeae*. CDC uses the results to monitor *N. gonorrhoeae* antimicrobial susceptibility trends nationally and inform treatment recommendations. Sentinel sites are encouraged to use site-specific data to describe the epidemiology of *N. gonorrhoeae* in their jurisdictions. AST results for isolates collected through GISP and eGISP should not be used for patient management.

The ARLN notifies the sentinel site POC anytime AST agar dilution results for isolates from that grantee are posted by the ARLN into the FTP site or the ARLN Lab Web Portal. Results for isolates that are confirmed to be an "Alert"* via agar dilution should be posted within 24 hours of the results being finalized. Batched AST results, which include results for Alert and non-Alert isolates, should be posted within 4 weeks of submission. The sentinel site POC should access reports and share locally as needed.

*Alert MIC Criteria

```
Ceftriaxone MIC \geq 0.125 µg/ml
Cefixime MIC \geq 0.25 µg/ml
```

The ARLN does not conduct AST for *N. meningitidis*; AST of *N. meningitidis* isolates is performed by CDC laboratories based on available funding and resources.

3.1.3.2. Retrieval of Molecular Marker Results

The CDC provides the sentinel sites with reports of the aggregate resistance-associated mutation results for select antimicrobials for each remnant NAAT sample associated with a positive *N. gonorrhoeae* culture collected through GISP and eGISP (Part A). CDC will use the results to describe the prevalence of genetic mutations circulating in gonorrhea in the US, to monitor *N. gonorrhoeae* antimicrobial resistance nationally, and to inform national treatment recommendations. Sentinel sites are encouraged to use site-specific data to describe the epidemiology of AMR *N. gonorrhoeae* in their jurisdictions. Results from molecular testing performed on remnant NAAT samples collected through eGISP (Part B) should not be used for patient/clinical management.

3.1.3.3. Reporting Clinical and Demographic Data

Clinical and demographic data should be submitted for each patient from whom a GISP and/or eGISP (Part A) isolate is submitted. For GISP sentinel sites, isolates from the first 25 male patients with gonococcal urethritis are considered "GISP isolates" and are assigned a GISP ID. For combined GISP/eGISP (Part A) sentinel sites, all isolates are assigned an eGISP/SURRG specimen ID (See 3.1.2.5.2. Sentinel Site Assignment of Person and Specimen Identifiers). Data may be obtained through review of medical records by clinic staff. Line-listed de-identified clinical and demographic data elements associated with each isolate are collected by the sentinel site. eGISP (Part A) sentinel sites assign a unique identifier to the patient ("Patient ID"), so as to enable identification of multiple isolates that are collected from the same patient and include this identifier with the line-listed transmitted data. Additional clinical and demographic data are not required for eGISP (Part B) activities.

Clinical and demographic data should be sent to CDC monthly as an Excel spreadsheet (.xls data file). Sites are provided with the Excel template and data dictionary. Data should be received at CDC *no more than four weeks* after the end of the month in which the corresponding isolates were provided.

The GISP/eGISP Clinical/Demographics Data Elements Table (See Chapter 5. *Clinical/Demographic Data Elements*) provides detailed descriptions of the requested data elements and instructions on correct coding of responses. The following is a concise list of the requested clinical and demographic data elements collected:

 \circ Sentinel site code

- Clinic ID (for those sentinel sites submitting isolates from more than one clinic)
- Patient ID (only required for eGISP- Part A sentinel sites)
- o eGISP/SURRG ID (only required for eGISP- Part A sentinel sites)
- o GISP ID
- Patient gender
- Ethnicity
- o Race
- Date of clinic visit
- o Age
- Gender of sex partner
- Anatomic site of isolate collection (only required for eGISP- Part A sentinel sites)
- Nucleic acid amplification test (NAAT) result (only required for eGISP- Part A sentinel sites)
- Presence of symptoms
- Previous history of gonorrhea
- Number of previous confirmed episodes of gonorrhea in past year
- HIV status at time of clinic visit for gonorrhea (including results of HIV testing at the time of the clinic visit)
- Travel outside the United States during the previous 60 days
- History of giving or receiving drugs/money for sex in the previous 12 months
- Any antibiotic use during the previous 60 days
- History of injection drug use in the previous 12 months
- History of non-injection recreational drug use (excluding alcohol) in the previous 12 months
- Primary treatment for gonorrhea (such as ceftriaxone)
- Secondary treatment for gonorrhea (as of December 2020, dual therapy is no longer recommended; however, some alternative regimens may use a secondary drug as treatment)
- Meningococcal vaccination history (only required for eGISP- Part A sentinel sites)
- Possible *Neisseria meningitidis* isolate (only required for eGISP- Part A sentinel sites participating in the optional activity)

3.1.3.4. Submission of Clinical and Demographic data to CDC

The clinical and demographic data file (.xls) should be securely transmitted to CDC each month. This data should only be transmitted to CDC following the Secure Access Management Service (SAMS) protocol. A completed GISP/eGISP Data Submission Memo should accompany each submitted clinical and demographic data file. Each clinic is allowed to designate 2 users who will receive SAMS registration/credentials.

The naming convention of the .xls clinical/demographic data file is *sentinel site code_month_year_project_Epi* (See Table 5. *Sentinel Site Codes*).

GISP only example: PHI_05_2023_GISP_Epi.xls

GISP/eGISP (Part A) example: NOR_05_2024_eGISP_Epi.xls

3.1.3.5. Annual Process Measures Reporting

As described in the Epidemiology and Laboratory Capacity (ELC) Program (CDC-RFA-CK19-1904), sentinel sites are expected to monitor and report on process measures to document progress towards achieving GISP and eGISP project outcomes. The data should be submitted to CDC as part of Progress Reports and Performance Measures Reports.

At a minimum, GISP awardees are expected to monitor and report on the following measures:

• Number of all men attending the participating clinic that tested for gonorrhea at the urethral site with negative results (all men tested by STD clinic with negative gonococcal urethral results)

- Number of all cases of gonococcal urethritis diagnosed in men attending the participating clinic (all men tested by clinic with positive gonococcal urethral results)
- Number and percentage of urethral gonococcal isolates submitted to the regional laboratory as part of GISP (all gonorrhea isolates submitted for GISP)
- Number and percentage of submitted isolates that were found by the GISP regional laboratory to be non-viable or contaminated (all non-viable or contaminated GISP samples)
- Percentage of monthly isolate batches that were shipped to the GISP regional laboratory within one week after the end of monthly collection (timeliness of all shipments)
- Percentage of monthly demographic/clinical data transmissions that were submitted to CDC within one month of the completion of specimen collection (completeness and timeliness of epidemiological data)
- Percentage of collected isolates for which the following data elements are reported: (a) age, (b) gender of sex partner/sexual orientation, (c) HIV status, (c) antibiotic use, and (d) treatment

In addition, awardees should describe their plans to address challenges faced in enrollment, specimen quality and viability, timeliness of specimen or data transmission, and data completeness.

At a minimum, eGISP (Part A) awardees are expected to monitor and report on the following measures:

- Number of men who present to the affiliated STD clinic(s) with urethritis and the number of men who report sexual exposure at the oropharynx and/or rectum. Of these men:
 - By anatomic site: number/proportion of men that 1) have specimens collected and 2) specimens that are tested by Gram stain, culture and/or NAAT
 - By anatomic site: number/percentage of specimens that demonstrate typical growth by culture (i.e., have positive cultures)
- Number of women who undergo a pelvic examination at the affiliated STD specialty clinic(s) and the number of women who report sexual exposure at the oropharynx and/or rectum. Of these:
 - By anatomic site: number/proportion of women that 1) have specimens collected and 2) have specimens tested by Gram stain, culture, and/or NAAT
 - By anatomic site: number/percentage of specimens that demonstrate typical growth by culture (i.e., have positive cultures)
- Number/percentage of collected isolates for which complete epidemiological data are reported to CDC
- By gender and anatomic site (i.e., urethral, oropharynx, rectum, and cervix):
 - Number/percentage of isolates that demonstrate typical growth by culture (i.e., have positive cultures)
 - Number/percentage of isolates that are identified with discordant laboratory results (i.e., GNID by Gram stain/positive cultures and negative gonorrhea NAAT)
 - Number/percentage of isolates for which requested epidemiological data are reported to CDC

At a minimum, eGISP (Part B) awardees are expected to monitor the following measure:

- Number of remnant NAAT samples submitted directly to CDC compared to total number of gonococcal isolates submitted to GISP regional laboratory
- Number of submitted remnant NAATs with *N. gonorrhoeae* positive, negative, or indeterminant/equivocal results

3.2. ARLN Laboratories

The Antibiotic Resistance Lab Network (ARLN) regional public health laboratories that are funded for *Neisseria* activities are responsible for bacterial identification, determining β-lactamase activity, and performing

antimicrobial susceptibility testing (AST) on all GISP and eGISP *N. gonorrhoeae* isolates received from the sentinel sites. They are also responsible for reporting AST results to CDC and sentinel sites and shipping selected isolates to CDC. ARLN also facilitates the transfer of possible *N. meningitidis* isolates to CDC. The current ARLN laboratories performing *N. gonorrhoeae* testing are Washington State Public Health laboratory, Tennessee State Public Health Laboratory, Maryland Public Health Laboratory, and Utah Public Health Laboratory. (See Chapter 6. Contact Information and Mailing Addresses).

3.2.1. Assignment of GISP and eGISP sentinel sites to ARLN laboratory

ARLN Laboratory	GISP only sites	GISP/eGISP (Part A) sites
Utah Public Health Laboratory	Albuquerque; Dallas; Denver; Kansas City	Las Vegas; Phoenix
Washington State Public Health Laboratory	Anchorage; Los Angeles; Portland; San Francisco; Seattle	Honolulu; Orange County; San Diego
Tennessee State Public Health Laboratory	Birmingham; Chicago; Greensboro; Indianapolis; Milwaukee; Pontiac	New Orleans; Minneapolis
Maryland Public Health Laboratory	Baltimore; Buffalo; Camden; Cleveland; New York City; Pittsburgh; Washington D.C.	Columbus; Philadelphia

Table 6. ARLN assignments for GISP and eGISP (Part A)*

* Activities under eGISP (Part B) do not include testing by the ARLNs. ARLN laboratory assignments are based on GISP and eGISP (Part A) culture-based project participation and are subject to change.

3.2.2. Neisseria Cultures Identification

Neisseria gonorrhoeae isolates must be identified by the ARLN using either a combination of biochemical tests and enzymatic reactivity assays (e.g., API NH and RapID NH), immunological assays (e.g., Phadebact), or possibly matrix-assisted laser desorption/ionization time-of-flight mass spectrometry (MALDI-TOF MS). See Supplement: *A Collection of Protocols and Expectations for the CDC Neisseria gonorrhoeae Regional Antimicrobial Resistance Lab Network*, Chapter 6, Section 7: "*Neisseria* Species Identification" for more information on this topic.

3.2.3. Beta (β)-Lactamase Activity Assay

The Nitrocefin test will be used to assess the isolates for β -lactamase activity. Two test options are listed below:

- A drop of Nitrocefin can be added directly to an isolated colony on a plate containing an overnight culture.
- \circ A slide, broth, or filter paper can also be used to mix an isolated colony with Nitrocefin to determine the presence of β -lactamase.

See Supplement: A Collection of Protocols and Expectations for the CDC *Neisseria gonorrhoeae* Regional Antimicrobial Resistance Lab Network Chapter 6, Section 10: "β-lactamase Assay" for detailed description of the assay.

3.2.4. Antimicrobial Susceptibility Testing (AST)

Agar-dilution AST Method

Agar dilution is the gold-standard AST method for N. gonorrhoeae. It will be the only method utilized for

susceptibility testing of *N. gonorrhoeae* at ARLN laboratories, with the exception of AST for ertapenem. See Supplement: *A Collection of Protocols and Expectations for the CDC Neisseria gonorrhoeae Regional Antimicrobial Resistance Lab Network*, Chapter 6, Section 9: "Agar-dilution Antimicrobial Susceptibility Testing" for detailed information on how to perform agar dilution AST.

AST Growth Medium

Difco gonococcal (GC) medium base supplemented with 1% IsoVitaleX will be used as growth medium for *N. gonorrhoeae* AST assay. The dehydrated GC medium base will be reconstituted and steam sterilized in an autoclave. IsoVitaleX and the appropriate antimicrobial agent dilution are added to the molten GC medium base, equilibrated to 52-55 °C in a water bath, before being dispensed into plastic petri plates.

Antibiotics and Antibiotic Concentrations

All *N. gonorrhoeae* isolates will be tested for susceptibility to azithromycin, ceftriaxone, cefixime, ciprofloxacin, gentamicin, penicillin, doxycycline and tetracycline by agar dilution. Three additional antimicrobials, ertapenem, zoliflodacin, and gepotidacin, will also be added to the susceptibility testing. It is recommended that all isolates must be tested against the antibiotic concentrations as listed in Supplement: *A Collection of Protocols and Expectations for the CDC Neisseria gonorrhoeae Regional Antimicrobial Resistance Lab Network*, Chapter 5, Section 6.2.3.:"Antibiotics and Antibiotic Concentrations."

Isolates with Alert Value MICs

Isolates will be categorized as "Quick-Send Alert", "Alert", or "Susceptible" based on azithromycin, ceftriaxone, and cefixime MICs for each isolate.

"Alert" Values and "Quick-Send Alert" Values

Antimicrobial Agent	"Alert" Value	"Quick-Send Alert" Value
Ceftriaxone	$MIC \geq 0.125 \ \mu\text{g/ml}$	$MIC \geq 0.5 \ \mu g/ml$
Cefixime	$MIC \ge 0.25 \ \mu g/ml$	$MIC \geq 1.0 \ \mu\text{g/ml}$

Any *N. gonorrhoeae* isolates from GISP and eGISP identified as Quick-Send must be shipped to the CDC within one working day after reporting of Quick-Send Alert isolate. Any *N. gonorrhoeae* isolates from GISP and eGISP identified as Alert can be batched and shipped to the CDC on a quarterly basis. Non-alert isolates that have not been submitted to the CDC as Quick-Send, Alerts, Whole Genome Sequencing, or as a special request must be transferred to the CDC on a semi-annual basis.

Reporting Frequency for Aggregate AST Data

Aggregate AST reports must be sent to sentinel sites and CDC monthly. The report should be sent to sentinel sites within 4 weeks of receiving the isolates. Aggregate AST reports must be sent using the FTP site or Lab Web Portal. The ARLN laboratories should notify the sentinel sites POC via email that results are available in the FTP folder or Lab Web Portal. See Supplement: *A Collection of Protocols and Expectations for the CDC Neisseria gonorrhoeae Regional Antimicrobial Resistance Lab Network*, Chapter 8, Subchapter II, Section 3: "Agar-Dilution AST Result Reporting" for more information on this topic.

Reporting Alert MICs

Alert MICs will be reported to the submitting sentinel site and the CDC. Alert MICs must be reported expeditiously, or within 24 hours, after detection through AST. Confirmed Alert MIC results must also be reported within 24 hours after confirmation. Do not resubmit the result if the Alert MIC is not reproduced upon retesting. ARLN laboratories will inform submitting sentinel sites of confirmed Alert results through the FTP site or Lab Web Portal. The ARLN laboratories must email the submitting sentinel site POC to inform that Alert results have been placed in the FTP site or Lab Web Portal. These results should be provided in an Excel file format and any alert values should be highlighted. See Supplement: *A Collection of Protocols and Expectations for the CDC Neisseria gonorrhoeae Regional Antimicrobial Resistance Lab Network*, Chapter 8, Subchapter II, Section 3: "Agar-Dilution AST Result Reporting" for more information on this topic.

3.2.5. Whole Genome Sequencing (WGS)

Each month, the ARLN laboratories are required to perform whole genome sequencing on a subset of the *N. gonorrhoeae* isolates that they received from the GISP and eGISP sentinel sites. Isolates are selected for whole genome sequencing based on criteria detailed in See Supplement: *A Collection of Protocols and Expectations for the CDC Neisseria gonorrhoeae Regional Antimicrobial Resistance Lab Network,* Chapter 8, Subchapter V: "Guidance for Whole Genomic Sequencing of *Neisseria gonorrhoeae*" for additional information.

3.2.6. Quality Control (QC)

Three QC strains will be tested with each AST run. One strain, ATCC 49226, must be within acceptable ranges as published in the CLSI M-100 document for the data to be considered valid and reportable to CDC. Tests with outof-range minimum inhibitory concentration (MIC) values must be repeated until the QC strain is within range. Two additional QC strains will be supplied by CDC each year. The data of all QC strains must be kept together with test isolates for each run for two years from the test date. ARLN laboratories are required to provide the AST data of QC strains upon request by the CDC.

3.2.7. Timeliness or Turn-Around-Time (TAT)

It is expected that susceptibility testing, including results of QC strains, will be completed within three weeks of receipt of isolates.

3.2.8. Isolate Preservation

Preservation of viable isolates is an essential laboratory practice when performing *Neisseria* spp. culturing. The preservation process ensures that the *Neisseria* isolate is available and viable for future use. With appropriate preservation conditions, *Neisseria* isolates will remain viable for decades. One common method for preserving bacterial culture is to keep the stock-culture at, or below negative 70 °C. Instructions for how to prepare freezer stock of *Neisseria* culture and maintain freezer stocks for long-term storage are provided in Supplement: *A Collection of Protocols and Expectations for the CDC Neisseria gonorrhoeae Regional Antimicrobial Resistance Lab Network*, Chapter 6, Section 8: "*Neisseria gonorrhoeae* and *N. meningitidis* Preservation."

3.2.9. Consultation for Sentinel Sites

The ARLN laboratories may need to provide technical assistance consultation to sentinel sites to improve or optimize the quality of GISP and eGISP (Part A) isolates submitted. If a problem with non-viability or contamination is recognized by the ARLN laboratory, this should be brought to the attention of the sentinel site quickly, as these problems may indicate problems with sentinel site isolate collection, handling, storage, or shipping.

3.3. Centers for Disease Control and Prevention

The DSTDP Surveillance and Data Science Branch (SDSB) and STD Laboratory Reference & Research Branch (STDLRRB) perform the administrative duties and technical assistance responsibilities relating to GISP and

eGISP (Part A and Part B). (See Chapter 6. Contact Information and Mailing Addresses)

In addition, CDC's STDLRRB is responsible for performing molecular testing of resistance-associated mutations on all eGISP (Part B) remnant NAAT samples received from participating sentinel sites. STDLRRB is also responsible for reporting molecular testing aggregate results quarterly to CDC SDSB and sentinel sites.

3.3.1. Molecular Testing for Antimicrobial Resistance-Associated Mutations

Culture-based gonococcal susceptibility testing methods using agar dilution have historically been used in national surveillance programs like GISP. This method of susceptibility testing allows for the phenotypic identification of recognized and novel resistance patterns. Molecular testing on culture-independent samples can be used to follow trends of known and concerning resistance markers over time. Additionally, molecular testing is a faster and less expensive technique than WGS and doesn't require gonococcal isolates. This method cannot determine novel genetic mutations and cannot replace current culture-based surveillance, but it could provide an opportunity to better characterize circulating resistance patterns.

Nucleic acid amplification testing (NAAT), a culture-independent testing method, is the most common method of diagnosing gonorrhea in the US and is a highly sensitive and specific method. Using knowledge of known mutations that are associated with antimicrobial resistance in *N. gonorrhoeae*, molecular testing can be used to identify the presence or absence of mutations at specific genetic loci resulting in antimicrobial resistance.

Molecular Testing Method

After the initial gonorrhea diagnosis, participating eGISP (Part B) sentinel sites store and then ship monthly the remnant NAAT samples to STDLRRB for additional testing and analyses. Once received at STDLRRB, remnant NAAT samples undergo a process of 1) genetic material extraction from the NAAT buffer/tubes, 2) DNA quality control assays, 3) PCR amplification of areas of interest (specific loci within the 23S rRNA, penA, and gyrA genes), and 4) identification of specific known resistance-associated genetic mutations for azithromycin (23S rRNA), ceftriaxone (mosaic penA), cefixime (mosaic penA), and ciprofloxacin (gyrA). All submitted remnant NAAT samples are evaluated, regardless of local NAAT results, for the presence or absence of specific known genetic mutations associated with resistance to azithromycin, ceftriaxone, cefixime, and ciprofloxacin. Additional molecular testing details are available upon request.

Reporting Frequency for Molecular Testing Data

A site-specific aggregate report of molecular testing results is sent to each participating eGISP (Part B) sentinel site on a quarterly basis. These reports are sent using the FTP site. STDLRRB laboratory should notify the sentinel sites POC via email that reports are available in the FTP folder.

3.3.2. Description of DSTDP SDSB activities

- 1. Perform site visits, as needed, to sentinel sites.
- 2. Implement data collection protocols, including modification of data collection forms when necessary and complying with Office of Management and Budget requirements.
- 3. Perform data management.
- 4. Review data monthly and communicate to each sentinel site if there are data inconsistencies or significant data missingness.
- 5. Review and analyze clinical, demographic, and antimicrobial susceptibility data; communicate important clinical findings to STD programs and others.
- 6. Provide regional and site-specific data in electronic format to sites participating in GISP only and/ or GISP/eGISP (Part A or Part B) on a per request basis.
- 7. Prepare and distribute an annual report summarizing project findings.
- 8. Request GISP and eGISP (Part A) isolates from ARLN laboratories for archival storage in CDC Biorepository.
- 9. Address human subject research issues for the project.

- 10. Update the protocol, coding guide, data collection forms, and website, as needed.
- 11. Review and analyze data from remnant NAAT samples of *N. gonorrhoeae* positive samples.
- 12. Review and analyze clinical, demographic, and laboratory data from N. meningitidis isolates.
- 13. Assist with data management and annual reports regarding data related to N. meningitidis isolates.

3.3.3. Description of DSTDP STDLRRB Activities

- 1. Perform site visits to GC ARLN laboratories as needed.
- 2. Train GC ARLN laboratory personnel when necessary.
- 3. Provide technical, laboratory assistance to GC ARLN and GISP/eGISP (Part A and Part B) sentinel sites.
- 4. Accession isolates that are sent to CDC into the ELIMS database.
- 5. Select, evaluate, and distribute to regional laboratories (1) Difco GC medium base for antimicrobial susceptibility testing, (2) antimicrobial powders that do not require Material Transfer Agreements (e.g., penicillin, etc.), and (3) control strains.
- 6. Confirm antimicrobial susceptibility results for alert isolates, and other isolates as needed within 4 weeks of receipt of isolates in STDLRRB.
- 7. Distribute External Quality Assessment (EQA) cultures twice annually to GC ARLN labs; prepare and distribute biennial EQA reports.
- 8. Perform molecular epidemiologic characterization and analysis of selected isolates (e.g. isolates with cefixime MICs $\geq 0.25 \ \mu g/ml$, ceftriaxone MICs $\geq 0.125 \ \mu g/ml$, and other isolates of interest). Molecular characterization of isolates collected under this protocol may include genome sequencing and other advanced molecular detection approaches.
- 9. Perform identification and analysis of novel antimicrobial susceptibility patterns among isolates that require further investigation.
- 10. Assist with analysis of antimicrobial susceptibility data.
- 11. Conduct molecular testing for known resistance-associated genetic mutations on remnant NAAT samples submitted by participating eGISP (Part B) sentinel sites.
- 12. Return aggregate molecular testing results to participating sentinel sites quarterly.
- 13. Coordinate annual meeting with GC AR Lab Network members at CDC, in collaboration with the Association of Public Health Laboratories (APHL).
- 14. Provide WGS protocols and technical support to GC AR Lab Network lab staff.
- 15. Monitor isolate flow, sequence selection and sequencing capacity throughout the GC AR Lab Network in order to ensure timely sequencing.
- 16. Ensure data are accurately transferred between GC AR Lab Network and CDC DSTDP.
- 17. Retrieve WGS data from GC AR Lab Network labs. Provide analysis of WGS (QC, assemblies, sequence typing, antimicrobial resistance (AMR) profile analysis, phylogenetic comparisons).
- 17. Provide guidance for sentinel sites and GC ARLN laboratories regarding handling, storing, and shipping *N. meningitidis* isolates as needed.
- 18. Store all *N. meningitidis* specimens for future evaluation and analysis.

4. General Project Issues

4.1. Quality Assurance

It is expected that sentinel sites, ARLN laboratories, and CDC perform the tasks described in this protocol in a timely and efficient manner within the prescribed deadlines. A summary of the GISP and eGISP (Part A and Part B) timelines for project participants are found in Table 2. *Summary of Responsibilities and Timelines for Project*

Participants. Any sentinel site facing difficulties in adhering to this protocol, including difficulties with isolate collection, with remnant NAAT sample submission, and with clinical/demographic data collection, should be referred to the GISP Project Officer at CDC. Any sentinel site facing difficulties in working with their assigned ARLN should be referred to the CDC ARLN coordinator at ARLN@cdc.gov.

The duties listed in this protocol for the various GISP and eGISP (Part A and Part B) participating sites may overlap in many areas. Frequent communications among individuals at participating GISP and eGISP sites are to be conducted to monitor the day-to-day activities of the project. Conference calls and meetings between sentinel sites and CDC and between sentinel sites and their assigned ARLN laboratory may be scheduled as needed.

4.2. Human Subjects

The GISP/eGISP protocol is reviewed by the Office of the Associate Director for Science (ADS), NCHHSTP, CDC periodically. Most recently, this was done in February 2021 and both GISP and eGISP (Part A and Part B) were determined to be surveillance and disease control activities, and not human subjects research.

4.3. Office of Management & Budget

The GISP/eGISP protocol has been reviewed and approved by the Office of Management and Budget (OMB Control Number 0920-0307, expiration 11/30/2024).

4.4. Publication of GISP/eGISP Data

In order to make GISP and eGISP (Part A and Part B) data widely available, CDC publishes GISP and eGISP data in annual project profiles and in other CDC reports, conference abstracts, and peer-reviewed manuscripts. Manuscripts describing analyses of data from an individual sentinel site or an outbreak investigation at a specific sentinel site should involve staff from the relevant sentinel site.

Local use of GISP/eGISP (Part A and Part B) data is encouraged. Sentinel sites can develop conference abstracts and manuscripts for peer-reviewed publication based on local GISP and eGISP (Part A and Part B) data, including analyses which combine GISP/eGISP data with other data sources or for which the described analyses expand substantially beyond GISP/eGISP susceptibility data. In such cases, sentinel sites should acknowledge GISP/eGISP as the source of data in the Methods Section, and if appropriate, sentinel sites are encouraged to collaborate with the ARLN laboratory that conducted the susceptibility data. CDC co-authorship is decided on a case-by-case basis. Sentinel sites are asked to provide the GISP/eGISP Principal Investigators at CDC with courtesy copies of submitted abstracts and manuscripts.

4.5. Use of GISP/eGISP Isolates and Data

GISP/eGISP isolates are collected primarily for surveillance of *N. gonorrhoeae* susceptibility, but some uses of GISP/eGISP isolates and GISP/eGISP data that are not described in this protocol may be desirable and may enhance the public health usefulness of this project.

To ensure adequate communication and address any human subjects issues that may arise with the use of isolates or data collected for public health surveillance, proposals by external parties for use of GISP/eGISP isolates or GISP/eGISP data not described in this protocol should be initiated through the following process:

- 1. A brief (i.e., 1–2 page) written proposal should be provided to the GISP/eGISP Principal Investigators for CDC review.
- 2. If appropriate, consent and/or collaboration of the relevant sentinel site state or local STD programs that provided the isolates should be sought (and appropriateness can be determined by the CDC GISP/eGISP team based on the nature of the project).
- 3. Institutional Review Board (IRB) review should be sought as appropriate.

Submission of the proposal to the DSTDP GISP/eGISP Principal Investigators at CDC is requested as a first step to ensure that projects do not overlap with work already in progress and to allow an assessment of whether the proposed project fits within the non-human subject research determination at CDC or requires IRB review.

An exception to this process is when isolates are already collected dually under GISP/eGISP and another ongoing protocol. In that case, appropriate consents and/or collaborations of the persons collecting and processing the isolates should already have been obtained. Local IRB review should be sought as appropriate.

Sentinel sites and regional laboratories are asked to notify the CDC GISP/eGISP Principal Investigators of proposed local uses of isolates collected through GISP/eGISP. CDC-led manuscripts involving the isolates collected through GISP/eGISP are a collaborative effort across divisions and authorship is determined based individual contribution, the pathogen, and research question. For collaborative projects, *N. meningitidis* isolates stored in the CDC Bacterial Meningitis Laboratory and the CDC STD Laboratory Reference & Research Branch (STDLRRB), *N. gonorrhoeae* isolates stored in CDC Biorepository, and data can be made available upon request via a proposal and data use agreement.

5. Clinical/Demographic Data Elements

5.1 Core GISP Data Elements

Variable Name	Type/Length	Description	Values	Comments
CLINIC	[Char, 3]	Sentinel site code	ALB = Albuquerque ANC= Anchorage BAL= Baltimore BHM=Birmingham BUF=Buffalo CAM=Camden/Paterson CHI=Chicago CLE=Cleveland COL=Columbus DAL=Dallas DEN=Denver GRB=Greensboro HON=Honolulu IND=Indianapolis KCY=Kansas City LVG=Las Vegas LA1/LA2=Los Angeles MIL=Milwaukee MIN=Minneapolis NOR=New Orleans NYC= New York City ORA=Orange County PHI=Philadelphia PHX=Phoenix PIT=Pittsburgh PON=Pontiac POR=Portland SDG=San Diego SEA= Seattle SFO=San Francisco WDC= Washington, DC	

Variable Name	Type/Length	Description	Values	Comments
CLINID	[Char, 1]	Clinic identifier number	1, 2, 39	For Sentinel Sites using more than one clinic to collect the eGISP samples, the clinic code should be entered here. Each clinic is assigned a single- digit code by the Sentinel Site; codes and the corresponding clinic names should be given to the eGISP data manager. Any changes in participating clinics should be communicated to the eGISP data manager.
GISP_SPEC_ID	[Char, 13]	GISP ID	e.g., NYC-202303-07	To maintain consistency for sentinel sites who are also funded for GISP activities, isolates from the first 25 male patients with gonococcal urethritis will be considered "GISP isolates"; therefore, eGISP sites that are also GISP sites should assign and maintain a GISP ID locally constructed by concatenating the variables of sentinel site code+year month+GISP isolate ID number, separated by hyphens.
PATIENT_GENDER	[Char, 1]	Patient Gender	1=male 2=female 3=trans male 4=trans female 5=non-binary/trans other 9=unknown	
ETHNIC	[Char, 1]	Hispanic	1=Hispanic or Latino 2=not Hispanic or Latino 9=unknown	This question pertains to patients of Hispanic origin and/or native Spanish speakers. If this information is solicited for the patient's record, please code accordingly. Do not assume a patient's ethnicity based on surname alone, as people can change their names, be adopted, etc. Use only self-reported ethnic status. Furthermore, <i>note that race and ethnicity are not mutually</i> <i>exclusive variables</i> . Individuals who indicate their ethnicity as "Hispanic" are not necessarily "white." If the information is unavailable, please code this item "9" to indicate "unknown." If the

Variable Name	Type/Length	Description	Values	Comments
				patient is described as "Hispanic" with no accompanying race data, please code "1" for ethnicity.
AMIND	[Char, 1]	American Indian/ Alaskan Native	1=yes, 2=no, 9=unknown	It is important to be as precise as possible with regard to demographic data as it may be used as an indicator of, or proxy for, other variables
ASIAN	[Char, 1]	Asian	1=yes, 2=no, 9=unknown	affecting morbidity outcomes such as socioeconomic status. We realize that data on
BLACK	[Char, 1]	Black	1=yes, 2=no, 9=unknown	race may not be collected at each site; however, where the information is available, please use the
NAHAW	[Char, 1]	Native Hawaiian/ Pacific Islander	1=yes, 2=no, 9=unknown	following guidelines in coding these data. Self- reported race status is considered to be the most valid. If race is not self-reported in the
WHITE	[Char, 1]	White	1=yes, 2=no, 9=unknown	clinic record, but is noted by the clinician, this information may be used. If there is a conflict
ORACE	[Char, 1]	Other race	1=yes, 2=no, 9=unknown	between the two, e.g., the patient self-reports that racial status is "white," but the clinician describes patient as "black," use the self-reported status. You should respond "yes" for all race categories that apply.
DATEVIS	[Date]	Date of clinic visit	MM/DD/YYYY	Enter the month, day, and year of the clinic visit at which the positive gonorrhea culture was obtained. If the day is unknown, enter "01" for day. The year and month should correspond to the year and month entered for item 2 above.
AGE	[Num, 2]	Age in years	1, 2, 398 99=unknown	
CISFEM	[Char, 1]	Cis female partners	1=yes, 2=no, 9=unknown	Gender of the patient's sexual partners within the past 3 months. You should respond "yes" for all
CISMALE	[Char, 1]	Cis male partners	1=yes, 2=no, 9=unknown	gender categories that apply.
TRANSFEM	[Char, 1]	Trans female partners	1=yes, 2=no, 9=unknown	In clinics where gender of sex partner is not directly ascertained from the patient, you should respond "yes" for "female partners (unknown
TRANSMALE	[Char, 1]	Trans male	1=yes, 2=no, 9=unknown	gender)" and/or "male partners (unknown

Variable Name	Type/Length	Description	Values	Comments
		partners		gender)" categories that apply. In clinics where sex or gender of sex partner is not directly
UNKFEM	[Char, 1]	Female partners (unknown gender)	1=yes, 2=no, 9=unknown	ascertained from the patient, code "9" for "unknown" in the cis and trans partner categories.
UNKMALE	[Char, 1]	Male partners (unknown gender)	1=yes, 2=no, 9=unknown	
SYMP	[Char, 1]	Presence of gonorrhea symptom(s) at anatomic site of isolate	1=symptoms present 2=no symptoms present 9=unknown	 This question pertains to the presence of symptoms of gonorrhea at the genital and/or extra-genital site where the isolate was collected. Symptoms of gonorrhea include the following: Urethral infection: urethral discharge and/or dysuria (pain with urination) Endocervical infection: vaginal discharge and/or dysuria Rectal infection: rectal discharge, rectal pain, and/or tenesmus (pain with passing bowel movements) Pharyngeal infection: sore throat If there are no data in the record regarding the presence OR absence of gonorrhea symptoms as described above, code this field "9" indicating "unknown symptomatology."
HISTORY	[Char, 1]	Previous history of gonorrhea (ever)	1=yes 2=no 9=unknown	Please note any previous documented or self- reported history of gonorrhea in patient's lifetime. If there is no information concerning history in the record, code "9" to indicate "unknown."
EPSDS	[Num, 2]	Number of previous episodes within the past 12 months	0=no documented episodes 99=unknown	Enter the number of previous episodes of gonorrhea documented in the patient's record within the past 12 months.
HIVSTAT	[Char, 1]	HIV status at time	1=positive	Enter patient's HIV status as known at the time of

Variable Name	Type/Length	Description	Values	Comments
		of clinic visit for gonorrhea	2=negative 3=indeterminate 9=unknown	the clinic visit for gonorrhea. Code "1" for "positive" if the patient's medical record documents a positive HIV test or if the patient self-reports as HIV-positive. This can include rapid tests for which results are available on the day of the clinic visit. Code "2" for "negative" if the patient's medical record documents a negative HIV test within the previous 3 months. If the available information does not allow you to code "1" or "2," then code "9" for "unknown.
TRAVEL	[Char, 1]	Travel outside of US in past 60 days	1=yes 2=no 9=unknown	Code "1" for "yes" if the patient traveled outside of the United States (50 U.S. states) during the previous 60 days. Code "2" for "no" if the patient did not travel internationally during the previous 60 days. If travel information is not available, code "9" for "unknown."
SEXWK	[Char, 1]	History of giving or receiving drugs/money in the past 12 months	1=yes 2=no 9=unknown	If the patient exchanged drugs or money for sex (or exchanged sex for drugs or money) during the previous 12 months, code "1" for "yes." If the patient did not exchange drugs or money for sex (or sex for drugs or money), code "2" for "no." If it is unknown whether the patient had sex work exposure, code "9" for "unknown." Do not code "2" for "no" by default.
ANTIBIOT	[Char, 1]	Antibiotic use in the past 60 days	1=yes 2=no 9=unknown	Code "1" for "yes" if the patient took antibiotics for any reason during the previous 60 days. This should only include systemic oral or injectable antibiotics, and should not include antibiotic ointments or eye drops. Code "2" for "no" if the patient did not take antibiotics for any reason during the previous 60 days. If it is unknown whether or not the patient took antibiotics, code "9" for "unknown." Do not code "2" for "no" by default.

Variable Name	Type/Length	Description	Values	Comments
IDU	[Char, 1]	History of injection drug use in the past 12 months	1=yes 2=no 9=unknown	Code "1" for "yes" if the patient reported using recreational injection drugs during the previous 12 months. Code "2" for "no" if the patient reported not doing recreational injection drugs during the previous 12 months. If it is unknown whether or not the patient used recreational injection drugs, code "9" for "unknown." Do not code "2" for "no" by default.
NONIDU	[Char, 1]	History of non- injection drug use in the past 12 months	1=yes 2=no 9=unknown	Code "1" for yes if the patient reported using recreational non-injection drugs during the previous 12 months. Examples: ecstasy, crack, cocaine, marijuana, methamphetamines, poppers (but excluding alcohol, medications for erectile dysfunction, and steroids). Code "2" for "no" if the patient reported not doing recreational non- injection drugs during the previous 12 months. If it is unknown whether or not the patient used recreational non-injection drugs, code "9" for "unknown." Do not code "2" for "no" by default.
TRMT1	[Char, 2]	Primary treatment for gonorrhea	00=none 03=spectinomycin (Trobicin) 2 gm 04=ceftriaxone (Rocephin) 250 mg 05=ceftriaxone (Rocephin) 125 mg 06=ciprofloxacin (Cipro) 500 mg 07=cefoxitin (Mefoxin) 2 gm 12=cefixime (Suprax) 400 mg 14=cefpodoxime proxetil (Vantin) 200 mg 15=ofloxacin (Floxin) 400 mg 17=ceftizoxime (Cefizox) 500 mg 18=cefotaxime (Claforan) 500 mg 21=azithromycin (Zithromax) 2 gm 22=levofloxacin (Levaquin) 250 mg 23=cefpodoxime proxetil (Vantin) 400 mg	Indicate the primary antimicrobial prescribed to treat the case of gonorrhea. If entering the code "88" for "other," include the name of the drug in the space provided. If no treatment for gonorrhea was given, code "00." You must enter both digits of the treatment code, including leading zeros. Please note that "01" and "02" are not valid codes. NOTE: The following gonorrhea treatments were added January 2021. 29: Ceftriaxone 500 mg 30: Ceftriaxone 1g 31: Cefixime 800 mg

Variable Name	Type/Length	Description	Values	Comments
			 24=ceftibuten (Cedax) 400 mg 25=cefdinir (Omnicef) 300 mg 26=cefdinir (Omnicef) 600 mg 27= gemifloxacin 320 mg 28= gentamicin 240 mg (or weightbased dosage) 29=ceftriaxone 500 mg 30=ceftriaxone 1g 31=cefixime 800 mg 88=other (please indicate in Other Treatment 1) 99=unknown 	
OTHTRMT1	[Char, 15]	Other treatment not listed as code for TRMT1	If code "88" was entered for Treatment 1, please type in the name and dosage of the drug used for primary treatment of gonorrhea.	If code "88" ("other") was entered for Treatment 1, write in the name and dosage of the primary antimicrobial therapy for gonorrhea and dosage that was administered.
TRMT2	[Char, 2]	Second antibiotic used as part of dual therapy for gonorrhea (and treatment of chlamydia)	00=none 01=ampicillin/amoxicillin 09=doxycycline (Vibramycin)/ tetracycline 10=erythromycin 11=azithromycin (Zithromax) 1 gm 15=ofloxacin 21=azithromycin (Zithromax) 2 gm 22=levofloxacin 88=other 99=unknown	From 2010 to 2020, two antibiotics were recommended for patients diagnosed with gonorrhea. Dual therapy (treatment with a cephalosporin antibiotic and either azithromycin or doxycycline) was first recommended for treatment of gonorrhea in 2010. In December 2020, CDC changed the recommended gonorrhea treatment regimen to monotherapy with ceftriaxone. Currently, some alternative treatment options include a two-drug regimen. If dual therapy was administered, indicate the second antimicrobial used. Code "88" for other only if the dual therapy did not include any of the listed treatment options. You must enter a two-digit code in this field, including leading zeros.

5.2. Enhanced GISP (Part A) Data Elements

Variable Name	Type/Length	Description	Values	Comments
PATIENT_ID	[Char, 18]	Patient ID	########	An eGISP patient identifier should be created which is unique within the jurisdiction, remain consistent across visits and the life cycle of eGISP, and not contain personally identifiable information (PII).
eGISP_SPEC_ID	[Char, 18]	eGISP/SURRG ID	e.g., CHICC170107918.	For all isolates collected, sites should assign and maintain an eGISP/SURRG specimen ID for all isolates, constructed using the 3 letter sentinel site code + local PHL accession number (no hyphens or spaces).
SPECIMEN_TYPE	[Char, 2]	Anatomic site of specimen collection	U=urethral V=vaginal E=endocervical R=rectal P=pharyngeal NC=not captured	
NAAT_GC	[Char, 1]	Nucleic acid amplification test (NAAT) result	1=positive 2=negative 3=indeterminate/ equivocal 9=unknown	
POSSIBLE_NM*	[Char, 1]	Isolate suspected to be <i>N</i> . <i>meningitidis</i>	1=isolate may be <i>N. meningitidis</i> 2=isolate has been positively identified as <i>N. gonorrhoeae</i>	A possible <i>N. meningitidis</i> isolate is considered when an isolate has (i) the growth of typical appearing <i>N. gonorrhoeae</i> colonies with typical morphologies (e.g., small, transparent) on a selective medium such as Thayer-Martin at 350 C to 36.50 C in 5% CO2, (ii) a positive oxidase test, (iii) the observation of Gram-negative, oxidase- positive diplococci in stained smears and (iv) a negative NAAT result. If additional testing is performed to confirm

				the species of the isolate, this information can also be used to make a determination.
NmVacc*	[Char, 1]	Prior history of meningococcal vaccination	 1= MenACWY vaccine only 2= MenB vaccine only 3= Men ACWY + MenB vaccine 4= Meningococcal/meningitis vaccine, but unknown 5= No meningitis vaccine 9= Unknown 	There are several vaccines for meningitis available. The MenACWY vaccines are called Menactra or Menveo. MenB vaccines are called Trumenba and Bexsero. If it is known that a patient has received no meningococcal vaccine, please mark "No meningitis vaccine". Otherwise mark "unknown".
*for eGISP (Part A) clinical si	tes participating	g in the optional activ	vity	

6. Contact Information and Mailing Addresses

6.1. CDC Project Personnel

6.1.1 CDC Personnel Contact Information

Surveillance and Data Science Branch

Division of STD Prevention

National Center for HIV, Viral Hepatitis, STD, and TB Prevention

GISP Project Officer	Sancta St. Cyr, MD, MPH
	Tel: (404) 718-5447
	E-mail: <u>oew3@cdc.gov</u>

GISP Project Manager

LaShondra Berman Tel: (404) 639-1686 E-mail: <u>zhj5@cdc.gov</u>

GISP Data Manager

Alesia B. Harvey Tel: (404) 639-8196 E-mail: <u>abj1@cdc.gov</u>

SDSB Enhanced	Kristen Kreisel, PhD
Surveillance	Tel: (404) 718-5148
Team Lead	E-mail: <u>ltq1@cdc.gov</u>

SDSB Branch Chief

Luke Shouse, MD, MPH Tel: (404) 639-4678 E-mail: zxz3@cdc.gov

STD Laboratory Reference and Research Branch

Division of STD Prevention

National Center for HIV, Viral Hepatitis, STD, and TB Prevention

Prinicipal Investigator	Myriam Bélanger, PhD
	Tel: (404) 718-5138
	FAX: (404) 639-2130
	Email: <u>bjf0@cdc.gov</u>
Gonorrhea Team Lead	Matthew Schmerer, PhD
	Tel: (404) 718-5911
	FAX: (404) 639-2130
	E-mail: <u>nmk7@cdc.gov</u>

 STDLRRB Branch Chief
 Ellen Kersh, PhD

 Tel: (404) 639-2728
 FAX: (404) 639-3976

 E-mail: egk6@cdc.gov
 egk6@cdc.gov

Biologist

Samera Sharpe Tel: (404) 639-2875 FAX: (404) 639-2130 E-mail: <u>bpu7@cdc.gov</u>

Laboratory Quality Manager	Congrong Miao
	Tel: (404) 639-1274
	FAX: (404) 639-2130
	E-mail: <u>bdu7@cdc.gov</u>

6.1.2. CDC STAT Laboratory Contact and Shipping Addresses

The contact information and shipping addresses for the CDC/STAT lab are as follows:

For Neisseria gonorrhoeae isolates:

Marla Petway Centers for Disease Control and Prevention RDSB/STAT ATTN: Unit 31 CARB Study 1600 Clifton Road, NE Atlanta, GA 30333 Office: 404-718-5642

Email: <u>bjf0@cdc.gov</u> (Myriam Bélanger, PhD)

For Neisseria gonorrhoeae remnant NAAT samples:

Marla Petway Centers for Disease Control and Prevention RDSB/STAT ATTN: Unit 31 CARB Study 1600 Clifton Road, NE Atlanta, GA 30333 Office: 404-718-5037

Email: pyd0@cdc.gov (Julio Figueredo, PhD) and rve6@cdc.gov (Shelby Hutton, PhD)

For Neisseria meningitidis isolates:

Marla Petway Centers for Disease Control and Prevention RDSB/STAT ATTN: Unit 31 CARB Study 1600 Clifton Road, NE Atlanta, GA 30333 Office: 404-718-5642

Email: <u>bjf0@cdc.gov</u> (Myriam Bélanger, PhD)

6.2. ARLN Project Laboratory Personnel

The contact information and shipping address for the ARLNs are as follows:

Maryland Department of Health and Mental Hygiene

Key Contact: David Torpey, Sc.D., M(ASCP) Manager, Public Health Microbiology Laboratories Maryland Department of Health and Mental Hygiene 1770 Ashland Ave., Microbiology Laboratories Baltimore, MD 21205 Phone: 443-681-3951 david.torpey@maryland.gov

Shipping Address:Maryland Dept. of Health and Mental HygieneLaboratories Administration1770 Ashland Ave.Baltimore, MD 21205

Tennessee Department of Health

Key Contact: Galen Montgomery | GC Project Supervisor Division of Laboratory Services R.S. Gass Building, 3rd Floor 630 Hart Lane, Nashville, TN 37216 Phone: 615-741-3437 Fax: 615-262-6393 Galen.E.Montgomery@tn.gov

Shipping Address:Division of Laboratory ServicesR.S. Gass Building, 3rd Floor630 Hart Lane, Nashville, TN 37216

Utah Department of Health

Key Contact: Patricia Getna | GC Project Supervisor Utah Public Health Laboratory 4431 South 2700 West Taylorsville, UT 84129 Phone: 801-965-2400 ggetna@utah.gov

Shipping Address: Utah Public Health Laboratory 4431 South 2700 West Taylorsville, UT 84129

Washington State Department of Health

University of Washington Key Contact: Olusegun O. Soge, PhD Laboratory Director, UW Neisseria Reference Laboratory & Chlamydia Laboratory Harborview Medical Center Global Health/CFAS 325 9th Ave, Box 359931 Seattle, WA 98104 Phone: 206-897-5325 Fax: (206) 897-5304 sogeo@u.washington.edu

Washington State Department of Health, Public Health Laboratories

Key Contact:

Michael Tran | GC Project Supervisor Washington State Department of Health Public Health Laboratories Division of Disease Control and Health Statistics 1610 NE 150th Street Shoreline, WA 98155 Phone: 206-418-5459 Michael.Tran@doh.wa.gov

FedEx, UPS and Express courier mailing address: Neisseria Reference Laboratory Harborview Medical Center 3NJ342A 908 Jefferson St. Seattle, WA 98104 Phone: (206) 897-5324

Appendix A: Naming Conventions

Type of Report	Naming Convention	Example
Documents Coming From Sentir		
Shipping Manifest – N. gonorrhoeae	3-digit sentinel site code Month of Collection (as 2 digits) Year of Collection	GISP only example: PHI_05_2023_GISP_Routine
	(as 4 digits)_Project_Routine	GISP/eGISP example: NOR_05_2023_eGISP_Routine
Shipping Manifest – N. meningitidis	sentinel site code_month_year_Nm	eGISP only example: ORA_05_2022_Nm
Clinical and demographic data	sentinel site code_month_year_project_Epi	GISP only example: POR_05_2023_GISP_Epi.xls
		GISP/eGISP example: COL_05_2023_eGISP_Epi.xls
Documents Coming From ARLN	Ns	
Aggregate AST Report to Sentinel Sites	3-digit sentinel site code _Month of testing (as 2 digits)_Year of testing (as 4 digits)	IND_03_2022
Alert to Sentinel Site	Add "_Alert1" (for the first alert file sent to the site that month), "_Alert2" (for the second alert file sent to the site that month), "_Alert3" etc to the end of the above naming convention	IND_03_2022_Alert1
Aggregate AST Report to CDC	GC AR Lab Network State_Month of testing (as 2 digits)_Year of testing (as 4 digits)	MD_03_2022
Alert or Quick-Send to CDC	Add "_Alert1" (for the first alert file sent	WA_03_2022_Alert1
	to the site that month), "_Alert2" (for the second alert file sent to the site that month), " Alert3" etc to the end of the	WA_03_2022_Alert2
	above naming convention	WA_Quick-Send_01
	SURRG sentinel sites only: Replace 'Routine' with 'Alert_Shipment Number' or 'Quick-Send_Shipment Number' on the shipping manifest name	SFO_05_2022_SURRG_Alert_01
Quarterly Shipment of Alert isolates	AR Lab Network State_Year_Quarter _Alert	TN_2023_Q2_Alert
Quarterly Shipment of WGS isolates	AR Lab Network State_Year_Quarter_WGS	TN_2023_Q1_WGS
Semi-Annual Shipment of 'Susceptible' Isolates	AR Lab Network State_Archive	TN_Archive

Appendix B: Instructions for Use of CDC Private File Transfer ProtocolPortal (FTP) Site

How to connect to FTPs

Shipping Manifests (SM) are saved in FTP sites. To access and download SM, you will need to log into the FTP site by using client software, such as FileZilla and WinSCP, or the computer's File Explorer. This section provides instructions for logging into the FTP sites using each of these methods.

Note: Filezilla and WinSCP can be used to access <u>**both**</u> private and encrypted FTPs. The computer's File Explorer can be used to access <u>**only**</u> private FTPs.

Private FTP:

GCWest (WA PHL)

Encrypted FTP:

GCSoutheast (TN PHL)

GCMidAtlantic (MD PHL)

GCMountainU (UT PHL)

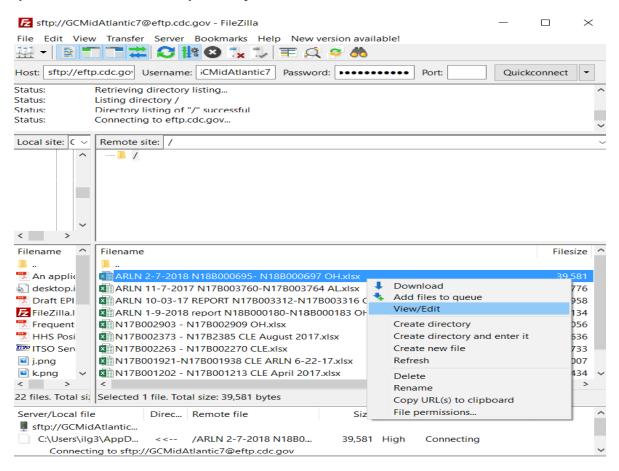
A. Using Filezilla:

1. Open FileZilla

Host:		Username:	Pass <u>w</u> ord:	Port:	Quickconnect
	i.	 Enter the address of the serven host: For <u>encrypted</u> FTP use: For <u>private</u> FTP use: <u>ftp</u> 	sftp://eftp.cdc.gov	in the Quickconn	ect bar.
	ii.	Enter user name FTP account: xxx			
	iii.	Enter password			

- Password: **xxxx**
- iv. Enter the port number (port **21** for Private FTP and **22** for Encrypted [S]FTP)
- v. Click on **Quickconnect** or press **Enter** to connect to the server.
- vi. Click **OK** when you get a warning about an unknown host key. (The first time you connect to the FTP server you may be asked to verify that it is a trusted site. Check the "Always trust certificate in future sessions" box. Then click "OK" to continue)

2. To download and save a file to your computer, **right click** on the desired file and select **"View/Edit"**. Once the file opens, you will be able to save it to your computer.



B. Using WinSCP:

- 1. Open WinSCP
 - i. Enter the address of the server in the field **Host name** host name:
 - For <u>encrypted</u> FTP use: **sftp://eftp.cdc.gov**
 - For <u>private</u> FTP use: <u>ftp://sftp.cdc.gov</u>
 - ii. Enter user name FTP account: **xxx**
- iii. Enter password Password: **xxxx**
- iv. Enter the port number (port **21** for Private FTP and **22** for Encrypted [S]FTP)

v. Click on Login or press Enter to connect to the server.

WinSCP	U	1							_		
Local Mark Files Comman	nds Session (Options Remote Help									
🕀 🔐 🕞 Synchronize 🔉		🚵 📦 Queue 👻 Trans	fer Settings Default	-	<i>3</i> -						
🔛 New Session											
-	省 🗑 🛶		e .	Ē	*	4 🛛 🗠		四合2	🗟 Find Files	1	
🗐 Upload 👻 📝 Edit 💌		🔒 Login				_			N ▼ [+ - ▼		
C:\											
Name	Size	📑 New Site		Session <u>File protocol:</u>					Rights	Owner	
📕 Intel				SFTP	~						
📕 local											
PerfLogs				Host name:			Port number:	_			
Program Files Program Files (x86)								-			
Temp				User name:		Password:					
Users											
Windows				Save	\		Advanced	-			
ScrubRetValFile.txt	1 KB							_			
		Tools 🔻	Manage 🔻		🔁 Login 🛛 🔻	Close	Help				
0 B of 4 B in 0 of 9			10	hidden							
Not connected.											
D											
🖺 / - GCSoutheast8@eftp	o.cdc.gov - W	INSCP								-	
Local Mark Files Comm	nands Sessio	on Options Remote	Help								
🕀 🚼 🚔 Synchronize			Transfer Settings De	efault	- 🥫	-					
GCSoutheast8@eftp.cd											
🛀 C: Local Disk	- 🚰 🝸	+ + → + 1 = 1	🏠 🎜 🔁		📙 / <root< td=""><td>-</td><td>🚰 🔽 📥</td><td>• • •</td><td>🖻 🗊 🏠 🎜</td><td>🗋 Find Files</td><td>E</td></root<>	-	🚰 🔽 📥	• • •	🖻 🗊 🏠 🎜	🗋 Find Files	E
🔄 🔄 Upload 👻 📝 Edit 🤜	- X 🛛 🕞	Properties 🚰 New	- + - V		Downl	oad 🗕 📝	Edit 🗕 🗙	🧷 🕞 Prop	perties 💣 Nev	w - + - 🛪	7
C:\					/						_
Name	Size	е Туре	Changed		Name	^		Size Chano	red	Rights	Owner
Intel	0.20	File folder	8/11/2017 12:01:39	PM	L				,00	rugino	o mici
local		File folder	8/21/2017 11:26:49		ARLN 01	-26-2010			6:25:41 PM	rw-rw-rw-	user
PerfLogs		File folder	8/11/2017 1:29:07		ARLN 1-	11-18	Open		3 11:57:08 AM		
Program Files		File folder	1/19/2018 3:11:29	PM	ARLN 2-	22-20 💆	Edit		3 4:42:46 PM	rw-rw-rw-	user
Program Files (x86)		File folder	3/22/2018 12:44:26	AM	ARLN 2-	22-20 📴	Download	FS	5 🕨 3 12:14:41 AN	n rw-rw-rw-	user
📜 Temp		File folder	3/22/2018 12:19:57	' PM	ARLN 2-		Duplicate	Shift+F5	P TELE NO TY II	n rw-rw-rw-	- user
Users		File folder	3/22/2018 12:36:03	8 PM	ARLN 3-		Move To	Shift+F6			user
Windows		File folder	3/28/2018 12:02:45		ARLN 10		Delete	F			user
ScrubRetValFile.txt	1 KB	3 Text Document	5/10/2017 1:06:57	AM	ARLN 10	_	Rename	F2			user
					ARLN 11		File Custom (Commands	, 17 8:19:56 AN		
					ARLN 11		File Names		9:37:39 AM	rw-rw-rw-	
					ARLN 11	-22-2	Properties	FS	7 5:46:41 PM	rw-rw-rw-	
					ARLN 12	14 2017 1			1 / 6:37:23 PN		
					ARLN 12				2018 6:44:40 PM 2018 6:48:14 PM	rw-rw-rw-	
		C 1			ARLIN 12	14-2017 N	• • • • •	1/23/	LU IU U.HO. 14 PIVI	WI-W-IW-IW-	usei

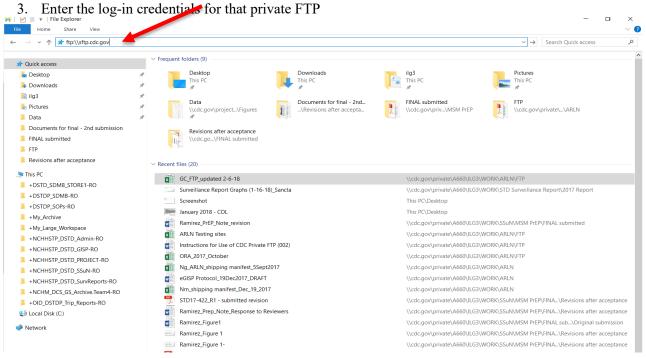
2. To download and save a file to your computer, **right click** on the desired file and select **"Open"**. Once the file opens, you will be able to save it to your computer. You can also select **"Download"** to directly save it to your computer.

C. <u>Using the computer's File Explorer</u> – Use ONLY for <u>PRIVATE</u> FTPs: NOTE: Only works in computers with Windows 10 or later versions.

1. First, go to the File Explorer. Click on "Quick access".

 Trequent folders (9) Desktop Into FC Desktop Into FC Desktop Into FC Desktop Vickogov/project./Vigures Documents for heal Desktore after acceptance VickogoSPINAL submitted Revisions after acceptance VickogoSPINAL submitted Recent files (20) GC.FTP updated 2-6-10 Surveitance Report Crapts (1-16-10).Sencta Sorcenshot Raming. JNFP. Naturevision 	epta. Vkdc.gov/private/LMSM PrCP (kodc.gov/private/L/VRLN Vkdc.gov/private/L6660/LC3/WORKARLN/TP Vkdc.gov/private/L6660/LC3/WORKARLN/TP Vkdc.gov/private/L6660/LC3/WORKARLN/TP Vkdc.gov/private/L6660/LC3/WORKARLN/TP Vkdc.gov/private/L6660/LC3/WORKARLN/TP Vkdc.gov/private/L6660/LC3/WORKARLN/TP Vkdc.gov/private/L6660/LC3/WORKARLN/TP Vkdc.gov/private/L6660/LC3/WORKARLN/TP
This PC T	Part C Part C
Recent files (20) GC_FTP_updated 2-6-10 Surveillance Report Graphs (1-16-10)_Sencta Streenshot Jonuary 2018 COL	\\cdc.gor\private\A650\LC3\WOR0.STD Surveillance Report\2017 Report This PC\Desidop This PC\Desidop
Surveillance Report Graphs (1-16-10)_Sancta Screenshot January 2018 CDL	\cod: gor/private/\660\LC3\WORKSTD Surveillance Report(2017 Report This PC\Desidop This PC\Desidop
10.0	\\cdc.gov.private\A650\II.G3\WCRK\S5uN\M5M PrEP,EINAL submitted
ARUN Testing sites Instructions for Use of CDC Private FTP (002) GR4_2017_October Ng_ARUN_stypping manifest_SSept2017 GR4_05P Printed_15Prior2017_DRAFT	\\ude.gov/grivate/A660/LC3\WODR/ARLN/TP \\ude.gov/grivate/A660/LC3\WODR/ARLN/TP \\ude.gov/grivate/A660/LC3\WODR/ARLN/TP \\ude.gov/grivate/A660/LC3\WODR/ARLN \\ude.gov/grivate/A660/LC3\WODR/ARLN
Nm shipping manifest Day 19 2017 ST017-422,R1 - submitted revision Kamiraz_Hep_Note_Kesponse to Kenewers Kamiraz_Hep_Note_Kesponse to Kenewers	\ude.gov/private/A660\LC3\WORKARLN \\ude.gov/private/A660\LC3\WORKSSUN(MSM PEPV/IN/L_\Revisions after acceptance \\ude.gov/private/A660\LC3\WORKSSUN(MSM PEPV/IN/L_\Revisions after acceptance \\ude.gov/private/A660\LC3\WORKSSUN(MSM PEPV/IN/L sub_\Original submission
Raminez_Figure 1 Reminez_Figure 1 STD17-122_R1 (1) - submitted revision	\\\\\\\\\\\\\\\\\\\\\\\\\\\\\\\\\\\\
	Ng_ARLN_pripping manifest_Stept2017 eGISP Protocol_19Dec2017_DBAFT Nm_sVipping manifest_Dec_19_2017 STD17-422,81 - submitted revision Raminez_Freg_Vote_Response to Reviewers Raminez_Figure 1 Raminez_Figure 1-

2. Type "ftp:\\sftp.cdc.gov" on the bar (click "Enter"):



Log On	As ×
?	Either the server does not allow anonymous logins or the e-mail address was not accepted.
	FTP server: sftp.cdc.gov
	User name: GCWest ~
	After you log on, you can add this server to your Favorites and return to it easily.
⚠	FTP does not encrypt or encode passwords or data before sending them to the server. To protect the security of your passwords and data, use WebDAV instead.
	Log on anonymously
	Log On Cancel
	is PC
	DSTD_SDMB_STORE1-RO
	DSTDP_SDMB-RO
	DSTDP_SOPs-RO

4. You're in! Now you can see all the folders within the private FTP site.

→ 🗸 🛧 🔩 > The Internet > sftp.cc	ic.gov				✓ ♥ Search sftp.cdc.gov
Quick access		GCWest_CDC_Monthly Report	GCWest1	GCWest2	GCWest3
🔚 Desktop	*				
💺 Downloads	*		0.000 - 15		0011 17
📔 ilg3	*	GCWest4	GCWest5	GCWest6	GCWest7
The Pictures	*				
📕 Data	*	GCWest8	GCWest9	January 2018 - COL.xlsx	test.txt
Documents for final - 2nd submission					
FINAL submitted					
FTP					
Revisions after acceptance					
This PC					
+DSTD_SDMB_STORE1-RO					

Contacts

For questions/issues related to GISP sites, contact Sancta St. Cyr (**oew3@cdc.gov**), GISP/eGISP Project Officer. For questions/issues related to SURRG sites, contact Emily Learner (**kvd7@cdc.gov**), SURRG Project Officer. For questions/issues related to GISP/eGISP data, contact Alesia Harvey (**abj1@cdc.gov**), Data Manager. For questions/issues related to GISP/eGISP, contact LaShondra Berman (**zhj5@cdc.gov**), Project Manager.