IN-DEPTH SURVEY REPORT:

EXPOSURES DURING THE SPOTTING PROCEDURE IN A COMMERCIAL DRY CLEANER

at

Widmer's Dry Cleaning Cincinnati, Ohio

REPORT WRITTEN BY.
Amy Beasley Spencer
Gary S Earnest
Ronald J Kovein

REPORT DATE July 1995

REPORT NO ECTB 201-13b

U.S. Department of Health and Human Services
Public Health Service
Centers for Disease Control and Prevention
National Institute for Occupational Safety and Health
Division of Physical Sciences and Engineering
4676 Columbia Parkway - R5
Cincinnati, Ohio 45226

PLANT SURVEYED Widmer's Dry Cleaning Specialists

2016 Madison Road Cincinnati, Ohio 45208

SIC CODE 7216

SURVEY DATE August 29-31, 1994

SURVEY CONDUCTED BY Amy Beasley Spencer

Gary S Earnest Ronald J Kovein

EMPLOYER REPRESENTATIVES Steve Carico, Manager

John J. Olmstead Jr., Owner

EMPLOYEE REPRESENTATIVES No union

MANUSCRIPT PREPARED BY Deanna L Elfers

Debra A Lipps

DISCLAIMER

Mention of company names or products does not constitute endorsement by the Centers for Disease Control and Prevention (CDC)

EXECUTIVE SUMMARY

A study was conducted at Widmer's Dry Cleaning in Cincinnati, Ohio, to evaluate workers' exposures during the spotting procedure. The existing engineering control in place for the spotting process was a small kitchen-type hood. This hood was inadequate to remove the contaminated air, as evidenced by smoke tubes. Air samples were collected on charcoal tubes. Personal breathing zone (PBZ) long-term samples for the spotter and tagger were taken for perchloroethylene (perc), trichloroethylene, 2-butoxycthanol, and hexylene glycol. Short-term PBZ samples were collected for perc, trichloroethylene, methyl isobutyl ketone (MIBK), and n-butyl acctate. Area samples were collected only for perc and trichloroethylene. All levels were below OSHA limits, and all concentrations of 2-butoxyethanol and hexylene glycol were nondetectable. Specific recommendations included exhaust of the spotting process to the outdoors, isolation of the spotting process during management's planned facility construction, proper use of personal protective equipment, and additional training for the spotter to reduce solvent usage and to achieve a more selective spotting procedure.

INTRODUCTION

The Engineering Control Technology Branch (ECTB), Division of Physical Sciences and Engineering (DPSE), National Institute for Occupational Safety and Health (NIOSH), has undertaken a study of the dry cleaning industry to update a 1980 NIOSH engineering control study of the industry and provide dry cleaners with recommendations for practical control measures based on current technology (see Appendix A) The focus of this in-depth study is to evaluate exposures during the spotting process

A walk-through evaluation was performed at Widmer's Dry Cleaners in Cincinnati, Ohio, in January 1993² to evaluate only the dry cleaning process. That evaluation revealed that the levels of perchloroethylene (perc) at the shop were within limits set by OSHA regulations. In April 1994, Widmer's Dry Cleaners received a letter from OSHA documenting a complaint that employees were getting sick from perchloroethylene (perc) from the dry cleaning machines, and that there was inadequate ventilation. Upon further discussion with the management of Widmer's, it seemed that there was much concern displayed by the employees in the clothing tag-in room where pre-spotting was performed. In the previous walk-through of Widmer's, the spotting (both pre- and post-) were performed in a different location on the second floor. The pre-spotting process was moved downstairs to the clothing tag-in area in February 1994. The employees in the tag-in room believed that they were being exposed to excessive amounts of perc and other chemicals used for pre-spotting. The management requested that NIOSH researchers evaluate the pre-spotting process in the clothing tag-in room.

This report describes the evaluation of the pre-spotting process conducted at Widmer's Dry Cleaners. The purpose of this study was to evaluate occupational health hazards associated with the use of various chemicals during the pre-spotting process

PLANT AND PROCESS DESCRIPTION

PLANT DESCRIPTION

Widmer's Dry Cleaning is a large, commercial shop located in Cincinnati, Ohio The survey was conducted in the main facility, a two-story building located on a corner lot, between Hyde Park and Walnut Hills. There are two satellite locations that pick up and drop off clothing for the main shop. Widmer's main shop has been located at its present site since approximately 1910. However, most of the equipment at this shop is very modern.

There are approximately 85 employees at the main facility, of which 60 percent are female. The shop is open for business from 7:00 a.m. to 6:30 p.m. Monday through Friday and 7:30 a.m. to 4:00 p.m. on Saturday. The average employee schedule is from 6:30 a.m. to 3:30 p.m., five days a week. The spotter usually works 8 hours per day, 40 hours per week. Widmer's is able to clean approximately 1,100 lb of clothing per gallon of perc purchased. Their three primary dry cleaning machines each use approximately 2 gal of PERC per week.

The shop layout is shown in Figures 1 and 2. The clothing tag-in room where pre-spotting occurs is shown in Figure 3. The first floor is used for customer service, offices, marking and tagging, pre-spotting, dry cleaning, and storage. The delivery vans are loaded and unloaded at the dock along Cinnamon Street. The second floor is used for post-spotting, pressing, conventional laundry, and bagging An overhead conveyor system is used to transport clothing from the first to second floor.

PROCESS DESCRIPTION

Upon arrival, the garments are sent to the tagging room where they are tagged and logged on a computer-based tracking system. The clothing is checked for stains and rips by the pre-spotter. The pre-spotter also uses a small bottle of perc in order to check for the colorfastness of garments before dry cleaning. Garments with visible stains are pre-treated with various chemicals, and sorted into three bins, whites, darks, and lights. Garments are also sorted by weight and finish. The garments to be dry cleaned are loaded in one of three enclosed, dry-to-dry machines (Boewe® Model P546). These 46-lb machines are approximately 2.5 yr old and have some of the latest available control options. Clothes are manually removed from the machine, loaded into a basket, then placed on a conveyor and transported to the second floor for pressing. After each garment is pressed, it is wrapped in plastic, and stored for pickup or delivery.

The Spotting Process

Two general categories of stains are water soluble and solvent soluble. There are also two general categories of spotting chemicals. "wet-side" chemicals that may contain water are used to remove water-soluble stains, and "dry-side" chemicals which do not contain water are used to remove solvent-soluble stains. The spotting process has two components: pre-spotting which involves the use of "dry-side" chemicals to remove or loosen solvent-soluble stains, and post-spotting which utilizes "wet-side" chemicals to remove water-soluble stains. At Widmer's, pre-spotting involves very little use of tools, usually the solvent is simply squirted on the stain before the garments are sorted. It was estimated that the pre-spotter treats approximately 2,500 garments per day.

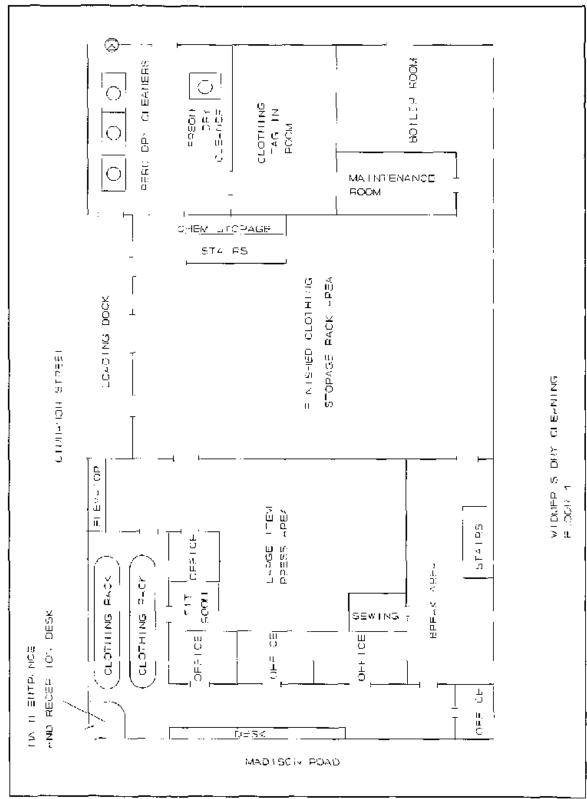


Figure 1 First floor Widmer's Dry Cleaning

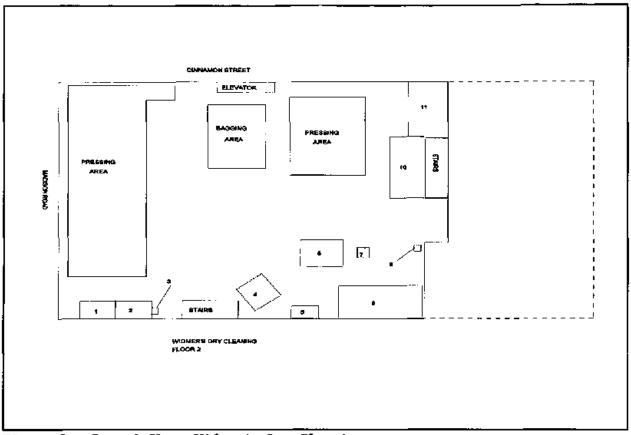


Figure 2. Second floor Widmer's Dry Cleaning

LEGEND FOR FIGURE 2

- 1 Men's Room
- 2 Ladies' Room
- 3 Water Fountain
- 4 Dry Cleaning Machine
- 5 Conventional Laundry Machines
- 6 Spotting Area
- 7. Wind Whip
- 8 Cissell Dryer
- 9. Eye Wash
- 10 Laundry Marking Area
- 11 Conventional Laundry Machines

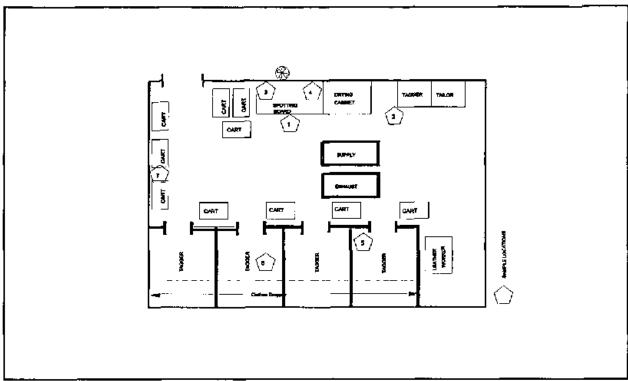


Figure 3 Clothing Tag-in Area where spotting occurs

Stains that were water-soluble which may further set during the dry cleaning process (rendering them more difficult or impossible to remove later) were sent upstairs to the post-spotting station for treatment before dry cleaning. All other post-spotting was done after dry cleaning the garment. Post-spotting was used when the stain was not visible before dry cleaning, or when the stain was not completely removed after pre-spotting and dry cleaning. Post-spotting was much more time intensive, and involved the use of special equipment and tools. It was performed on a spotting board equipped with pressurized air, steam, and water guns designed to flush the chemicals and stains from the garments. Small brushes, spatulas, and fingers were used to help remove the stain. A foot-pedal actuated vacuum was used to capture the excess spotting chemicals, which were held in a storage reservoir until disposed of as hazardous waste. The remainder of the report will focus on the pre-spotting portion of the stain removal process. For simplicity, the authors will refer to "pre-spotting" as "spotting" in the remainder of this paper.

Four chemicals were used for spotting during the evaluation Pyratex*, Picrin*, Two-in-one*, and Wetspo* Pyratex* is primarily methyl isobutyl ketone (MIBK), n-butyl acetate, and 2-butoxyethanol Picrin* is primarily trichlorocthylene Two-in-one* is a mixture of Picrin* and Streetex*, Streetex* is mostly hexylene glycol and diacetone alcohol Wetspo* is primarily composed of perc

Pyratex® is used for collar stains and grease, oil, ink, and paint stains; it is mainly used for tough stains on durable garments. Picrin® is used to remove paints. Two-in-one® is used for light oil and grease stains. Wetspo® is used for ink stains. On an average day, the spotter used 48 oz of Pyratex®, 24 oz of Two-in-one®, 6 oz of Wetspo®, and 6 oz of Picrin®. The spotter also used approximately 4 oz of perc per day to check for fabric colorfastness. Some of the other common spotting chemicals used in other dry cleaners may include. amyl acetate, petroleum naphtha, oxalic acid, acetic acid, dilute hydrofluoric acid, hydrogen peroxide, and aqueous ammenia.

The Clothing Tag-in Room: The Location of the Spotting Process

The clothing tag-in room is approximately 20 ft by 30 ft. There is a door opening covered with thick plastic strips to keep in the heat or air conditioning. In addition to the spotter, there are five to six other employees performing various tag-in or repair functions The spotting table was built by employees of Widmer's It is located against the wall, near the door opening, and is approximately 3 ft high on the front and is angled toward the worker at approximately 20 degrees The working surface of the table is approximately 3.5 ft wide and 2.5 ft long. The top of the spotting table is constructed of nonporous laminated countertop surface. the rest of the table is made with wood covered with shellac to inhibit chemical saturation The spotting chemicals are kept in small plastic squeeze bottles for easy application On the right side of the table are holes in which the spotter places the solvent bottles and another hole to place his spotting brush Larger metal containers of the spotting chemicals are stored on a small shelf underneath the working surface of the table Soon after the spotting was moved into the tag-in room, the tag-in workers started to complain about the odor. The management installed a small kitchen exhaust hood (Broan Microtek Systems IV) Model 88,000C) above the spotting station to reduce inhalation hazards from the spotting chemicals. The hood exhausted into the adjacent room, the dry cleaning room The tag-in workers did not believe this improved the odors. The hood was mounted on the wall, approximately 6 ft high; this was approximately 3 ft from the spotting table surface. At the face of the hood, the average velocity was approximately 170 ft per min (fpm) At a distance of 6 in below the face, there was a negligible amount of air movement due to the hood. The hood was also tested with smoke tubes, there was no air movement near the work surface.

The clothing tag-in room had a dedicated air handling unit. The supply and exhaust were located in the middle of the room, side by side. The supply protruded from the ceiling and had three registers a circular register at the bottom, and two rectangular registers on the sides, directed toward the back of the room towards the wall where the spotter was located. Smoke tube testing surprisingly showed that there was very little entrainment of the supply air into the exhaust in the room since they were located beside each other. However,

there was some swirling of air up under the circular supply. The workers in the back of the room reported that they sometimes cover the air register supplying air to the back of the room because "it is too much wind". Examination of the air handling unit located on the roof showed that it was in good condition. However, the outside air intakes were closed, thereby allowing no fresh air intake to enter the tag-in room, there was 100 percent recirculation of air.

POTENTIAL HAZARDS

Spotting involves the selective application of a wide variety of chemicals and steam to remove specific stains. Individuals who perform the spotting process may be exposed to toxic chemicals through skin or eye contact or inhalation of vapors. The primary hazards posed by chemicals used in the spotting process is skin damage resulting from chronic or acute exposure, or injury to the eyes, however, chemicals that readily vaporize and have a high toxicity could also pose a risk from inhalation. Vapor pressure, toxicity, ventilation, and the manner and frequency of use, and air concentration should all be considered when assessing the risk from inhalation. For a more detailed discussion about potential chemical hazards during the spotting process, refer to Appendix B.

EVALUATION CRITERIA

NIOSH considers perchloroethylene to be a potential occupational carcinogen and recommends that exposure be reduced to the lowest feasible limit.⁴ The current OSHA permissible exposure limit (PEL) for perchloroethylene is 100 ppm, 8-hr time-weighted average (TWA) exposure, perc has a Short-Term Exposure Limit (STEL) of 200 ppm ⁵ OSHA had lowered the PEL to 25 ppm in 1989 under the Air Contaminants Standard ⁶ In July 1992, the 11th Circuit Court of Appeals vacated this standard OSHA is currently enforcing the 100 ppm standard, however, some states operating their own OSHA-approved job safety and health programs will continue to enforce the lower limits of 25 ppm OSHA continues to encourage employers to follow the 25 ppm limit ⁷

Trichloroethylene has a TWA of 100 ppm, and a STEL of 200 pm,⁵ NIOSH recommends a TWA of 25 ppm ⁸ For 2-butoxyethanol, the OSHA TWA is 50 ppm and the NIOSH TWA is 5 ppm ⁸ For hexylene glycol, NIOSH recommends a ceiling of 25 ppm.⁸ For MIBK, the OSHA TWA is 50 ppm, and the STEL is 75 ppm ⁵ For n-butyl acetate, both NIOSH and OSHA have a TWA of 150 ppm, and the STEL is 200 ppm ^{8,5}

RESULTS

INDUSTRIAL HYGIENE SAMPLING

The sampling methodology is described in Appendix C. Air sampling was conducted for two days to evaluate the tagger and spotters' personal breathing zones (PBZ) for perc, trichloroethylene, 2-butoxyethanol, hexylene glycol, MIBK, and n-butyl acetate. Additionally, five locations were sampled to obtain area concentrations of perc and trichloroethylene. Sampling results are shown in Appendix D as TWA concentrations. For the results that were reported as nondetectable (ND), the limit of detection (LOD) was used in Tables 1, 2, and 3 to obtain the most conservative value for concentration. The LOD was reported as 0.01 mg/sample for all the chemicals sampled. For the results that were reported below the limit of quantitation (LOQ), the reported values were used. The LOQ was reported as 0.033 mg/sample for all the chemicals sampled.

The long-term PBZ samples were collected for an average time of 115 min. No 2-butoxyethanol or hexylene glycol was detected in the PBZ samples. The spotter's TWA exposures of perc and trichlorethylene for days one and two were, respectively, 5.40 ppm and 12.31 ppm, for the tagger, the exposures were 2.64 ppm and 9.50 ppm. Average PBZ exposures are shown in Table 1. During day one for the PBZ samples, the sampling pump was inadvertently not turned on, therefore, only three samples were taken for the tagger.

Table 1 -- Eight-Hour PBZ Exposures

Worker	Day	n	TWA (ppm)	Perc Range (ppm)	Trichle TWA (ppm)	rethylene Range (ppm)	2-Butoxy- ethanol (ppm)	Hexylene glycol (ppm)	Total Sample Time (min)
Spotter	1	4	5 40	2 44-8 73	2 37	0 55-4 48	<0 09	<0.09	472
Tagger	1	3	2 64	ND-4 46	0 30	ND-0 47	-	-	360
Spotter	2	4	12 31	4 73-24 07	3 11	0 80-9 08	< 034	<0 09	436
Tagger	2	4	9 50	4 69-13 48	1 46	0 62-2 88	-	•	444

For the four chemicals that have a STEL, short-term PBZ samples were taken The average exposures (time-weighted) are shown in Table 2. Area samples were taken for perc and trichloroethylene, and average exposures (time-weighted) are shown in Table 3

Table 2 -- Spotter's PBZ Time-Weighed Average Short-Term Exposures

Dav	n	Pe Avg	erc (ppm) Range	Trich! Avg	oroethylene Range	MIBI Avg	K (ppm) Range		Butyl ite (ppm) Range	Sample Time (min)
1	27	5 87	ND-16 93	2 21	ND-9 16	1 39	ND-2 44	1 89	ND-3 52	15 3
2	25	6 65	ND-38 70	1 40	ND-5 13	1 65	ND-4 20	2 28	ND-5 69	16 9

Table 3 -- Time-Weighed Average Area Sample Concentrations

Area	Location (Figure 3)	Day	n	TWA (ppm)	Perc Range (ppm)	Trichle TWA (ppm)	orethylene Range (ppm)	Total Sample Time (min)
Back	#2	1	4	5 30	2 98-9 00	1 49	0 46-2 56	484
Table	#3	1	4	5 26	2 83-8 80	1 53	0 46-2 56	484
Above	#4	1	4	4 83	2 74-8 25	1 77	0 71-2 89	484
Tag stn	#5	1	4	5 15	2 79-8 93	1 32	0 43-2 19	488
Door	#7	1	4	5 58	3 11-9 71	1 10	0 39-1 87	488
Back	#2	2	4	6 95	3 67-11 91	1 30	0 86-2 11	480
Table	#3	2	4	12 91	3 93-25 43	3 45	0 90-8 82	480
Above	#4	2	4	7 27	3 81-11 80	1 79	1 19-2 40	480
Tag stn	#5	2	4	12 43	3 05-24 88	2 82	0 73-7 59	480
Door	#7	2	4	11.72	4 05-24 19	2 13	0 28-5 85	480

Since the spotter is exposed to multiple solvents, the additive effects of the multiple solvents should be examined. To evaluate whether the total solvent exposure is excessive, a combined exposure, $C_{\rm E}$, is calculated using the following equation

$$C_E = C_1/T_1 + C_2/T_2 + C_1/T_1$$

Where. $C_n = \text{Exposure to an individual contaminant (ppm)}$ $L_n = \text{The OSHA TWA for the individual contaminant (ppm)}$ If the value of $C_{\rm E}$ is less than 1, the combined exposure is believed to be acceptable. When using this calculation for the data collected in this study, the OSHA TWA for each chemical was used when available. For hexylene glycol, no OSHA TWA was available, therefore, the NIOSH ceiling of 25 ppm was used. The highest percentage of the TLV calculated for the mixture was 0.10, during day 2 for the tagger, who was tested for perc and trichloroethylene exposures.

REAL-TIME MONITORING

Video recording and real-time monitoring were performed during the spotting procedure. Since the air sampling results showed such low concentrations of various chemicals, the real-time data was evaluated qualitatively. The real-time sampling data was gathered over a basket beside the spotting table where garments are placed after they are spotted. The excess solvent in the garments continued to off-gas into the tag-in room, as qualitatively evidenced by the real-time instrumentation. As expected, the relative concentration of solvents above the basket peaked when a garment with solvents on it was placed in the basket. There also appeared to be a cumulative effect, as the level of garments increased in the basket, the overall background level of solvents also seemed to increase, as shown in Figure 4.

DISCUSSION

CONTROLS FOR THE SPOTTING PROCESS

During the spotting process, it appeared that there was an excess of spotting solvents applied. There was little close examination of the type of stain before a seemingly excess of solvents was poured on the garment by the spotter. However, lack of stain examination perceived by the authors could actually be due to the experience of the spotter, perhaps little inspection is required to determine the necessary treatment. However, using the solvents more sparingly could reduce the off-gassing of the excess solvent during spotting, and also when they are placed in the baskets beside the spotting table.

Local exhaust ventilation appears to be the most effective and realistic control approaches for reducing solvent exposures during the spotting process. Another control is isolation. Isolation refers to placing a physical or time barrier between the hazard and the workers. Isolation of both the process and chemicals from the worker is being used in some dry cleaning shops today. Many facilities no longer store large quantities of solvent on the premises. Instead, they have a supplier deliver it as needed, or have outside storage. It is often difficult to isolate the spotting procedure in small shops such as Widmer's due to space constraints.

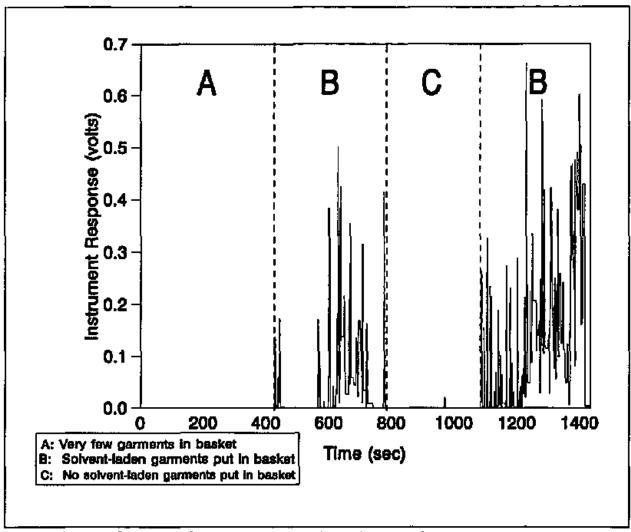


Figure 4 Real Time Solvent Concentrations Over Basket

Larger shops have more space which provides greater flexibility for isolating various processes, such as the spotting process. It appears that there is very little room at Widmer's to properly isolate the spotter from the other six employees in the tag-in room, yet still maintain the close proximity to the tag-in and dry cleaning process to ensure an acceptable flow of operations. Although the spotter has greater exposure to solvents compared to other workers in the tag-in room, the other workers are needlessly exposed. During discussions with the other workers in the tag-in room, it appeared that almost all reported headaches that they believed were caused by breathing the solvents. There were several complaints regarding the odor of some of the solvents also. In order to be effective, process.

isolation must be used in conjunction with good local and general ventilation to lower the spotter's exposures

Local ventilation is considered the "classic method" of control, attempting to capture contaminants before they escape into the environment. There needs to be sufficient face velocity for the exhaust system to help to capture and prevent solvent vapors from escaping into the shop. Local exhaust ventilation is effective because it captures solvent vapors where they are most concentrated, at the source This prevents vapors from reaching the worker's breathing zone, as well as reducing diffusion throughout the plant. Widmer's management attempted to use local ventilation by installing the small kitchen exhaust hood. However, this ventilation was not appropriate nor effective for three reasons (1) The velocity of air from the hood was inadequate to capture the contaminants originating from the table surface, (2) Improper placement. If the velocity of air was high enough to capture the contaminants, since the hood is located over the spotter's head, the contaminants would be pulled through the personal breathing zone (PBZ) of the worker, and (3) The contaminated air was being exhausted into the adjacent room where a worker was performing dry cleaning, the contaminated air should be vented outside the building

General ventilation should add fresh air and remove general facility air to dilute contaminant concentrations below a specified level. The air handling unit which serviced the tag-in room appeared to be in good condition, however the fresh air intake was closed. Although the maintenance personnel explained that the intake is controlled automatically by the system, the fresh air intake should never be fully closed.

The use of personal protective equipment at this facility needs improvement Personal protective equipment is particularly important for the spotters who use a wide variety of hazardous chemicals. There was a very brief written policy regarding respirators, but no fit testing program was in place. There was no written program or policy concerning the use of other personal protective equipment. Workers and management seemed largely unconcerned with its usage. Both gloves and respirators were available, but not being used. The gloves were made of natural rubber, and the respirator was a single-use variety. The gloves were likely inappropriate due to the variety of chemicals being used. The respirator was not marked "disposable after use," so even if it was used, it would likely be reused at a later date.

General maintenance and housekeeping appeared to be good. The shop, although crowded, was neat and orderly and regular maintenance was performed. Routine maintenance was performed on all the equipment

CONCLUSIONS AND RECOMMENDATIONS

Widmer's Dry Cleaning was able to maintain all exposure levels below NIOSH recommendations and OSHA limits for the following chemicals—trichloroethylene, 2-butoxyethanol, hexylene glycol, MIBK, and n-butyl acetate—However, NIOSH recommends controlling perc to the lowest feasible limit. As expected, the highest TWA PBZ exposures (long- and short-term) were for the spotter. The highest area exposures were found on the spotting table—These levels are likely due to an inadequate local exhaust ventilation system. When considering the additive effect of the multiple solvents being used, it appears that exposures are well below what is considered acceptable

Even though concentrations were below those recommended, there were still complaints from the employees working in the clothing tag-in room. These complaints indicated additional measures should be taken to reduce unpleasant odors and subsequent irritation of employees. It is recommended that exhaust ventilation to the outside should be incorporated for the spotting process. A slot hood at table level or a downdraft table exhausting to the outside should be considered. With the exhaust located closer to the source of contaminants, the contaminants will not be pulled up through the breathing zone of the spotter before being removed.

There are plans by Widmer's management to enlarge the facility. This enlargement will occur on the first and second floors, to increase the amount of room in the area near the back wall of the clothing tag-in room. The spotting process should be moved to this new area and be isolated from the other workers in the tag-in room. During the construction process would be an optimum time to design and incorporate proper exhaust to the outdoors for the spotting process in the new area. Makeup air must be provided to account for the air exhausted. An inadequate volume of makeup air may result in negative pressure areas, perhaps resulting in drafts which may interfere with the exhaust hood. If makeup air is introduced, it should enter some distance from the exhaust to prevent short circuiting of the air. As recommended by the American Society of Heating, Refrigeration, and Air-Conditioning Engineers (ASHRAE), the ventilation system in all dry cleaning facilities should provide at least 30 cfm of outside air perperson.⁹

The management should consider additional training for the spotter regarding reducing solvent usage and how to perform more selective pre-spotting. This would also help to reduce the off-gassing of the solvents on the garments in the baskets waiting to be dry cleaned.

Dermal and splash exposures are also a concern during the spotting process. Use of PPE such as gloves, goggles, and a chemical resistant apron is suggested for

routine use by the spotter Gloves and aprons should be made of solvent-resistant materials such as viton fluoroclastomer, polyvinyl alcohol, or unsupported nitrile When deciding on a specific glove to use, factors such as permeation, durability, dexterity, and cost should be considered. Whenever swelling or softening of the gloves or seepage of perc into the glove is observed, the gloves should be replaced. Damaged gloves can actually increase the potential hazard since solvents can be trapped inside the glove, providing constant solvent contact with the spotter's skin.

Chemical splash goggles should be worn to prevent eye injury when workers are using hazardous chemicals. Accidental contamination of the eye could result in minor irritation or complete loss of vision. Use of chemical splash goggles is particularly important in the spotting area where a wide variety of toxic chemicals were being used to remove stains. Additionally, there should be an eye wash station located near the spotting area to provide prompt eye irrigation if it is needed. If chemical contamination of the eye does occur, prompt irrigation for at least 15 min can play a deciding role in limiting the extent of damage.

Implementation of these recommendations should help Widmer's Dry Cleaners lower exposures to volatile spotting solvents during the spotting process to as low as technically feasible. In summary, effective engineering measures, good work practices, and appropriate PPE should be implemented and maintained in order to keep exposures to hazardous spotting solvents as low as possible.

REFERENCES

- NIOSH [1980] Engineering control technology assessment of the dry cleaning industry by Donald E. Hurley and R. Scott Stricoff. Cincinnati, OH. U.S. Department of Health and Human Services, Public Health Service, Centers for Disease Control, National Institute for Occupational Safety and Health, DHHS (NIOSH) Publication No. 80-136
- NIOSH [1993] In-Depth Survey Report Exposures During the Spotting Procedure in a Commercial Dry Cleaner at Widmer's Dry Cleaning, Cincinnati, Ohio by Gary S Earnest and Amy Beasley Spencer Cincinnati, OH US Department of Health and Human Services, Public Health Service, Centers for Disease Control and Prevention, National Institute for Occupational Safety and Health, ECTB Report No 201-13a
- OSHA [1994] Letter to Widmer's Cleaners from William M. Murphy, Area Director, April 20, 1994, Complaint #74392630.

- 4 NIOSH [1978] Current Intelligence Bulletin 20: tetrachloroethylene (perchloroethylene). Cincinnati, OH US Department of Health, Education, and Welfare, Public Health Service, Center for Disease Control, National Institute for Occupational Safety and Health, DHEW (NIOSH) Publication No. 78-112
- 5 CFR [29 CFR 1910.1000] Labor Code of Federal Regulations Washington, DC US Government Printing Office, Office of the Federal Register.
- 6 54 Fed Reg 2687 [1989]. Occupational Safety and Health Administration rules and regulations; final rule
- 7 Clark RA [1993]. Memorandum of March 30, 1993, from Roger A Clark, Director of Compliance Programs, OSHA, to Office Directors, OSHA concerning most frequently asked questions on the Air Contaminants Rule
- NIOSH [1992] NIOSH Recommendations for Occupational Safety and Health Cincinnati, OH US Department of Health and Human Services, Public Health Service, Centers for Disease Control, National Institute for Occupational Safety and Health, DHHS (NIOSH) Publication No 92-100
- 9 American Society of Heating, Refrigeration, and Air-Conditioning Engineers Ventilation for Acceptable Indoor Air Quality (ANSI/ASHRAE Standard 62-1989). Atlanta, GA. ASHRAE, 1989

APPENDICES

APPENDIX A: BACKGROUND

The National Institute for Occupational Safety and Health (NIOSH), is located in the Centers for Disease Control and Prevention (CDC) under the Department of Health and Human Services (DHHS). In the late 1970s and early 1980s, a NIOSH-sponsored engineering control technology study was conducted in the dry cleaning industry. Since that study, significant changes involving equipment, processes, and work practices have occurred within the industry. Many of these changes were initiated by new epidemiologic, toxicologic, and environmental data for the primary solvent, perchloroethylene (perc). For these reasons, ECTB has undertaken a study of dry cleaners to determine which engineering control recommendations from the 1980 NIOSH report are still valid. Additionally, during the course of this study, controls for other industry hazards, such as ergonomic hazards or exposure to spotting chemicals, will be evaluated. This industry currently has in excess of 30,000 commercial shops and approximately 244,000 employees in the United States.

Data from the OSHA Integrated Management Information System (IMIS) from 1984-1988, indicates that approximately 20 percent of samples taken at dry cleaning shops exceeded 100 ppm ³ In 1988, the OSHA Director of Federal-State Operations conducted a nationwide query of the OSHA State Consultation Programs asking for high risk small businesses in need of occupational safety and health research. The dry cleaning industry was the second-most mentioned small business behind autobody repair shops ⁴ Preliminary information gathered by the NIOSH Division of Surveillance, Hazard Evaluations, and Field Studies has shown a high incidence of back pain among laundry and dry cleaning workers ⁵

REFERENCES - APPENDIX A

- NIOSH [1980] Engineering control technology assessment of the dry cleaning industry by Donald E. Hurley and R. Scott Stricoff. Cincinnati, OH U.S. Department of Health and Human Services, Public Health Service, Centers for Disease Control, National Institute for Occupational Safety and Health, DHHS (NIOSH) Publication No. 80-136
- 2 EPA [1991] Economic Impact Analysis of Regulatory Controls in the Dry Cleaning Industry EPA 450/3-91-021, Office of Air Quality Planning and Standards, Research Triangle Park, N.C., Environmental Protection Agency
- 3 OSHA [1993] Occupational Safety and Health Administration, Database, Regulations, Documents and Technical Information, OSHA CD-ROM, (OSHA A93-2) Unpublished Database

- 4. Hillenbrand B [1988] Memorandums from March-April 1988, from State OSHA Administrators to the Director of Federal-State Operations for OSHA, concerning high risk small businesses
- 5 NIOSH [1993] Occupational Health Supplement to NHIS, 1988 Estimated back pain caused by activities at work for occupational codes 771, 748, and 747 (laundry, cleaning, and garment services, laundry and dry cleaning machine operators, and pressing machine operators) Cincinnati, Ohio US Department of Health and Human Services, Public Health Service, Centers for Disease Control and Prevention, National Institute for Occupational Safety and Health Unpublished database, provisional data as of 7/1/93

APPENDIX B: POTENTIAL HAZARDS

Spotting involves the selective application of a wide variety of chemicals and steam to remove specific stains. Some of the chemicals and chemical families that are used on a fairly regular basis for spotting in addition to PERC are as follows. other chlorinated solvents, amyl acetate, petroleum naphtha, oxalic acid, acetic acid, esters, ethers, ketones, dilute hydrofluoric acid, hydrogen peroxide, and aqueous ammonia. Individuals who perform the spotting process could be exposed to toxic chemicals through skin or eye contact or inhalation of vapors. Use of dilute hydrofluoric acid, which is found in rust removal spotting agents, poses the greatest risk from acute dermal exposure, however, many of the chemicals used can cause occupational dermatoses from chronic exposure to the skin

Exposure to perc is the primary health hazard for workers in dry cleaning facilities today Perc can enter the human body through both respiratory and dermal exposure Symptoms associated with respiratory exposure include the following depression of the central nervous system, damage to the liver and kidneys, impaired memory, confusion, dizziness, headache, drowsiness, and eye or nose and throat irritation, repeated dermal exposure may result in dry, scaly, and fissured dermatitis 1 Over the past 15 yr, studies conducted by the National Cancer Institute (1977) and the National Toxicology Program (1986) have established a link between perc exposure and cancer in animals. Other studies have shown an elevated risk of urmary tract, 2,3,4 esophageal, 2,5 and pancreatic cancer^{6,7} among individuals who work in dry cleaning establishments. Most of these studies involved exposure to a variety of solvents and have not been linked specifically to perc exposure Cancer mortality research is continuing at MOSH and other research organizations. As measured by personal sampling, the International Fabricare Institute found perc exposure levels during spotting was many times lower than OSHA standards, for some other spotting chemicals being used, exposures were below detection limits 8 Another study indicated that in general, inhalation exposures are minimized due to the limited quantities of chemicals and the intermittent nature and short duration of the task 9 During personal sampling by the Arthur D. Little Company at the International Fabricare Institute's Analysis Laboratory, 10 perc exposure levels during spotting were many times lower than OSHA standards and some chemicals being used were below detection limits 8

REFERENCES - APPENDIX B

NIOSH [1977] Occupational disease. a guide to their recognition Cincinnati, OH. U.S Department of Health, Education, and Welfare, Public Health Service, Center for Disease Control, National Institute for Occupational Safety and Health, DHEW (NIOSH) Publication No 77-181, pp 213-215.

- 2. Duh RW, Asal NR [1984] Mortality among laundry and dry cleaning workers in Oklahoma Am J Publ Health 74 1278-1280
- 3. Blair A, Stewart P, Tolbert PE, Grauman D, Moran FX, Vaught J, Rayner J [1990] Cancer and other causes of death among laundry and dry cleaning workers British J Ind Med 47 162-168.
- 4 Katz RM, Jowett D [1981] Female laundry and dry cleaning workers in Wisconsin: a mortality analysis Am J Publ Health 71 305-307
- 5 Ruder AM, Ward EM, Brown DP [1994] Cancer mortality in female and male dry cleaning workers Unpublished paper
- Asal NR, Coleman RL, Petrone RL, Owens W, Wadsworth S [1988] A petroleum solvent mortality study of Oklahoma dry cleaners. Final report on project period 1/1/86-3/31/88. Submitted to NIOSH by the Departments of Biostatistics and Epidemiology and Environmental Health, College of Public Health, University of Oklahoma at Oklahoma City.
- 7 Lin RS, Kessler II [1981]. A multifactorial model for pancreatic cancer in man. Epidemiologic evidence. J Am Med Assoc 245 147-152
- 8 International Fabricare Institute [1989] Focus on dry cleaning Reducing Vapor Exposure OSHA Compliance Vol. 13, No 5
- 9 NIOSH [1980] Engineering control technology assessment of the dry cleaning industry by Donald E. Hurley and R. Scott Stricoff. Cincinnati, OH U.S. Department of Health and Human Services, Public Health Service, Centers for Disease Control, National Institute for Occupational Safety and Health, DHHS (NIOSH) Publication No. 80-136
- 10 Fisher W [1994] Conversation on February 3, 1994, between G S Earnest, Division of Physical Sciences and Engineering, National Institute for Occupational Safety and Health and William E Fisher, International Fabricare Institute, Silver Springs, Maryland

APPENDIX C: METHODOLOGY

INDUSTRIAL HYGIENE SAMPLING

The objective of this site visit was to evaluate occupational exposures to the chemicals used during the spotting process. The chemicals used were Pyratex (n-butyl acetate, 2-butoxyethanol, methyl isobutyl ketone, and hexylene glycol); 2-in-1 Streetex (hexylene glycol and trichloroethylene), Picrin (mostly trichloroethylene), and perchloroethylene

Personal and area air sampling were conducted for two days in the clothing tag-in area, there were five area locations, and two personal breathing zones (PBZ) evaluated. A diagram of the clothing tag-in room and sample locations are shown in Figure 3. All air sampling results are shown in Appendix D.

For the long-term PBZ samples, the chemicals chosen for which to sample were those found in the largest percentages in the solvents, or occurred in more than one solvent. These long-term PBZ sample results are shown in Table 1. For the short-term PBZ samples, those chemicals with a STEL were sampled for; results are shown in Table 2. For the area samples, only the two chemicals in the largest abundance in the solvents were sampled for, results are shown in Table 3.

Area air samples were taken on the spotting table (sample #3), denoted as "table" in Appendix D, above the spotting table (sample #4), denoted as "above," to the far right (sample #2), denoted as "back," at a tagging station closest to the spotter (sample #5), denoted as "tag stn," and near the door to the far left of the spotting table (sample #7), denoted as "door." Samples #2, #5, and #7 were approximately 10 ft away Personal breathing zone samples were taken for the spotter (sample #1) and on a tagger (sample #6), and are denoted as "spotter" and "tagger" in Appendix D. There were 15-min PBZ samples taken for the spotter for those chemicals with a Short-Term Exposure Limit (STEL), these are denoted in Appendix D as "spot15"

With the exception of sampling for hexylene glycol, all sampling was done using 100 mg/50 mg coconut shell charcoal tubes and carbon disulfide desorption Analysis was done using a gas chromatograph with flame ionization detector Hexylene glycol sampling was done using 100 mg/50 mg coconut shell charcoal tubes, using the OSHA Stopgap Method, and a desorption solution of 95.5 methylene chloride to methanol

There were four chemicals sampled for in which Short-Term Exposure Limits (STELs) existed perc, trichloroethylene, methyl isobutyl ketone (MIBK), and n-butyl acetate For these chemicals, the samples were taken in 15-min time

periods with a flow rate of 0.2 liters/min. For perc and trichloroethylene, longer sampling periods were also taken, as described below

When sampling for perc and trichloroethylene, the NIOSH Methods 1003² and 1022³ were used, respectively—Samples were collected over a time period of 120 min, with a flow rate of 0 2 liters/min—The limit of detection (LOD) for both processes was 0 01 mg/sample

When sampling for methyl isobutyl ketone (MIBK), NIOSH Method 1300 for ketones was used ⁴ For n-butyl acetate, NIOSH Method 1450 for esters was used Only the short-term samples were collected for MIBK and n-butyl acetate. The LOD for both processes was 0.01 mg/sample

NIOSH Method 1403 for alcohols was used to sample for 2-butoxyethanol.⁶ Samples were collected over a 120-min time period with a flow rate of 0.05 hters/min The LOD for this process was 0.01 mg/sample

To sample for hexylene glycol, the OSHA Stopgap Method¹ was used. This method calls for sampling using a charcoal tube, with a desorption solution of 95.5 methylene chloride to methanol. Samples were collected over a 120-min time period with a flow rate of 0.2 liters/min. Analysis was done using a gas chromatograph with flame ionization detector. The limit of detection for this process was 0.01 mg/sample.

VIDEO EXPOSURE MONITORING

Real-time monitoring was used to study in greater detail how specific tasks affect worker exposure to organic spotting solvents, the instrument output of data is instantaneous. Real-time monitoring of exposure levels were performed using a MicroTIP® IS3000® (PHOTOVAC Inc, Thornhill, Ontario) with a 10 6 eV ultraviolet lamp. This instrument uses a photoionization detector to provide an analog output response proportional to the concentration of ionizable pollutants present in the air. The MicroTIP® was spanned using 100 ppm isobutylene span gas. The MicroTIP® was set for a measuring range between 0 to 200 ppm, and was placed over the basket where garments are stored after the spotting procedure.

Information gathered using the MicroTIP® was electronically recorded on a Rustrak® data logger (Rustrak® Ranger, Gulton, Inc., East Greenwich, RI) and downloaded to a portable computer using Pronto® software. During the gathering of real-time data, a video camera was also used to record worker activities

VENTILATION

General ventilation measurements were taken with a Kurz® Model 1440-5 (Kurz Instruments, Inc.) digital air velocity meter. Various air flows throughout the clothing tag-in room were qualitatively evaluated using smoke tubes. The capacity and dimensions of general dilution ventilation systems were recorded.

REFERENCES - APPENDIX C

- OSHA [1988]. Hexylene Glycol Stopgap Method US Department of Labor, Occupational Safety and Health Administration, OSHA Analytical Laboratory, Salt Lake City, UT
- NIOSH [1994] Hydrocarbons, Halogenated Method 1003, Issue 2. In Eller PM, ed NIOSH Manual of Analytical Methods Fourth Ed Cincinnati, Ohio. U S Department of Health and Human Services, Public Health Service, Centers for Disease Control and Prevention, National Institute for Occupational Safety and Health, DHHS (NIOSH) Publication 94-113
- NIOSH [1994]. Trichloroethylene. Method 1022, Issue 2 In Eller PM, ed NIOSH Manual of Analytical Methods Fourth Ed Cincinnati, Ohio US. Department of Health and Human Services, Public Health Service, Centers for Disease Control and Prevention, National Institute for Occupational Safety and Health, DHHS (NIOSH) Publication No. 94-113
- 4 NIOSH [1994]. Ketones I. Method 1300, Issue 2 In Eller PM, ed NIOSH Manual of Analytical Methods Fourth Ed Cincinnati, Ohio: U.S. Department of Health and Human Services, Public Health Service, Centers for Disease Control and Prevention, National Institute for Occupational Safety and Health, DHHS (NIOSH) Publication No 94-113
- NIOSH [1994] Esters I. Method 1450, Issue 2 In Eller PM, ed NIOSH Manual of Analytical Methods Fourth Ed. Cincinnati, Ohio U.S. Department of Health and Human Services, Public Health Service, Centers for Disease Control and Prevention, National Institute for Occupational Safety and Health, DHHS (NIOSH) Publication No. 94-113
- NIOSH [1994] Alcohols IV Method 1403, Issue 2 In Eller PM, ed. NIOSH Manual of Analytical Methods Fourth Ed: Cincinnati, Ohio U.S Department of Health and Human Services, Public Health Service, Centers for Disease Control and Prevention, National Institute for Occupational Safety and Health, DHHS (NIOSH) Publication No 94-113

APPENDIX D

W!	IDMER SDRYCL	EANING	CINCINNATI	OH (SVO)	TING PRO	OCESS)			ļ		
Arca	Perc Perc Avg**	l .		2-Butovy		•	nButylAcetat	e Dar	te !	Time	
		Į.	ethylene	cthanol	Glycol	1-412-11	nout, a recur	1		,,,,,,	
	 (ррт (жр (ррт)		Exp (ppm)	(ppm)	(ppm)	(nom)	(ppm)	į		mon	
tag stn	843 515	2 18	1 32		(PP.II)	(47777)	(բրա)	s_3	29-94	134)	* reported as ND
tag stn	279	2 19	1 /2						29-94		•
tag sin	524	1343							29-94 29-94	117	•
_	330	U413			į (' '	- 1	i	119	() reported between LOD and LOO
tag stir above									29 - 94	123	LOD = 0.01 mg/sample
	333 481	0.72	1 77		' i			i	29-94	120	LOQ = 0.033 mg/sample
above	4 57	071							29-94	119	
above	925	2 71			.				29-94	132	
ahove	2 74	2.89							29 – 94	114	
back	3.8] 5.30	0.56	1 49						29-94	122	
bauk	2.98	2 35						1	29-94	117	
back	900	2.56	,					8-2	29-94	129	
back	512	0.46						8-2	29-94	119	
door	311 558	1 69	1 10		¦			8-2	29-94	119	
qeus.	9.71	1.87						8-2	29-94	127	
door	563	0.39						8-2	2994	116	
door	3.69	0.42						8-3	29-94	126	
spot1≤	285 587	(2.11)	2 21			(188)	(1.59)	8-3	29-94	13	
spot15	(6.40)	0.54*			'	0.72*	(1.22)	8-2	2994	17	
spot15	3.59	() 5 I*				(1.36)	19	06 8-2	29 – 94	18	
spot15	3 04	(1.14)			li	(1.53)	2.2	6 8-3	29 – 94	16	
spot15	3 29	(0.54)				0.72*	(0 61)	8-3	29-94	17	
spot15	3.00	2 99				(0.81)	(138)	٧-2	29-94	15	
spor15	726	2.81			!	(1.75)	(2.22)	8-2	2004	14	
spoi15	4 94	061				(163)		8-3	2994	15	
spot15	10 16	061*		·	¦	(163)	(2.07)	3-2	29 – 94	15	
ърот15	7.26	083*				1 11"	(0.94)		2994	П	
spot15	3.77	(961)				(163)	,		29-94	15	
sport15		4 (19					(1 38)	١	29-94	15	
spot15		733				(1.63)	•	15 8-		15	
spot15		3 79				(163)		2 8-3	- 1	15	
	8.22	(1 22)				(163)			29-94	Ţ5	
spot15	7.26	(122)			l i	(2 44)		2 8-2	1	15	
spot15	581	061*				(163)		5 8-2		15	
spot15	(144)	(1.83)				0.81°	0.69*		29-94	15	
	1693	9 16							!	i	
•	<u> </u>					(2 44)		연 8-2	- 1	15	
spot15	3 \$2	061*				(0.81)			29-94	15	
spot15		6 30				(2.29)		7 8-3		16	
spot15	982 	(108)		 	l i	{1 44}		15 9-2		17	
spot15	403	0.51*	,			0.68*	(0.58)		29-94	18	
>bot12	3.10	3.72				(163)			29 – 94	Į۶	
Spor15	2 13	3.54				(0.81)		8-2	29-94	15	
spot15	•	(1 22)				(163)	-	8-3	29-94	15	
spor15		(108)		ŀ		(0.72)	(1.22)	8~0	29-94	17	
spotter	2.44 5.40	393	2 37					92	29-94	125	
Spotter	8 73	448			i i			8-2	29-94	133	
	1	-		•	. '	'		'	'		

APPENDIX D

Area Perc Perc Avg** Trichlo Trichlo Avg** 2 - Butony Chanol Glycol (ppm Exp (ppm) (ppm) Exp (ppm) (ppm) (ppm) (pp	Time 118 125 133 119 82 133 125 118 132 120 118
Spotter 4 00 0 55 0 08*	118 125 133 119 82 133 125 118 132 120 118
spotter 4 00 0 55 8-29-94 spotter 0 08* 9-29-94 spotter 0 08* 3-29-94 spotter 0 08* 8- 29-94 spotter 0 12* 8-29-94 spotter 0 08* 8-29-94 spotter 0 08* 8-29-94 spotter 0 08* 8-29-94 table 8 80 5.26 2 43 1 53 table 3 87 0 54 8-29-94 table 2 83 2 50 8-29-94	118 125 133 119 82 133 125 118 132 120 118
spotter 0.08* \$-29-94 spotter 0.08* \$-29-94 spotter 0.08* 8-29-94 spotter 0.12* 8-29-94 spotter 0.08* 8-29-94 spotter 0.08* 8-29-94 spotter 0.08* 8-29-94 spotter 0.08* 8-29-94 table 8.80 5.26 2.43 1.53 table 3.87 0.54 8-29-94 table 2.83 2.50 8-29-94	125 133 119 82 82 133 125 118 132 120 118 1
spotter 0.08* \$-29-94 spotter 0.08* 8-29-94 spotter 0.12* 8-29-94 spotter 0.08* 8-29-94 spotter 0.08* 8-29-94 spotter 0.08* 8-29-94 spotter 0.08* 8-29-94 table 8.80 5.26 2.43 1.53 table 3.87 0.54 8-29-94 table 2.83 2.50 8-29-94	133 119 82 133 125 118 132 120 118
spotter 0.08* 82994 spotter 0.12* 82994 spotter 0.08* 82994 spotter 0.08* 82994 spotter 0.08* 82994 spotter 0.08* 82994 table 8.80 5.26 2.43 1.53 table 3.87 0.54 82994 table 2.83 2.50 82994	119 \$2 82 133 125 118 132 120 118
spotter 0.12* 8-29-94 spotter 0.08* 8-29-94 spotter 0.08* 8-29-94 spotter 0.08* 8-29-94 spotter 0.08* 8-29-94 table 8.80 5.26 2.43 1.53 table 3.87 0.54 8-29-94 table 2.83 2.56 8-29-94	\$2 82 133 125 118 132 120
spotter 0 12* 8-29-94 spotter 0 08* 8-29-94 spotter 0 08* 8-29-94 spotter 0 08* 8-29-94 table 8 80 5.26 : 2 43 1 53 table 3 87 0 54 8-29-94 table 2 83 2 50 8-29-94	82 133 125 118 132 120
spotter 0.08* 8-29-94 spotter 0.08* 8-29-94 spotter 0.08* 8-29-94 spotter 0.08* 8-29-94 table 8.80 5.26 : 2.43 1.53 table 3.87 0.54 8-29-94 table 2.83 2.50 8-29-94	133 125 118 132 120 148
spotter 0.08* 8-29-94 spotter 0.08* 8-29-94 table 8.80 5.26 : 2.43 1.53 table 3.87 0.54 8-29-94 table 2.83 2.56 8-29-94	125 118 132 120 118
spotter 8-29-94 table 8.80 5.26 : 2.43 1.53 table 3.87 0.54 8-29-94 table 2.83 2.50 8-29-94	118 132 120 118
table 8 80 5.26 2 43 1 53 8-29-94 table 2 83 2 56 8-29-94	132 120 118
table 3.87 0.54 8-29-94 lable 2.43 2.56 8-29-94	120 118
table 2 3 2 56 8-29-94	118
table 516 946	1
0-54-44	114
tagger 3 63 2 64 0 47 0 30	120
tagger 0.06* 0.07* : 8-29-94	126
tagger 446 0 37	1]4
tag stn 24 88 12 43 7 59 2 82 8 - 30 - 94	140
lag stn 305 094 8-30-94	41
tag stn 11 03 0 73 8 - 30 - 94	125
tag sta 6.45 10.95	135
above 6 18 7 27 2 40 1 79 8 30 94	141
above 3.31 [160] 8-30-94	80
ubove 11 80 1 19 8-30-94	123
above 6.36 1.50	137
back 517 694 211 130	139
hick 1191 086 8-30-94	128
back 3 67 1 06 8-30-94	81
back 6.00 1.03 S=30=94	133
door 4.05 11.72 0.28 2.13 8-30-94	129
door 2419 585 '8-30-94	144
door 408 0.90 8-30-94	80
door 1021 0.59 8-30-94	128
spot15 38 70 665 061* 14 081* (138) 8-30-94	15
sports 532 061* (081) (138) 8-30-94	15
spot15 4.45 (1.22) 0.81* (0.69) 8-30-94	15
Spot15 3.05 0.61* (0.81) (1.38) 8-30-94	15
spot \$ 71 0 61* (0 81) 2 07 8 - 30 - 94	15
spot 15 1 16 (0 61) (1 62) (2 48) 8 - 30 - 94	L5
spot 15 5 90 (1 14) (0 76) (1 94) 8 - 30 - 94	16
spot15 9 82 0 54* (3.52) 4.63 8 - 30 - 9.4	ι7
spot15 581 (137) (2.57) 3.26 8-30-94	20

APPENDIX D

W	DMER S DRYCL	EANING	CINCINNATI	он (ѕрот	HNG PRO	OCESS)			1
Arca	Pert. Perc Avg**	Trichlo	Trichlo Avg**	2→Butoxy	Hexylane	мівк	nBulylAcctate	Date	Time
		othylon	ethylenc.	ethanol	Criycol				
	(թրա Մոր (րրա)	(ppm)	Exp (ppm)	(ppm)	(hbw)	(ppm)	(ppm)	:	min
spot15	203	(122)] [(163)	2 48	8-30-94	15
spott5	(145)	*100		!	!	(0.81)	(138)	8 - 30 - 94	15
spot15	11 13	(122)			i	0.81*	(0 69)	8-30-94	15
spot15	4 16	0.61*		i I		(1.63)	(2.07)	8 30-94	15
spot15	281	(0.61)			[(2.44)	311	8-30-91	15
spotts	847	3.76		:	:	(0.68)	11.58	8-30~94	81
spot15	999	(0.57)				(4.20)	5 60	8-30-94	16
spot15	46]	0.65*		 	ı	(2 62)	7.33	8-30-94	14
spot15	7 74	(0.61)				(3.02)	4 00	8-30-94	15
spot15	736	0.37*		l	l	(0.49)	(0.83)	5-30-94	25
spot15	2.90	5 13		İ	:	(0.98)	(124)	8-30-94	25
spot15	4 70	3 99				(2.15)	3 04	8-30-94	17
spot15	6 80	395				(2.83)	3 62	8-30-94	16
sport55	5.81	0.73				(2.10)	2.86	8-30-94	25
spot15	6 57	(0.44)				(1.75)	2 51	8-30-94	21
spot15	461	i (131)				U 37*	(0.74)	8 30-94	14
sporter	4 73 12 31	0.92	3 11					8-30-94	69
spotter	24 07	9.08						8 - 30 - 94	117
spotter	द्वार पन	0.80			i			8-30-94	12t
spottur	6.91	1 09						8-30-94	126
spotter					() 15*			8-30-94	67
spotter		i			0.08+			83094	126
spotter					0418*			8-30-94	126 ;
spotter		!		`	ยอก•			8-30-94	119
spotter	ı			032*				8-30-94	127
spotter				061*				8-30-94	67
spetter				0.34*				8-30-94	119
spotter				0335				8-30-94	125
table	3 93 12 91	1 19	3.45					9-30-94	55
table	12 49	0941						8-30-94	122
table	6.36	174			!			8-30-94	137
table	2543	8.82			!			8-30-94	137
tagger	1021 9.50	0.62	1 46			i		8-30-94	125
tagger	13 48	2 88			'			8-30-94	140
lagger	6 24	0.86						8-30-94	128 j
Lagger	4 69	1 22				i		8-30-94	48
	·							•	