

Health, United States Spotlight Health Care Expenditures & Payers



September 2016



ABOUT HEALTH, UNITED STATES

Health, United States is the annual report on health, produced by the National Center for Health Statistics and submitted by the Secretary of the Dept. of Health and Human Services to the President and Congress.

The report uses data from government sources as well as private and global sources to present an overview of national health trends. This infographic features indicators from the report's **Health Care Expenditures & Payers** subject area.

For more information, visit the *Health, United States* website at: http://www.cdc.gov/nchs/hus.htm.

Four Subject Areas of *Health, United States*











MEDICAID COVERAGE

ABOUT THE DATA

Source: NCHS/National Health Interview Survey (NHIS)

Respondents:

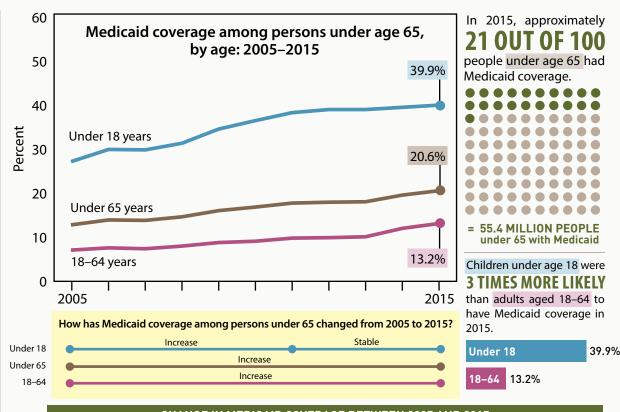
Noninstitutionalized civilians.

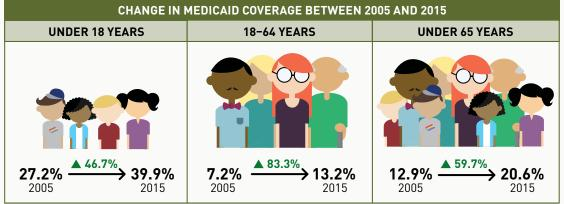
Methodology:

Coverage for adults was respondent-reported.
Coverage for children was reported by a parent or a knowledgeable adult.

Notes:

- Medicaid includes coverage by Medicaid, state-sponsored plans, or the Children's Health Insurance Program.
- Type of coverage represents coverage at the time of interview.









MEDICARE MANAGED CARE

ABOUT THE DATA

Source: Centers for Medicare & Medicaid Services (CMS)

Methodology: Data are derived from the CMS Enrollment Database. Enrollment data include all persons enrolled in the Medicare program as of July 1.

Note: State data are based on the residence of the Medicare beneficiary.

What is MEDICARE MANAGED CARE?

Medicare managed care plans **contract with a network of providers** to administer care to, and coordinate care for, managed care enrollees. Plan types include health maintenance organizations (HMOs) and preferred provider organizations (PPOs).

In 2014, 3 out of every 10 Medicare enrollees were in managed care.

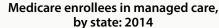


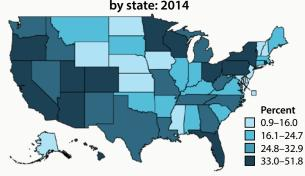
The % of Medicare enrollees in managed care was 2.3 times greater in 2014 than in 2004.

2004 13.0%

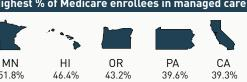
2014 29.9%

MEDICARE MANAGED CARE is optional. Enrollment reflects managed care availability in each state as well as the enrollee's choice to enroll.





AK WY NH VT DE 0.9% 3.9% 7.2% 7.3% 7.9% Highest % of Medicare enrollees in managed care





PRESCRIPTION (RX) DRUG SPENDING

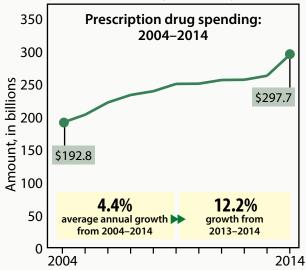
ABOUT THE DATA

Source: Centers for Medicare & Medicaid Services (CMS)/National Health Expenditure Accounts (NHEA)

Notes:

- Medicaid includes the Children's Health Insurance Program.
- Other includes the Department of Defense, Department of Veteran Affairs, and third party payers and programs (e.g., worksite health care, school health).

PRESCRIPTION DRUG SPENDING has grown more rapidly in recent years.



How have FUNDING SOURCES changed for Rx drug spending between 2004 and 2014?

SOURCE	2004	2014
Private	49.3%	42.8% ▼
Medicaid	19.1%	9.7% ▼
Medicare	1.7%	29.0% 🛦
Out-of-pocket	25.0%	15.0% ▼
Other	4.9%	3.5% ▼
All sources	100.0%	100.0%

For additional information on *Health, United States*, see http://www.cdc.gov/nchs/hus.htm.



For further information about NCHS and its programs, see http://www.cdc.gov/nchs.