# Health and Access to Care Among Employed and Unemployed Adults: United States, 2009–2010

Anne K. Driscoll, Dr.P.H., and Amy B. Bernstein, Sc.D.

# **Key findings**

#### Data from the National Health Interview Survey, 2009–2010

- In 2009–2010, 48.1% of unemployed adults aged 18–64 years had health insurance compared with 81.4% of employed adults; among the insured, a higher proportion of the unemployed had public insurance.
- Unemployed adults had poorer mental and physical health than employed adults; this pattern is found for insured and uninsured adults.
- Unemployed adults were less likely to receive needed medical care due to cost than the employed in each insurance category.
- The unemployed were less likely to receive needed prescriptions due to cost than the employed in all insurance categories.
- Uninsured adults were less likely to receive needed medical care and prescription drugs due to cost than those with public or private insurance, regardless of employment status.

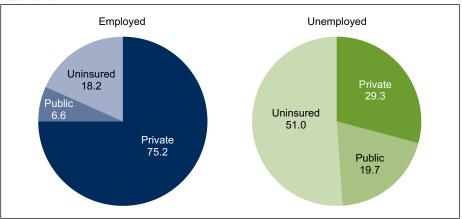
The 2007–2009 recession was the longest and deepest since the Great Depression; the economy is still recovering (1). U.S. unemployment rates were 9.3% in 2009 and 9.6% in 2010, levels not seen since 1983 (2). Health insurance is a major determinant of access to both preventive and acute health care. Most Americans rely on employer-provided insurance. Thus, unemployment affects their access to health services, due to both loss of employer-sponsored health insurance and reduced income (3).

This report uses data from the 2009 and 2010 National Health Interview Survey (NHIS) to compare the health insurance status, health, and access to health care of employed and unemployed adults aged 18–64 years. It compares health status and access to care between the employed and unemployed by insurance status to show associations between these factors and employment net of insurance status, a major determinant of health care access.

Keywords: health insurance • employment • health • access to care

# Unemployed adults aged 18–64 years were less likely to have private insurance and more likely to be uninsured than employed adults.

Figure 1. Insurance status among adults aged 18–64 years, by employment status: United States, 2009-2010



NOTE: Access data table for Figure 1 at: http://www.cdc.gov/nchs/data/databriefs/db83\_tables.pdf#1. SOURCE: CDC/NCHS, National Health Interview Survey.



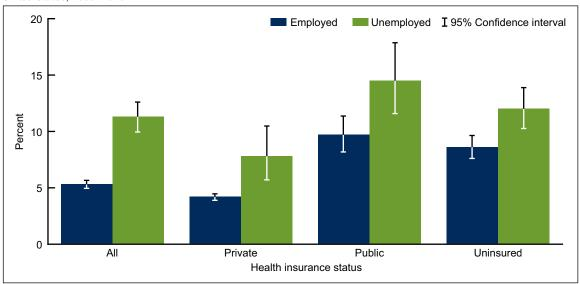


- In 2009–2010, three quarters (75.1%) of employed adults aged 18–64 years had private health insurance coverage; more than four in five (81.4%) had either public or private insurance (Figure 1).
- Less than one-half (48.1%) of unemployed adults had any health insurance coverage. Of those with coverage, 59% had private coverage and 41% had public health insurance.
- Unemployed adults were more likely to be non-Hispanic black, to have less than a high school education, and to have family income below the poverty level in the previous year than employed adults (Appendix table).

# Unemployed adults in 2009–2010 were more likely to have fair or poor health than employed adults across all categories of insurance coverage.

- Overall, 11.3% of unemployed adults aged 18–64 years had fair or poor health compared with 5.3% of employed adults (Figure 2).
- Among adults with private insurance, 4.3% of employed adults had respondent-reported fair or poor health compared with 7.8% of the unemployed. Among those with public insurance, 1 in 10 (10.2%) employed adults had fair or poor health compared with 1 in 7 (14.7%) unemployed adults.
- Adults with public health insurance and the uninsured were more likely to have fair or poor health than those with private coverage, regardless of employment status.

Figure 2. Fair or poor health status among adults aged 18–64 years, by employment status and insurance status: United States, 2009–2010



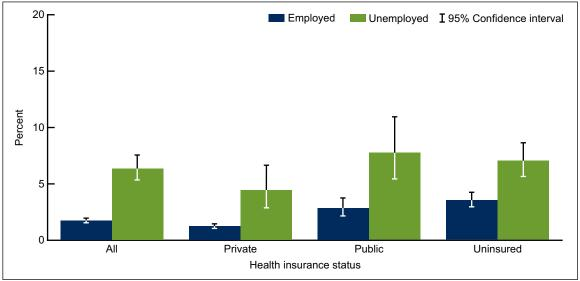
NOTE: Access data table for Figure 2 at: <a href="http://www.cdc.gov/nchs/data/databriefs/db83\_tables.pdf#2">http://www.cdc.gov/nchs/data/databriefs/db83\_tables.pdf#2</a>. SOURCE: CDC/NCHS, National Health Interview Survey.

# Unemployed adults were more likely to have serious psychological distress than employed working-age adults, regardless of health insurance coverage.

• Overall, 6.3% of unemployed adults aged 18–64 years reported serious psychological distress compared with 1.7% of employed adults (Figure 3).

- Among adults with private health insurance, unemployed persons were more than three times as likely to experience serious psychological distress as their employed peers (4.8% versus 1.3%); and among those with public health insurance, the unemployed were almost three times as likely to suffer serious psychological distress as the employed (8.7% compared with 3.1%).
- Adults with public health insurance and the uninsured were more likely to suffer serious psychological distress than those with private insurance, regardless of employment status.

Figure 3. Serious psychological distress among adults aged 18–64 years, by employment and insurance status: United States, 2009–2010

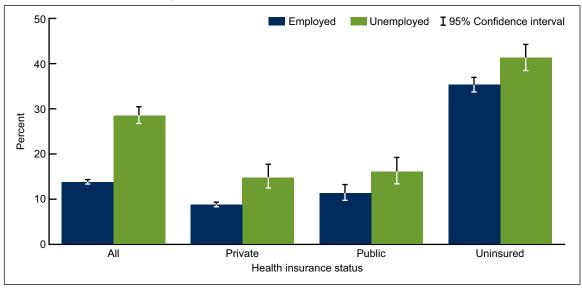


NOTE: Access data table for Figure 3 at: <a href="http://www.cdc.gov/nchs/data/databriefs/db83\_tables.pdf#3">http://www.cdc.gov/nchs/data/databriefs/db83\_tables.pdf#3</a>. SOURCE: CDC/NCHS. National Health Interview Survey.

# Unemployed adults had more difficulties obtaining needed medical care due to cost than employed adults, regardless of insurance coverage.

- Among adults with private health insurance, one in seven (14.7%) unemployed adults experienced either a delay or lack of needed medical care because of cost compared with 8.7% of employed adults (Figure 4).
- Among adults with public health insurance, one in six (16.0%) unemployed adults reported a cost-related delay or lack of needed medical care compared with one in nine (11.2%) employed adults.
- Uninsured adults were more likely to experience delayed or no needed medical care than adults with either private or public health insurance. This pattern holds among both the employed and unemployed. Among unemployed adults, two-fifths (41.2%) of the uninsured experienced a delay or lack of needed medical care compared with 16.0% of those with public coverage and 14.7% of those with private coverage.

Figure 4. Delayed or did not receive needed medical care due to cost among adults aged 18–64 years, by employment and insurance status: United States, 2009–2010

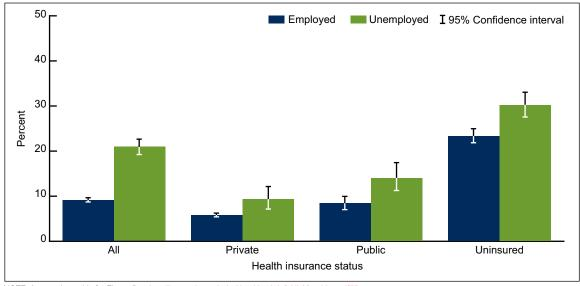


NOTE: Access data table for Figure 4 at: http://www.cdc.gov/nchs/data/databriefs/db83\_tables.pdf#4. SOURCE: CDC/NCHS, National Health Interview Survey.

# Unemployment was associated with reduced access to needed prescription drugs due to cost.

- Among those with private health insurance, 5.7% of employed adults did not get needed prescriptions because they could not afford them compared with 9.2% of unemployed adults (Figure 5).
- Similarly, among those with public health insurance, 1 in 12 (8.3%) employed adults did not get needed prescriptions compared with almost 1 in 7 (13.9%) of unemployed adults.
- Three in 10 (30.1%) unemployed uninsured adults did not get a needed prescription in the past year compared with 23.2% of employed uninsured adults.

Figure 5. Did not receive a needed prescription due to cost among adults aged 18–64 years, by employment and insurance status: United States, 2009–2010



NOTE: Access data table for Figure 5 at: http://www.cdc.gov/nchs/data/databriefs/db83\_tables.pdf#5.

SOURCE: CDC/NCHS, National Health Interview Survey.

• Adults without health insurance, both employed and unemployed, were more than twice as likely to not get needed prescription drugs because they could not afford them as those with either public or private insurance. Among unemployed adults, 3 in 10 (30.1%) of the uninsured did not get needed prescription drugs due to cost compared with 13.9% of those with public coverage and 9.2% of those with private coverage.

### **Summary**

Lack of health insurance has been shown to be associated with problems obtaining needed health care (3), and the unemployed are less likely to have health insurance than are their employed counterparts. The number and rate of adults aged 18–64 years lacking health insurance has been increasing, in part due to the historically high unemployment rates. However, even having comprehensive health insurance coverage does not guarantee access to needed services, in part because of cost-sharing, including copayments and deductibles. Unemployed persons may retain their health insurance through the Consolidated Omnibus Budget Reconciliation Act (COBRA) or through other programs, but COBRA payments in particular may be quite expensive, and individual insurance plans may be less comprehensive than many employer-sponsored plans (4). Thus, although some unemployed adults may retain coverage for some period of time, they may be less able to meet cost-sharing requirements because of reduced income associated with unemployment.

This analysis compares the health status and access to care of employed and unemployed adults and shows that unemployment is associated with unfavorable health and access to care among adults in the labor force over and above the loss of health insurance. However, it is not possible to know from these data the extent to which unemployment is a cause or effect of poor health. Poor health may be both a cause and effect of unemployment. Adults with private health insurance were more likely to have serious psychological distress and respondent-reported fair or poor health status if they were unemployed. In fact, unemployed privately insured persons were more than three times as likely to have serious psychological distress as their employed counterparts. Similar patterns were found for adults with public insurance and no health insurance. There were no significant differences between employed and unemployed adults in the percentage who had ever been diagnosed with selected chronic conditions, including hypertension, heart disease, diabetes, or cancer (NCHS unpublished analysis of NHIS data), and so the need for health care to treat these chronic conditions exists for both employed and unemployed adults.

In addition to having poorer health, unemployed adults were more likely to delay or not receive needed medical care and needed prescriptions due to cost than their employed counterparts across categories of insurance coverage. Thus, the unemployed reported both worse health and less access to needed care and treatment than employed adults. This pattern was found not only for those without health insurance but also those with public and private insurance.

#### **Definitions**

<u>Unemployed and employed</u>: NHIS respondents were asked "What was [person]/were you doing last week?" for each person aged 18 and older. Those who were "looking for work" were classified as unemployed. Those who were "working for pay at a job or business," "with a job or business but not at work," or "working, but not for pay, at a family-owned job or business" were classified as employed. Persons "not working at a job or business and not looking for work" were not in the labor force and are not included.

<u>Insurance</u>: Measured at time of interview. Private insurance is coverage obtained through an employer, union, or individual purchase. Public insurance is Medicaid, Medicare, other government-sponsored programs, or a military health plan (TRICARE, VA, or CHAMP-VA). Adults covered by both private and public insurance were considered to have private insurance. Persons without private or public insurance and those with only Indian Health Service coverage or only a private plan that paid for one type of service such as accidents or dental care are considered uninsured.

<u>Health status</u>: Measured by asking the family respondent about his/her health or the health of a family member: "Would you say [person's] health in general is excellent, very good, good, fair, or poor?"

<u>Serious psychological distress</u>: The K6 instrument measures psychological distress associated with unspecified but potentially diagnosable mental illness. Serious psychological distress during the past 30 days is defined as a score of 13 or more on the K6 instrument (5).

Access to medical care: Measured by asking the family respondent: "During the past 12 months, has medical care been delayed for [person] because of worry about the cost?" and "During the past 12 months, was there any time when [person] needed medical care, but did not get it because [person] couldn't afford it?" If the answer to either question was 'yes', participants experienced a delay or lack of care.

<u>Access to prescription medicines</u>: Measured by asking sample adults: "During the past 12 months, was there any time when you needed any of the following, but didn't get it because you couldn't afford it?" "Prescription medicine" is one possible response.

#### Data source and methods

Data from the 2009 and 2010 National Health Interview Survey (NHIS) were combined for this analysis. NHIS data are collected continuously throughout the year for the Centers for Disease Control and Prevention's (CDC) National Center for Health Statistics (NCHS), by interviewers from the U.S. Census Bureau. NHIS collects information about the health and health care of the civilian, noninstitutionalized U.S. population. Interviews are conducted in respondents' homes, but follow-ups to complete interviews may be conducted over the telephone. The family component collects information on all family members and the sample adult component collects additional data on a randomly selected adult (the "sample adult"). Most information presented in this data brief was reported by a family respondent in the family component of the survey. Questions on serious psychological distress and access to prescription drugs were self-reported by the sample adult. All estimates in this report are based on data for sample adults. For further information about NHIS and the questionnaire, visit the NHIS website at <a href="http://www.cdc.gov/nchs/nhis.htm">http://www.cdc.gov/nchs/nhis.htm</a>.

NHIS is designed to yield a sample representative of the civilian noninstitutionalized population of the United States, and this analysis uses weights to produce national estimates. Point estimates and estimates of corresponding variances for this analysis were calculated using SUDAAN software to account for the complex sample design of the NHIS. All estimates shown in this report have a relative standard error less than or equal to 30%. Differences between percentages were evaluated using two-sided significance tests at the 0.05 level with no adjustment for multiple comparisons.

Terms such as "higher than" and "less than" indicate statistically significant differences. Terms such as "similar" and "no difference" indicate that the statistics being compared were not significantly different. Lack of comment regarding the difference between any two statistics does not necessarily suggest that the difference was tested and found to be not significant.

Appendix table. Sociodemographic characteristics of employed and unemployed adults aged 18–64 years: United States, 2009–2010

Characteristic	Employed		Unemployed		
	Percent	SE	Percent	SE	
Sex					
Male	52.7	0.2	57.3	0.6	
Female	47.3	0.2	42.7	0.6	
Age					
18–44	58.8	0.3	69.9	0.6	
45–64	41.2	0.3	30.1	0.6	
Race and ethnicity					
Non-Hispanic white	68.3	0.4	55.9	8.0	
Non-Hispanic black	11.2	0.3	21.0	0.7	
Hispanic	14.7	0.3	18.0	0.6	
Other	5.8	0.2	5.1	0.3	
Education					
Less than high school	12.2	0.2	24.9	0.6	
High school	23.6	0.3	29.0	0.6	
Some college	31.6	0.2	31.4	0.6	
College degree	32.6	0.4	14.6	0.5	
Percent of Poverty Level					
<100%	8.2	0.2	29.3	0.8	
100%–199%	14.2	0.2	24.3	0.6	
200%–399%	30.4	0.3	27.4	0.7	
≥400%	47.2	0.4	19.0	0.6	

NOTES: SE is standard error. Percent of poverty level is based on family income and family size and composition using U.S. Census Bureau poverty thresholds. Missing family income data were imputed.

Missing family income data were imputed. SOURCE: CDC/NCHS, National Health Interview Survey, 2009 and 2010.

#### **About the authors**

Anne K. Driscoll and Amy B. Bernstein are with CDC's NCHS, Division of Analysis and Epidemiology.

#### U.S. DEPARTMENT OF HEALTH & HUMAN SERVICES

Centers for Disease Control and Prevention National Center for Health Statistics 3311 Toledo Road Hyattsville, MD 20782

OFFICIAL BUSINESS PENALTY FOR PRIVATE USE, \$300 FIRST CLASS MAIL POSTAGE & FEES PAID CDC/NCHS PERMIT NO. G-284

### NCHS Data Brief ■ No. 83 ■ January 2012

#### References

- 1. National Bureau of Economic Research (NBER), Business Cycle Dating Committee. Memo, September 20, 2010. Available from: http://www.nber.org/cycles/sept2010.html.
- 2. Bureau of Labor Statistics (BLS). Household Data Annual Averages; Table 1. Employment status of the civilian noninstitutional population, 1940 to date. 2011. Available from: http://www.bls.gov/cps/cpsaat1.pdf.
- 3. Fronstin P. The impact of the recession on employment-based health coverage. EBRI Issue Brief, no. 342. Employee Benefit Research Institute, Washington, DC. 2010.
- 4. Holahan J, Garrett AB. Rising unemployment, Medicaid and the uninsured. Washington, DC: Kaiser Commission on Medicaid and the Uninsured, The Urban Institute. 2009.
- 5. Kessler RC, Barker PR, Colpe LJ, Epstein JF, Gfroerer JC, Hiripi E, et al. Screening for serious mental illness in the general population. Arch Gen Psychiatry 60(2):184–9. 2003.

#### Suggested citation

Driscoll AK, Bernstein AB. Health and access to care among employed and unemployed adults: United States, 2009–2010. NCHS data brief, no 83. Hyattsville, MD: National Center for Health Statistics. 2012.

#### Copyright information

All material appearing in this report is in the public domain and may be reproduced or copied without permission; citation as to source, however, is appreciated.

# National Center for Health Statistics

Edward J. Sondik, Ph.D., *Director* Jennifer H. Madans, Ph.D., *Associate Director for Science* 

**Office of Analysis and Epidemiology** Diane M. Makuc, Dr.P.H., *Acting Director* 

For e-mail updates on NCHS publication releases, subscribe online at: http://www.cdc.gov/nchs/govdelivery.htm

For questions or general information about NCHS:

Tel: 1–800–232–4636 E-mail: cdcinfo@cdc.gov Internet: http://www.cdc.gov/nchs

ISSN 1941–4927 (Print ed.) ISSN 1941–4935 (Online ed.) CS229054 DHHS Publication No. (PHS) 2012–1209