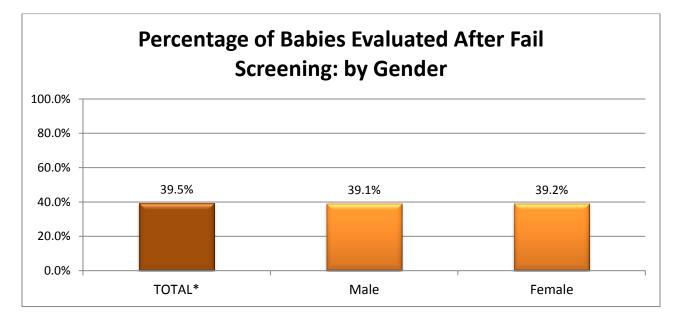
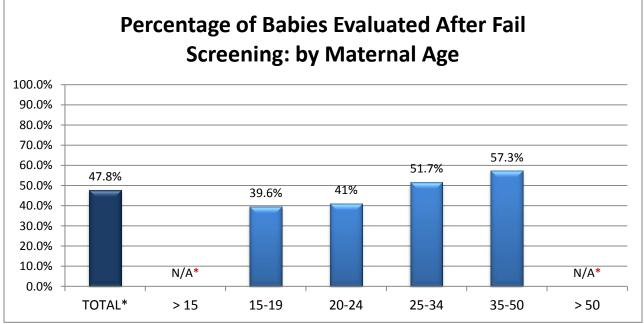
Demographics Diagnosis (2009)



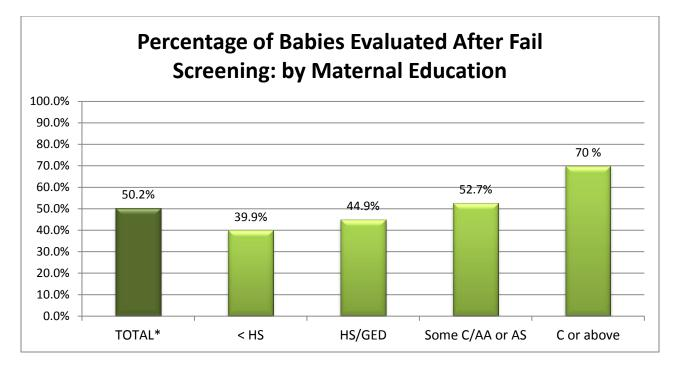
Source: 2009 CDC Hearing Screening and Follow-up Survey

31 jurisdictions reporting: AK, AR, AS, AZ, CO, CT, GU, HI, IA, ID, IL, IN, MA, ME, MI, MN, MO, MR, MT, NC, NJ, NM, RI, SD, TN, TX, UT, VA, VT, WA, and WY



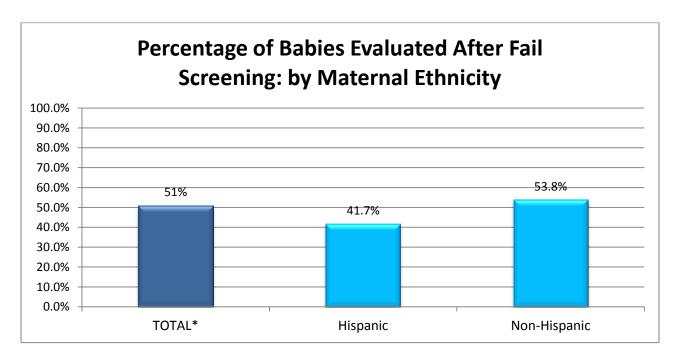
20 jurisdictions reporting: AR, CO, HI, IN, MA, ME, MI, MN, MO, MR, MT, NJ, NM, RI, SD, TN, UT, VA, WA, and WY

Note*: The number of infants in this category is too small to draw any conclusions from this data

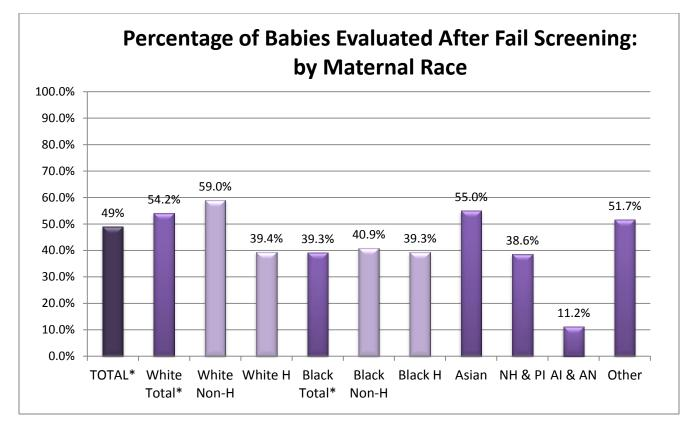


HS: High School, HS/GED: High School/General Educational Development, C/AA or AS: College/Associate of Arts or Associate of Science

17 jurisdictions reporting: AR, CO, IN, MA, ME, MI, MN, MO, MR, MT, NJ, NM, RI, SD, TN, UT and VA



19 jurisdictions reporting: AR, CO, GU, HI, IN, MA, ME, MI, MN, MR, MT, NJ, NM, RI, SD, TN, UT, VA, and VT



H: Hispanic, NH&PI: Native Hawaiian and Pacific Islander, AI&AN: American Indian and Alaska Native

20 jurisdictions reporting: AR, CO, GU, HI, IN, MA, ME, MI, MN, MR, MT, NC, NJ, NM, RI, SD, TN, UT, VA, and VT

Note*: Totals include "unknown" category