




Morbidity and Mortality Weekly Report

Recommendations and Reports

September 8, 2006 / Vol. 55 / No. RR-13

Locally Acquired Mosquito-Transmitted Malaria: A Guide for Investigations in the United States



The MMWR series of publications is published by the Coordinating Center for Health Information and Service, Centers for Disease Control and Prevention (CDC), U.S. Department of Health and Human Services, Atlanta, GA 30333.

Suggested Citation: Centers for Disease Control and Prevention. [Title]. MMWR 2006;55(No. RR-#):[inclusive page numbers].

Centers for Disease Control and Prevention

Julie L. Gerberding, MD, MPH Director

Tanja Popovic, MD, PhD (Acting) Chief Science Officer

James W. Stephens, PhD (Acting) Associate Director for Science

Steven L. Solomon, MD

Director, Coordinating Center for Health Information and Service

Jay M. Bernhardt, PhD, MPH

Director, National Center for Health Marketing

Judith R. Aguilar

(Acting) Director, Division of Health Information Dissemination (Proposed)

Editorial and Production Staff

Frederic E. Shaw, MD, JD (Acting) Editor, MMWR Series

Suzanne M. Hewitt, MPA Managing Editor, MMWR Series

Teresa F. Rutledge Lead Technical Writer-Editor

> Patricia A. McGee Project Editor

Beverly J. Holland

Lead Visual Information Specialist

Lynda G. Cupell

Malbea A. LaPete

Visual Information Specialists

Quang M. Doan, MBA Erica R. Shaver

Information Technology Specialists

Editorial Board

William L. Roper, MD, MPH, Chapel Hill, NC, Chairman Virginia A. Caine, MD, Indianapolis, IN David W. Fleming, MD, Seattle, WA William E. Halperin, MD, DrPH, MPH, Newark, NJ Margaret A. Hamburg, MD, Washington, DC King K. Holmes, MD, PhD, Seattle, WA Deborah Holtzman, PhD, Atlanta, GA John K. Iglehart, Bethesda, MD Dennis G. Maki, MD, Madison, WI Sue Mallonee, MPH, Oklahoma City, OK Stanley A. Plotkin, MD, Doylestown, PA Patricia Quinlisk, MD, MPH, Des Moines, IA Patrick L. Remington, MD, MPH, Madison, WI Barbara K. Rimer, DrPH, Chapel Hill, NC John V. Rullan, MD, MPH, San Juan, PR Anne Schuchat, MD, Atlanta, GA Dixie E. Snider, MD, MPH, Atlanta, GA John W. Ward, MD, Atlanta, GA

CONTENTS

Introduction	1
Surveillance	3
Investigation	4
Epidemiologic Investigation	5
Environmental Investigation	6
Laboratory Investigation	7
Discussion	7
Conclusion	8
References	8

On the Cover: An Anopheles gambiae mosquito taking a blood meal.

Locally Acquired Mosquito-Transmitted Malaria: A Guide for Investigations in the United States

Prepared by
Scott J. Filler, MD¹
John R. MacArthur, MD²
Monica Parise, MD²
Robert Wirtz, PhD²
M. James Eliades, MD²
Alexandre Dasilva, PhD²
Richard Steketee, MD³

¹Global AIDS Program, National Center for HIV/AIDS, Viral Hepatitis, STD, and TB Prevention (proposed), CDC, Atlanta, Georgia

²Division of Parasitic Diseases, National Center for Zoonotic, Vector-Borne, and Enteric Diseases (proposed), CDC, Atlanta, Georgia

³PATH, Seattle, Washington

Summary

Recent outbreaks of locally acquired mosquito-transmitted malaria in the United States demonstrate the continued risk for reintroduction of the disease. Since 1957, when CDC's Malaria Branch started conducting malaria surveillance, 63 outbreaks have occurred, constituting 156 cases (annual range: 1–32) that were a result of locally acquired mosquitoborne transmission. This report describes the steps that should be taken to 1) investigate a case that might have been acquired locally, 2) prevent a small focus of malaria cases from becoming a source of sustained transmission, and 3) inform clinicians regarding the process of an investigation so they can effectively address concerns and questions from patients.

Although these locally acquired mosquito-transmitted outbreaks frequently involve only a limited number of infected persons, they frequently raise concerns in the community and require substantial public health resources. For example, as a result of the most recent local outbreak of eight malaria cases in Florida in 2003, reverse 911 telephone calls (a community notification system) were made to approximately 300,000 residents; insect repellent, postcards, flyers, and posters in multiple languages were distributed; public announcements were made through the media and to schools and homeless shelters; and notifications were sent to local hospitals and physicians to inform residents of that community.

When a local health department investigates a potential locally acquired mosquito-transmitted case, the systematic inquiry should include epidemiologic, environmental, and laboratory components. Local and state health departments inquiring about the proper approach to investigate and control a potential locally acquired case frequently request urgent assistance and tools from CDC. This report provides a starting point for such investigations to local and state health departments by providing them with the tools necessary to initiate an investigation.

Introduction

Malaria is a major global public health problem. An estimated 300–500 million cases and approximately 1 million deaths occur annually (*I*). Malaria in humans is caused by four distinct protozoan species of the genus *Plasmodium* (*P. falciparum*, *P. vivax*, *P. ovale*, and *P. malariae*). All species are transmitted by the bite of an infective female *Anopheles* mosquito. Although malaria can be a fatal disease, severe

The material in this report originated in the National Center for Zoonotic, Vector-Borne, and Enteric Diseases (proposed), Lonnie J. King, DVM, Acting Director; and the Division of Parasitic Diseases, Mark Eberhard, PhD, Director.

Corresponding preparer: M. James Eliades, MD, Division of Parasitic Diseases, National Center for Zoonotic, Vector-Borne, and Enteric Diseases (proposed), 4770 Buford Hwy., MS F-22, Atlanta, GA 30341. Telephone: 770-488-7793; Fax: 770-488-4206; E-mail: bvz9@cdc.gov.

illness and death are largely preventable when a prompt diagnosis is made and proper treatment is administered.

During the 16th and 17th centuries, European colonists and African slaves introduced malaria into the continental United States. The disease spread, following patterns of settlement, where conducive environments for competent mosquito vectors existed. Malaria remained endemic throughout large parts of the United States until it was eradicated during the 1950s. The eradication of malaria has been attributed to increased urbanization and improved socioeconomic conditions, which resulted in decreased human-vector contact, increased access to medical care and effective treatment, and reduced *Anopheles* populations (2).

In the United States, approximately 1,000–1,500 cases of malaria are reported annually to CDC (3). Nearly all of the cases diagnosed in the United States are imported from regions of the world where malaria is endemic. However, a

limited number of cases also are acquired through local mosquitoborne transmission. From 1957, when the Malaria Branch started conducting malaria surveillance, to 2003, a total of 63 domestic outbreaks have occurred, constituting 156 cases (annual range: 1-32) that resulted from locally acquired mosquitoborne transmission (Figure 1) (4-11). Of the 63 outbreaks, the highest number of cases occurred in California (17 [27%]) (Figure 2). Outbreaks also have occurred in 23 states. Since approximately 1991, a trend has developed in which outbreaks have occurred in more populated areas (e.g., urban and suburban areas). P. vivax has been the predominant species involved (47 [74.6%] of 63), followed by P. falciparum (seven [11.1%] of 47), and P. malariae (five [10.6%] of 47) (Figure 3). The predominance of *P. vivax* is attributable to the ability of this species to develop relapsing infection weeks or months after the initial infection and to a high proportion of immigrants in the United States coming from areas where P. vivax is the predominant species transmitted.

Recent outbreaks of locally acquired malaria demonstrate the continuing potential for reintroduction of malaria into the United States (Table 1). This report describes the steps that should be taken to 1) investigate a case that has been potentially acquired locally, 2) prevent a small focus of

FIGURE 1. Number of locally acquired malaria cases, by year — United States, 1957–2003

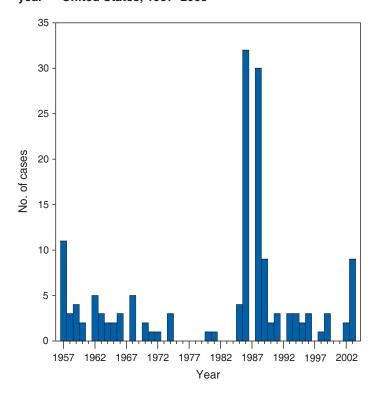


FIGURE 2. Number of locally acquired malaria outbreaks, by state — United States, 1957–2003

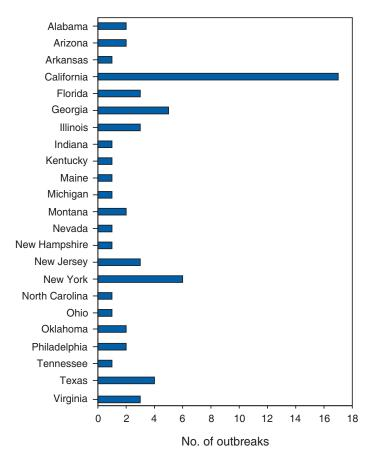


FIGURE 3. Number of locally acquired outbreaks, by malaria species — United States, 1957–2003

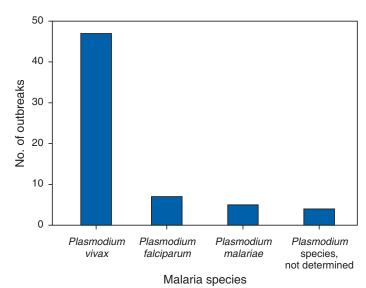


TABLE 1. Locally acquired mosquito-transmitted malaria outbreaks — selected areas, United States, 1993–2003

Location	Date	Species	No. of cases	Actions taken
New York City, New York	1993	P. falciparum	2	Patient interviews, active case finding, review of recent New York flight and shipping arrivals; an entomologic survey for <i>Anopheles</i> mosquitoes and breeding sites. No control measures implemented.
Houston, Texas	July 1994	P. vivax	3	Medical record reviews at all clinical laboratories and hospitals and contacts with infectious disease specialists; mosquito trapping; vector surveillance and search for breeding sites; notification of practitioners/public.
Michigan	August 1995	P. vivax	1	Mosquito trapping; survey of laboratories, infection-control practitioners, infectious disease physicians, and local health departments. Conducted searches for breeding sites.
New York City, New York	August 1995	P. falciparum	1	Not available.
Palm Beach, Florida	July 1996	Plasmodium species (not determined)	2	Not available.
Tift, Georgia	July 1996	P. vivax	1	Telephone survey of 1) infection-control practitioners in hospitals and clinics in southwest Georgia; 2) internists, family practitioners, and pediatricians in Tift County; and 3) migrant clinics in Tift and Colquitt counties, Georgia. Mosquito trapping and larval collection; analysis of climatic data.
Virginia	July 1998	P. falciparum	1	Active case finding, including samples from 88 migrant workers; mosquito trapping and larval collection.
Camden, New Jersey	1998	P. vivax	1	No epidemiologic or environmental investigation performed.
Colquitt, Georgia	May 1999	P. vivax	1	Telephone survey of primary care practitioners, infectious disease physicians, hospital infection-control practitioners, and laboratories; medical record reviews at local hospitals; visits to patients' homes and neighborhoods; mosquito trapping and larval collection within 1 mile of patients' homes; analysis of climatic data collected from weather stations.
Suffolk County, New York (a summer camp)	August 1999	P. vivax	2	Telephone interviews with camp attendees, staff, families, and persons in the surrounding community; interviews with local migrant workers; mosquito trapping; mosquito-control measures* at the camp to kill adult/larvae; closure of adjacent state park until surveillance had demonstrated low numbers of mosquitoes.
Virginia	August 2002	P. vivax	3	Notification of practitioners/public; survey of patients' neighborhoods; review of medical records; visits to patients' homes; mosquito trapping.
Palm Beach, Florida	July 2003	P. vivax	8	Notification of medical personnel/public; reverse 911 calls to public; postcards mailed to residents; posters distributed to soup kitchens, trailer parks, and outdoor activity sites; multilingual notices sent home with public school students; distribution of insecticide and case finding in homeless camps; spraying within 3 miles of homes of patients; genotyping of parasite to confirm patients infected with the same strain of malaria.

^{*}Not specified in investigation report. **SOURCE**: CDC. Probable locally acquired mosquito-transmitted *Plasmodium vivax* infection—Suffolk County, New York, 1999. MMWR 2000;49:495–8.

malaria cases from becoming a source of sustained transmission, and 3) inform clinicians regarding the process of an investigation so they can effectively address concerns and questions from patients (Box).

Surveillance

The National Malaria Surveillance System (NMSS) is CDC's oldest surveillance system. Before 1950, surveillance was conducted to evaluate the progress toward eradication of malaria.

After eradication was achieved, surveillance activities continued to monitor trends in imported cases of malaria that helped guide prevention recommendations. The tracking of cases also identified possible outbreaks of local mosquitoborne transmission and assisted public health officials and clinicians in understanding other cases acquired in the United States (e.g., cases acquired through blood transfusions).

Health-care providers or laboratories identify cases of blood-smear-confirmed malaria among civilians and military personnel. Each case is reported on a uniform case form that

BOX. Checklist for investigations of locally acquired mosquito-transmitted malaria

Tasks for local health departments

Task A. Confirm case

- Laboratory confirmation
- Preliminary patient interview(s)

Task B. Initiate investigation

- Involve state health department
- Contact with CDC can be initiated by the state health department

Task C. Conduct epidemiologic investigation

- Case definition has been met
 - Determined by blood smear
- In-depth interviews with patients
- Case reporting
 - Confirm that laboratories and providers have reported cases
- Active case finding
- Community sensitization

Task D. Conduct environmental investigation

- Site visit to patients' homes
- Entomologic assessment
 - Breeding habitats and vector surveillance
- Assessment of climatic conditions
 - Use of temperature and rainfall data to predict viability of competent vector
- Airport malaria
 - Assess distance of patients' homes from airport

Task E. Conduct laboratory investigation

- Species confirmation
 - Use reference laboratory (i.e., state health department and CDC) as needed
 - Perform polymerase chain reaction test if slide microscopy is inconclusive
- Molecular techniques with assistance from CDC
 - Link outbreak cases
 - Investigate geographic origin of strain

Task F. Avoid potential pitfalls

- Mass screening: low yield, expensive, and labor intensive
 - Blood films
 - Serosurveys
- Entomology resources
 - Trapping: data frequently already available
 - Vector control: unclear value

Task G. Determine outbreak is over

• No new cases identified for two complete parasite life cycles (i.e., 8 weeks)

Task H. Attempt to prevent reestablishment of malaria

- Health-care availability for immigrants and migrant workers
- Personal protective measures: wear proper clothing (e.g., long-sleeved shirts and long trousers), use DEET-based (DEET concentration ≤50%) insect repellants, and avoid outdoor activities from dusk until dawn

is sent to the local or state health department and CDC. Clinical, laboratory, and epidemiologic information is included on the form. CDC staff review all reports and request additional information, if necessary (e.g., when no recent travel to a country where malaria is transmitted is mentioned). Reports of other cases are made by telephone directly by health-care providers to CDC, usually when assistance with diagnosis or treatment is requested. Information concerning these cases are subsequently reported by CDC and sent to the states.

Malaria case data are reported to NMSS and the National Notifiable Diseases Surveillance System (NNDSS). Both systems rely on passive reporting, but the numbers of reported cases might differ because of differences in collection and transmission of data. An additional difference in these two systems is that NMSS receives more detailed data regarding each case.

Investigation

Case Confirmation

When a case of malaria is suspected to have been locally acquired, the initial step is to confirm the diagnosis. Individual hospitals might not have extensive experience in microscopic parasitic diagnoses, but the majority of state laboratories can assist in confirming diagnoses. For states that do not maintain such expertise or that would like further assistance, CDC can provide microscopy evaluation either by reviewing the slides or (in a near-real-time manner) through telediagnosis (submission of digital images through the Internet at http://www.dpd.cdc.gov/dpdx). The diagnosis should be confirmed in a timely manner to ensure that proper treatment is administered and that appropriate measures are initiated to prevent continued transmission. CDC also offers a

confirmatory polymerase chain reaction (PCR) test, which is based on the amplification of a portion of the small subunit rRNA gene (ssrRNA) (12). PCR can provide a definitive parasite and species diagnosis when these diagnoses cannot be determined upon microscopic examination (e.g., cases in which the morphology of the parasites is atypical).

Preliminary Patient Interview

The investigation should begin with a careful interview with the patient, and risk factors for acquiring malaria should be explored (i.e., recent travel to an area where malaria is endemic, a history of previous malaria infection, recent blood transfusion or organ transplant, or contaminated needle use). If no link can be made to these risk factors, the index of suspicion for a locally acquired mosquito-transmitted illness increases.

Even if one of the previously mentioned risk factors for malaria is present, locally acquired mosquitoborne transmission is not ruled out. The risk must be examined in the context of the species and the timing of the infection. For example, a *P. falciparum* infection will rarely present >2–3 years after primary exposure. Therefore, a case of *P. falciparum* identified with a remote travel history (>3 years) cannot easily be classified as an imported case (13). In contrast, an absence of risk factors does not always imply local acquisition. *P. malariae* has been reported to cause symptoms long after exposure, even up to 40 years later (14). Health departments can contact CDC's Malaria Hotline (770-488-7788) for assistance with species-specific information and to help determine whether local transmission should be considered.

Initiation of Investigation

After a case has been confirmed by blood smear and the history suggests no alternative explanation, the full investigation of a locally acquired mosquito-transmitted case should be conducted. The investigation should include an epidemiologic, environmental, and laboratory component. During this phase of the investigation, the local health department should usually involve the state health department. This collaboration can assist in the allocation of resources and prepare the state in the event of further transmission across counties. The state health department can then request the assistance of CDC, which can provide malaria expertise and prepare for the unlikely event that the outbreak involves several states and requires a multistate coordinated effort.

Epidemiologic Investigation

The epidemiologic investigation has several components. The first step, ensuring that the case definition has been met, is critical. A malaria case is confirmed by demonstrating malaria parasites in a blood film. Suspect cases include patients with fevers of unclear etiology.

In-Depth Interviews

Cases identified during an outbreak require in-depth interviews to identify risk factors for malaria acquisition. If locally acquired mosquitoborne transmission is a possibility, the casepatients should be questioned about outdoor activities that might have placed them in contact with *Anopheles* vectors, which typically bite between dusk and dawn. An assessment of local travel, including to surrounding counties, might help identify possible sites of acquisition.

Case Reporting

A primary goal of an outbreak investigation is to promptly identify all cases of malaria in the local community, both retrospectively and prospectively. The health department should confirm that health-care providers or laboratories have reported all cases of malaria that have been diagnosed. Any cases identified should be carefully reviewed to assess their potential connection to the outbreak.

Active Case Finding

One characteristic of malaria is that it causes an acute febrile illness with nonspecific symptoms. Because no distinctive clinical features are associated with malaria, the condition of patients who seek medical care through the health-care system might not be appropriately diagnosed, especially if history of travel to an area where malaria is endemic has not occurred. During an outbreak, the local health department can help identify patients whose conditions are undiagnosed by taking several steps.

First, all health-care sites need to be identified, including hospitals, emergency departments, urgent-care clinics, and physicians' offices. Second, each of these points-of-care should collect all charts of patients with febrile illnesses for which a clear alternative explanation for their symptoms cannot be determined. The *International Classification of Diseases (ICD) Ninth and Tenth Revision* codes can be used to assist in identifying these charts, by targeting charts with certain diagnoses (e.g., fever, nonspecified; fever, unknown origin or viral syndrome; and fever, unspecified). A reasonable time frame to look retrospectively for undiagnosed cases is 8 weeks before the first recognized case. This time frame represents a biologically plausible time interval for one to two generations of local transmission, given the parasite and vector life cycles. Infection-control practitioners at the selected health facility can frequently help coordinate this process.

After the chart review, the investigation team should communicate with health-care workers regarding each potential case to request that they contact their respective patients and assess whether the patients are still symptomatic. This contact should be done, if possible, through the health-care workers to protect the integrity of the patient-physician relationship. Patients who have been identified and who have persistent symptoms should be reexamined, and samples should be drawn for malaria evaluation (thick and thin blood films for diagnosis and whole blood for further testing, if required).

Community Sensitization

Finally, an additional component of enhanced case detection is to alert the medical community and the nonmedical population to the possibility that local transmission of malaria might be occurring. This community sensitization increases the likelihood of the identification of active or future cases that have not yet entered into the health-care system. Clinicians in the community need to be on alert to consider malaria in the differential diagnosis of patients who have a fever. Visits to select clinicians' offices might be helpful if a substantial likelihood exists that they might treat infected patients. The alert to health-care providers can be combined with a request for the reporting of confirmed cases and of cases in which persons with a nonspecific febrile illness might seek medical care.

Alerting the nonmedical population to the possibility of being infected with malaria will encourage patients with symptoms consistent with malaria to seek care and educate others on how to avoid infection. The risk for infection will differ depending on characteristics of the outbreak (e.g., the number of persons infected and climatic changes). This alert needs to be tailored to the community in question. Local health departments have used reverse 911 calling (a community notification system) to reach persons who have a telephone (8) or have conducted door-to-door canvassing. Settings in the community where large numbers of persons congregate (e.g., church) should be targeted to communicate risk messages. Various media outlets can be considered for communicating messages regarding the possible risk for malaria,

including television, radio, and newspapers. Every effort should be made to convey the information in the languages of the local community and to consider the educational level of the population. CDC has designed a malaria outbreak response tool kit that can help communicate the messages. The tool kit is available on CDC's website (http://www.cdc.gov/malaria/references.htm) (Table 2).

Environmental Investigation

An environmental investigation includes 1) a site visit to the home of each patient, 2) an entomologic assessment, 3) a review of meteorologic data, and 4) an investigation of any nearby airports or seaports that might be possible sources of infective persons or vectors.

Site Visit

A site visit to patients' homes to conduct a general review of the household, including a search for anopheline larval habitats, can help determine the probability of whether these persons had contact with a competent mosquito vector. This information can corroborate a history of time spent outdoors and demonstrate the possibility for vectors being in the home (e.g., a lack of screens and air conditioning in the home).

Entomology

An entomologic assessment during a locally acquired mosquito-transmitted outbreak serves multiple potential goals. Mosquito-trapping can identify the presence of competent vectors that would make local transmission possible. Data on mosquito densities and breeding locations can guide control of adult and larval mosquitoes and activities to reduce numbers of larval habitats. Local and state health departments might already have surveillance data on vectors in the area that is being assessed.

Trapping with the intent of identifying malaria-infected mosquitoes has limited use. If infected mosquitoes are present, they are likely to be in a small focus, which would be difficult to find within the large uninfected background pool.

TABLE 2. CDC tool kit for malaria outbreak response

Title of document	Туре	Target audience	
Malaria: What You Need to Know	Brochure	General public	
Malaria and Your Community	Postcard	General public	
Until Malaria is Wiped Out, Protection is Best	Fact sheet	General public	
Malaria Notification	Letter	Clinicians	
Malaria Notification	Letter	Community at risk	
Malaria Notification	Letter	Surrounding communities	
Attention: Malaria	Poster	General public	
Have You Heard? Malaria Has Been Reported in Your Area	Poster	General public	

Molecular and immunologic-based methods are available for identification of infected mosquitoes, and efforts are underway to address the utility of confirmation of positive mosquito pools using PCR-based methods (15-17).

County mosquito abatement personnel can coordinate surveillance- and vector-control efforts. If these resources are not available, the following actions can be taken to seek needed resources: 1) entomologists at local universities can be contacted for assistance, 2) a private company can be contracted to conduct mosquito surveillance and control, or 3) the state department of health can request entomologic consultation from CDC.

Climate and Weather

Meteorologic data are frequently available for the county where the outbreak has occurred. Temperature and rainfall levels throughout the year can be used to predict the viability and abundance of the competent vector. Analysis of weather data also can indicate whether climatic conditions are favorable for the maturation of *Plasmodium* species within the anopheline mosquitoes. This analysis might then be used to guide the decision to scale-back control activities, if the temperature is outside of a given range. For example, for *P. vivax*, the temperature window for sporogeny to occur during the life span of the anopheline mosquito is 60°F-91°F (16°C-33°C) (4). A local health department that wants to prioritize the use of resources might decide against the use of control measures requiring substantial logistic capacity (e.g., spraying of insecticide or reduction of breeding habitats) if the temperature has moved outside of this range.

Airport Malaria

A remote possibility of a source for a malaria outbreak is that an infective mosquito was transported on an aircraft (18) or in baggage (19) that arrived from an area where malaria is endemic. The distance from the airport to the patient's home should be ascertained and must be within a reasonable flight path distance of the competent vector to consider this mode of transmission as a possibility (i.e., approximately 1 mile), although this distance can vary substantially, depending on terrain, wind, and weather patterns. CDC has not documented any cases attributed to airport malaria in the United States.

Laboratory Investigation

Laboratory tools can assist and complement the epidemiologic and environmental investigations. Techniques used in these investigations include microscopy of blood films, PCR rRNA

gene analysis, molecular analysis of parasite DNA, and detection of antibodies produced against parasites in the patient's sera.

Slide microscopy is an essential part of the case definition. If species identification is initially uncertain, a patient should receive treatment for *P. falciparum* while definitive speciation occurs. In addition to blood for microscopy, whole blood (preferably pretreatment) should be stored in case additional tests are required.

After the species has been identified by microscopy or by PCR, additional molecular techniques (e.g., DNA sequencing) can elucidate the parasite genotype or strain. These data can be used to track and link the cases in an outbreak. The usefulness of this process has been demonstrated in the latest mosquito-transmitted locally acquired malaria outbreak in the United States, which occurred in Palm Beach County, Florida, in 2003 (8). All eight cases were linked by genetic analysis and were the same strain of P. vivax. Molecular analysis might also assist in determining the geographic origin of the parasite. However, the reliability of this approach depends on the genotypic database that is accumulated from strains obtained from specific geographic regions. This new technique is being developed further at CDC and will continue to provide a useful adjunct to these investigations. In the Palm Beach County outbreak, all eight *P. vivax* parasites matched genetic patterns consistent with a New World origin (the Americas), implicating this region as the original source of the parasite responsible for this outbreak.

Discussion

Persons who travel to countries where malaria is endemic and return with the infection account for the majority of malaria cases diagnosed in the United States. However, small outbreaks of locally acquired mosquito-transmitted malaria continue to occur. This ongoing reintroduction occurs for multiple reasons. A steady increase in international travel and migration of persons from areas where malaria is endemic has occurred, which provides a parasitic reservoir for local transmission (4). This increase is coupled with the continued presence of competent vectors and conducive weather patterns for transmission. Whereas this introduction is probably unavoidable, ensuring that it does not lead to reestablishment of malaria is a challenge for the public health system.

To properly address this challenge, this report has discussed epidemiologic, laboratory, and environmental approaches to investigate possible locally acquired mosquito-transmitted cases. A key element is the rapid reporting of cases through NMSS to allow for timely detection of locally acquired cases and implementation of control measures. For clinicians,

malaria should be considered in the differential diagnosis of patients with unexplained persistent fevers.

During malaria outbreaks, the primary goal is to identify all cases of malaria to provide effective therapy and to ensure that infected persons do not serve as reservoirs for establishing a transmission cycle. The team investigating the outbreak should ensure that the usual mechanisms for reporting are functioning properly and functioning in a timely manner, which will help ensure that all cases are detected. The team also should conduct active case finding and community sensitization.

In the setting of a locally acquired mosquitoborne outbreak, the topic of mass screening for infective persons is frequently raised. Two techniques, blood films and serologic antibody tests, have been proposed to detect either the index case or other infective persons. A blood smear is the best tool to identify persons who have malaria parasitemia. However, in an outbreak setting, the evaluation of large numbers of asymptomatic persons in the community is typically low yield, expensive, and labor intensive. Community sensitization will alert the community to the risk for malaria and the symptoms of infection, helping to ensure that persons who have malaria parasitemia will seek medical attention when they have symptoms.

Mass screening conducted by using serologic testing also is not routinely recommended. Antibody titers can remain positive for >1 year after infection. In one study, 41% of persons infected with *P. vivax* remained immunofluorescent antibody positive 12 months after treatment (20). Therefore, a positive serologic test signifies previous infection but does distinguish between active and remote infection. Locally acquired malaria outbreaks frequently occur in areas with large numbers of travelers and immigrants who have entered the United States from areas where malaria is endemic. A positive test in these persons would not differentiate who is infective from who was infected before entering the United States. Therefore, all positive serologic tests would require follow-up blood smears. As previously mentioned, this technique would be low yield, expensive, and labor intensive.

The entomologic assessment and the appropriate level of mosquito-control activity need to be closely examined. Trapping can be used to identify the presence of competent vectors, but these data frequently are already available. Determining how a local team should adjust mosquito-control efforts in the setting of a local outbreak is difficult. An increase in spraying for mosquitoes and other control measures are frequently the immediate response to reduce adult mosquito populations because these vector-control activities are highly visible to the public. Whether additional activities above baseline-control efforts (e.g., the use of larvacides or reduction of vector breed-

ing sites) have any value is unclear. The local health department will need to decide whether to conduct augmented control activities and should consider prioritization of resources in the decision-making process.

The local health department also will have to decide when to make a statement that the outbreak is over. One approach has been to wait two complete parasite life cycles, which takes approximately 8 weeks. If this period has elapsed without evidence of further transmission, the likelihood is that no other cases will be identified. In certain settings, weather patterns can help facilitate the end point. The weather might be too cold to support the development of the parasite in the mosquito during the vector's life span. Malaria is not transmitted from female mosquitoes to their offspring, and the probability of an infective adult mosquito surviving the winter is low.

Preventing the reestablishment of malaria transmission begins by preventing reintroduction. Barriers to certain groups getting prompt care, especially immigrant and migrant populations, decreases the likelihood that a malaria case will be diagnosed promptly and effectively treated. Persons can prevent mosquitoborne illnesses, in general, by using individual protective measures, including 1) using DEET (*N,N-diethyl-m-*toluamide)-based (i.e., DEET concentration ≤50%) insect repellents when outdoors; 2) wearing long-sleeved shirts and long trousers when outdoors, if possible; and 3) avoiding outdoor activity during early morning and evening hours because the peak biting time for many species of mosquitoes is from dusk to dawn.

Conclusion

To prevent a locally acquired mosquito-transmitted malaria outbreak from becoming a source of sustained transmission, clinicians and public health officials at the local and state levels need to be aware of the steps involved in an investigation and how to implement appropriate control measures. A functional surveillance system is critical so that clinicians can rapidly report cases, and the information reported can be quickly acted upon. Case confirmation and assessment of risk factors are the first necessary steps. If a determination is made that local transmission is occurring, a thorough investigation, including epidemiologic, environmental, and laboratory components, should be conducted.

References

- Anonymous. World malaria situation, 1988: Division of Control of Tropical Diseases—World Health Organization, Geneva. World Health Stat Q 1990;43:68–79.
- 2. Bradley G. A review of malaria control and eradication in the United States. Mosquito News 1966;26:462–70.

- 3. Eliades MJ, Shah S, Nguyen-Dinh P, et al. Malaria surveillance—United States, 2003. In: Surveillance Summaries, June 3, 2005. MMWR 2005;54(No. SS-2):25–40.
- MacArthur JR, Holtz TH, Jenkins J, Newell JP, Koehler JE, Parise ME. Probable locally acquired mosquito-transmitted malaria in Georgia, 1999. Clin Infect Dis 2001;32:E124–E128.
- CDC. Probable locally acquired mosquito-transmitted *Plasmodium vivax* infection—Georgia, 1996. MMWR 1997;46:264–7.
- CDC. Probable locally acquired mosquito-transmitted *Plasmodium vivax* infection—Suffolk County, New York, 1999. MMWR 2000;49: 495–8.
- CDC. Local transmission of *Plasmodium vivax* malaria—Virginia, 2002. MMWR 2002;51:921–3.
- CDC. Local transmission of *Plasmodium vivax* malaria—Palm Beach County, Florida, 2003. MMWR 2003;52:908–11.
- CDC. Multifocal autochthonous transmission of malaria—Florida, 2003. MMWR 2004;53:412–3.
- CDC. Mosquito-transmitted malaria—Michigan, 1995. MMWR 1996;45:398–400.
- 11. CDC. Local transmission of *Plasmodium vivax* malaria—Houston, Texas, 1994. MMWR 1995;44:295, 301–3.
- Snounou G, Viriyakosol S, Zhu XP, Jarra W, Pinheiro L, do Rosario VE. High sensitivity of detection of human malaria parasites by the use of nested polymerase chain reaction. Mol Biochem Parasitol 1993;61:315–20.

- 13. Wernsdorfer WH, McGregor I. Malaria: principles and practice of malariology. New York, NY: Churchill Livingstone; 1998.
- Vinetz JM, Li J, McCutchan TF, Kaslow DC. *Plasmodium malariae* infection in an asymptomatic 74-year-old Greek woman with splenomegaly. N Engl J Med 1998;338:367–71.
- 15. Isaacson M. Airport malaria: a review. Bull World Health Organ 1989;67:737–43.
- Castelli F, Caligaris S, Matteelli A, Chiodera A, Carosi G, Fausti G. 'Baggage malaria' in Italy: cryptic malaria explained? Trans R Soc Trop Med Hyg 1993;87:394.
- Wilson M, Sulzer AJ, Runcik K. Malaria-antibody patterns as determined by the IFA test in U.S. servicemen after chemotherapy. Am J Trop Med Hyg 1970;19:401–4.
- Ryan JR, Dav K, Emmerich E, et al. Dipsticks for rapid detection of Plasmodium in vectoring Anopheles mosquitoes. Med Vet Entomol 2001;15:225–30.
- 19. Coleman RE, Barth JF, Turell MJ, et al. Development and evaluation of a dipstick assay for detection of *Plasmodium falciparum* and *P. vivax* sporozoites in mosquitoes (Diptera: Culicidae). J Med Entomol 2000;37:581–7.
- 20. Beach RF, Cordon-Rosales C, Molina E, Wirtz RA. Field evaluation of an enzyme-linked immunosorbent assay for estimating the sporozoite rate in *Anopheles albimanus*. Am J Trop Med Hyg 1992;47:478–83.

MMWR

The Morbidity and Mortality Weekly Report (MMWR) Series is prepared by the Centers for Disease Control and Prevention (CDC) and is available free of charge in electronic format. To receive an electronic copy each week, send an e-mail message to listserv@listserv.cdc.gov. The body content should read SUBscribe mmwrtoc. Electronic copy also is available from CDC's Internet server at http://www.cdc.gov/mmwr or from CDC's file transfer protocol server at ftp://ftp.cdc.gov/pub/publications/mmwr. Paper copy subscriptions are available through the Superintendent of Documents, U.S. Government Printing Office, Washington, DC 20402; telephone 202-512-1800.

Data in the weekly *MMWR* are provisional, based on weekly reports to CDC by state health departments. The reporting week concludes at close of business on Friday; compiled data on a national basis are officially released to the public on the following Friday. Data are compiled in the National Center for Public Health Informatics, Division of Integrated Surveillance Systems and Services. Address all inquiries about the *MMWR* Series, including material to be considered for publication, to Editor, *MMWR* Series, Mailstop E-90, CDC, 1600 Clifton Rd., N.E., Atlanta, GA 30333 or to *www.mmwrq@cdc.gov*.

All material in the MMWR Series is in the public domain and may be used and reprinted without permission; citation as to source, however, is appreciated.

Use of trade names and commercial sources is for identification only and does not imply endorsement by the U.S. Department of Health and Human Services.

References to non-CDC sites on the Internet are provided as a service to MMWR readers and do not constitute or imply endorsement of these organizations or their programs by CDC or the U.S. Department of Health and Human Services. CDC is not responsible for the content of these sites. URL addresses listed in MMWR were current as of the date of publication.

☆U.S. Government Printing Office: 2006-523-056/40076 Region IV ISSN: 1057-5987