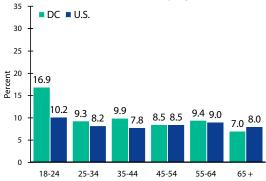
Asthma in The District of Columbia

Asthma is a chronic lung disease that affects an estimated 16.4 million adults (aged ≥ 18 years)¹ and 7.0 million children (aged < 18 years)¹ in the United States (U.S.), regardless of age, sex, race, or ethnicity. Although the exact cause of asthma is unknown and it cannot be cured, it can be controlled with self-management education, appropriate medical care, and avoiding exposure to environmental triggers. The following data provide an overview of the burden of asthma in The District of Columbia (DC) compared with the U.S. All stated comparisons (e.g., higher, lower, similar) indicate that the group is statistically significantly different than the reference group (e.g., adults aged 18-24 years, men, non-Hispanic whites, children aged 15-17 years, and boys).

Asthma Prevalence

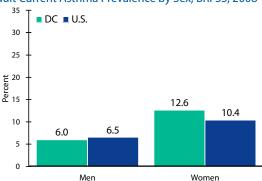
In 2008, an estimated 44,405 adults in The District of Columbia had asthma. Adult lifetime asthma prevalence was 16.2% and adult current asthma prevalence was 9.6% compared with U.S. rates of 13.3% and 8.5%, respectively².

Adult Current Asthma Prevalence by Age, BRFSS, 2008



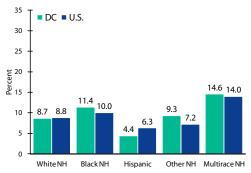
Adult current asthma prevalence was lower among adults aged 65+ years than adults aged 18-24 years in the District of Columbia; however, the rate was highest among adults aged 18-24 years throughout the U.S.

Adult Current Asthma Prevalence by Sex, BRFSS, 2008



Adult current asthma prevalence was higher among women than men in the District of Columbia. A similar pattern occurred throughout the U.S.

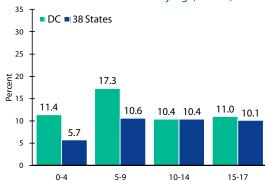
Adult Current Asthma Prevalence by Race/Ethnicity, BRFSS, 2008



Adult current asthma prevalence was lower among Hispanics than non-Hispanic whites in the District of Columbia; however, rates were higher among non-Hispanic multirace persons and non-Hispanic blacks throughout the U.S.

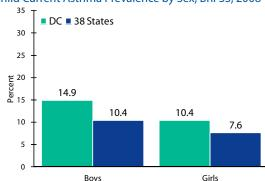
In 2008, an estimated 13,981 children in The District of Columbia had asthma. Child lifetime asthma prevalence was 18.4% and child current asthma prevalence was 12.6% compared with the 38 participating states' rates of 13.3% and 9.0%, respectively².

Child Current Asthma Prevalence by Age, BRFSS, 2008



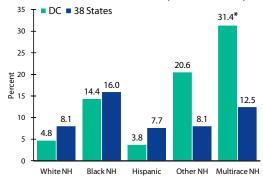
Child current asthma prevalence was similar among all age groups when compared with children aged 15-17 years the District of Columbia. A similar pattern occurred throughout the 38 participating states.

Child Current Asthma Prevalence by Sex, BRFSS, 2008



Child current asthma prevalence was similar among boys and girls in the District of Columbia; however, the rate was higher among boys throughout the 38 participating states.

Child Current Asthma Prevalence by Race/Ethnicity, BRFSS, 2008



Child current asthma prevalence was higher among non-Hispanic persons of other races and non-Hispanic blacks than non-Hispanic whites in the District of Columbia; however, rates were higher among non-Hispanic blacks and non-Hispanic higher among non-Hispanic blacks and non-Hispanic higher among non-Hispanic blacks and non-Hispanic higher among non-Hispanic higher higher higher higher among non-Hispanic higher among non-Hispanic higher among non-Hispanic higher higher

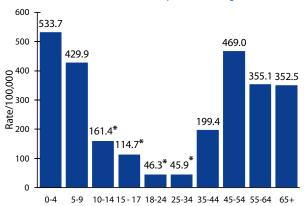
multirace persons throughout the 38 participating states

*The estimate is unstable.



Asthma Hospitalizations

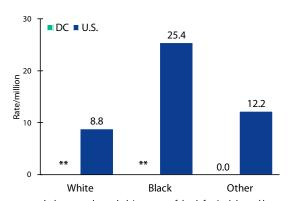
The District of Columbia Hospital Discharge Data, 2008



The age-adjusted asthma hospitalization rate in The District of Columbia was 267.1/100,000 persons³ compared with the U.S. rate of 144/100,000 persons⁴. In The District of Columbia, the hospitalization rate for children was 342.8/100,000 persons³ and for adults was 226.8/100,000 persons³. *The estimate is unstable.

Asthma Deaths

Age-Adjusted Asthma Mortality Rate by Race, NVSS, 2007



Asthma was the underlying cause of death for 6 adults and less than 10** children in The District of Columbia⁵. The age-adjusted mortality rate in The District of Columbia was 13.1/million and the U.S. rate was 11.0/million⁵.

**The estimate is suppressed.

Asthma Patient Education and Medication Use

The National Heart, Lung, and Blood Institute (NHLBI) Expert Panel Report 3: Guidelines for the Diagnosis and Management of Asthma includes recommendations by medical and public health experts to aid in the clinical practice of managing asthma. The NHLBI Guidelines focus on four areas of asthma management and care: Assessment and Monitoring, Patient Education, Control of Environmental Factors Contributing to Asthma Severity, and Pharmacologic Treatment. Items included in the following table are related to asthma patient education and medication use for adults with current asthma in The District of Columbia.

Patient Education: Adults with Current Asthma ⁶	Respondents	Yes
Ever taught how to recognize early signs or symptoms of an asthma episode	146	72%
Ever told what to do during an asthma attack	147	85%
Ever taught how to use a peak flow meter to adjust daily medications	146	63%
Ever given an asthma action plan	145	24%
Ever taken a course on how to manage asthma	148	13%

Medication Use: Adults with Current Asthma ⁶	Respondents	Yes
Used a prescription asthma medication in the past 3 months ⁷	144	65%

NOTES:

- 1. National Health Interview Survey (NHIS), 2008
- $2. \ \ Behavioral\ Risk\ Factor\ Surveillance\ System\ (BRFSS),\ 2008$

When the sample size is fewer than 50, prevalence estimates are considered unstable and should be interpreted with caution. Indicated with an asterisk (*)
All stated comparisons (e.g., higher, lower, similar) indicate that the group is statistically significantly different than the reference group (e.g., adults aged 18-24 years, men, non-Hispanic whites, children aged 15-17 years, and boys).

- 3. State Hospital Discharge Data, 2008
- 4. National Hospital Discharge Survey, 2008
- When estimates are based on fewer than 60 hospitalizations, they are considered unstable and should be interpreted with caution. Indicated with an asterisk (*)
- 5. National Vital Statistics System (NVSS), 2007
 When estimates are based on fewer than 20 deaths in the numerator, they are considered unstable and should be interpreted with caution. Indicated with an asterisk (*)
 When estimates are based on fewer than 10 deaths in the numerator, data are suppressed due to confidentiality. Indicated with double asterisks (**)
- 6. Asthma Call-back Survey, 2008
- 7. Medication includes inhalers, pills, syrups, and nebulizers.

CDC's National Asthma Control Program
For more information on asthma:
http://www.cdc.gov/asthma
http://www.dchealth.dc.gov/doh/cwp/view,a,1374,q,601366.asp