

Progress Review Webinar: Access to Health Services and Oral Health

June 13, 2017













Maximizing Access: Connecting Health Care and Oral Health Care

Don Wright, MD, MPH
Acting Assistant Secretary for Health
U.S. Department of Health and Human Services











Agenda and Presenters



Chair

Don Wright, MD, MPH, Acting Assistant Secretary for Health, HHS

Presentations

- Charles Rothwell, MBA, MS, Director, National Center for Health Statistics, CDC
- Arlene Bierman, MD, MS, Director, Center for Evidence and Practice Improvement, AHRQ
- Renée Joskow, DDS, MPH, Chief Dental Officer, HRSA
- Casey Hannan, MPH, Director (Acting), Division of Oral Health, CDC
- Martha Somerman, DDS, PhD, Director, National Institute of Dental and Craniofacial Research, NIH
- Christopher Halliday, DDS, MPH, Deputy Director, Division of Oral Health, IHS

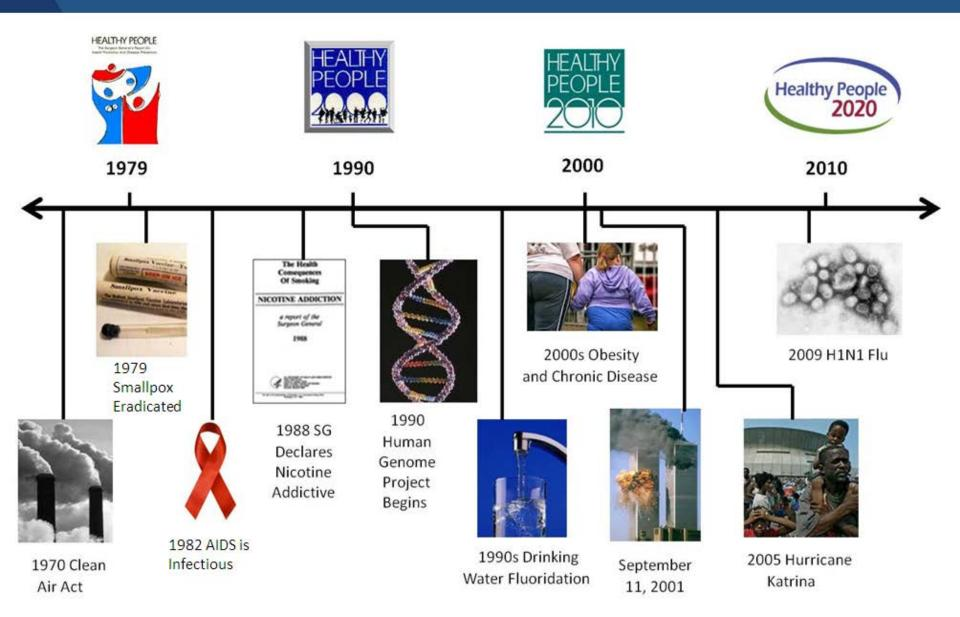
Community Highlight

 Greg Nycz, Director, Family Health Center of Marshfield, Marshfield, Wisconsin



Healthy People at the Forefront of Public Health





Evolution of Healthy People



	Target Year	1990 HEATHY PEOPLE Transmission and the second and	2000 HEALTHY PEOPLE	2010 HEALTHY PEOPLE 2010	2020 Healthy People 2020
	Overarching Goals	Decrease mortality: infants—adults Increase independence among older adults	Increase span of healthy life Reduce health disparities Achieve access to preventive services for all	Increase quality and years of healthy life Eliminate health disparities	 Attain high-quality, longer lives free of preventable disease Achieve health equity; eliminate disparities Create social and physical environments that promote good health Promote quality of life, healthy development, healthy behaviors across life stages
•	#Topic Areas	15	22	28	42
	# Objectives/ Measures	226	312	1,000	~1,200

Access to Health Services in the United States



- The National Academy of Medicine (formerly IOM) defines access to health services as the timely use of personal health services to achieve the best health outcomes.
- Access to health care impacts overall physical, social, oral, and mental health status and quality of life.
- Access to health services requires:
 - Gaining entry into the health care system
 - Accessing a health care location where needed services are provided
 - Finding a trusted health care provider with whom the patient can communicate

SOURCE: https://www.healthypeople.gov/2020/topics-objectives/topic/Access-to-Health-Services



Access to Health Services in the United States



- Barriers to access to health services include:
 - High cost of care
 - Inadequate or no insurance coverage
 - Lack of availability of services
 - Lack of culturally competent care
- Barriers to accessing health services lead to:
 - Unmet health needs
 - Delays in receiving appropriate care
 - Inability to get preventive services
 - Preventable hospitalizations
 - Financial burdens



Understanding Access to Health Services



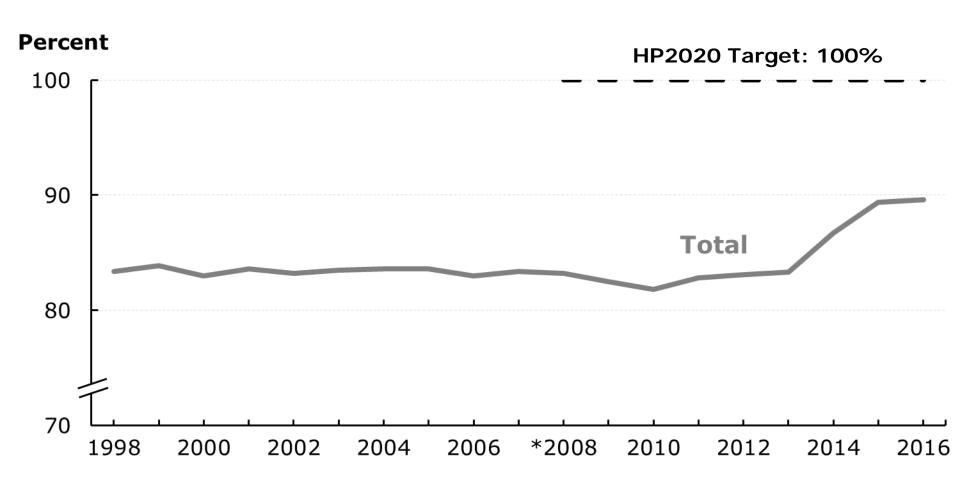
- Having a usual primary care provider is associated with:
 - Greater patient trust in the provider
 - Good patient-provider communication
 - Increased likelihood that patients will receive appropriate care
- People with a usual source of care have:
 - Better health outcomes
 - Fewer disparities
 - Lower total health care costs
 - For studies supporting the benefits of access to care, see:
 https://www.healthypeople.gov/2020/topics-objectives/topic/Access-to-Health-Services

SOURCE:



Medical Insurance Coverage, Persons <65 Years





NOTES: *2008 = HP2020 baseline. Data are for persons under age 65 years who report coverage by public and private health

insurance. 2016 data are preliminary.

SOURCE: National Health Interview Survey (NHIS), CDC/NCHS.

Obj. AHS-1.1 Increase desired

Oral Health



- Oral health is essential to overall health.
- Good oral health improves a person's ability to:
 - Speak
 - o Smile
 - Smell
 - Taste
 - Touch
 - Chew
 - Swallow
 - Make facial expressions



SOURCE: https://https://www.healthypeople.gov/2020/topics-objectives/topic/oral-health



Prevention Matters



- Good oral health self-care practices:
 - brushing with fluoride toothpaste
 - daily flossing
 - o professional treatment
- Health behaviors that can lead to poor oral health include:
 - Tobacco use
 - Excessive alcohol use
 - Poor diet




SOURCE: https://https://www.healthypeople.gov/2020/topics-objectives/topic/oral-health



Understanding Oral Health



- Oral diseases cause pain and disability for millions of Americans each year.
- Oral infections are associated with:
 - Diabetes
 - Heart disease
 - Stroke
 - Premature births
 - Low birth weights



- Dental caries (cavities) are preventable but are one of the most common chronic health problems of childhood in the United States.
- More than 90% of U.S. adults experienced dental caries, and 1 in 4 currently has untreated dental decay.

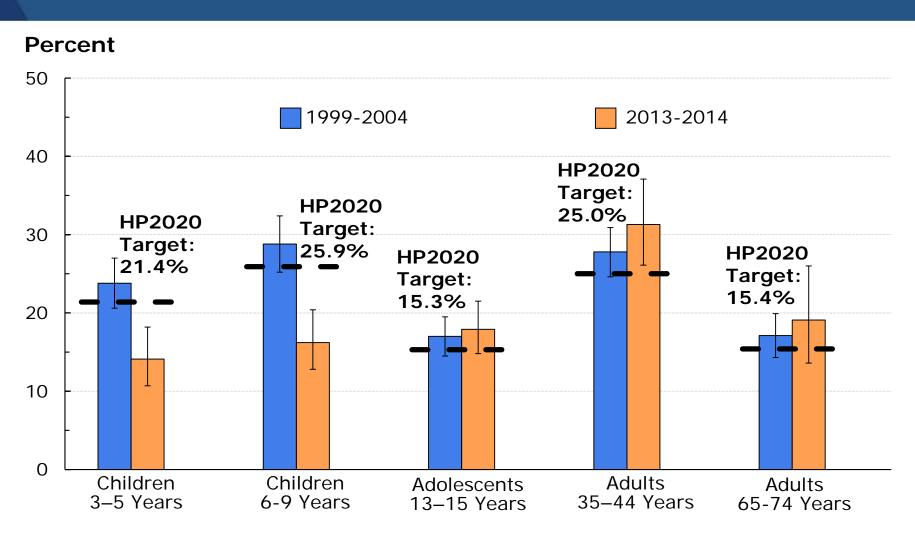
SOURCES: https://www.cdc.gov/chronicdisease/pdf/aag-oral-health.pdf





Untreated Dental Decay, by Age





NOTES: I = 95% confidence interval. Data are for children aged 3-5 with untreated dental decay in their primary teeth, children aged 6to 9 years with untreated dental decay in their primary or permanent teeth, and adolescents aged 13 to 15 years with untreated dental decay in their permanent teeth. Objs. OH-2.1-3.2

SOURCE: National Health and Nutrition Examination Survey (NHANES), CDC/NCHS.

13

Decrease desired



Healthy People 2020 Progress Review Maximizing Access: Connecting Primary Care and Oral Health

June 13, 2017



























Charles Rothwell, MBA, MS Director, National Center for Health Statistics Centers for Disease Control and Prevention













Presentation Overview



Tracking the Nation's Progress

Access to Health Services

Oral Health

Tracking the Nation's Progress



- 17 Measurable HP2020 Access to Health Services Objectives:
 - 4 Target met
 - 5 Improving
 - 7 Little or no detectable change
 - 1 Getting worse
- 33 Measurable HP2020 Oral Health Objectives:
 - 15 Target met
 - 3 Improving
 - 10 Little or no detectable change
 - 5 Baseline data only

NOTES: Measurable objectives are defined as having at least one data point currently available, or a baseline, and anticipate additional data points throughout the decade to track progress. The Access to Health Services Topic Area contains 2 developmental objectives.

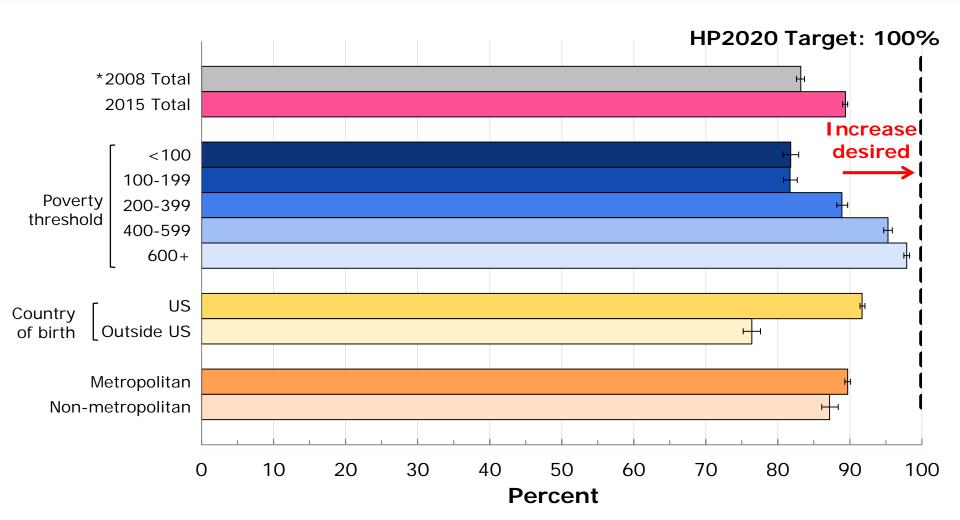
Presentation Overview



- Tracking the Nation's Progress
- Access to Health Services
 - Medical Insurance
 - Usual Source of Medical Care
 - Delay in Obtaining or Inability to Obtain Needed Dental Care
- Oral Health

Medical Insurance Coverage, Persons <65 Years, 2015



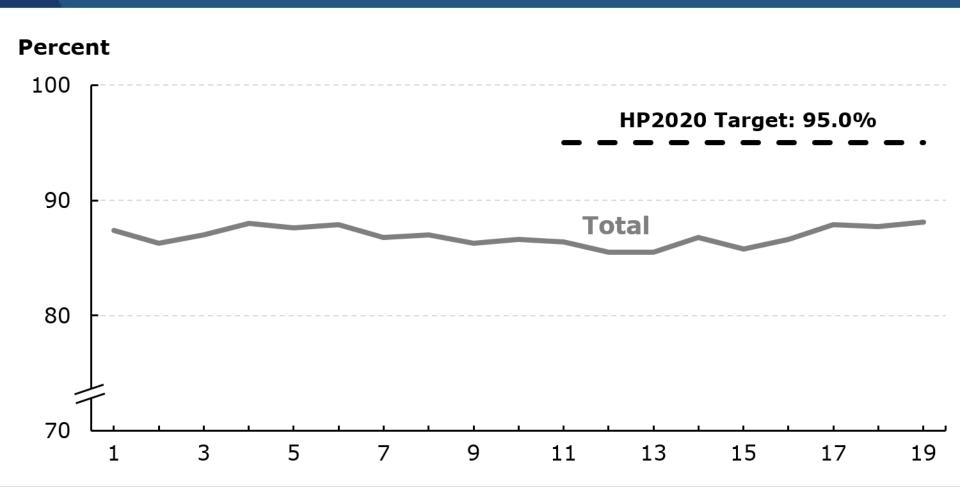


NOTES: — = 95% confidence interval. *2008 Total = HP2020 baseline. Data are for persons under age 65 years who report coverage by public and private health insurance.

SOURCE: National Health Interview Survey (NHIS), CDC/NCHS.

Usual Source of Medical Care





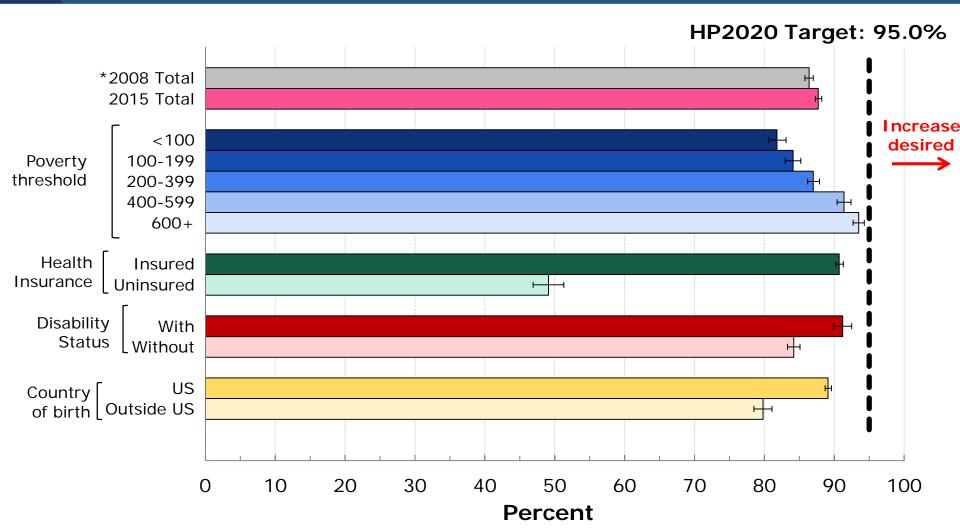
NOTES: *2008 = HP2020 baseline. Data are for persons of all ages who report having a specific source of primary care. 2016 data are preliminary.

SOURCE: National Health Interview Survey (NHIS), CDC/NCHS.

Obj. AHS-5.1 Increase desired

Usual Source of Medical Care, 2015





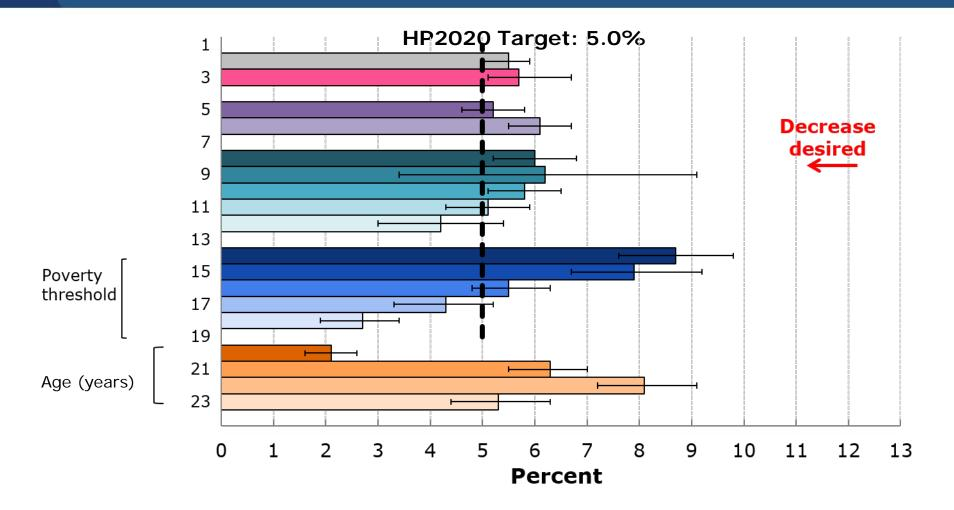
NOTES: —= 95% confidence interval. *2008 Total = HP2020 baseline. Data are for persons of all ages who report having a specific source of primary care. Health insurance data are for persons less than 65 years of age. Disability data are for persons 18 years of age and over.

SOURCE: National Health Interview Survey (NHIS), CDC/NCHS.

Obj. AHS-5.1

Delay in Obtaining or Inability to Obtain Needed Dental Care, 2014





NOTES:— = 95% confidence interval. *2007 Total = HP2020 baseline. Data are for persons of all ages who report not being able to obtain or having a delay in obtaining needed dental care in the past 12 months. American Indian includes Alaska Natives. Black and White exclude persons of Hispanic origin. Persons of Hispanic origin may be of any race. Respondents were asked to select one or more races. Data for the single race categories are for persons who reported only one racial group. Target does not apply to age groups.

SOURCE: Medical Expenditure Panel Survey (MEPS), AHRQ.

Obj. AHS-6.3

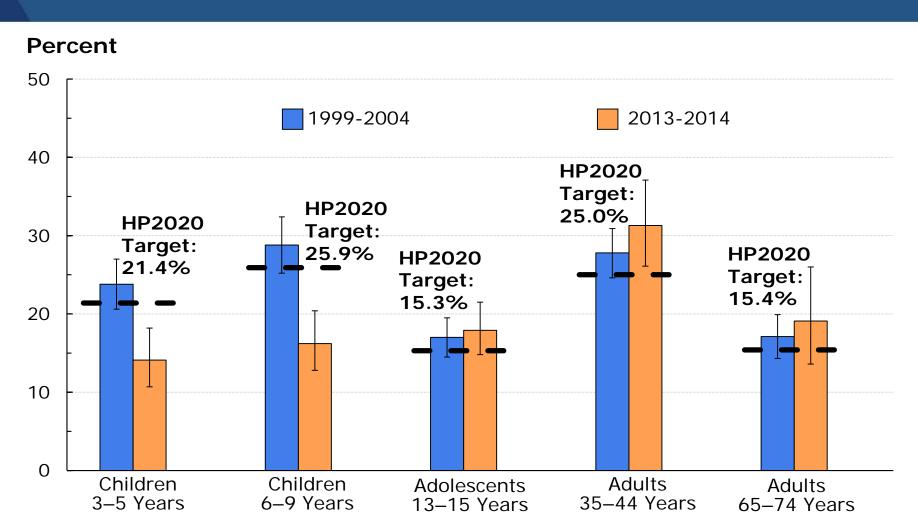
Presentation Overview



- Tracking the Nation's Progress
- Access to Health Services
- Oral Health
 - Untreated Dental Decay
 - Dental Visits in the Past Year
 - Low-Income Youth Receiving Preventive Dental Services
 - Federally Qualified Health Centers with an Oral Health Component

Untreated Dental Decay





NOTES: I = 95% confidence interval. Data are for children aged 3 to 5 with untreated dental decay in their primary teeth, children aged 6 to 9 years with untreated dental decay in their primary or permanent teeth, and adolescents aged 13 to 15 years with untreated dental decay in their permanent teeth.

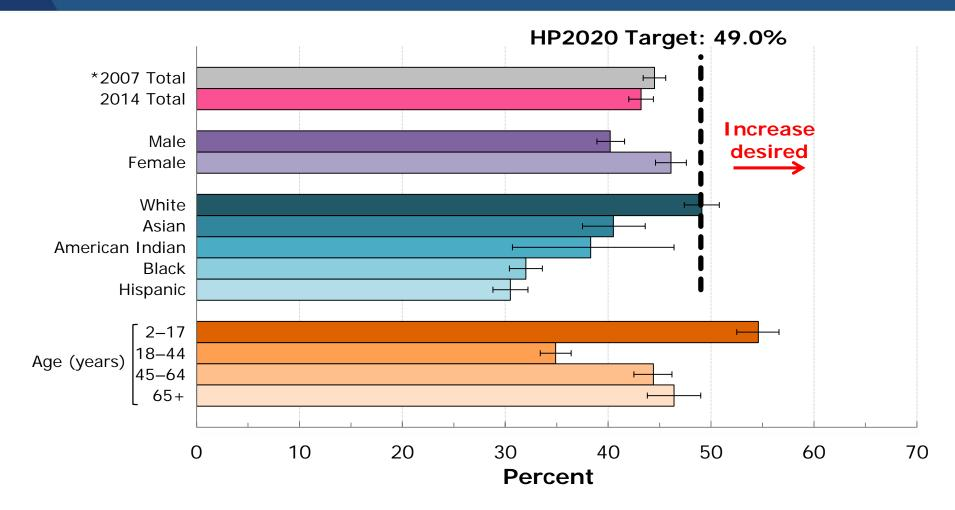
Objs. OH-2.1–3.2

SOURCE: National Health and Nutrition Examination Survey (NHANES), CDC/NCHS.

Decrease desired

Dental Visits in the Past Year, Persons 2+ Years, 2014





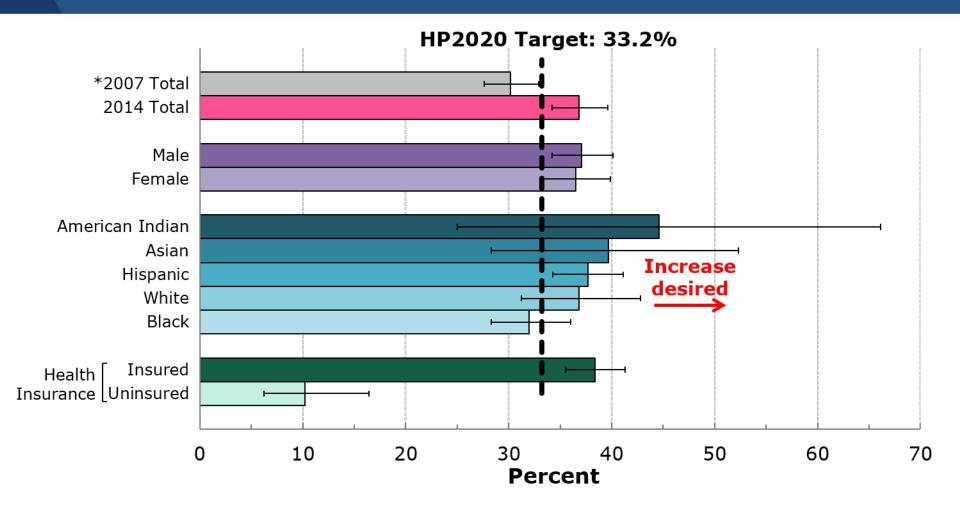
NOTES: - = 95% confidence interval. *2007 Total = HP2020 baseline. Data are for persons 2 years or older who report having had a dental visit in the past 12 months. Data (except those by age group) are age-adjusted to the 2000 standard population. Asian includes Pacific Islander. American Indian includes Alaska Natives. Black and White exclude persons of Hispanic origin. Persons of Hispanic origin. may be of any race. Respondents were asked to select one or more race. Data for the single race categories are for persons who reported only one racial group. Target does not apply to age groups. 25

SOURCE: Medical Expenditure Panel Survey (MEPS), AHRQ.

Obj. OH-7

Low-income Youth Receiving Preventive Dental Services in the Past Year, 2014





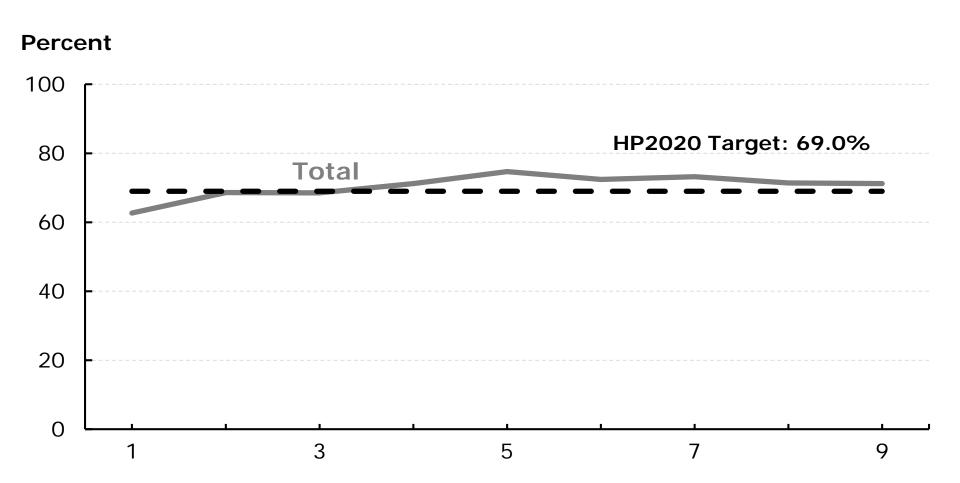
NOTES: — = 95% confidence interval. *2007 Total = HP2020 baseline. Data are for persons aged 2 to 18 years at or below 200 percent of the Federal poverty level who received a preventive dental visit during the last year. American Indian includes Alaska Natives. Asian includes Pacific Islander. Black and White exclude persons of Hispanic origin. Persons of Hispanic origin may be of any race. Respondents were asked to select one or more races. Data for the single race categories are for persons who reported only one racial group.

SOURCE: Medical Expenditure Panel Survey (MEPS), AHRQ.

Obi. OH-8

Federally Qualified Health Centers (FQHCs) with an Oral Health Component





NOTES: *2007 = HP2020 baseline (revised). Data are for Federally Qualified Health Centers (FQHCs) with an oral health component defined by HRSA as a Health Center that has at least 0.5 full time equivalent (FTE) Dentists and/or sees 500 patients or more per year. SOURCE: Uniform Data System (UDS), HRSA/BPHC.

Obj. OH-10.1 Increase desired

Key Takeaways – Access to Health Services



- So far in the decade, 9 out of 17 Healthy People 2020 Access to Health Services objectives have reached the targets or are improving.
- The proportion of persons with medical insurance coverage is increasing, moving towards its HP2020 targets.
- The proportion of persons with a usual source of medical care is also improving.
- The proportion of persons who report delay in obtaining or inability to obtain needed dental care in the past 12 months demonstrated little or no detectable change.

Key Takeaways - Oral Health



- Overall, 18 out of 33 Healthy People Oral Health objectives have met their targets or are improving.
- A smaller proportion of children are suffering from untreated dental decay, however adolescents and adults are still not receiving the care they need.
- In general, dental visits in the past year have not changed much for the total population but disparities persist.
- Preventive dental services among low-income youth improved for much of the population with a few groups showing disparities.
- Federally Qualified Health Centers with an oral health component are increasing and a growing number of Americans are now receiving care there.



Maximizing Access: Connecting Health Care and Oral Health Care

Arlene Bierman, MD, MS
Director, Center for Evidence and Practice Improvement
Agency for Healthcare Research and Quality













AHRQ's Role in Addressing Access to Health Services Objectives





AHRQ's Mission





www.ahrq.gov

The Agency for Healthcare Research and Quality's (AHRQ) mission is to produce evidence to make health care <u>safer</u>, higher <u>quality</u>, more <u>accessible</u>, <u>equitable</u>, and <u>affordable</u>;

And, to work within the U.S. Department of Health and Human Services and with other partners to make sure that the evidence is understood and used.





What We Do



- AHRQ invests in <u>research and evidence</u> to make health care safer and improve quality.
- AHRQ creates materials to <u>teach and train</u> health care systems and professionals to help them improve care for their patients.
- AHRQ generates <u>measures and data</u> used to track and improve performance and evaluate progress of the U.S. Health system.





Understanding Utilization of Health Services



- AHRQ provides a range of data resources on topics such as:
 - Use of health care
 - Costs of care

- Trends in hospital care
- Health insurance coverage
- Out-of-pocket spending
- Patient satisfaction

- Medical Expenditure Panel Survey (MEPS)
 - National source for comprehensive annual data on how Americans use and pay for medical care
 - Provides annual estimates of health care utilization, expenditures, sources of payment and insurance coverage



AHS-1 Increase the proportion of persons with health insurance



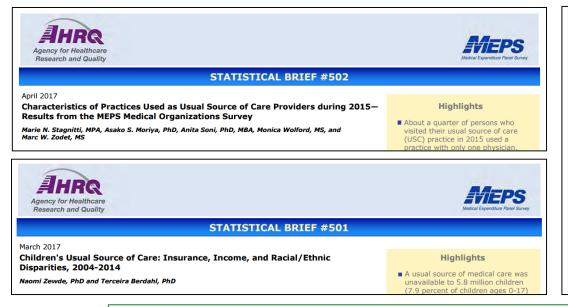


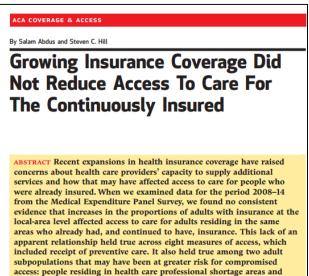


Understanding Utilization of Health Services



- AHRQ has produced a number of statistical briefs on access to health services based on MEPS data
- Researchers can combine MEPS data with other data sources to increase impact





Medicaid beneficiaries.

AHS-5 Increase the proportion of persons who have a specific source of ongoing care

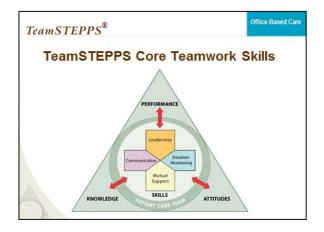





Increasing Capacity to Deliver Health Care Services



 AHRQ has developed tools and resources to improve the capacity of health care settings to expand access to services



TeamSTEPPS for Office-Based Care



Academy for Integrating Behavioral Health and Primary Care

AHS-6 Reduce the proportion of persons who are unable to obtain or delay in obtaining necessary medical care, dental care, or prescription medicines








Improving Patient-centered Care and Clinician Communication




 AHRQ has developed tools and resources to increase the ability of health care professional to engage in patient-centered care

and improved communication



Shared Decision Making



Health Literacy






Identifying Health Disparities of Access



- AHRQ annually produces the National Healthcare Quality and Disparities Report (QDR)
- The most recent National
 Healthcare Quality and Disparities
 Report and National Quality
 Strategy Update is a joint effort
 addressing the progress made
 against the National Quality
 Strategy
- The Chartbook on Access to Health Care is one of a family of documents and tools that support the QDR
- It summarizes disparities across measures of access from the QDR



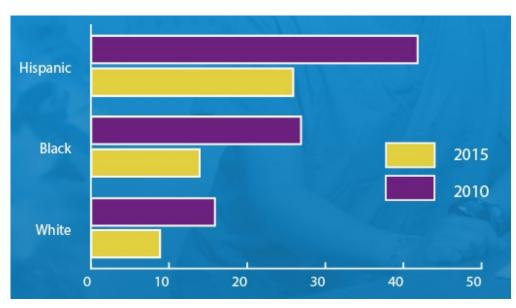




Understanding Health Disparities



- Example of findings in the 2016 QDR:
- The percentage of Americans under age 65 who lack health insurance dropped from 18% in 2010 to 10% in 2015.
- Uninsurance rates declined among poor people, young adults and across all races.
- Data from National Health Interview Survey



Percentage of People Ages 18-64 Years Without Insurance

AHS-1.1 Increase the proportion of persons with medical insurance







Key Takeaways and Challenges



- AHRQ has a number of datasets that can be used to help identify what works, for whom, where and at what cost with regard to improving access to health services.
- AHRQ has created a wide variety of evidence-based toolkits, curricula and other resources to increase the capacity of primary care and other health care setting to deliver high quality, accessible care.
- Health care professionals can look to AHRQ to improve their ability to delivery patient- and family-centered care.
- While health disparities persist in accessing health services,
 AHRQ is committed to researching and implementing solutions.





Discovering What Works in Health Care











Program Resources



- MEPS Home meps.ahrq.gov/mepsweb/
- MEPS Statistical Briefs Topics meps.ahrq.gov/mepsweb/data_stats/MEPS_topics.jsp
- TeamSTEPPS www.ahrq.gov/teamstepps/officebasedcare/index.html
- Academy for Integrating Behavioral Health and Primary Care integrationacademy.ahrq.gov/
- SHARE Approach Toolkit www.ahrq.gov/professionals/education/curriculumtools/shareddecisionmaking/index.html
- Health Literacy Universal Precautions Toolkit www.ahrq.gov/professionals/quality-patient-safety/quality-resources/tools/literacytoolkit/index.html
- 2015 National Healthcare Quality and Disparities Report and 5th Anniversary Update on the National Quality Strategy www.ahrq.gov/research/findings/nhqrdr/nhqdr15/index.html
- Chartbook on Access to Health Care www.ahrq.gov/research/findings/nhqrdr/chartbooks/access/index.html
- Data infographics www.ahrq.gov/research/data/data-infographics/index.html







Improving Access: the Role of the Health Resources and Services Administration in Primary Care and Oral Health

Renée W. Joskow, DDS, MPH
Chief Dental Officer

<u>Health Resources and Services Administration</u>





Health Resources and Services Administration (HRSA)



➤ Supports more than 90 programs that provide health care to people who are geographically isolated, economically or medically vulnerable through grants and cooperative agreements to more than 3,000 awardees, including community and faith-based organizations, colleges and universities, hospitals, state, local, and tribal governments, and private entities.



Health Resources and Services Administration (HRSA)



Every year, HRSA programs serve tens of millions of people, including people living with HIV/AIDS, pregnant women, mothers and their families, and those otherwise unable to access quality health care.



HRSA's Vision and Mission



Vision statement:

Healthy Communities, Healthy People

Mission statement:

Improve health and achieve health equity through access to quality services, a skilled health workforce and innovative programs









Agency Goals





Improve
Access to
Quality
Health Care
and Services



Strengthen the Health Workforce



Build Healthy Communities



Improve Health Equity



Strengthen
HRSA
Program
Management
& Operations







Access and Oral Health Program Highlights



- >HRSA Health Center Program
- ➤ Ryan White HIV/AIDS Program
- ➤ Maternal and Child Health
- > Federal Office of Rural Health Policy









HRSA's Health Center Program



Increases access to quality primary health care services, including oral health, for medically underserved populations.



NEARLY 1,400 HRSAsupported health centers operate MORE THAN 10,400 service sites nationwide







Access to High Quality, Primary Health Care





24,295,946 **PATIENTS SERVED**



1,191,772 **HOMFLESS**



188,852 **HEALTH CENTER EMPLOYEES**



910,172 AGRICULTURAL WORKERS







649,132 SCHOOL-BASED



1,510,842 **PUBLIC HOUSING**





305,520 VETERANS

Source: Uniform Data System, 2015. National Data: U.S. Census Population Estimates Bureau, 2015



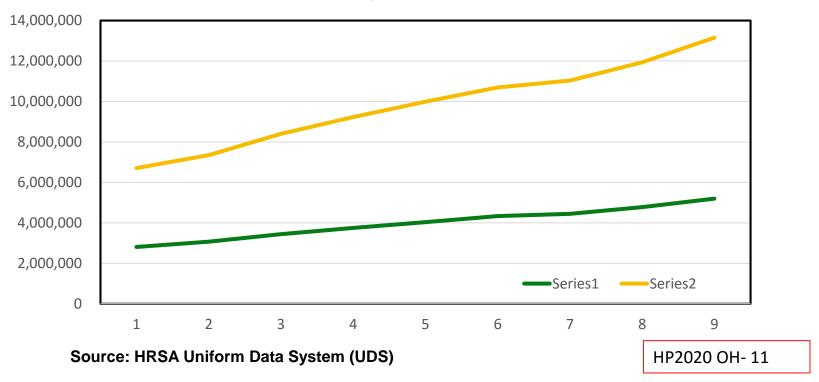




Health Center Program and Oral Health



HRSA Health Center Program Data from 2007-2015



➤ More than 13 million dental visits were provided in 2015, an increase of more than 1.2 million visits from the prior year.





Ryan White HIV/AIDS Program



➤ Provides care and services, including dental programs, to address the unique health issues faced by people living with HIV/AIDS (PLWH).

OVER HALF of people living with diagnosed HIV in the U.S.- MORE THAN 500,000 PEOPLE – receive care through the Ryan White HIV/AIDS Program





Ryan White HIV/AIDS Program



➤83% of Ryan White HIV/AIDS Program clients are virally suppressed, up from 70% in 2010, and exceeding the national average* of 55%.

*Viral suppression among people >=13 years old diagnosed with HIV in 34 states and DC









Ryan White HIV/AIDS Program and Oral Health



- ➤Oral health care is especially critical for PLWH, since dental professionals can play a role in early diagnosis of HIV infection.
- ➤In FY16, HRSA programs included
 - \$9 million for the **Dental Reimbursement Program**, which defrays costs for educational institutions that provide oral health care to PLWH
 - \$3.2 million for the Community-Based Dental Partnership Program that provides hands-on learning opportunities for future oral health professionals to learn about PLWH





Maternal and Child Health



- ➤ HRSA's Maternal and Child Health (MCH) Bureau programs serve more than 50 million women, children and families each year, including half of all pregnant women and one-third of all infants and children in the United States.
 - Block Grants to States Title V Maternal and Child Health Block Grant Program is the nation's oldest federalstate partnership. It aims to improve the health and wellbeing of women (particularly mothers) and children.
 - Maternal, Infant, and Early Childhood Home Visiting Program - Supports at-risk parents and families in all 50 States, DC, and 5 territories









Maternal and Child Health Programs and Oral Health





Builds and strengthens the capacity of state and community health care programs to implement systems of care that increase access and utilization of quality preventive oral health care and restorative services to MCH populations most at risk for oral disease.

- ► MCH National Performance Measures
- **▶Bright Futures**
- Perinatal and Infant Oral Health Quality Improvement





Federal Office of Rural Health Policy



Provides policy support to the Office of Secretary and supports a number of rural health programs, including rural health networks, black lung clinics, telehealth, and veterans rural health access programs

- ➤ Telehealth Network Grant Program- Since 2005, supported 3,100 new or expanded telehealth sites; nearly a 10% increase from 2015 to 2016.
- ➤ Rural Community Health Gateway- The home for information about evidence-based models of rural health interventions, as well as innovative approaches- https://www.ruralhealthinfo.org/





Federal Office of Rural Health Policy and Oral Health



- ➤ Rural Health Care Services

 Outreach Program invests in rural communities to focus on outreach and education.
- The Rural Health Network

 Development Program funds

 programs that utilize a network

 approach to provide innovative

 solutions to healthcare needs.



➤ Rural Health Information Hub Oral Health toolkit

https://www.ruralhealthinfo.org/community-health/oral-health







Key Points/Takeaways



➤ Disparities in access to primary medical care and oral health care persist.

HRSA continues to:

- Support an increase in health care access points to expand the availability of services to underserved, disadvantaged, geographically isolated, and medically vulnerable populations.
- Support the integration and coordination of public health with primary care, including behavioral and oral health services, to improve individual outcomes and overall population health.





HRSA Access Resources



- ➤ HRSA Data Warehouse

 https://datawarehouse.hrsa.gov/topics/topics.aspx
- ➤ Health Center Program Fact Sheet

 https://www.bphc.hrsa.gov/about/healthcenterfactsheet.
 pdf
- ➤ Find Health Centers

 https://findahealthcenter.hrsa.gov/
- Find HIV Care and Treatment https://findHIVcare.hrsa.gov/





HRSA Oral Health & Fact Sheet



ORAL HEALTH



Across the Agency

Every year, Health Resources and Services Administration (HRSA) programs serve tens of millions of people, providing health care to people who are geographically isolated, and economically or medically vulnerable. HRSA programs are also ensuring that quality dental care is available for those who need it most. This is especially true for people living with HIV/AIDS (PLWH); mothers, children and youth, including those with special health care needs; and those who receive care through the Health Center Program. Examples include:

- The Ryan White HIVAIDS Program which provides related care and services to more than 500,000 people every year, including dental programs to address the unique health issues faced by PLWH. Oral health care is especially critical for HIV patients, since dental professionals can play a role in early diagnosis of HIV infection. In FY16, HRSA programs included around \$9 million for the Dental Reimbursement Program that defrays costs for educational institutions that provide oral health care to PLWH, and \$3.2 million for the Community-Based Dental Partnership Program that provides hands-on learning opportunities for future oral health professionals to learn about PLWH;
- The Title V Maternal and Child Health Services Block Grant to States improves the health and well-being of the nation's mothers, infants, children and youth, including children and youth with special health care needs, and their families. Oral health is one of 15 Title V national performance priority areas that states can track to demonstrate improvement in the percent of women who had a dental visit during pregnancy and the percent of children who had a preventive dental visit in the last year.⁴⁸
- HRSA's National Health Service Corps (NHSC) program offers loan repayments and scholarships for health care professionals, including dentists and dental hygienists that practice in Health Professional Shortage Areas. In FY16, 52 dental student scholarships were awarded and 795 dentists and registered dental hygienists received loan repayment.*
- HRSA's State Oral Health Workforce Improvement Program provides grants to states to help develop and implement innovative programs to address the dental workforce needs of designated Dental Health Professional Shortage Areas. In academic year 2015-2016, 10 State grantees hired two new dental officers, 3 new dentists or hygienists, one epidemiologist and 2 administrative staff members in state dental offices."
- HRSA provides scholarships and loans for disadvantaged students to promote diversity among health professions students and practitioners to assure that qualified students are not denied a health professions career due to lack of financial resources. More than \$2 million in scholarships for disadvantaged students was dispersed to dental and dental hygiene students in FY15.¹
- Working across the agency, HRSA developed an essential set of <u>oral health core</u> <u>clinical competencies</u> for non-dental providers in efforts to improve access for early detection and preventive interventions leading to improved health.
- HRSA created the Perinatal and Infant Oral Health Quality Improvement initiative to target pregnant women and infants at high risk for dental diseases through communitybased approaches for integrating oral health care into statewide health care systems.

KEY FACTS

- Around 51 million people live in designated dental health professional shortage areas.¹
- 420 HRSA health center grantees expanded oral health services in FY16.¹
- HRSA's Community-Based Dental Partnership Program provided direct dental services to more than 5,000 people living with HIV /AIDS in 2015.
- More than 1,500 National Health Service Corps dentists and registered dental hygienists work in health professional shortage areas.^N
- HRSA Oral Health Training (OHT) programs trained more than 3,800 oral health students and nearly 400 primary care dental residents in academic year 2015-2016.*
- Sixty percent of OHT program-supported students, residents, and fellows received clinical training in medically underserved communities in academic year 2015-2016.*
- HRSA has expanded the Students to Service Loan Repayment Program to dental students pursuing a DDS or DMD degree.

www.hrsa.gov/oralhealth







Additional Oral Health Publications & Websites



▶ Integration of Oral Health and Primary Care Practice Report

http://www.hrsa.gov/publichealth/clinical/oralhealth/primary care/integrationoforalhealth.pdf

➤ Rural Health Information Hub Oral Health toolkit https://www.ruralhealthinfo.org/community-health/oral-health

Considerations for Oral Health Integration in Primary Care Practice for Children

https://www.hrsa.gov/publichealth/clinical/oralhealth/primarycare/oralhealthprimarycare.pdf

> Bright Futures in Practice: Oral Health—Pocket Guide (3rd ed.)

http://www.mchoralhealth.org/pocket.html

Oral Health Care During Pregnancy: A National Consensus Statement

http://www.mchoralhealth.org/PDFs/OralHealthPregnancy Consensus.pdf





Thank you

















Centers for Disease Control and Prevention

Casey Hannan, MPH
Director (Acting), Division of Oral Health
National Center for Chronic Disease Prevention
and Health Promotion













Our Mission





To prevent and control oral diseases and conditions by building the knowledge, tools, and networks that promote healthy behaviors and effective public health practices and programs.





Strategic Priorities



Division of Oral Health Strategic Priorities

Vision: A nation where all people enjoy good oral health that contributes to leading healthy, satisfying lives.

Mission: To prevent and control oral diseases and conditions by building the knowledge, tools, and networks that promote healthy behaviors and effective public health practices and programs.

Objective 1

Promote Evidence-Based Interventions to Address Disparities in Dental Caries



unde

Fund state implementation of evidence-based interventions to address disparities in dental caries.

Fund state infrastructure and state surveillance systems, which support evidence-based interventions that address disparities in dental caries.



Surveillance, Evaluation and Research Leader

Monitor dental caries disparities and their key drivers.

Research health outcomes and/or cost-effectiveness of interventions that address disparities in dental caries.

Objective 2

Guide Dental Public Health to be Part of the Health System Transformation



Translator, Disseminator

Develop model of dental public health's role in health system transformation to guide dental health and general health communities.

Communicate the value of dental and medical integration to partners and decision makers.



Funde

Fund states to integrate dental health with general health in the state-level public health and policy systems.

Co-fund and collaborate on integration efforts with others in CDC and with federal partners.

Objective 3

prove Our Organizational Capacity

To demonstrate our commitment to a collaborative, highly functioning organization, we have adopted the CDC core values.

Hot Topics

Hot Topics allow the Division to support the innovative spirit of its staff while continuing to make progress on its foremost strategic priorities.

Core Functions

Core Functions are the activities that are integral to delivering the Division's mission, beyond those in the strategic objectives.



Accountability



Respect



Integrity



U.S. Department of Health and Human Services Centers for Disease Control and Prevention

For more information, visit the Division of Oral Health website at:



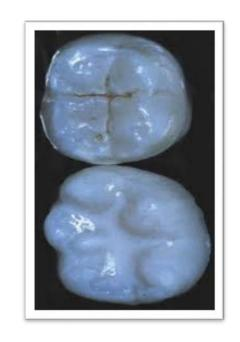




Division of Oral Health Strategic Objective 1



Promote
Evidence-Based
Interventions to
Address
Disparities in
Dental Caries



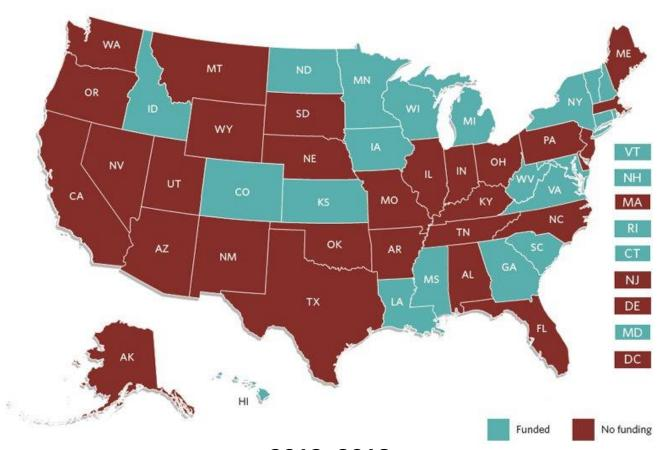


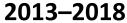






State Oral Disease Prevention Program in 21 States









Healthy People 2020

School-based Dental Sealant Programs



- □ State Activities: Provide sealants by dental professionals in schools with mobile equipment
 - Target schools where >50% of children are eligible for free or reduced lunch programs
 - Provide access to care for children without access to traditional dental offices

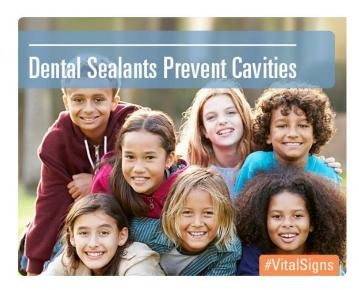






School-based Dental Sealant Programs









- ☐ Sealants are under-utilized
- ☐ Placing sealants in schools target children who may not be accessing dental services
- ☐ School-based sealant programs are cost-saving to states when located in schools that serve a high percentage of low-income families

Community Preventive Services Task Force. Preventing dental caries: school-based dental sealant delivery programs (abbreviated). Available at www.thecommunityguide.org/oral/schoolsealants.html





Community Water Fluoridation

Healthy People 2020

State Activities:

- Measure progress toward Healthy People objective (HP 2020 target-79.6%)
- Establish a CWF quality control program
 - Daily testing
 - Training of operators
 - Inspection
- Participate in a proficiency testing program
- Education and promotion of CWF





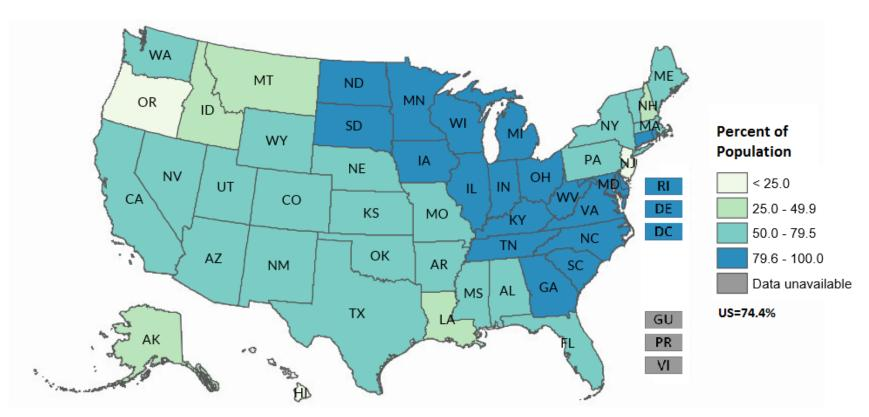




Fluoridation Status, 2014



Percent of people on community water systems receiving optimally fluoridated water (OH-13)



Healthy People 2020 Objective OH-13 Target = 79.6%





US Public Health Service Recommendation



REPORTS AND RECOMMENDATIONS

U.S. Public Health Service Recommendation for Fluoride Concentration in Drinking Water for the Prevention of Dental Caries

- DOH led the process to implement revised recommendations for community water systems that add fluoride to their water
- □ PHS recommends a fluoride concentration of 0.7 milligrams/Liter (mg/L) to maintain caries prevention benefits and reduce the risk of dental fluorosis.
- □ Released April 27, 2015





Monitor Dental Caries and their Key Drivers



Oral health data systems monitor the prevalence of oral diseases and the factors influencing oral health.













Division of Oral Health Strategic Objective 2



Guide Dental Public Health to be Part of the Health System Transformation















Chronic Disease/Oral Health Integration

DOH works to integrate dental public health into a national dialogue focused on broad health system transformation.

- □ Models of Collaboration for State Chronic Disease and Oral Health Programs, 2016–2017
 - Funding supports state health departments to develop chronic disease prevention projects integrating activities from chronic disease and oral health programs
 - Awarded to Alaska, Colorado, Georgia, Maryland, Minnesota, and New York

Objective 2: Guide dental public health to be part of the health system transformation





Partnerships



Key Federal Partners

- Centers for Medicare and Medicaid Services
- Environmental Protection Agency
- Health Resources and Services Administration
- National Institutes of Health
- Indian Health Service

Key Nonfederal Partners

- American Association of Public Health Dentistry
- American Dental Association
- Association of State and Territorial Dental Directors
- Children's Dental Health Project
- Organization for Safety, Asepsis and Prevention





CDC Division of Oral Health





CDC Division of Oral Health

Find out more at

https://www.cdc.gov/oralhealth/index.html







NIDCR: Guiding Advances in Oral Health Research and Innovation

Martha Somerman, DDS, PhD
Director, National Institute of Dental and Craniofacial Research, NIH
U.S. Department of Health and Human Services













Alignment of NIDCR Priorities with HP 2020 Objectives



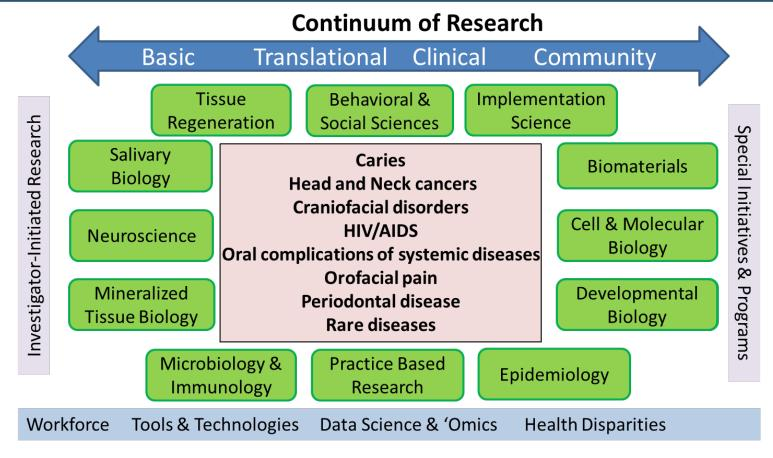
- Research to reduce caries (OH-1, OH-2, OH-3, OH-4)
- Research to treat periodontal disease and inflammation (OH-4, OH-5)
- Research on early detection and treatment of oral and pharyngeal cancers (OH-6)
- Research on disease prevention strategies (OH-7, OH-8, OH-14)
- Research to reduce health disparities and to test social and behavioral interventions (OH-8, OH-12)
- Research on best methods for dissemination and implementation of evidence-based practices (all objectives)
- Research on genetic and environmental causes of craniofacial anomalies (OH-15, OH-16)
- Training in dental public health (OH-17).





NIDCR Portfolio





>750 grants

>350 training and career development

~200 institutions/small businesses- 43 states ~6500 oral health researchers, 190,000 dentists

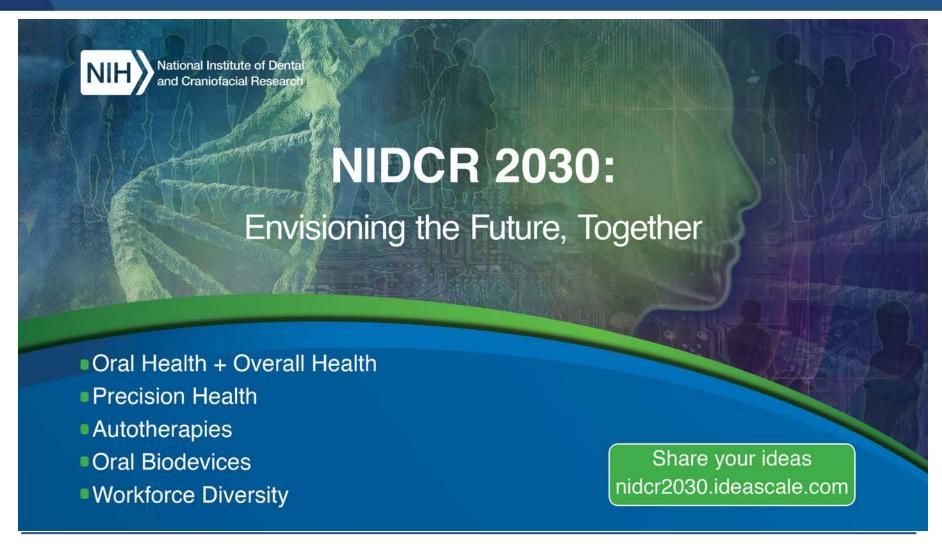






Engaging the Community, Envisioning the Future









Oral Health + Overall Health





Oral health will be fully integrated into the study of overall health through a deeper understanding of the mechanisms that cause disease or support health

Integration will:

- Enhance interactions and communications among practitioners, researchers, and patients
- Advance our understanding of factors that cause disease or support health





Periodontal Disease Bacteria Linked to Rheumatoid Arthritis



Medical News & Perspectives

To Prevent Rheumatoid Arthritis, Look Past the Joints to the Gums

Jennifer Abbasi



Researchers identified a bacteria typically associated with periodontal disease in >50% of individuals with RA

Konig et al. Sci Transl Med. 8, 2016

JAMA, March 2017







Precision Health



Precision prevention, treatment and public health interventions will be available to all people

Including strategies to:

- Promote health and prevent and treat disease based on individual's genetics, environment, behavior, etc.
- Overcome health disparities
- Develop public health interventions







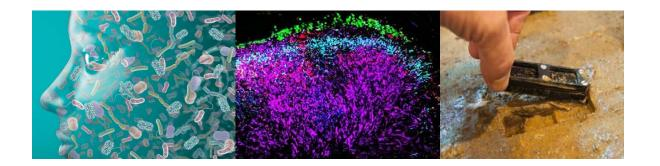


Oral Microbiome and Precision Prevention



Developing Probiotics for Caries Prevention

- ➤ A newly identified strain of Streptococcus, A12, can help counteract the effects of caries-causing *S. mutans*
 - A12 neutralizes acidic conditions and hinders S. mutans survival
 - Opportunity for probiotic development prevention
 - Opportunity for precision health- caries risk assessment and identify people who could most benefit from A12







Oral Health Disparities Research



A consortium for childhood oral health disparities research

Test health promotion and disease prevention strategies



Community-based investigation and participation



Multidisciplinary team approach



Examples of Health Disparities research efforts:

- > Storytelling techniques in American Indian/Alaska Native communities to improve oral health knowledge and behaviors in women and their infants
- Leveraging text messaging and social networks to promote oral health behaviors in underserved populations
- Understanding the effects of aging on health (trans-NIH)





Improving Dental Visits for Children with Autism Spectrum Disorders



Adapting the dental environment to improve experience for children with ASD

- Autism Spectrum Disorders (ASD) cause sensory processing difficulties
- ➤ ASD children are at higher risk of oral diseases, including caries
- Sensory Adapted Dental Environment (SADE) to improve dental office visits



Cermak S et al. (2015) J Autism Dev Disord

Lower anxiety and sensory discomfort reported with SADE





Practice-Based Research



National Dental Practice-Based Research Network

Engaging practitioners to generate the evidence base to improve precision health care



- 52,500 participants enrolled and over 55 studies in National coordinating center & 6 regional centers
- Over 6,800 practitioner members, all 50 states
- Over progress or completed

https://www.nationaldentalpbrn.org/

Studies include: Management of painful temporomandibular disorders, HPV screening for oral cancer risk, and opioid prescribing practices of dentists





Recent Research Initiatives & On the Horizon



- Research to better understand gene-environment interactions in orofacial clefting
- Clinical studies on craniofacial anomaly and scar repair strategies (fibromodulin)



- > Initiative on dissemination and implementation research
- > Initiative to identify novel tumor antigens for oral cancer treatment
- ➤ Research on tailoring dental treatment for individuals with systemic diseases that compromise oral health
- Research to address emerging public health concerns (zika virus, opioids, HPV oral cancer, e-cigarettes, etc.)
- > Collaborations on effects of aging on health and disease
- > Development of tools & technologies to monitor health and detect and treat dental, oral and craniofacial diseases and disorders
- ➤ Training program at NIDCR in Dental Public Health and Bioinformatics (with NLM)





Resources



Connect with Us



Twitter

Follow @NIDCR to keep up with the latest #dental and #craniofacial research.



NIDCR Updates

Subscribe to receive our quarterly e-newsletter and emails about events, proposed research initiatives, and more.



LinkedIn

Follow NIDCR on LinkedIn for career advice, training and job opportunities, and research developments.



Science News

Subscribe for emails about the latest NIDCR-supported science advances and the researchers who make them possible.



YouTube

Subscribe to the NIDCR playlist to view science and oral health videos.



Grants & Funding

Subscribe to receive weekly emails on funding opportunities and grant policy updates.

Go to www.nidcr.nih.gov to connect









Indian Health Service

Christopher G. Halliday, DDS, MPH
Deputy Director
Division of Oral Health













Indian Health Service



Mission

To raise the physical, mental, social and spiritual Health of American Indians and Alaska Natives to the highest level

Agency Priorities

- People
- Resources
- Partnerships
- Quality





The Indian Health Care System



Population Served

- Members of 567 Federally recognized Tribes
- More than 2.2 million American Indians and Alaska Natives

IHS Services are administered through a system of 12 Area Offices and 170 IHS and tribally managed service units

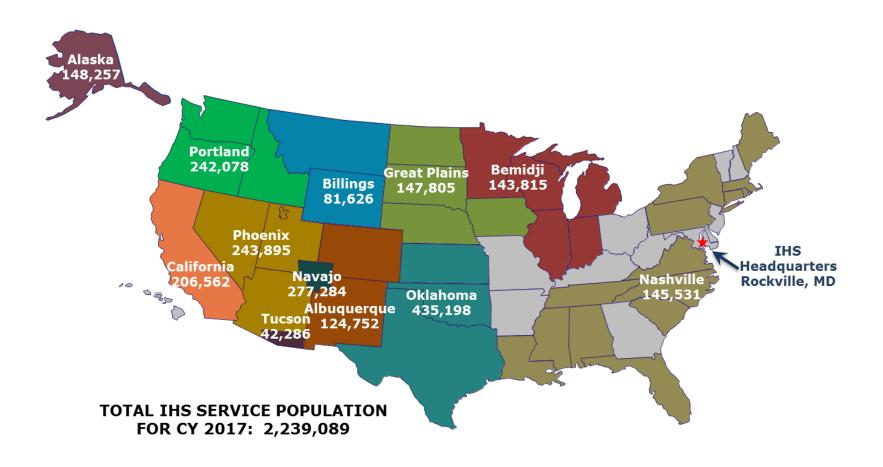
- 404 total dental clinics
- 76 IHS Direct
- 319 Tribal
- 9 Urban





Service Population By Area





IHS Service Population Map





Oral Health Initiatives and Programs



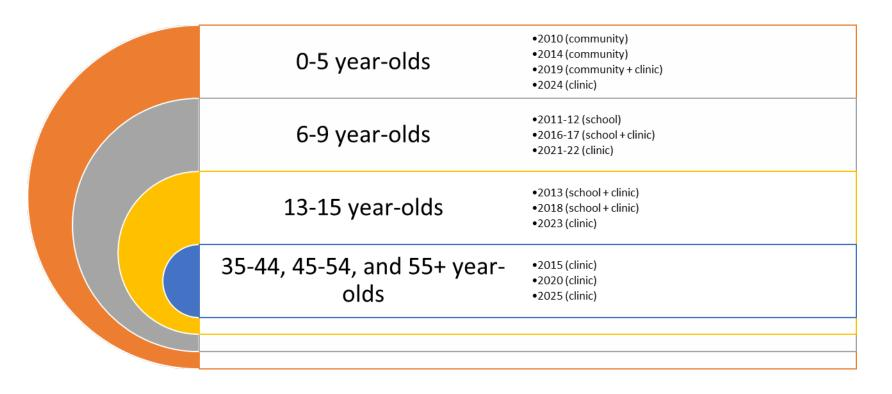
- Oral Health Surveillance
- Early Childhood Caries Collaborative
- Periodontal Treatment Initiative
- Oral Health Promotion/Disease Prevention Funding Initiative
- Dental Clinical and Preventive Support Centers
- Alternative Dental Workforce Models
- Dental Workforce Efficiency Initiative





Oral Health Surveillance





Surveillance Groups





Early Childhood Caries Collaborative



Results:

- 0-5 year old Access to Care
- 0-5 year old Sealants
- 0-5 year old Topical Fluoride
- 0-5 year old ITR

7.9% increase

65.0% increase

68.2% increase

161.0% increase



Early Childhood Caries Collaborative



Results:

- 1-2 year old caries experience
- 1-2 year old untreated decay
- 1-5 year old caries experience in "fully implemented sites"
- 1-5 year old untreated decay in "fully implemented sites"

6.3% decrease

4.3% decrease

16.8% decrease

26.8% decrease





Periodontal Treatment Initiative



- Resulted in the development and release of new National standards for screening and treatment of periodontal (gum) disease
- Expanded Functions Dental Assistants (EFDAs): 22 courses in the last two years, 153 dental assistants trained
- Have developed a new treatment protocol for non-diabetic patients
- Have developed a new Community Periodontal Index screening guide
- Have evaluated the effectiveness of periodontal EFDAs



Oral Health Promotion/Disease Prevention Funding Initiative



- The Division of Oral Health has funded prevention projects in the Indian Health Service since the year 2000
- Annual Awards, averaging 15 from 2010 to 2017
- 16 projects funded in fiscal year 2017
- Each funded program from 2014 to 2017 provided evaluation reports that were disseminated to national audience
- Each of the funded initiatives demonstrated "out of the box" innovative thought that has led to national replication of their best practices



Dental Clinical and Preventive Support Centers



- Purpose: To bolster infrastructure
- Have been funded since 2004
- Five year program awards and grants
- 8 Dental Clinical and Preventive Support Centers serving ten of twelve IHS Areas
- Alaska, Albuquerque, Billings, California, Nashville, Oklahoma City, Navajo, Phoenix, Tucson and Portland areas are currently served by a Dental Clinical and Preventive Support Center



Alternative Dental Workforce Model Project



- Collaboration with Johns Hopkins University School of Public Health
- Purpose: to evaluate impact of different alternative dental workforce models on productivity (visits, RVUs), efficiency (services per patient, etc.) and GPRA (access, fluoride and sealants)
- The alternative dental providers include expanded functions dental assistants, independent registered dental hygienists, primary dental health aides and dental health aide therapists
- Project is ongoing



Dental Workforce Efficiency Initiative



Have developed new clinical efficiency and effectiveness indicators

Population to Dentist Ratio	1200:1
Population to Staff Ratio	500:1
Assistant to Dentist Ratio	2:1
Operatory to Dentist Ratio	2:1
Services per Dentist per Year	4,505
Services per Hygienist per Year ²	1,992
Services per Facility per Year ³	6,497
RVUs per Dentist per Year	7,092
RVUs per Hygienist per Year ²	2,788
RVUs per Facility per Year ³	9,880
RVUs per Staff per Year	2,770
RVUs per Visit per Year	5.0

RVUs per Patient per Year	11.2
RVUs per Operatory per Year	3,063
Visits per Dentist per Year	1,879
Visits per Dentist per Day	8.62
Visits per Hygienist per Year ²	1,357
Visits per Hygienist per Day ²	6.40
Visits per Provider per Year ³	3,236
Visits per Operatory per Year	721
Broken Appointment Rate ⁴	≤21%
% of Patient Treatment Planned ⁵	<u>></u> 53%
% of Patients Completing Treatment ⁶	<u>></u> 46%
% of Level I-III (Basic) Services	<u>≥</u> 90%





Partnerships are key in addressing oral health disparities





Division of Oral Health Partnerships





Contact information



Indian Health Service Division of Oral Health

www.ihs.gov/dentistry/

(301) 443-1106



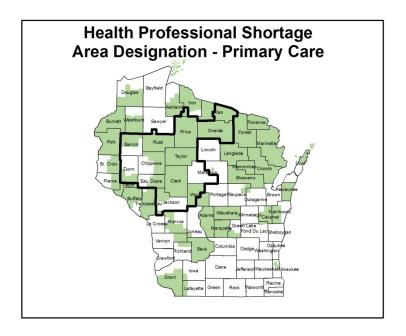


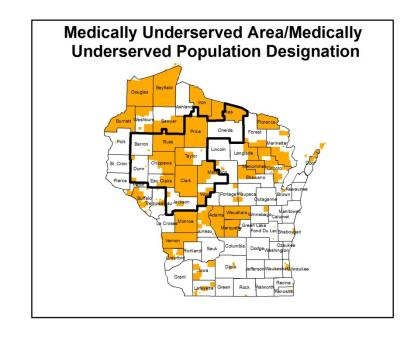
Healthy People 2020 Progress Review Maximizing Access: Connecting Health Care and Oral Health Care

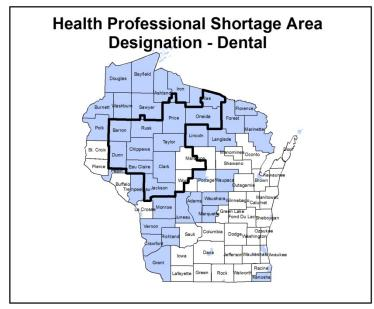
Webinar June 13, 2017

Presented by:
Greg Nycz, Executive Director
Family Health Center of Marshfield, Inc.











Oral Health in America: A Report of the Surgeon General

Department of Health and Human Services

The Dental Access Problem

A Wisconsin Problem

- 30.8% of our 3rd graders have untreated decay. Four percent (8.4% in lower income schools) had urgent care needs (pain, infection, swelling, or soft tissue ulceration of more than two weeks duration) (Make Your Smile Count Survey, Wisconsin DHFS, 2001-2002)
- Only 23.4% of State Medicaid recipients received a dental service in 2008. (data from Wisconsin Department of Health Services)

Our Plan

Our destination: 100% access to high quality services

0 health disparities

Our strategy: Develop a plan capable of

delivering us to our final

destination

Planning horizon: 10 to 20 years



The Need for a Comprehensive Strategy

To be successful, we must recognize the importance of dual accountabilities:

- To those in need
- To those who pay (the State of Wisconsin, HRSA, Medicaid) as well as those who ultimately foot the bill (taxpayer).

Major Components of the Plan

- Rapidly expand dental capacity. If you build it they will come, but they will come when they are in pain
- 2. Foster collaboration across medicine, public health, and dentistry
- 3. Develop an integrated oral/medical electronic health record with decision support tools

Family Health Center of Marshfield, Inc. Primary and Secondary Target Areas for Dental Initiative Marinette Rusk **Taylor** Chippewa Marathon Eau Claire Clark Kewaunee Outagamie Winnebago Calumet Fond Du Lac Sheboygan Columbia Dodge Washington Ozaukee Richland Legend Crawford Existing dental centers Jefferson High dental volume Dane Milwaukee Grant Primary Service Area Racine Secondary Service Area Green Rock Walworth Lafayette Kenosha Service Area Population % Of State < 200% FPL % of State Square Miles % of State 485,347 145,604 Secondary 852,944 298,530 25,182 1.338.291 444,135 25% 36,941 56% 65,498 5,775,120 2016 Population figures, WISDOA Estimates

Elements of Our Oral Health Initiative

- Access to needed services leaving no one behind
- Integration across public health/medical and dental domains
- Workforce solutions
 - Not enough dentists
 - Maldistribution of dentists
 - Training deficits
- Quality assurance and improvement
- Expanding our knowledge base

Access

Leaving No One Behind

- The elderly
- Veterans*
- Medicaid
- Those with dental emergencies*
- Uninsured
- Disabled*
- Our youngest children
- Medically complex patients
- Individuals whose oral condition presents a barrier to work*



Community Collaborations And Outreach

- Tele-dental and Head Start
- Nursing Homes/Assisted Living Facilities
- Community Hospitals
- Social Service Agencies
- Job Service Agencies
- Disability Groups
- Veteran Affairs Offices
- Local Public Health Directors and Oral Health Staff
- Schools
- Day Care Centers
- WIC Offices
- Food Pantries
- Free Clinics

The Dental Workforce and Rural Wisconsin

Facing a triple threat:

- Aging and retirement
- Dentist preferences for practice locations
- Gender equality and preferences

OUR FIRST REGIONAL DENTAL FACILITY THE LADYSMITH DENTAL CENTER * OPENED JULY 2003

8,840 square feet
17 operatories
5 dentists/5 hygienists
Building funded with State Rural
Health Dental Clinic funds and
FHC reserves



OUR TENTH REGIONAL DENTAL FACILITY THE MENOMONIE DENTAL CENTER * OPENED DECEMBER 1, 2016



13,200 square feet20 operatories (includes 4 training operatories)5 dentists/4 hygienists

Special space and equipment to serve the developmentally disabled

2017 Current Oral Health Infrastructure

Number of Dental Centers	10
Square Feet	128,000
Total Operatories	204
Training Operatories	28
Dental Students	3
Dentists (includes general dentists and oral surgeons)	46
Hygienists	42
Total FTEs	310.8



Why Medicine?

- There are many health literacy issues that need to be addressed.
- There are barriers other than financial that keep people from going to the dentist.
- Opportunity (a high proportion of the population sees a physician each year).
- Obligation (to care for the patient) and increasing awareness of oral-systemic relationships.

How Can Medicine Help?

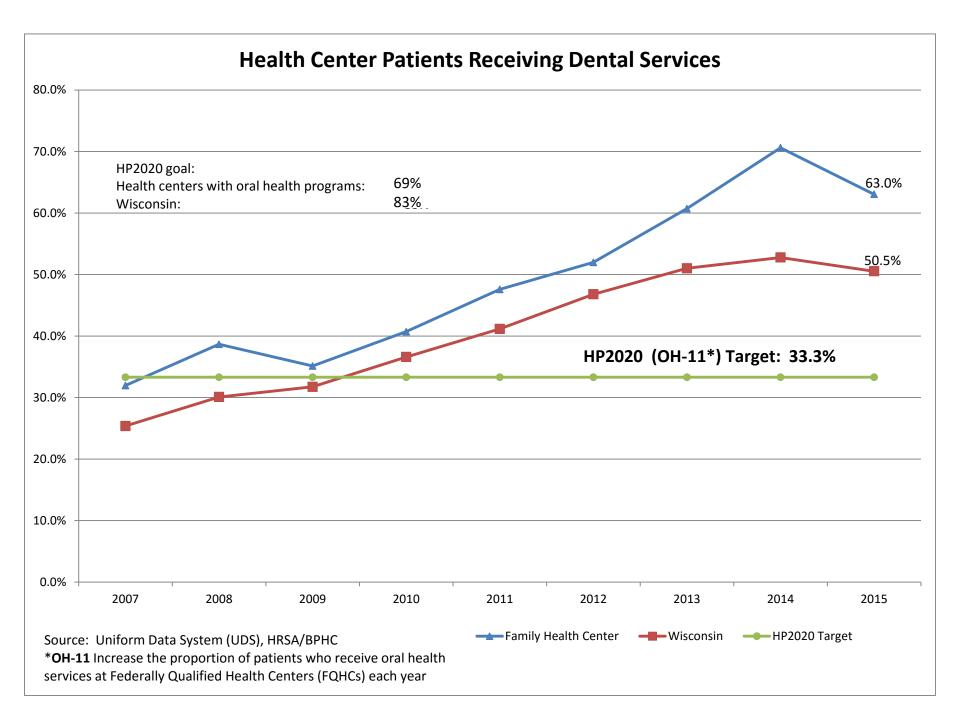
- Combined medical/dental electronic record with decision support to maximize compliance with evidence based preventive health services
- Dentists and hygienists virtually teaming with primary care providers - more well-child checks, less extractions – more immunizations, less illness

Medical Dental Integration Better Care?

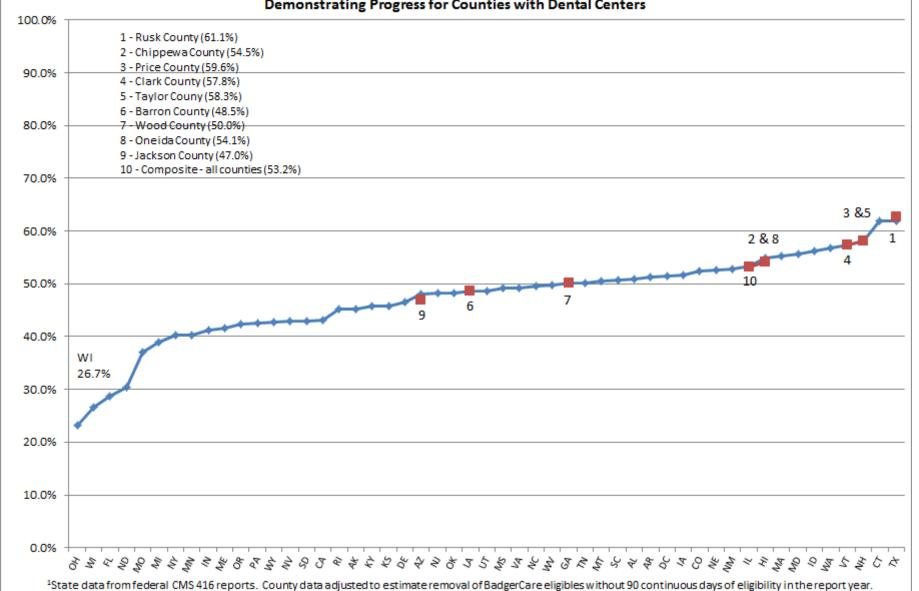
Case example: A diabetic patient presented at our Ladysmith Dental Center. The patient was jaundiced and very ill and had a large lesion on his leg for the past four years that would not heal. He also had severe oral health disease. Following a full mouth extraction and dentures, this patient has been back for routine care. He reports his blood glucoses are under control, he has good skin color, his skin lesion is healed and he is very happy.

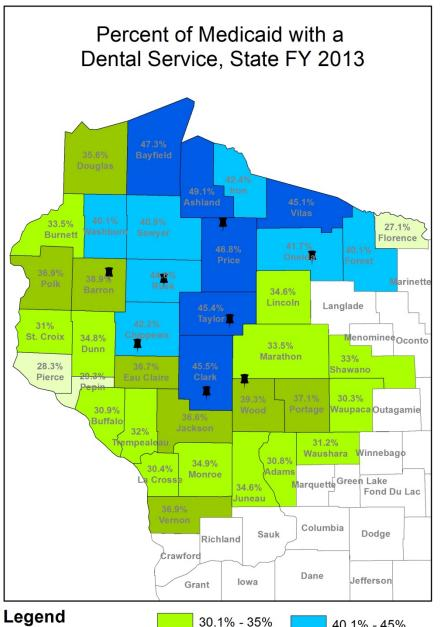
Medical Dental Integration Better Care?

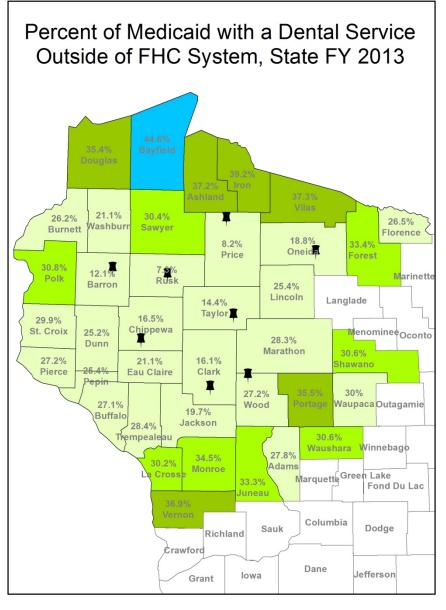
• <u>Case example:</u> A 20-year-old female with no income presented as unemployed and depressed with very poor oral health. We provided extractions and dentures. She now has an improved self image and a job.



2013 State Rankings of the Percentage of Eligible Children <20 Enrolled for at Least 90 Continuous Days, Who Received Any Dental Service¹ Demonstrating Progress for Counties with Dental Centers

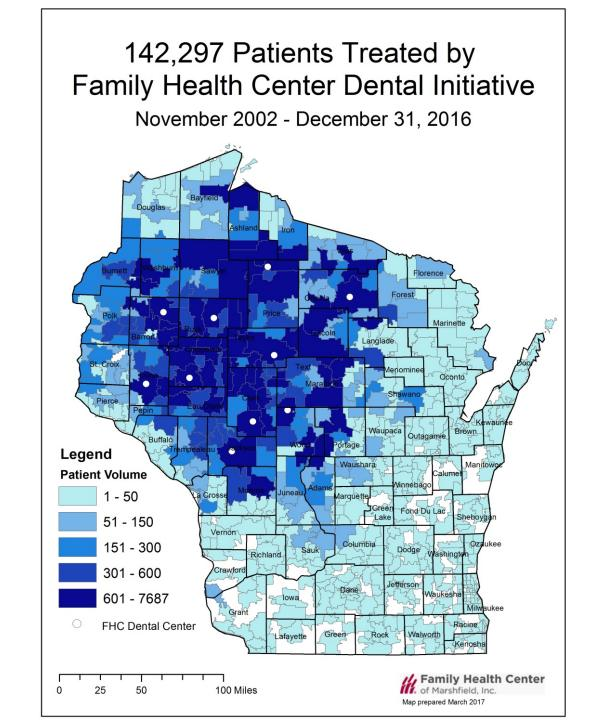


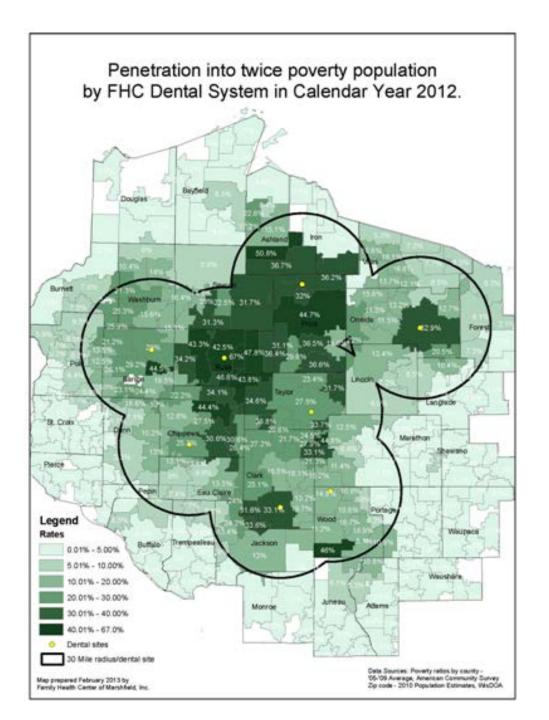




Legend 30.1% - 35% 40.1% - 45%
 <= 30% 35.1% - 40% 45.1% =>

Dental Centers





Park Falls Dental Patients (<200% of Poverty) Seen (March 2008-June 2009) From Target Area Communities by Distance to Care Burden

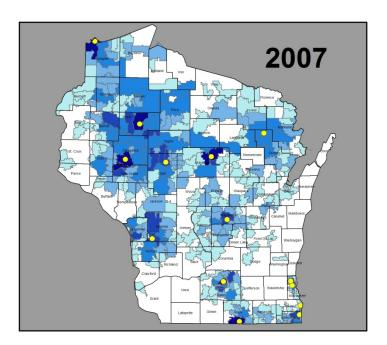
	Number of	Miles	Number	Total Miles/	Total
Community	Patients	Round Trip	of Trips	Patient	Miles
Woodruff	225	86	3.3	283.8	63,855
Rhinelander	221	156	3.1	483.6	106,876
Minocqua	112	88	3.2	281.6	31,539
Eagle River	99	138	3.2	441.6	43,718
Tomahawk	74	126	3.2	403.2	29,837
•	•	•	•	•	•
•	•	•	•	•	•
•	•	•	•	•	•
TOTAL	1073			385.6	413,787

Possible Mileage Savings with Dental Center in Rhinelander

	Numer of	RT Miles from	Number	Total Miles/	Total
Community	Patients	Rhinelander	of Trips	Patient	Miles
Woodruff	225	46	3.3	151.8	34,155
Rhinelander	221	0	3.1	0.0	0
Minocqua	112	59	3.2	188.8	21,146
Eagle River	99	50	3.2	160.0	15,840
Tomahawk	74	44	3.2	140.8	10,419
•	•	•	•	•	•
•	•	•	•	•	•
•	•	•	•	•	•
TOTAL	1073			136.2	146,136

130

Buylord Answerd Total Total

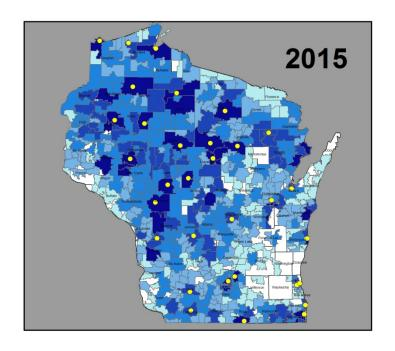


Zip codes with 10 or more patients treated at FQHC Dental Sites by Year

Dental Activity by Calendar Year

Categories	2003	2007	2015
Patients	29,970	48,664	156,309
Visits	70,888	119,443	396,931
Average Enc/pt	2.37	2.45	2.54
On-site dental services	11	14	38





Excerpt from letter of support from Jackson County Department of Health & Human Services, Jackson County Public Health Nurse

"I recently took a call from a concerned sister who had a very ill 28 year old brother with a full-time job, however, no medical or dental insurance. He was experiencing high fevers, severe malaise, and significant body pain. I advised family to take him to local urgent care. Upon examination it was found that he had not had proper dental care for several years. He not only had abscessed teeth that caused him to be septic, but also had an advanced stage of jaw cancer. Hospital staff expressed concerns with him not living another 12 hours if he hadn't come into urgent care when he did. The family and I feel strongly if he would have had access to a dental center he would have had prevention and/or earlier diagnosis of the abscessed teeth and jaw cancer."



The Importance of Ground Breakings, Ribbon Cuttings, and Big Check Ceremonies




Chippewa Falls Dental Center Groundbreaking – May 2006



Senator Decker laying the cornerstone at the Ladysmith Dental Center



Ladysmith Dental Center Ribbon Cutting – August 2003



Park Falls Dental Center Check Presentation – August 2007

Jou geys gave methe best Christmas present NO PAINII Morry X was

For more information on Wisconsin Community Health Centers oral health initiatives contact Stephanie Harrison at WPHCA at 5202 Eastpark Blvd, Suite 109, Madison, WI 53718; 608-277-7477

For more information about Family Health Center of Marshfield, Inc.'s dental initiative contact: Greg Nycz at 1000 North Oak Avenue, Marshfield, WI 54449; 715-387-9137 or

nycz.greg@marshfieldclinic.org



Roundtable Discussion

Carter Blakey
Deputy Director, Office of Disease
Prevention and Health Promotion



Healthy People 2020 Stories from the Field



A library of stories highlighting ways organizations across the country are implementing Healthy People 2020

Stories from the Field

Want to know what others are doing to improve the health of their communities? Explore our Stories from the Field to see how communities across the Nation are implementing Healthy People 2020. You can also share your story!

Explore the map below or filter to view stories by the related topic area or Leading Health Indicator.



Healthy People in Action

Save the Date!

Healthy People 2030 Development: Informational Webinar Co-Hosted by ODPHP and APHA

June 22, 2017 12:00 pm to 1:00 pm ET Register now at APHA.org











Who's Leading the Leading Health Indicators? Webinar



Please join us on Thursday, July 20th for the Social Determinants LHI Webinar

Registration on HealthyPeople.gov will be available in July.









Save the Date!

Secretary's Advisory Committee on National Health Promotion and Disease Prevention Objectives for 2030

June 27, 2017

1:00 pm to 5:00 pm ET

Registration opens in June on HealthyPeople.gov











Progress Review Planning Group



- Anne Dievler (HRSA)
- Robert McNellis (AHRQ/CEPI)
- Shavon Artis (HHS/OASH)
- Allison Vilchinsky (HRSA)
- Gina Thornton-Evans (CDC/ONDIEH)
- Renée Joskow (HRSA)
- Tim Iafolla (NIH/NIDCR)
- Chris Halliday (IHS/HQ)
- Morgan O'Hayre (NIH/NIDCR)
- Stan Lehman (CDC/OD)
- Jennifer Villani (NIH/OD)
- Emily DeCoster (HRSA)
- Irma Arispe (CDC/NCHS)

- David Huang (CDC/NCHS)
- Leda Gurley (CDC/NCHS)
- Elizabeth Jackson (CDC/NCHS)
- Jeff Pearcy (CDC/NCHS)
- Robin Pendley (CDC/NCHS)
- Cheryl Rose (CDC/NCHS)
- Carter Blakey (HHS/ODPHP)
- Emmeline Ochiai (HHS/ODPHP)
- Angie McGowan (HHS/ODPHP)
- Ayanna Johnson (HHS/ODPHP)
- Yen Lin (HHS/ODPHP)



Stay Connected



JOIN THE HEALTHY PEOPLE LISTSERV & CONSORTIUM



WEB

healthypeople.gov



EMAIL

healthypeople@hhs.gov



TWITTER

@gohealthypeople



YouTube

ODPHP (search "healthy people")